

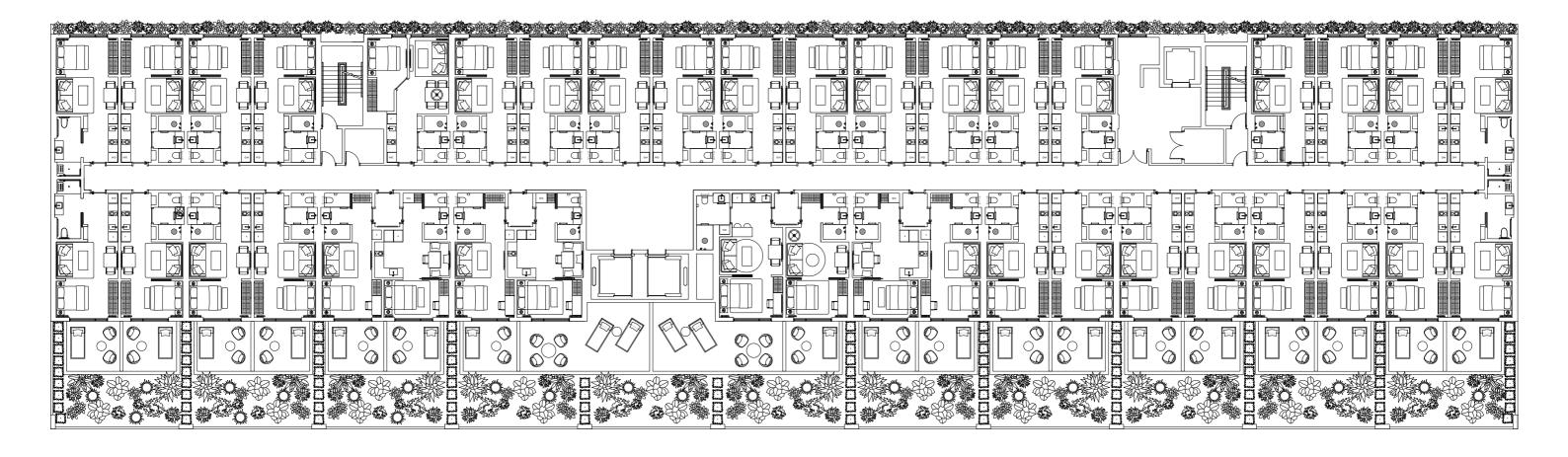






301	303	305	307		309	311	313	315	317	319	321	323	325	327	329			331	333	335	337
302	304	306	308	;	310	3	12			31	4	31	16	318	320	322	324	326	328	330	332











301 303 305 307	309 311 313	315 317 319 321	323 325 327	329	331 333 335 337
302 304 306 308	310 312	314	316 318	320 322 324	326 328 330 332



INTERIOR

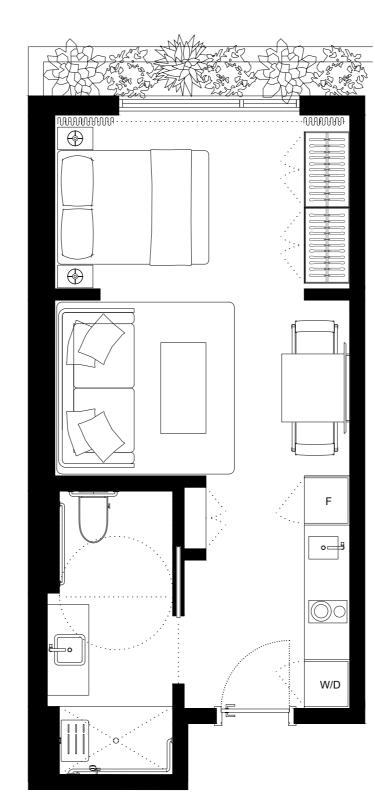
420sQFT/39M2

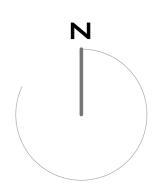
EXTERIOR

NO TERRACE

TOTAL

420sQFT/39M2











	331	331 33	3 335 337
302 304 306 308 310 312 314 316 318 320 322 3	324 326	324 326 32	8 330 332



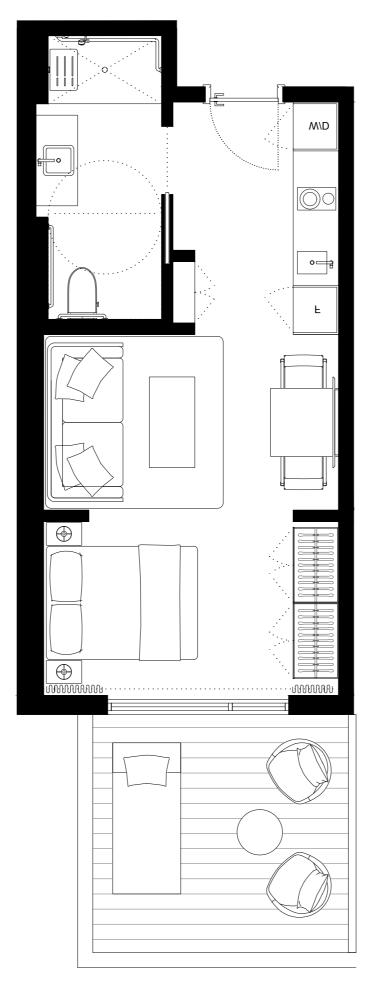
#### UNIT 302 STUDIO

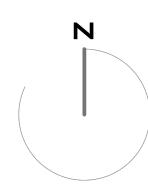
INTERIOR
EXTERIOR
TOTAL

420sQFT/39M2

137sQFT/12,7M2

557sQFT/51,7M2











301	303	305	307		309	311	313	315	317	319	321	323	325	327	329			331	333	335	337
302	304	306	308	3	10	3.	12			31	4	31	16	318	320	322	324	326	328	330	332

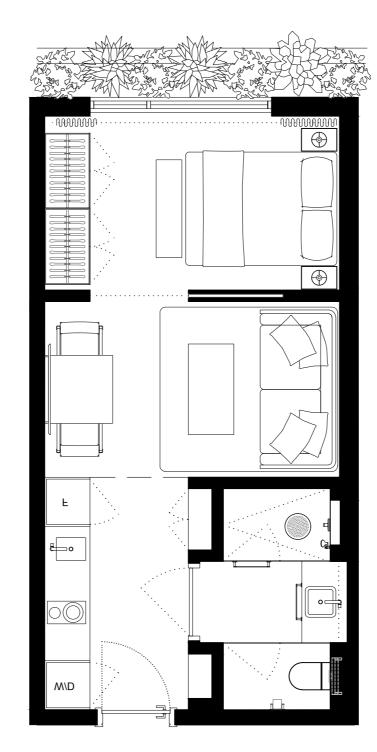


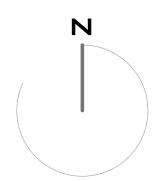
INTERIOR EXTERIOR

387sQFT/36M2

NO TERRACE

TOTAL 387SQFT/36M2









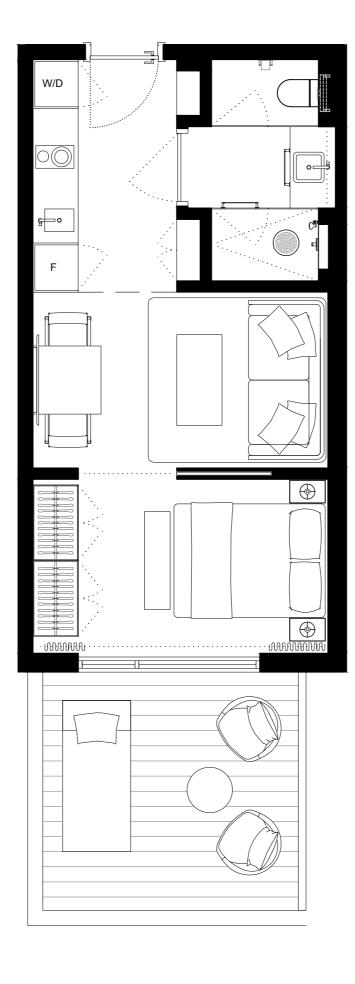


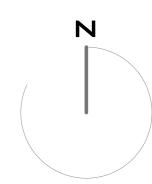
301	303	305	307		309	311	313	315	317	319	321	323	325	327	329			331	333	335	337
302	304	306	308	3	10	3.	12			31	4	31	16	318	320	322	324	326	328	330	332



INTERIOR EXTERIOR TOTAL

387sQFT/36M2 137sQFT/12,7M2 **524sQFT/48,7M2** 











301	303	305	307	30	9 311	313	315	317	319	321	323	325	327	329			331	333	335	337
302	304	306	308	310	3	12			31	4	31	16	318	320	322	324	326	328	330	332
								,												



INTERIOR

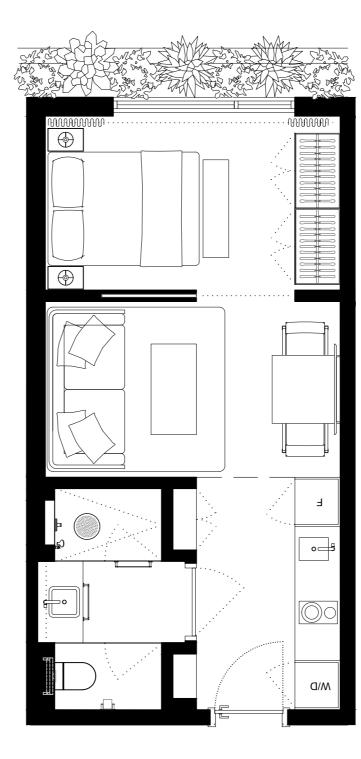
387sQFT/36M2

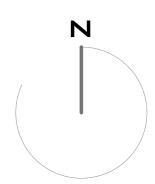
EXTERIOR

NO TERRACE

TOTAL

387sQFT/36M2











301 303 305 307	309 311 313	315 317 319 321	323 325 327	329	331 333 3	335 337
302 304 306 308	310 312	314	316 318	320 322 324	326 328	330 332

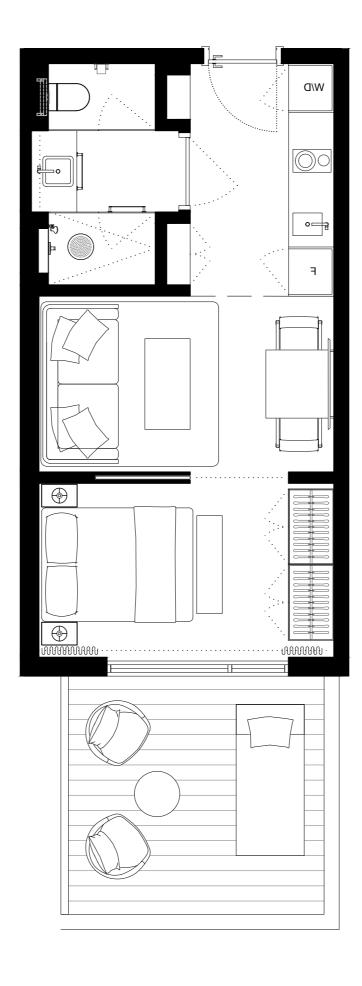


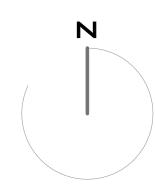
INTERIOR EXTERIOR

TOTAL

387sqFT/36M2 137sqFT/12,7M2

524sQFT/48,7M2











302 304 306 308 310 312 314 316 318 320 322 324 326 328 330 332	301	303	305	307	309	311 313	315	317	319	321	323	325	327	329			331	333	335	337
	302	304	306	308	310	312			31	4	31	16	318	320	322	324	326	328	330	332



INTERIOR

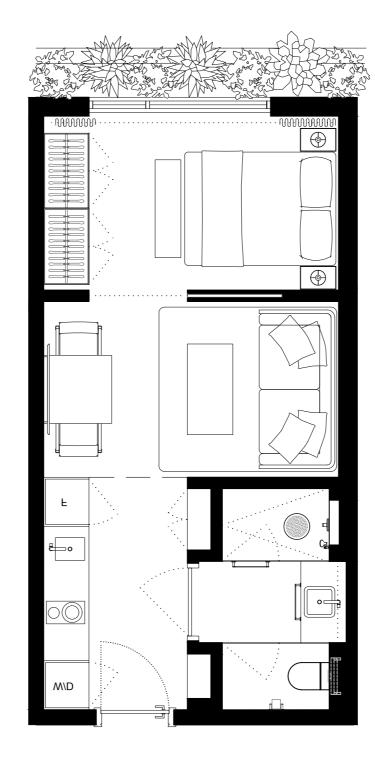
387sQFT/36M2

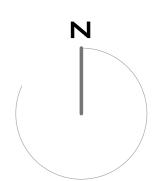
EXTERIOR

NO TERRACE

TOTAL

387sQFT/36M2











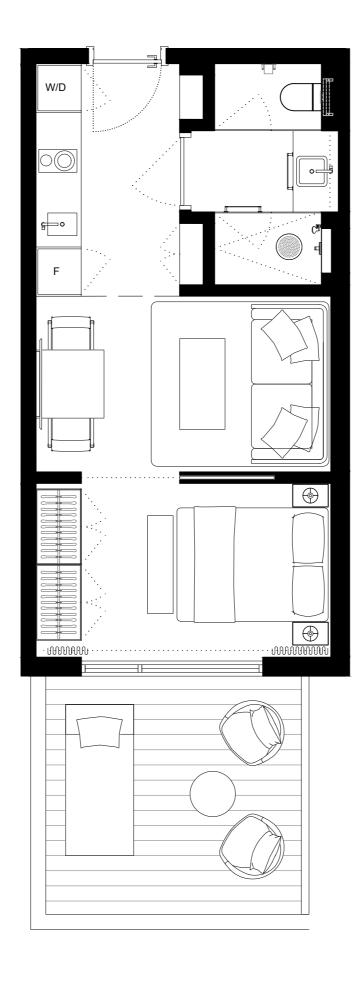
302 304 306 308 310 312 314 316 318 320 322 324 326 328 330 332	301	303	305	307		309	311	313	315	317	319	321	323	325	327	329			331	333	335	337
	302	304	306	308	3	10	3.	12			31	4	31	16	318	320	322	324	326	328	330	332

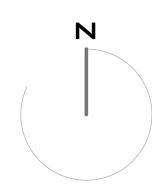


INTERIOR EXTERIOR

387sQFT/36M2 137sQFT/12,7M2

TOTAL 524sQFT/48,7M2











								333	337
302 304 306 308 310	312	314	316	318 32	20 322 324	326	328	330	332



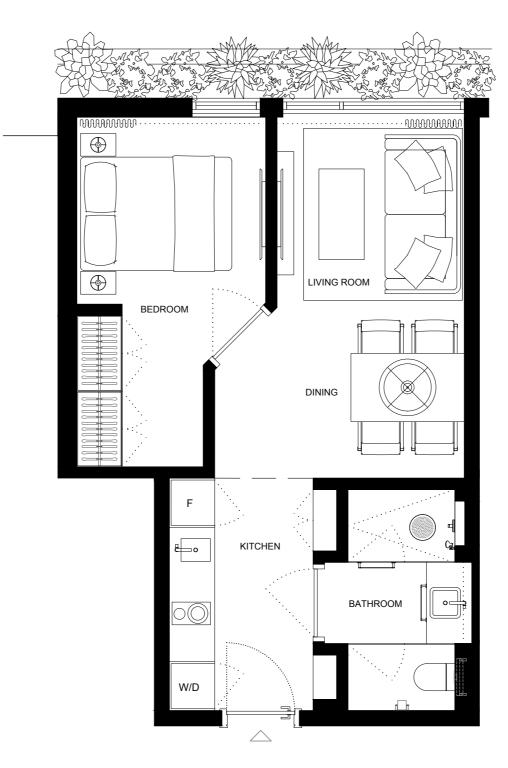
## UNIT 309 1BED + 1BATH

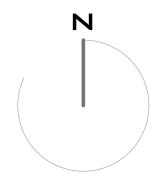
INTERIOR EXTERIOR

459sQFT/42,6M2

NO TERRACE

TOTAL 459SQFT/42,6M2











301 303 305 307	309 311 313	315 317 319 321	323 325 327 329		331 333 3	335 337
302 304 306 308	310 312	314	316 318 320	322 324	326 328 3	330 332

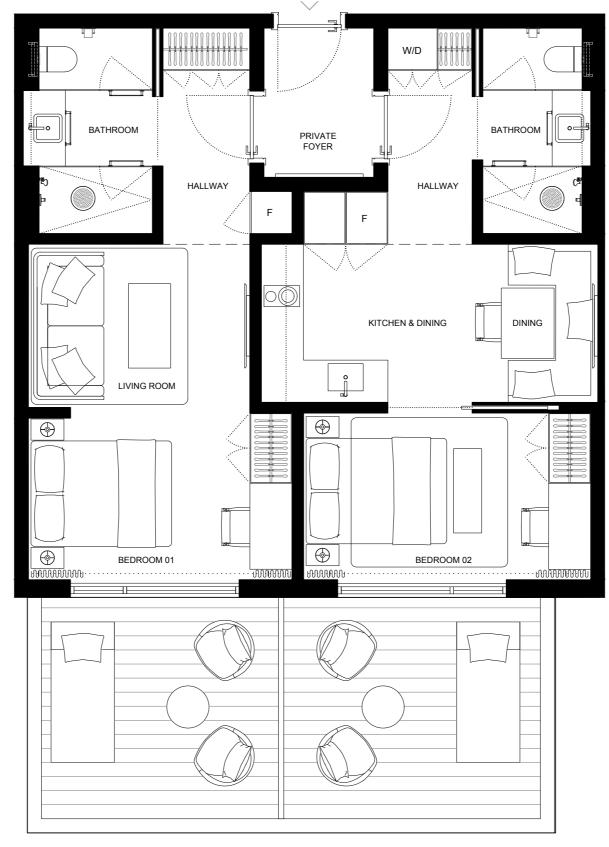


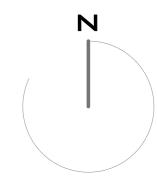
#### UNIT 310 2 BED + 2 BATH

INTERIOR 774sQFT/71,9M2

EXTERIOR 503sQFT/46,7M2

TOTAL 1277sQFT/118,6M2











301 303 305 307	309 311 313	315 317 319 321	323 325 327 329	331	333 335 337
302 304 306 308	310 312	314	316 318 320	322 324 326	328 330 332



## UNIT 311 STUDIO

INTERIOR

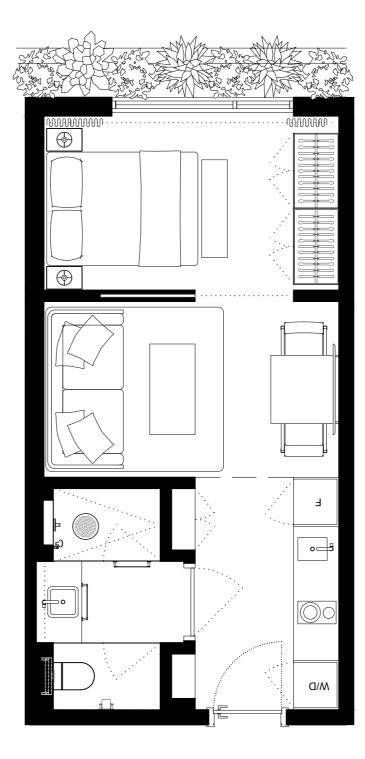
387sQFT/36M2


EXTERIOR

NO TERRACE

TOTAL

387sQFT/36M2











302 304 306 308 310 312 314 316 318 320 3	322 324	326 32	3 330 33.



#### UNIT 312 2 BED + 2 BATH

INTERIOR 774sQFT/71,9M2

EXTERIOR 503sQFT/46,7M2

TOTAL 1277sQFT/118,6M2









301	303	305	307		309	311	313	315	317	319	321	323	325	327	329			331	333	335	337
302	304	306	308	3	10	3′	12			31	4	31	6	318	320	322	324	326	328	330	332

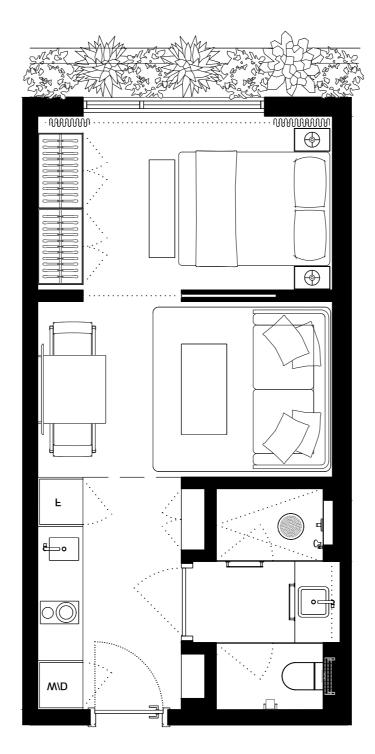



INTERIOR EXTERIOR

387sQFT/36M2

NO TERRACE

TOTAL 387SQFT/36M2











301	303	305	307		309	311	313	315	317	319	321	323	325	327	329	ı		331	333	335	337
302	304	306	308	3	310	3.	12			31	4	31	16	318	320	322	324	326	328	330	332

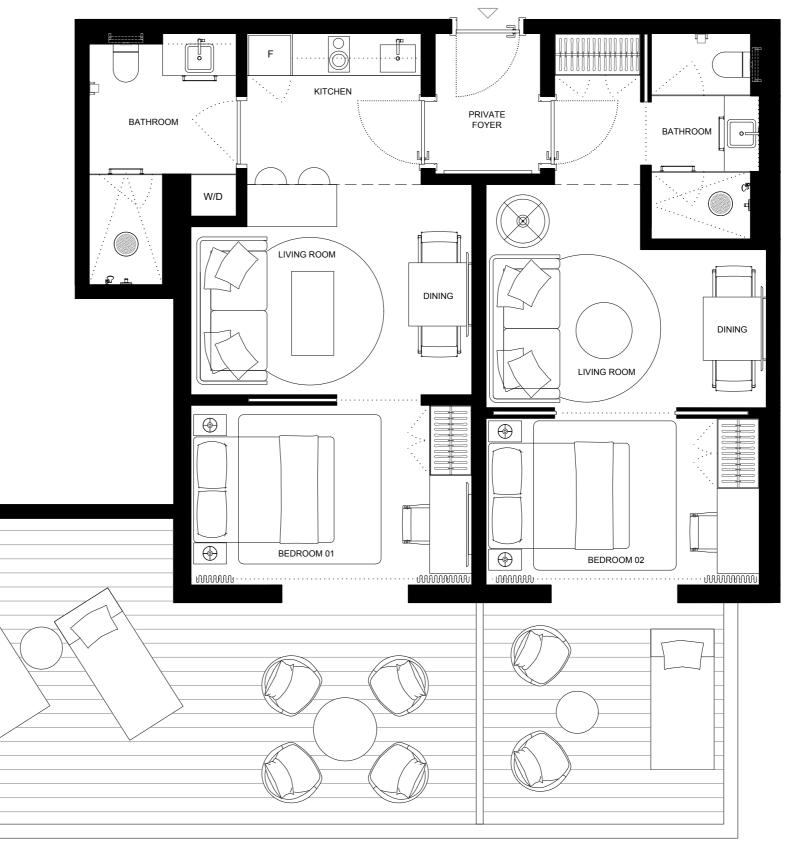


#### UNIT 314 2 BED + 2 BATH

INTERIOR 774sQFT/71,9M2

EXTERIOR 503sQFT/46,7M2

TOTAL 1277sQFT/118,6M2









302 304 306 308 310 312 314 316 318 320 322 324 326 328 330	301	303	305	307		309	311	313	315	317	319	321	323	325	327	329			331	333	335	337
	302	304	306	308	;	310	3	12			31	4	31	16	318	320	322	324	326	328	330	332

N



INTERIOR

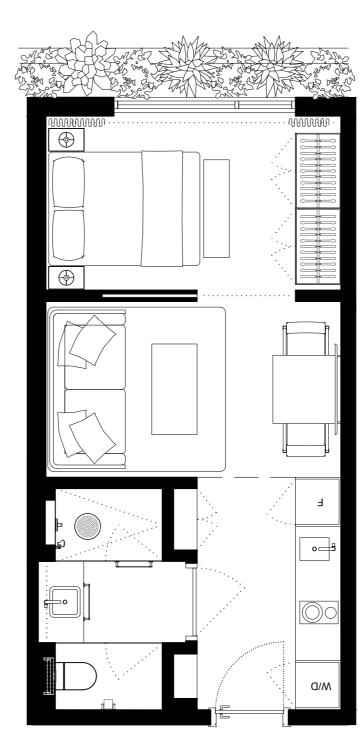
387sQFT/36M2

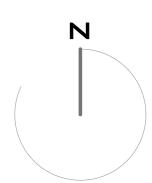
EXTERIOR

NO TERRACE

TOTAL

387sQFT/36M2











301	303	305	307		309	311	313	315	317	319	321	323	325	327	329			331	333	335	337
302	304	306	308	3	10	3	12			31	4	31	6	318	320	322	324	326	328	330	332



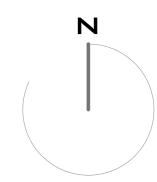
#### UNIT 316 2 BED + 2 BATH

INTERIOR 774sQFT/71,9M2

EXTERIOR 503sQFT/46,7M2

TOTAL 1277sQFT/118,6M2











301	303	305	307		309	311	313	315	317	319	321	323	325	327	329	·		331	333	335	337
302	304	306	308	3	10	3.	12			31	4	31	16	318	320	322	324	326	328	330	332

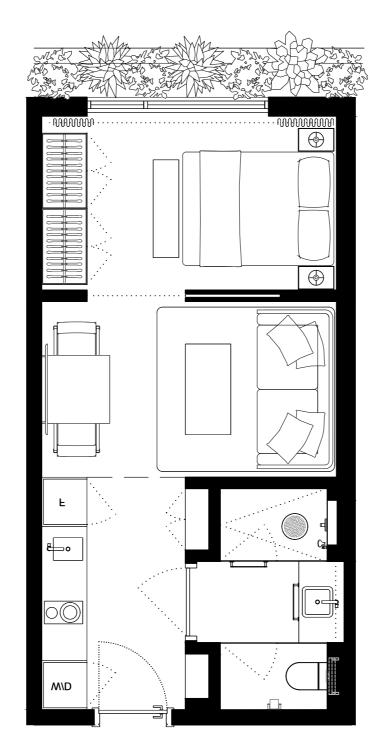


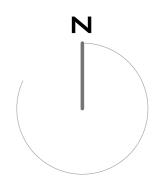
INTERIOR EXTERIOR

387sQFT/36M2

NO TERRACE

TOTAL 387sQFT/36M2











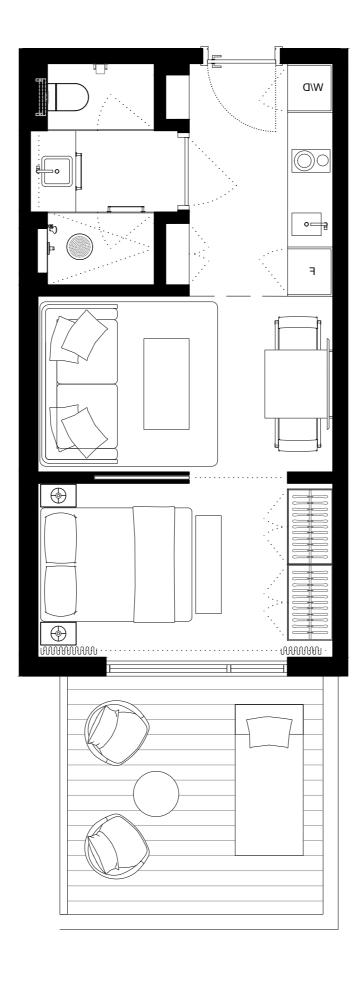
301	303	305	307		309	311	313	315	317	319	321	323	325	327	329	,		331	333	335	337
302	304	306	308	3	10	3.	12			31	4	31	16	318	320	322	324	326	328	330	332

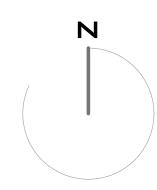


INTERIOR EXTERIOR TOTAL

387sQFT/36M2 137sQFT/12,7M2

L 524sQFT/48,7M2











301	303	305	307		309	311	313	315	317	319	321	323	325	327	329			331	333	335	337
302	304	306	308	3	10	3	12			31	4	31	6	318	320	322	324	326	328	330	332



INTERIOR

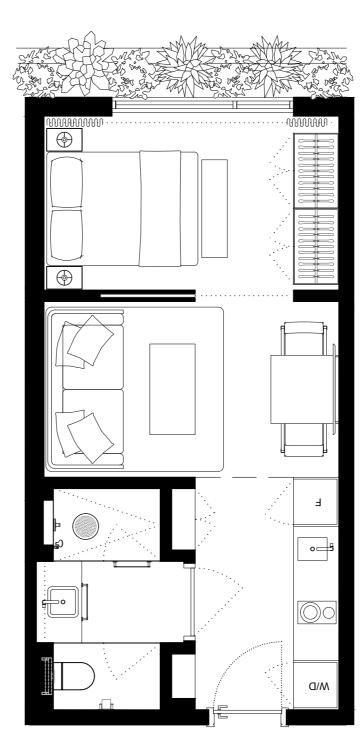
387sQFT/36M2

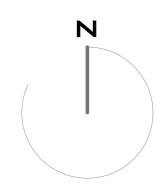
EXTERIOR

NO TERRACE

TOTAL

387sQFT/36M2











301	303	305	307		309	311	313	315	317	319	321	323	325	327	329			331	333	335	337
302	304	306	308	3	10	3.	12			31	4	31	6	318	320	322	324	326	328	330	332

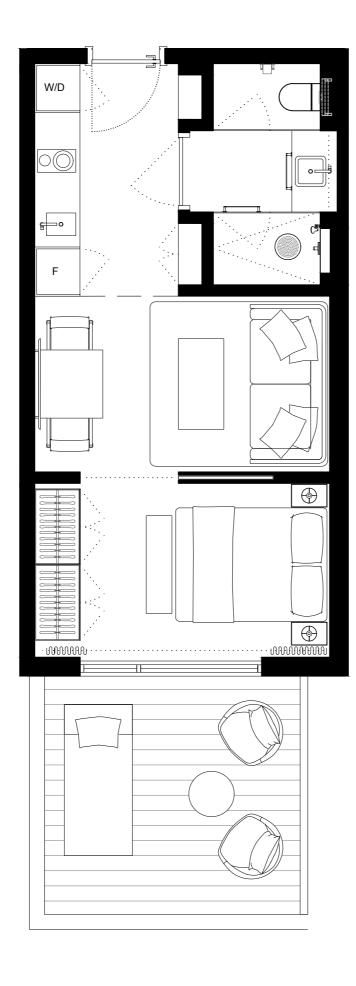


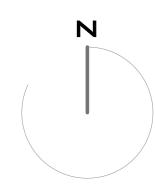
#### UNIT 320 STUDIO

INTERIOR EXTERIOR TOTAL

387sQFT/36M2 137sQFT/12,7M2

524sQFT/48,7M2











302 304 306 308 310 312 314 316 318 320 322 324 326 328 330 332	301	303	305	307	309	311 313	315	317	319	321	323	325	327	329	l		331	333	335	337
	302	304	306	308	310	312			31	4	31	16	318	320	322	324	326	328	330	332

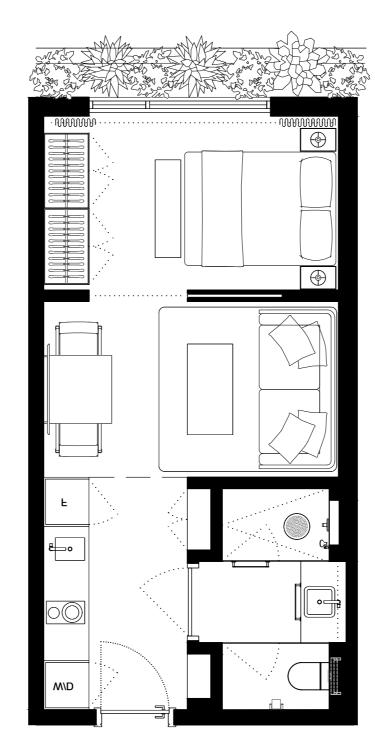


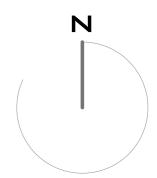
INTERIOR EXTERIOR

387sQFT/36M2

NO TERRACE

TOTAL 387sQFT/36M2











301	303	305	307	3	09 31	1 313	315	317	319	321	323	325	327	329			331	333	335	337
302	304	306	308	310		312			31	4	31	6	318	320	322	324	326	328	330	332

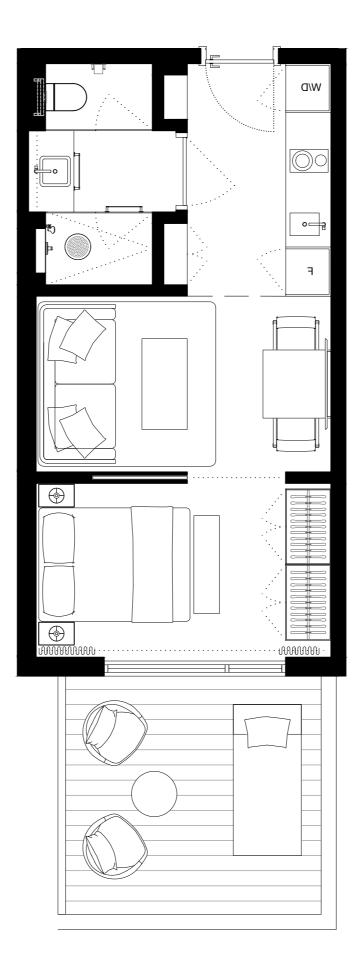


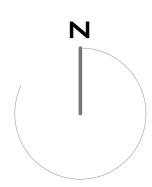
#### UNIT 322 STUDIO

INTERIOR EXTERIOR

387sqFT/36M2 137sqFT/12,7M2

TOTAL 524sQFT/48,7M2











301	303	305	307		309	311	313	315	317	319	321	323	325	327	329			331	333	335	337
302	304	306	308	3	10	31	12			31	4	31	6	318	320	322	324	326	328	330	332
								'													

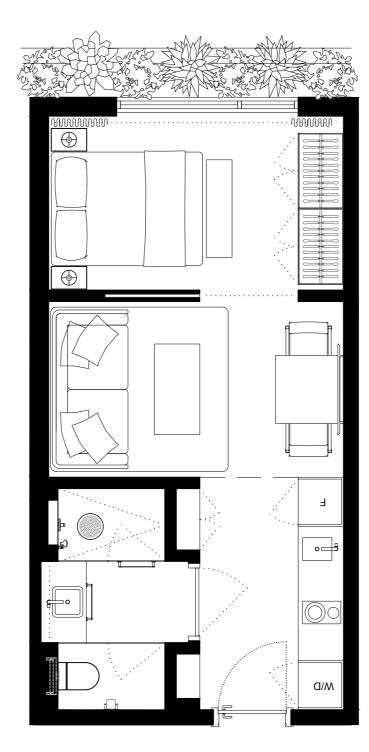


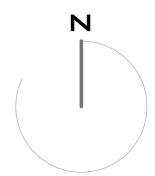
INTERIOR EXTERIOR

387sQFT/36M2

NO TERRACE

TOTAL 387sQFT/36M2











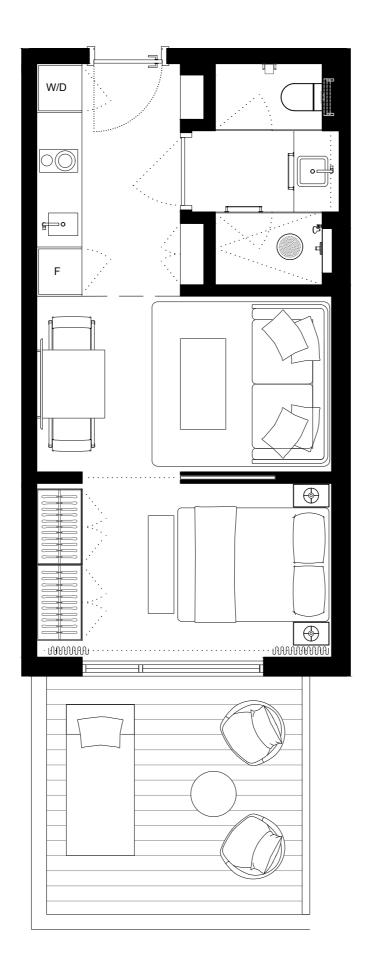
301	303	305	307		309	311	313	315	317	319	321	323	325	327	329			331	333	335	337
302	304	306	308	3	10	3.	12			31	4	31	6	318	320	322	324	326	328	330	332

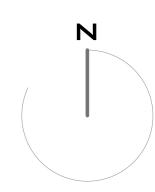


INTERIOR EXTERIOR

387sqFT/36M2 137sqFT/12,7M2

TOTAL 524sQFT/48,7M2











301 303 305 307	309 311 313	315 317 319 321	323 325 327	329	331 333	335 337
302 304 306 308	310 312	314	316 318	320 322 324	326 328	330 332



INTERIOR

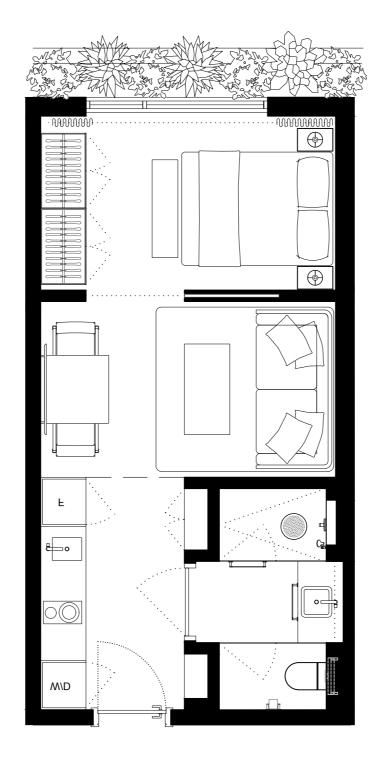
387sQFT/36M2


EXTERIOR

NO TERRACE

TOTAL

387sQFT/36M2











301	303	305	307		309	311	313	315	317	319	321	323	325	327	329			331	333	335	337
302	304	306	308	3	10	3.	12			31	4	31	6	318	320	322	324	326	328	330	332

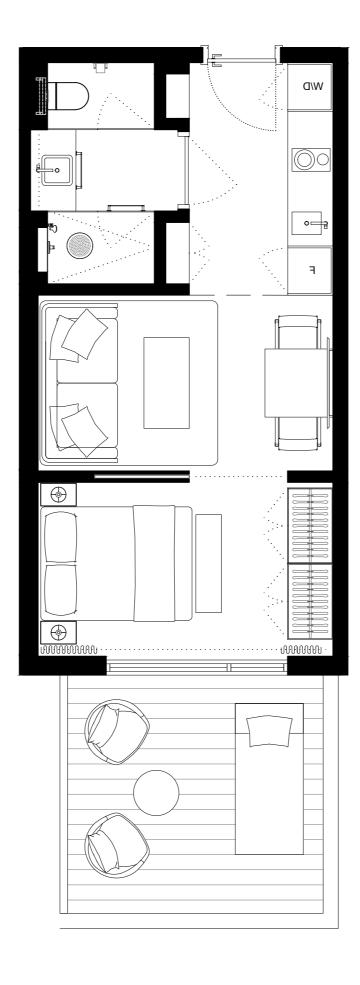



INTERIOR EXTERIOR

TOTAL

387sQFT/36M2 137sQFT/12,7M2

524sQFT/48,7M2











301	303	305	307		309	311	313	315	317	319	321	323	325	327	329			331	333	335	337
302	304	306	308	3	10	3	12			31	4	31	16	318	320	322	324	326	328	330	332

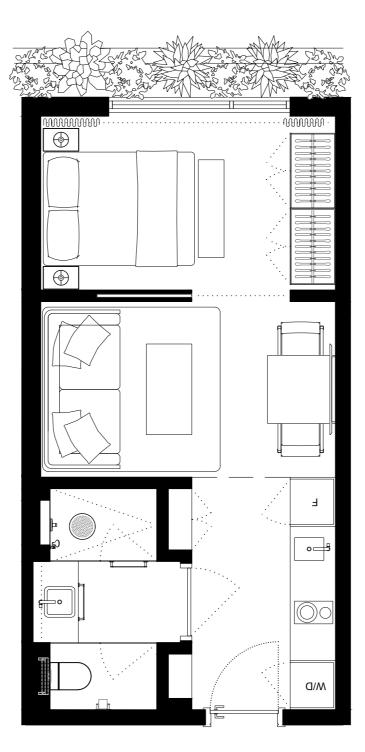


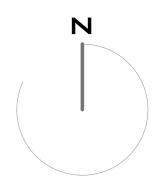
INTERIOR EXTERIOR

387sQFT/36M2

NO TERRACE

TOTAL 387SQFT/36M2











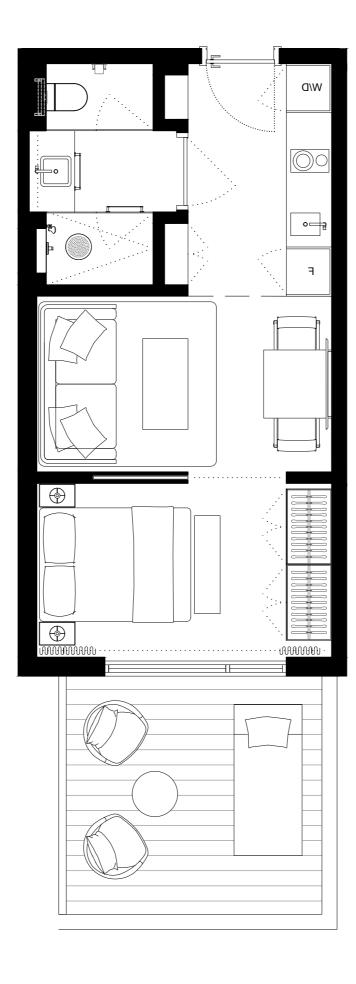
301	303	305	307		309	311	313	315	317	319	321	323	325	327	329	,		331	333	335	337
302	304	306	308	3	10	3.	12			31	4	31	6	318	320	322	324	326	328	330	332

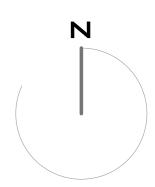


INTERIOR EXTERIOR TOTAL

387sQFT/36M2 137sQFT/12,7M2

524sQFT/48,7M2











301	303	305	307		309	311	313	315	317	319	321	323	325	327	329			331	333	335	337
302	304	306	308	3	10	3.	12			31	4	31	16	318	320	322	324	326	328	330	332

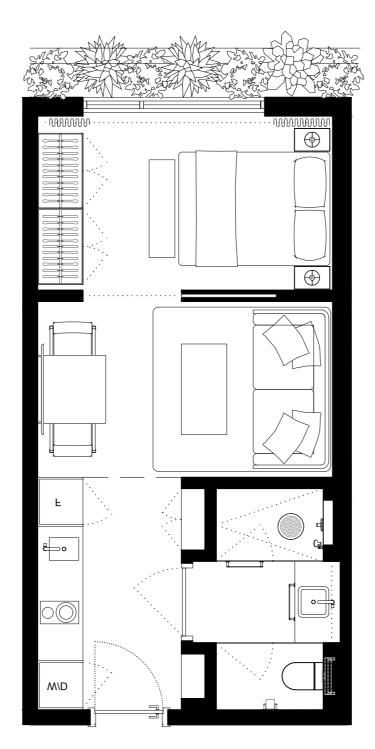


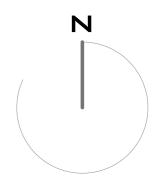
INTERIOR EXTERIOR

387sQFT/36M2

NO TERRACE

TOTAL 387SQFT/36M2











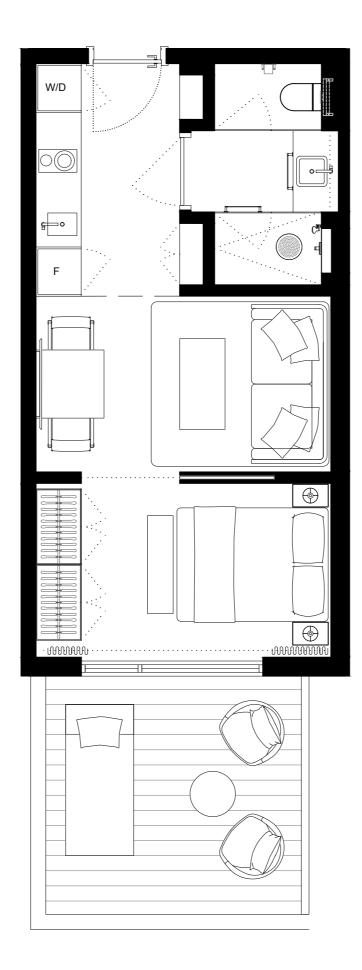
301	303	305	307		309	311	313	315	317	319	321	323	325	327	329	,		331	333	335	337
302	304	306	308	3	10	3.	12			31	4	31	6	318	320	322	324	326	328	330	332

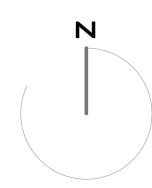


INTERIOR EXTERIOR

387sQFT/36M2 137sQFT/12,7M2

TOTAL 524sQFT/48,7M2











301	303	305	307		309	311	313	315	317	319	321	323	325	327	329			331	333	335	337
302	304	306	308	3	10	3.	12			31	4	31	16	318	320	322	324	326	328	330	332



INTERIOR

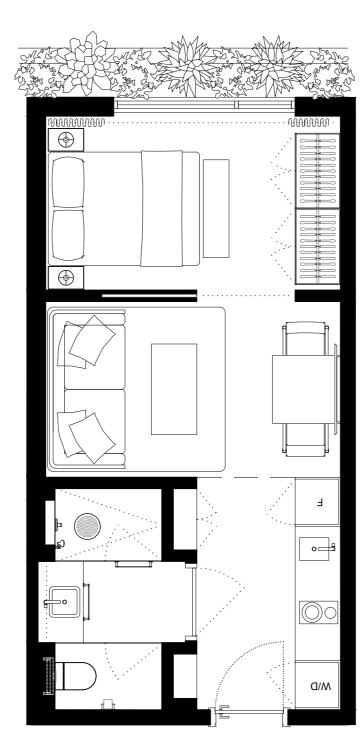
387sQFT/36M2

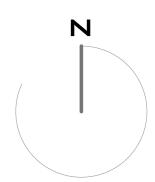
EXTERIOR

NO TERRACE

TOTAL

387sQFT/36M2











301	303	305	307		309	311	313	315	317	319	321	323	325	327	329			331	333	335	337
302	304	306	308	3	310	3.	12			31	4	31	6	318	320	322	324	326	328	330	332



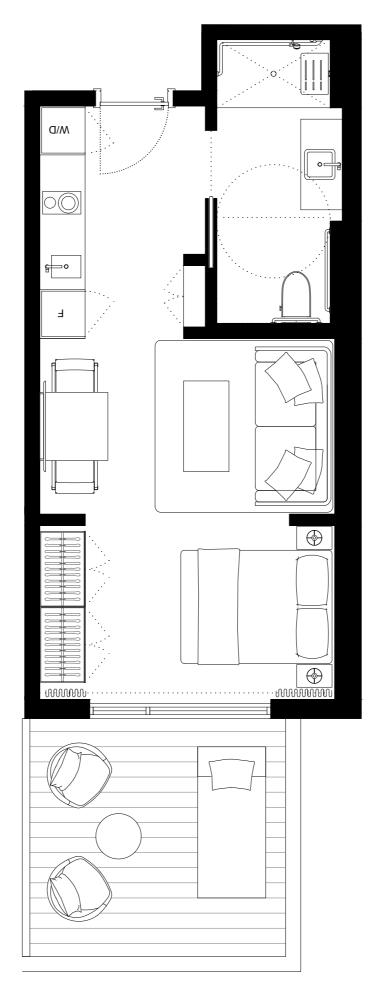
INTERIOR EXTERIOR

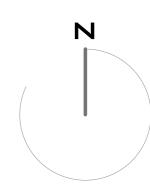
TOTAL

420sQFT/39м2

137sQFT/12,7м2

557sQFT/51,7M2











301	303	305	307		309	311	313	315	317	319	321	323	325	327	329			331	333	335	337
302	304	306	308	3	10	3.	12			31	4	31	16	318	320	322	324	326	328	330	332

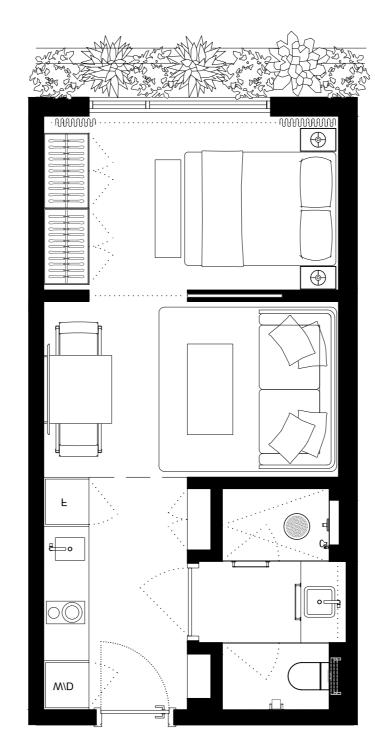



INTERIOR EXTERIOR

387sQFT/36M2

NO TERRACE

TOTAL 387SQFT/36M2











301	303	305	307		309	311	313	315	317	319	321	323	325	327	329			331	333	335	337
302	304	306	308	3	10	3.	12			31	4	31	16	318	320	322	324	326	328	330	332



INTERIOR

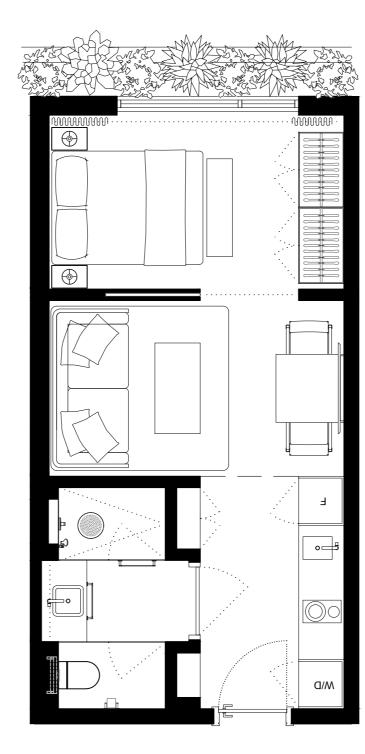
387sQFT/36M2

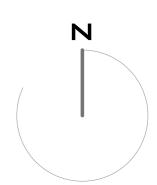
EXTERIOR

NO TERRACE

TOTAL

387sQFT/36M2











301	303	305	307		309	311	313	315	317	319	321	323	325	327	329	,		331	333	335	337
302	304	306	308	3	310	3.	12			31	4	31	6	318	320	322	324	326	328	330	332

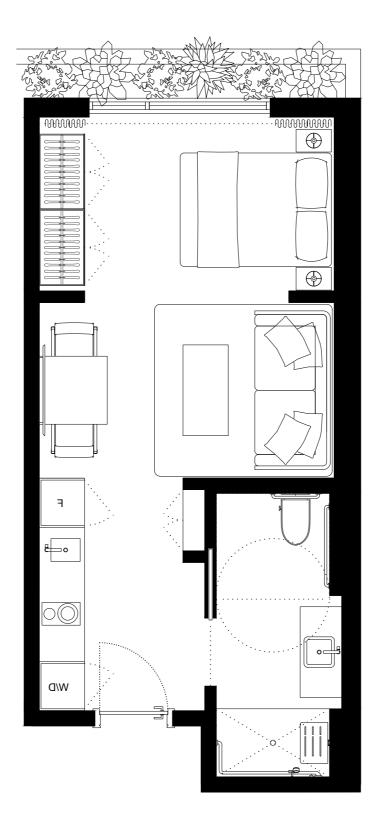


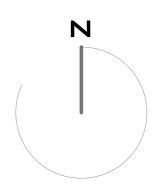
INTERIOR EXTERIOR

420sQFT/39M2

NO TERRACE

TOTAL 420sQFT/39M2









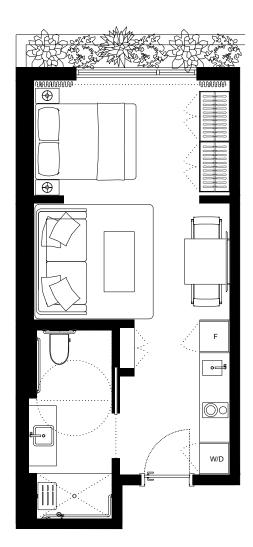


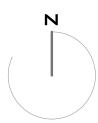
302 304 306 308 310 312 314 316 318 320 322 324 326 328 33	305 307 309 311 313 315 317 319 321 323 325 327 329 33	1 333 335 3
	306 308 310 312 314 316 318 320 322 324 32	6 328 330 3



INTERIOR
EXTERIOR
TOTAL

420sQFT/39M2 No TERRACE 420sQFT/39M2









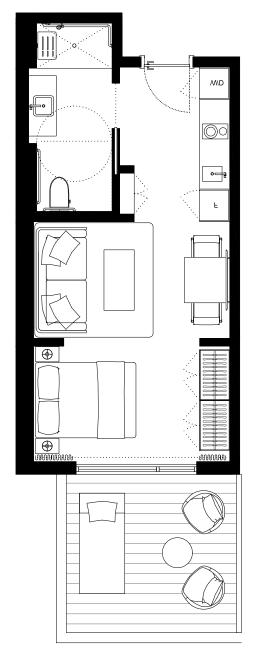


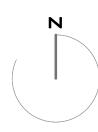
301	303	305	307		309	311	313	315	317	319	321	323	325	327	329			331	333	335	337
302	304	306	308	3	110	3	12			31	4	31	16	318	320	322	324	326	328	330	332



INTERIOR
EXTERIOR
TOTAL

420sqFT/39M2 137sqFT/12,7M2 **557sqFT/51,7M2** 









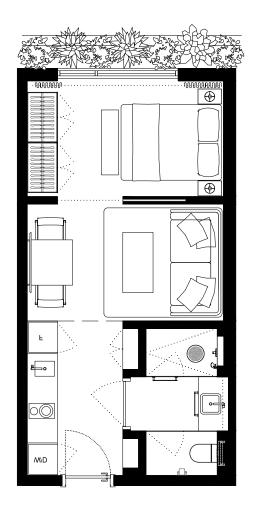


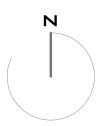
301	303	305	307		309	311	313	315	317	319	321	323	325	327	329			331	333	335	337
302	304	306	308	3	10	3	12			31	4	31	16	318	320	322	324	326	328	330	332



INTERIOR
EXTERIOR
TOTAL

387sqft/36M2 No terrace 387sqft/36M2







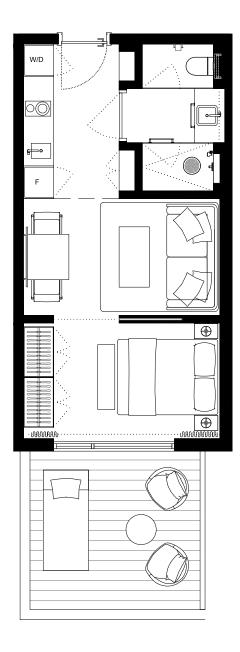


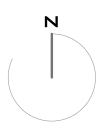


301	303	305	307		309	311	313	315	317	319	321	323	325	327	329			331	333	335	337
302	304	306	308	3	10	3	12			31	4	31	16	318	320	322	324	326	328	330	332



INTERIOR EXTERIOR TOTAL 387sqFT/36M2 137sqFT/12,7M2 **524sqFT/48,7M2** 









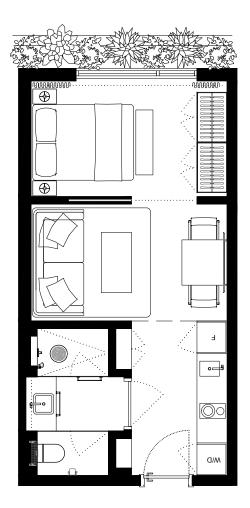


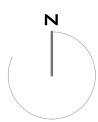
301	303	305	307		309	311	313	315	317	319	321	323	325	327	329			331	333	335	337
302	304	306	308	3	10	3	12			31	4	31	16	318	320	322	324	326	328	330	332



INTERIOR
EXTERIOR
TOTAL

387sqft/36M2 No terrace 387sqft/36M2







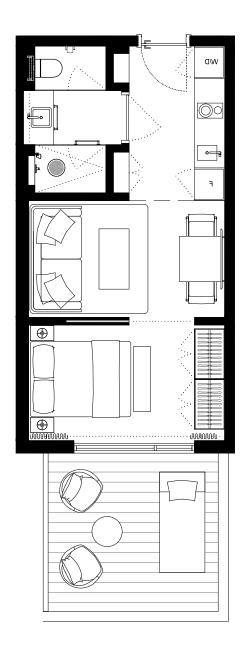


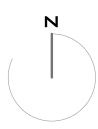


301	303	305	307		309	311	313	315	317	319	321	323	325	327	329			331	333	335	337
302	304	306	308	3	110	3.	12			31	4	31	16	318	320	322	324	326	328	330	332



INTERIOR EXTERIOR TOTAL 387sqFT/36M2 137sqFT/12,7M2 **524sqFT/48,7M2** 









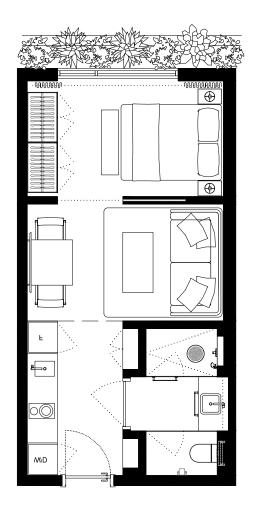


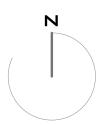
301	303	305	307		309	311	313	315	317	319	321	323	325	327	329			331	333	335	337
302	304	306	308	3	310	3	12			31	4	31	16	318	320	322	324	326	328	330	332



INTERIOR
EXTERIOR
TOTAL

387sQFT/36M2 NO TERRACE 387sQFT/36M2







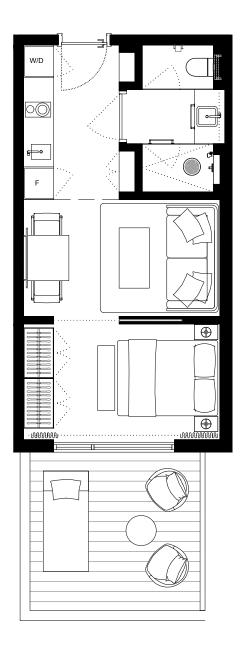


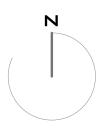


301	303	305	307		309	311	313	315	317	319	321	323	325	327	329			331	333	335	337
302	304	306	308	:	310	3	12			31	4	31	16	318	320	322	324	326	328	330	332



INTERIOR EXTERIOR TOTAL 387sqFT/36M2 137sqFT/12,7M2 **524sqFT/48,7M2** 











301	303	305	307		309	311	313	315	317	319	321	323	325	327	329			331	333	335	337
302	304	306	308	:	10	3.	12			31	4	31	16	318	320	322	324	326	328	330	332



# UNIT 309 1BED + 1BATH

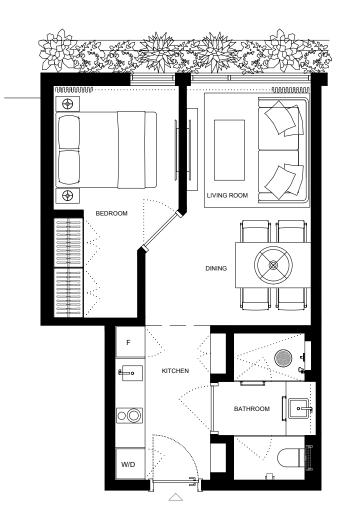
INTERIOR EXTERIOR

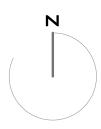
TOTAL

459sQFT/42,6M2

NO TERRACE

459sQFT/42,6M2









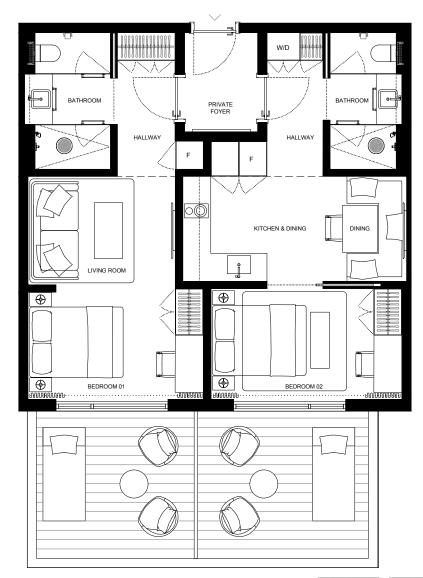


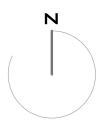
301	303	305	307		309	311	313	315	317	319	321	323	325	327	329	,		331	333	335	337
302	304	306	308	3	10	3	12			31	4	31	16	318	320	322	324	326	328	330	332



#### UNIT 310 2 BED + 2 BATH

INTERIOR 774sqFT/71,9M2 EXTERIOR 503sqFT/46,7M2 TOTAL 1277sqFT/118,6M2









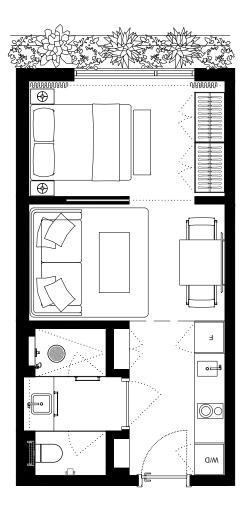


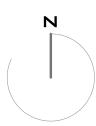
301 303 305 307	309 311 313	315 317 319 321	323 325 327	329	331 333 335 337
302 304 306 308	310 312	314	316 318 3	320 322 324	326 328 330 332



INTERIOR
EXTERIOR
TOTAL

387sqft/36M2 No terrace 387sqft/36M2











301	303	305	307		309	311	313	315	317	319	321	323	325	327	329			331	333	335	337
302	304	306	308	3	110	3.	12			31	4	31	16	318	320	322	324	326	328	330	332



# UNIT 312 2 BED + 2 BATH

INTERIOR 774sqFT/71,9M2 EXTERIOR 503sqFT/46,7M2 TOTAL 1277sqFT/118,6M2









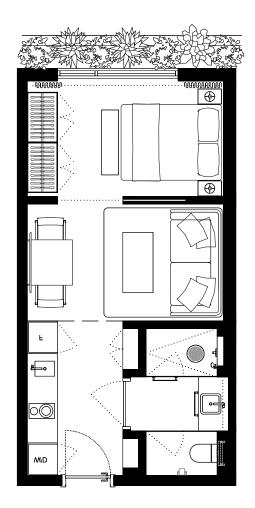
301	303	305	307		309	311	313	315	317	319	321	323	325	327	329			331	333	335	337
302	304	306	308	:	310	31	12			31	4	31	16	318	320	322	324	326	328	330	332

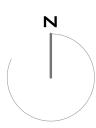
These drawings are conceptual only and are for the convenience of reference. They should not be relied upon as representations, express or implied, of the final detail of the residences. Units shown are examples of unit types and may not depict actual units. Stated square footages are ranges for a particular unit type and are measured to the exterior boundaries of the exterior walls and the centerline of interior demising walls and in fact vary from the area that would be determined by using the description and definition of the unit set forth in the declaration (which generally only includes the interior airspace between the perimeter walls and excludes interior structural components). Note that measurements of interior airspace between the perimeter walls and excludes interior structural components). Note that measurements of interior airspace between the perimeter walls and excludes interior structural components). Note that measurements of interior airspace between the perimeter walls and excludes interior structural components). Note that measurements of interior airspace between the perimeter walls and excludes interior structural components). Note that measurements of interior airspace between the perimeter walls and excludes interior structural components. Accordingly, the area of the actual room will typically be smaller than the product obtained by multiplying the stated length times width. All dimensions are approximate and may vary with actual construction, and all floor plans and development plans are subject to change.



INTERIOR
EXTERIOR
TOTAL

387sqft/36M2 NO TERRACE 387sqft/36M2









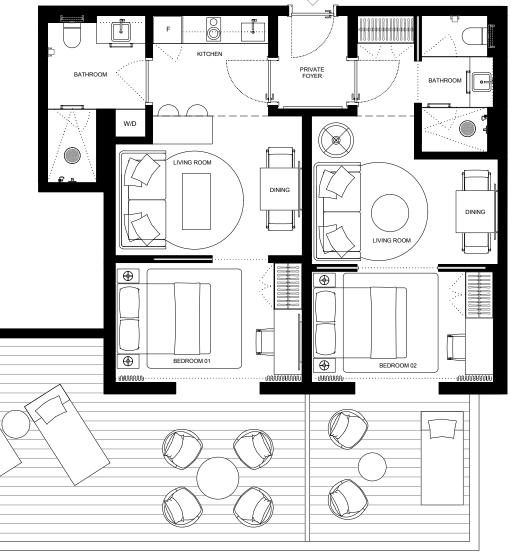


301	303	305	307		309	311	313	315	317	319	321	323	325	327	329			331	333	335	337
302	304	306	308	3	110	3	12			31	4	31	16	318	320	322	324	326	328	330	332



#### UNIT 314 2 BED + 2 BATH

INTERIOR 774sqFT/71,9M2 EXTERIOR 503sqFT/46,7M2 TOTAL 1277sqFT/118,6M2









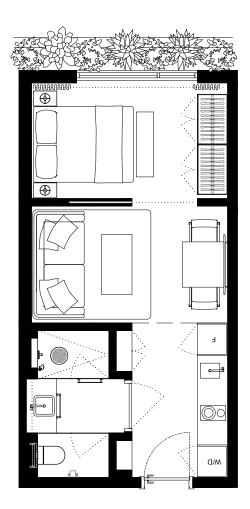
301	303	305	307		309	311	313	315	317	319	321	323	325	327	329			331	333	335	337
302	304	306	308	3	10	3	12			31	4	3-	16	318	320	322	324	326	328	330	332


Ν



INTERIOR
EXTERIOR
TOTAL

387sQFT/36M2 NO TERRACE 387sQFT/36M2









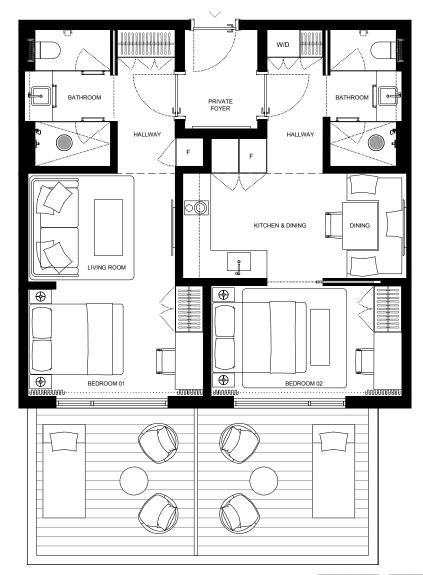


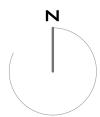
301	303	305	307		309	311	313	315	317	319	321	323	325	327	329	,		331	333	335	337
302	304	306	308	3	10	3.	12			31	4	31	16	318	320	322	324	326	328	330	332



#### UNIT 316 2 BED + 2 BATH

INTERIOR 774sqFT/71,9M2 EXTERIOR 503sqFT/46,7M2 TOTAL 1277sqFT/118,6M2










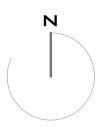


301	303	305	307		309	311	313	315	317	319	321	323	325	327	329			331	333	335	337
302	304	306	308	:	310	3	12			31	4	31	16	318	320	322	324	326	328	330	332



INTERIOR EXTERIOR TOTAL 387sqft/36M2 No terrace 387sqft/36M2







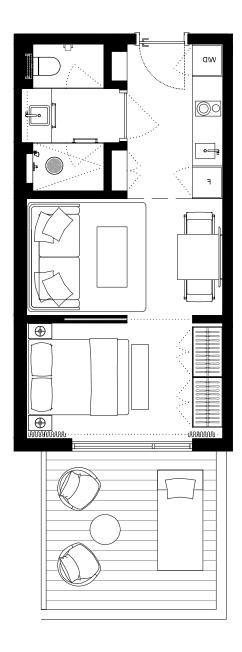





301	303	305	307		309	311	313	315	317	319	321	323	325	327	329			331	333	335	337
302	304	306	308	3	310	3	12			31	4	31	16	318	320	322	324	326	328	330	332



INTERIOR EXTERIOR TOTAL 387sqFT/36M2 137sqFT/12,7M2 **524sqFT/48,7M2** 









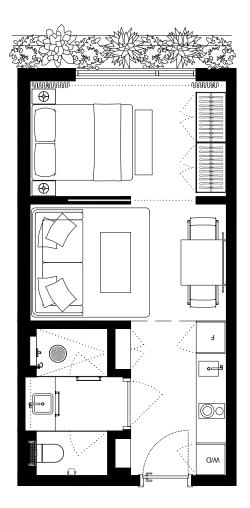



301	303	305	307		309	311	313	315	317	319	321	323	325	327	329			331	333	335	337
302	304	306	308	3	310	3.	12			31	4	31	16	318	320	322	324	326	328	330	332



INTERIOR
EXTERIOR
TOTAL

387sQFT/36M2 NO TERRACE 387sQFT/36M2







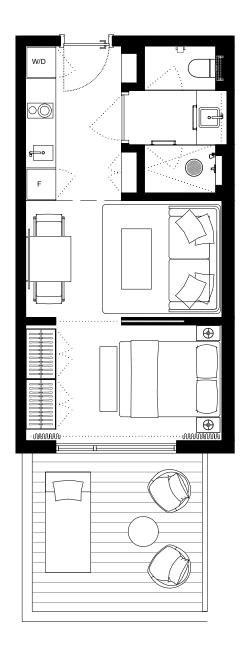




301	303	305	307		309	311	313	315	317	319	321	323	325	327	329	,		331	333	335	337
302	304	306	308	3	110	3.	12			31	4	31	16	318	320	322	324	326	328	330	332



INTERIOR EXTERIOR TOTAL 387sqFT/36M2 137sqFT/12,7M2 **524sqFT/48,7M2** 











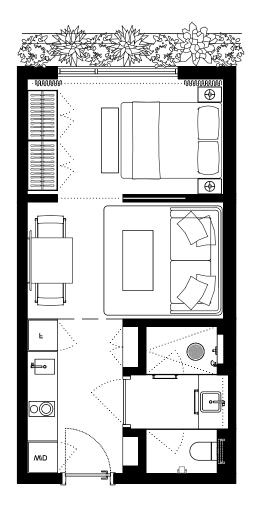
301	303	305	307		309	311	313	315	317	319	321	323	325	327	329			331	333	335	337
302	304	306	308	31	10	3	12			31	4	31	16	318	320	322	324	326	328	330	332

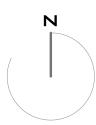
These drawings are conceptual only and are for the convenience of reference. They should not be relied upon as representations, express or implied, of the final detail of the residences. Units shown are examples of unit types and may not depict actual units. Stated square footages are ranges for a particular unit type and are measured to the exterior boundaries of the exterior walls and the centerline of interior demising walls and in fact vary from the area that would be determined by using the description and definition of the unit set forth in the declaration (which generally only includes the interior airspace between the perimeter walls and excludes interior structural components). Note that measurements of interior airspace between the perimeter walls and excludes interior structural components). Note that measurements of interior airspace between the perimeter walls and excludes interior structural components). Note that measurements of interior airspace between the perimeter walls and excludes interior structural components). Note that measurements of interior airspace between the perimeter walls and excludes interior structural components). Note that measurements of interior airspace between the perimeter walls and excludes interior structural components. Accordingly, the area of the actual room will typically be smaller than the product obtained by multiplying the stated length times width. All dimensions are approximate and may vary with actual construction, and all floor plans and development plans are subject to change.



INTERIOR
EXTERIOR
TOTAL

387sQFT/36M2 NO TERRACE 387sQFT/36M2







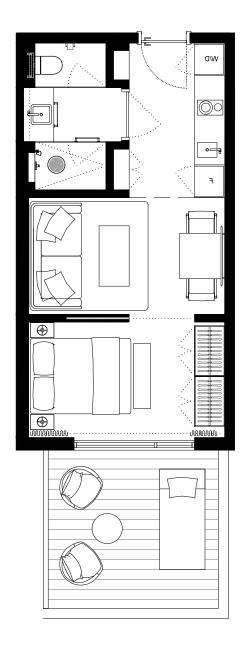


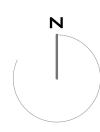


301	303	305	307		309	311	313	315	317	319	321	323	325	327	329	,		331	333	335	337
302	304	306	308	3	10	3	12			31	4	31	16	318	320	322	324	326	328	330	332



INTERIOR EXTERIOR TOTAL 387sqFT/36M2 137sqFT/12,7M2 **524sqFT/48,7M2** 









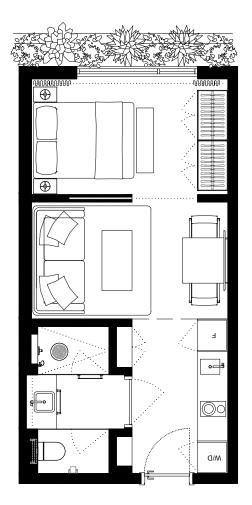



301	303	305	307	5	309	311	313	315	317	319	321	323	325	327	329	,		331	333	335	337
302	304	306	308	31	0	3	12			31	4	31	16	318	320	322	324	326	328	330	332



INTERIOR
EXTERIOR
TOTAL

387sqft/36M2 NO TERRACE 387sqft/36M2







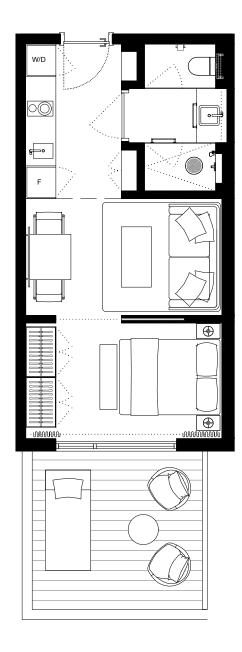


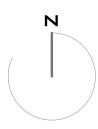


301	303	305	307		309	311	313	315	317	319	321	323	325	327	329			331	333	335	337
302	304	306	308	3	310	3.	12			31	4	31	6	318	320	322	324	326	328	330	332



INTERIOR EXTERIOR TOTAL 387sqFT/36M2 137sqFT/12,7M2 **524sqFT/48,7M2** 









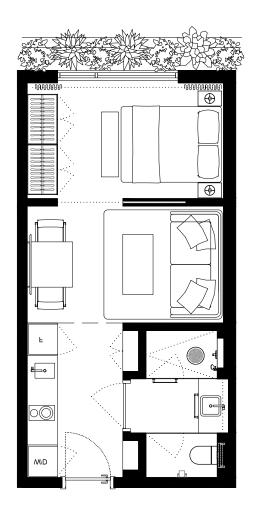


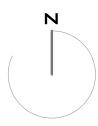
301	303	305	307	5	309	311	313	315	317	319	321	323	325	327	329			331	333	335	337
302	304	306	308	31	0	3	12			31	4	31	16	318	320	322	324	326	328	330	332



INTERIOR
EXTERIOR
TOTAL

387sqft/36M2 No terrace 387sqft/36M2







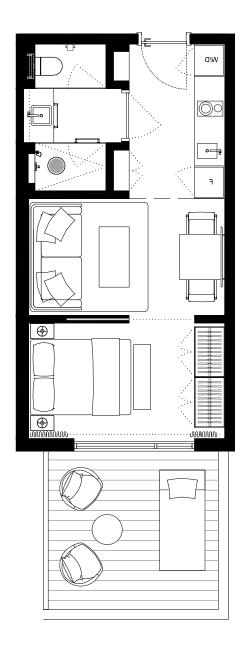


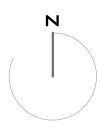


301	303	305	307		309	311	313	315	317	319	321	323	325	327	329			331	333	335	337
302	304	306	308	3	110	3	12			31	4	31	16	318	320	322	324	326	328	330	332



INTERIOR EXTERIOR TOTAL 387sqFT/36M2 137sqFT/12,7M2 **524sqFT/48,7M2** 











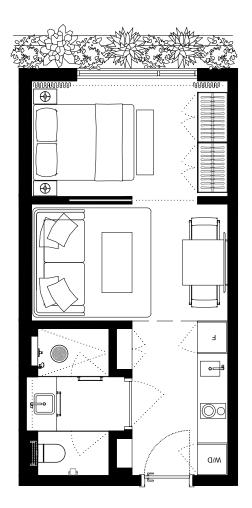
301	303	305	307		309	311	313	315	317	319	321	323	325	327	329	,		331	333	335	337
302	304	306	308	3	110	3	12			31	4	31	16	318	320	322	324	326	328	330	332


These drawings are conceptual only and are for the convenience of reference. They should not be relied upon as representations, express or implied, of the final detail of the residences. Units shown are examples of unit types and may not depict actual units. Stated square footages are ranges for a particular unit type and are measured to the exterior boundaries of the exterior walls and the centerline of interior demising walls and in fact vary from the area that would be determined by using the description and definition of the unit set forth in the declaration (which generally only includes the interior airspace between the perimeter walls and excludes interior structural components). Note that measurements of interior airspace between the perimeter walls and excludes interior structural components). Note that measurements of interior airspace between the perimeter walls and excludes interior structural components). Note that measurements of interior airspace between the perimeter walls and excludes interior structural components). Note that measurements of interior airspace between the perimeter walls and excludes interior structural components). Note that measurements of interior airspace between the perimeter walls and excludes interior structural components. Accordingly, the area of the actual room will typically be smaller than the product obtained by multiplying the stated length times width. All dimensions are approximate and may vary with actual construction, and all floor plans and development plans are subject to change.



INTERIOR
EXTERIOR
TOTAL

387sqft/36M2 NO TERRACE 387sqft/36M2







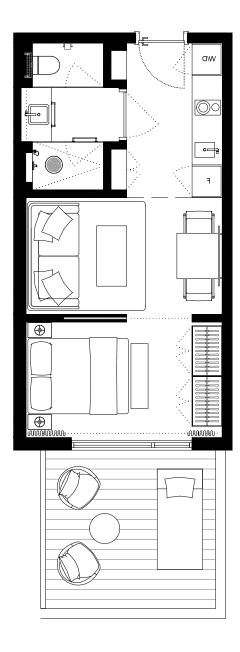





301	303	305	307		309	311	313	315	317	319	321	323	325	327	329			331	333	335	337
302	304	306	308	3	110	3.	12			31	4	31	16	318	320	322	324	326	328	330	332



INTERIOR EXTERIOR TOTAL 387sqFT/36M2 137sqFT/12,7M2 **524sqFT/48,7M2** 











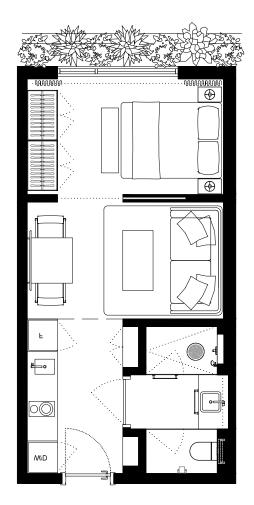
301	303	305	307		309	311	313	315	317	319	321	323	325	327	329			331	333	335	337
302	304	306	308	3	310	3.	12			31	4	31	16	318	320	322	324	326	328	330	332


These drawings are conceptual only and are for the convenience of reference. They should not be relied upon as representations, express or implied, of the final detail of the residences. Units shown are examples of unit types and may not depict actual units. Stated square footages are ranges for a particular unit type and are measured to the exterior boundaries of the exterior walls and the centerline of interior demising walls and in fact vary from the area that would be determined by using the description and definition of the unit set forth in the declaration (which generally only includes the interior airspace between the perimeter walls and excludes interior structural components). Note that measurements of interior airspace between the perimeter walls and excludes interior structural components). Note that measurements of interior airspace between the perimeter walls and excludes interior structural components). Note that measurements of interior airspace between the perimeter walls and excludes interior structural components). Note that measurements of interior airspace between the perimeter walls and excludes interior structural components). Note that measurements of interior airspace between the perimeter walls and excludes interior structural components. Accordingly, the area of the actual room will typically be smaller than the product obtained by multiplying the stated length times width. All dimensions are approximate and may vary with actual construction, and all floor plans and development plans are subject to change.



INTERIOR
EXTERIOR
TOTAL

387sQFT/36M2 NO TERRACE 387sQFT/36M2







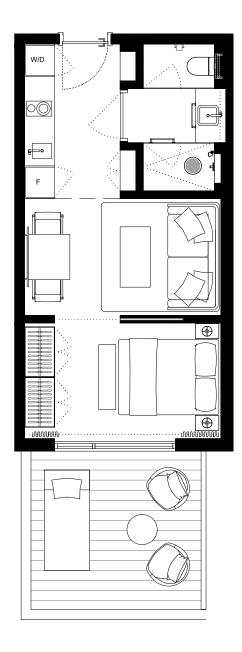


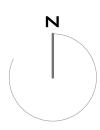


301	303	305	307		309	311	313	315	317	319	321	323	325	327	329	,		331	333	335	337
302	304	306	308	3	10	3	12			31	4	31	16	318	320	322	324	326	328	330	332



INTERIOR EXTERIOR TOTAL 387sqFT/36M2 137sqFT/12,7M2 **524sqFT/48,7M2** 











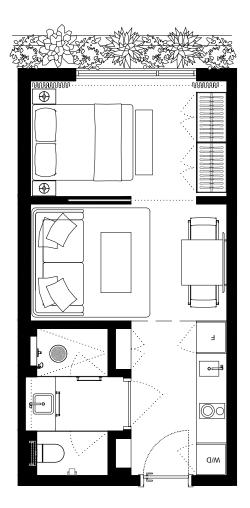
301	303	305	307		309	311	313	315	317	319	321	323	325	327	329	,		331	333	335	337
302	304	306	308	3	10	3	12			31	4	31	16	318	320	322	324	326	328	330	332

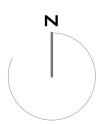
These drawings are conceptual only and are for the convenience of reference. They should not be relied upon as representations, express or implied, of the final detail of the residences. Units shown are examples of unit types and may not depict actual units. Stated square footages are ranges for a particular unit type and are measured to the exterior boundaries of the exterior walls and the centerline of interior demising walls and in fact vary from the area that would be determined by using the description and definition of the unit set forth in the declaration (which generally only includes the interior airspace between the perimeter walls and excludes interior structural components). Note that measurements of interior airspace between the perimeter walls and excludes interior structural components). Note that measurements of interior airspace between the perimeter walls and excludes interior structural components). Note that measurements of interior airspace between the perimeter walls and excludes interior structural components). Note that measurements of interior airspace between the perimeter walls and excludes interior structural components). Note that measurements of interior airspace between the perimeter walls and excludes interior structural components. Accordingly, the area of the actual room will typically be smaller than the product obtained by multiplying the stated length times width. All dimensions are approximate and may vary with actual construction, and all floor plans and development plans are subject to change.



INTERIOR
EXTERIOR
TOTAL

387sqft/36M2 No terrace 387sqft/36M2











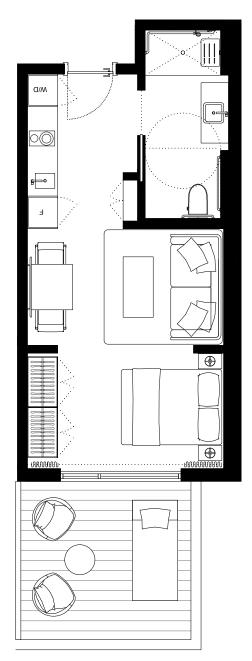
301	303	305	307		309	311	313	315	317	319	321	323	325	327	329			331	333	335	337
302	304	306	308	3	10	3.	12			31	4	31	16	318	320	322	324	326	328	330	332

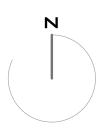


INTERIOR EXTERIOR

TOTAL

420sqFT/39M2 137sqFT/12,7M2 **557sqFT/51,7M2** 













301	303	305	307	309	311	313	315	317	319	321	323	325	327	329			331	333	335	337
302	304	306	308	310	3	12			31	4	31	16	318	320	322	324	326	328	330	332



INTERIOR
EXTERIOR
TOTAL

387sQFT/36M2 NO TERRACE 387sQFT/36M2









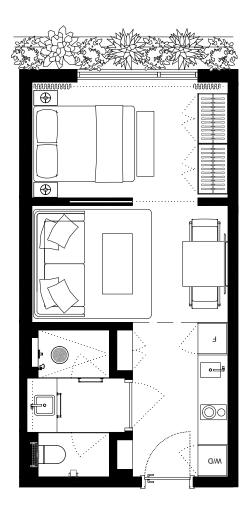


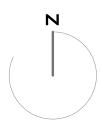
301	303	305	307		309	311	313	315	317	319	321	323	325	327	329	,		331	333	335	337
302	304	306	308	3	110	3.	12			31	4	31	16	318	320	322	324	326	328	330	332



INTERIOR
EXTERIOR
TOTAL

387sqft/36M2 NO TERRACE 387sqft/36M2







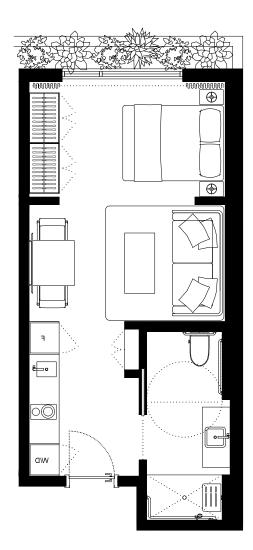


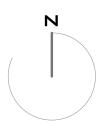


301	303	305	307		309	311	313	315	317	319	321	323	325	327	329			331	333	335	337
302	304	306	308	;	310	3.	12			31	4	31	16	318	320	322	324	326	328	330	332



INTERIOR EXTERIOR TOTAL 420sQFT/39M2 NO TERRACE 420sQFT/39M2





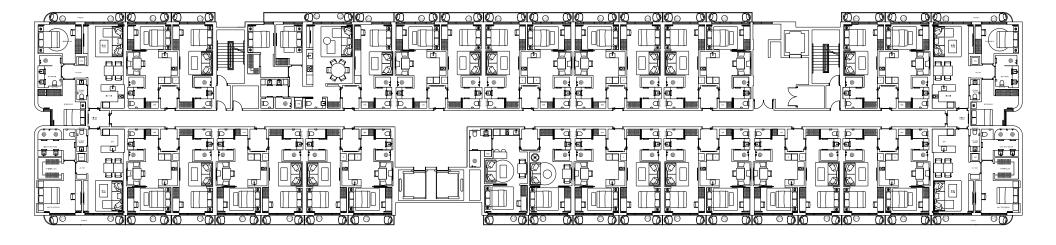






301	303	305	307		309	311	313	315	317	319	321	323	325	327	329			331	333	335	337
302	304	306	308	3	310	3.	12			31	4	31	16	318	320	322	324	326	328	330	332





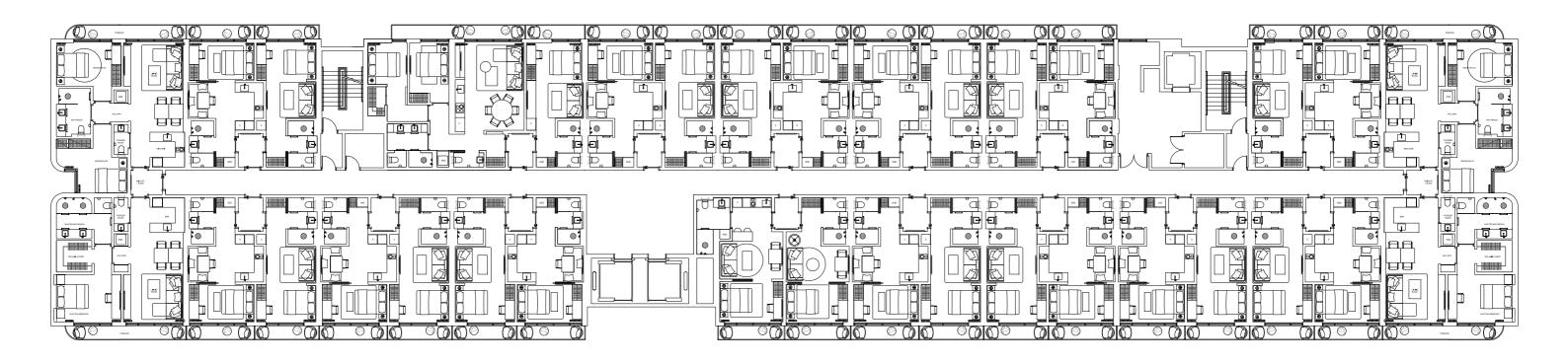






01	03		05	07	09	11	13		15	17
	02	04	06		08	10	12	14	16	









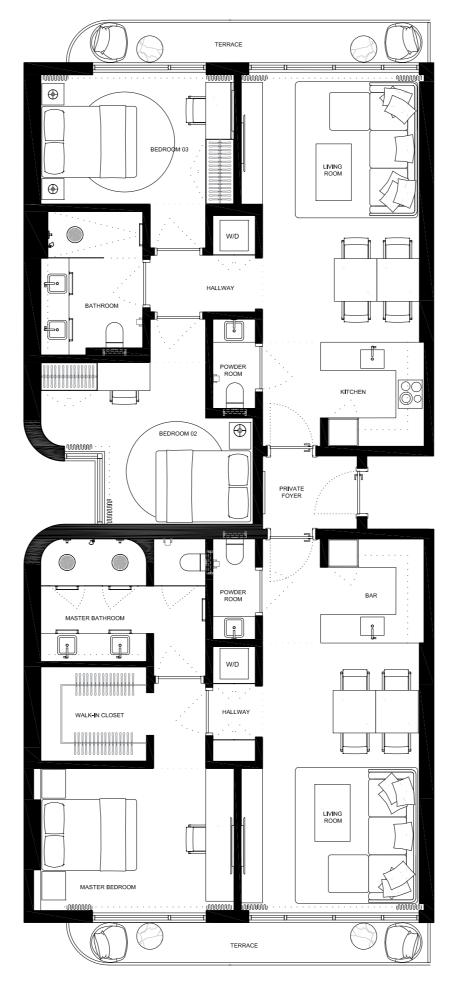


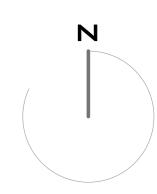
01	03		05	07	09	11	13		15	17
	02	04	06		08	10	12	14	16	



3 BED+2 BATH+ 2 1/2BATH

INTERIOR 1676sQFT/155,7M2
EXTERIOR 150sQFT/13,9M2
TOTAL 1826sQFT/169,6M2

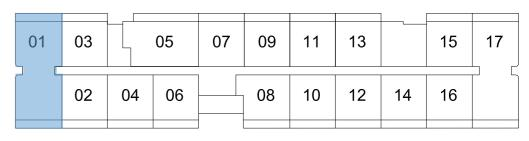














# UNIT D2

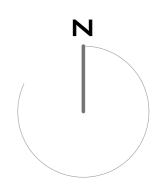
# 2 BED + 2 BATH

INTERIOR
EXTERIOR
TOTAL

774sQFT/72M2 84sQFT/7,7M2

854sQFT/79,7M2











01	03		05	07	09	11	13		15	17
	02	04	06		08	10	12	14	16	



# 2 BED + 2 BATH

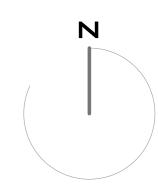
INTERIOR **EXTERIOR** TOTAL

774sQFT/72M2 84sQFT/7,7M2

854sQFT/79,7M2













01	03		05	07	09	11	13		15	17
	02	04	06		08	10	12	14	16	



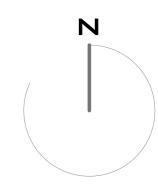
# 2 BED + 2 BATH

INTERIOR
EXTERIOR
TOTAL

774sQFT/72M2 84sQFT/7,7M2

854sQFT/79,7M2









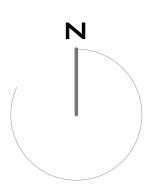


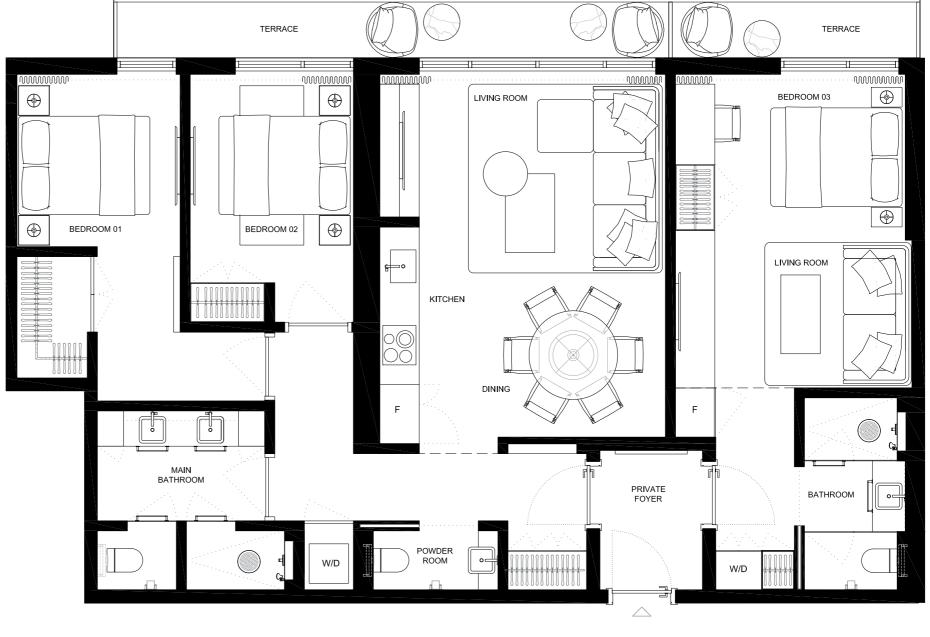
01	03		05	07	09	11	13		15	17
	02	04	06		08	10	12	14	16	



3 BED+2 BATH+ 2 1/2BATH

INTERIOR 1233sQFT/114,6M2
EXTERIOR 127sQFT/11,8M2
TOTAL 136OsQFT/126,4M2











01	03		05	07	09	11	13		15	17
	02	04	06		08	10	12	14	16	



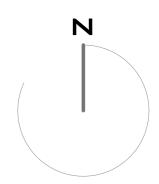
# 2 BED + 2 BATH

INTERIOR
EXTERIOR
TOTAL

774sQFT/72M2 84sQFT/7,7M2

854sQFT/79,7M2











01	03		05	07	09	11	13		15	17
	02	04	06		08	10	12	14	16	



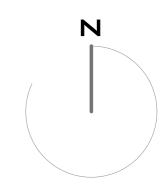
# 2 BED + 2 BATH

INTERIOR
EXTERIOR
TOTAL

774sQFT/72M2 84sQFT/7,7M2

854sQFT/79,7M2











01	03		05	07	09	11	13		15	17
	02	04	06		08	10	12	14	16	

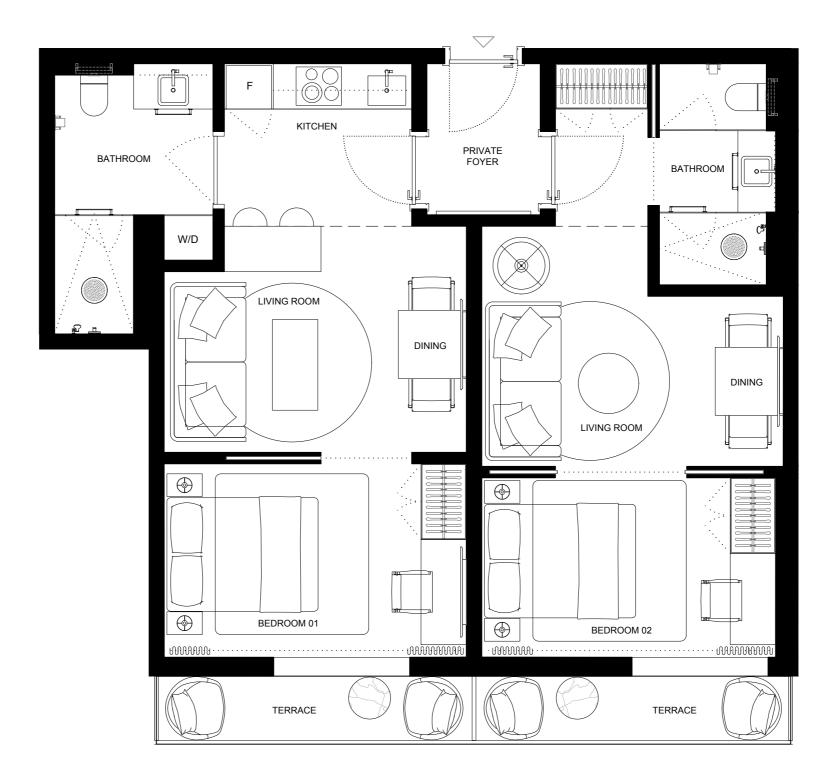


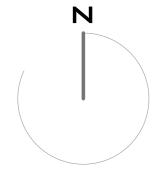
# 2 BED + 2 BATH

INTERIOR
EXTERIOR
TOTAL

849sQFT/78,9M2 134sQFT/12,4M2

983sQFT/91,3M2











01	03		05	07	09	11	13		15	17
	02	04	06		08	10	12	14	16	



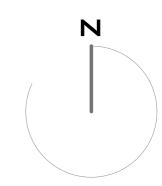
# 2 BED + 2 BATH

INTERIOR
EXTERIOR
TOTAL

774sQFT/72M2 84sQFT/7,7M2

854sQFT/79,7M2











01	03		05	07	09	11	13		15	17
	02	04	06		08	10	12	14	16	



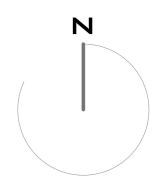
# 2 BED + 2 BATH

INTERIOR
EXTERIOR
TOTAL

774sQFT/72M2 84sQFT/7,7M2

854sQFT/79,7M2











01	03		05	07	09	11	13		15	17
	02	04	06		08	10	12	14	16	



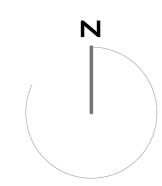
# 2 BED + 2 BATH

INTERIOR
EXTERIOR
TOTAL

774sQFT/72M2 84sQFT/7,7M2

854sQFT/79,7M2











01	03		05	07	09	11	13		15	17
	02	04	06		08	10	12	14	16	



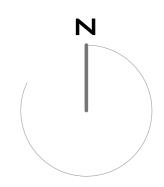
# 2 BED + 2 BATH

INTERIOR
EXTERIOR
TOTAL

774sQFT/72M2 84sQFT/7,7M2

854sQFT/79,7M2











01	03		05	07	09	11	13		15	17
	02	04	06		08	10	12	14	16	




# 2 BED + 2 BATH

INTERIOR
EXTERIOR
TOTAL

774sQFT/72M2 84sQFT/7,7M2

854sQFT/79,7M2











01	03		05	07	09	11	13		15	17
	02	04	06		08	10	12	14	16	



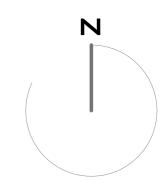
# 2 BED + 2 BATH

INTERIOR
EXTERIOR
TOTAL

774sQFT/72M2 84sQFT/7,7M2

854sQFT/79,7M2











01	03		05	07	09	11	13		15	17
	02	04	06		08	10	12	14	16	

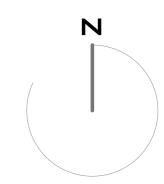


# 2 BED + 2 BATH

INTERIOR EXTERIOR 774sQFT/72M2 84sQFT/7,7M2

TOTAL 854SQFT/79,7M2











01	03		05	07	09	11	13		15	17
	02	04	06		08	10	12	14	16	



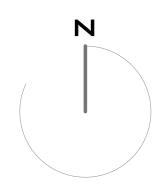
# 2 BED + 2 BATH

INTERIOR
EXTERIOR
TOTAL

774sQFT/72M2 84sQFT/7,7M2

854sQFT/79,7M2









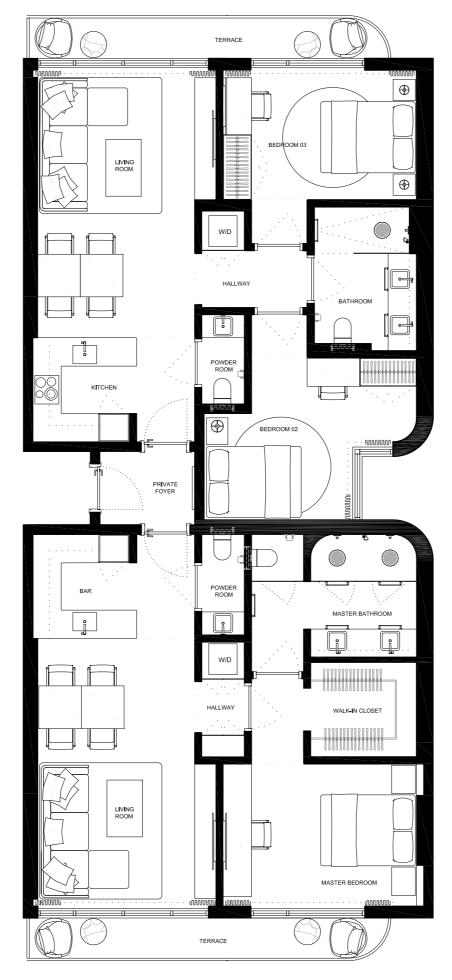


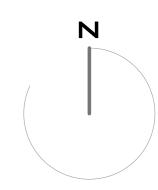
01	03		05	07	09	11	13		15	17
	02	04	06		08	10	12	14	16	



3 BED+2 BATH+ 2 1/2BATH

INTERIOR 1676sQFT/155,7M2
EXTERIOR 150sQFT/13,9M2
TOTAL 1826sQFT/169,6M2

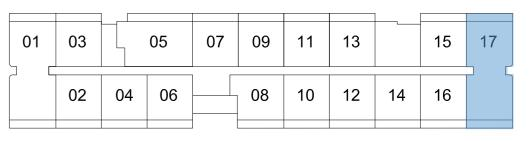








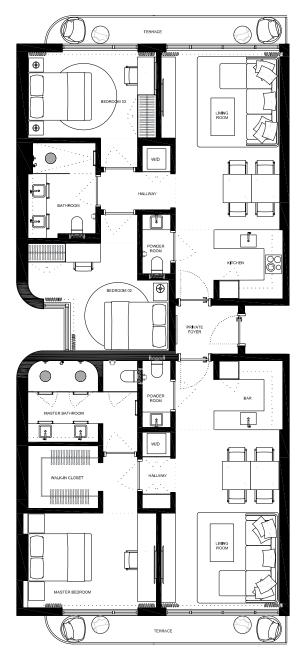







3 BED+2 BATH+ 2 1/2BATH

INTERIOR 1676sqFT/155,7M2 EXTERIOR 150sqFT/13,9M2 TOTAL 1826sqFT/169,6M2











01	03		05	07	09	11	13		15	17
	02	04	06		08	10	12	14	16	

These drawings are conceptual only and are for the convenience of reference. They should not be relied upon as representations, express or implied, of the final detail of the residences. Units shown are examples of unit types and may not depict actual units. Stated square footages are ranges for a particular unit type and are measured to the exterior boundaries of the exterior walls and the centerline of interior demising walls and in fact vary from the area that would be determined by using the description and definition of the unit set forth in the declaration (which generally only includes the interior airspace between the perimeter walls and excludes interior structural components). Note that measurements of interior airspace between the perimeter walls and excludes interior structural components). Note that measurements of interior airspace between the perimeter walls and excludes interior structural components). Note that measurements of interior airspace between the perimeter walls and excludes interior structural components). Note that measurements of interior airspace between the perimeter walls and excludes interior structural components). Note that measurements of interior airspace between the perimeter walls and excludes interior structural components. Accordingly, the area of the actual room will typically be smaller than the product obtained by multiplying the stated length times width. All dimensions are approximate and may vary with actual construction, and all floor plans and development plans are subject to change.

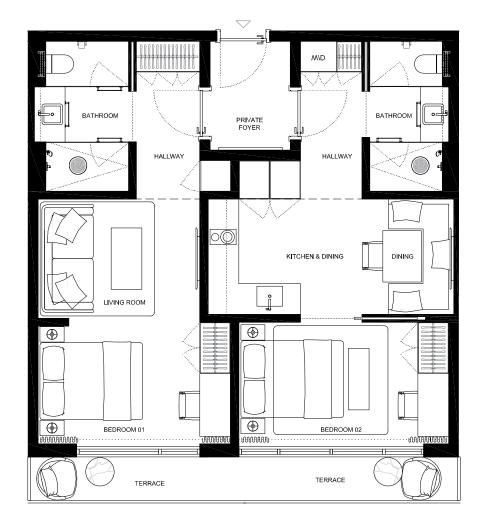


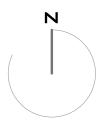
#### 2 BED + 2 BATH

 INTERIOR
 774sqft/72m2

 EXTERIOR
 84sqft/7,7m2

 TOTAL
 854sqft/79,7m2











01	03		05	07	09	11	13		15	17
	02	04	06		08	10	12	14	16	

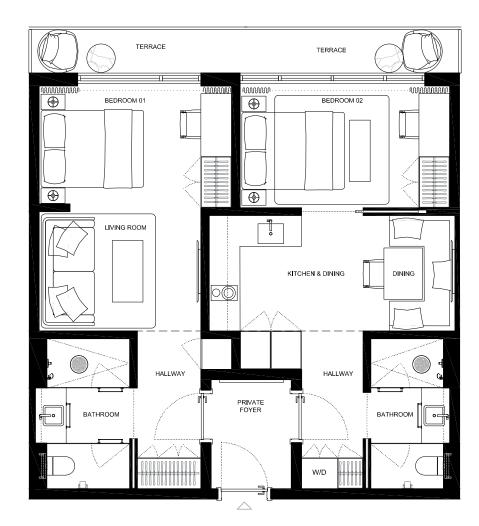


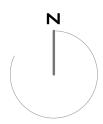
#### 2 BED + 2 BATH

 INTERIOR
 774sqft/72m2

 EXTERIOR
 84sqft/7,7m2

 TOTAL
 854sqft/79,7m2











01	03		05	07	09	11	13		15	17
	02	04	06		08	10	12	14	16	

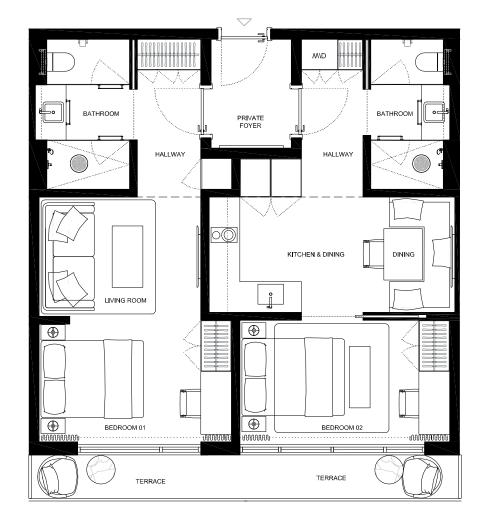


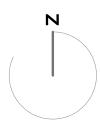
#### 2 BED + 2 BATH

 INTERIOR
 774sqft/72m2

 EXTERIOR
 84sqft/7,7m2

 TOTAL
 854sqft/79,7m2











01	03		05	07	09	11	13		15	17
	02	04	06		08	10	12	14	16	

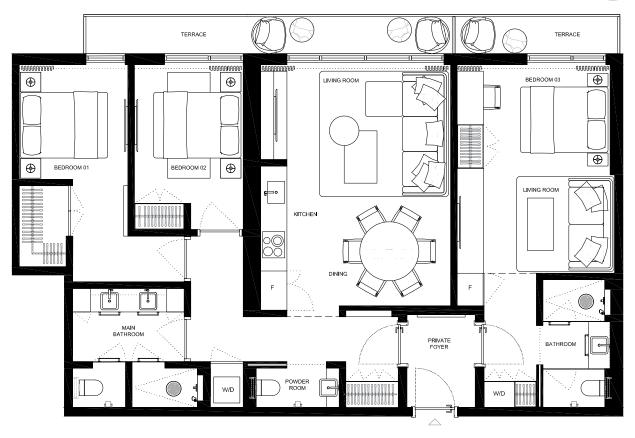


# N |

## UNIT 05

## 3 BED+2 BATH+ 2 1/2BATH

INTERIOR 1233sqFT/114,6M2 EXTERIOR 127sqFT/11,8M2 TOTAL 136OsqFT/126,4M2









01	03		05	07	09	11	13		15	17
	02	04	06		08	10	12	14	16	

These drawings are conceptual only and are for the convenience of reference. They should not be relied upon as representations, express or implied, of the final detail of the residences. Units shown are examples of unit types and may not depict actual units. Stated square footages are ranges for a particular unit type and are measured to the exterior boundaries of the exterior walls and the centerline of interior demising walls and in fact vary from the area that would be determined by using the description and definition of the unit set forth in the declaration (which generally only includes the interior airspace between the perimeter walls and excludes interior structural components). Note that measurements of interior airspace between the perimeter walls and excludes interior structural components). Note that measurements of interior airspace between the perimeter walls and excludes interior structural components). Note that measurements of interior airspace between the perimeter walls and excludes interior structural components). Note that measurements of interior airspace between the perimeter walls and excludes interior structural components). Note that measurements of interior airspace between the perimeter walls and excludes interior structural components. Accordingly, the area of the actual room will typically be smaller than the product obtained by multiplying the stated length times width. All dimensions are approximate and may vary with actual construction, and all floor plans and development plans are subject to change.

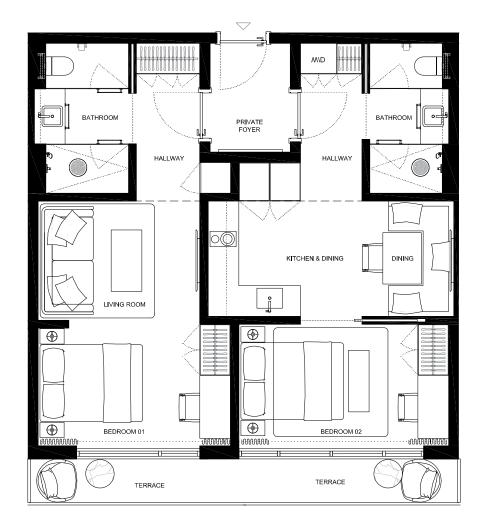


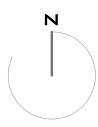
#### 2 BED + 2 BATH

 INTERIOR
 774sqft/72m2

 EXTERIOR
 84sqft/7,7m2

 TOTAL
 854sqft/79,7m2











01	03		C	)5	07	09	11	13		15	17
	02	04	4	06		08	10	12	14	16	



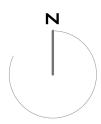
#### 2 BED + 2 BATH

 INTERIOR
 774sqft/72M2

 EXTERIOR
 84sqft/7,7M2

 TOTAL
 854sqft/79,7M2









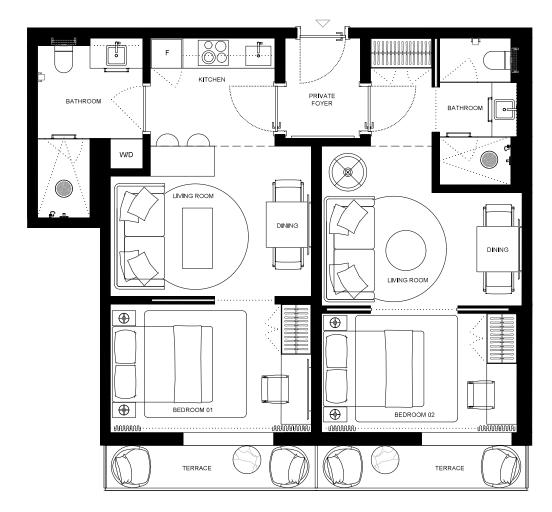


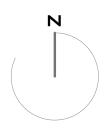
01	03		05	07	09	11	13		15	17
	02	04	06		08	10	12	14	16	



#### 2 BED + 2 BATH

INTERIOR 849sqFT/78,9M2 EXTERIOR 134sqFT/12,4M2 TOTAL 983sqFT/91,3M2











01	03		05	07	09	11	13		15	17
	02	04	06		08	10	12	14	16	




#### 2 BED + 2 BATH

 INTERIOR
 774sqft/72m2

 EXTERIOR
 84sqft/7,7m2

 TOTAL
 854sqft/79,7m2











01	03		05	07	09	11	13		15	17
	02	04	06		08	10	12	14	16	

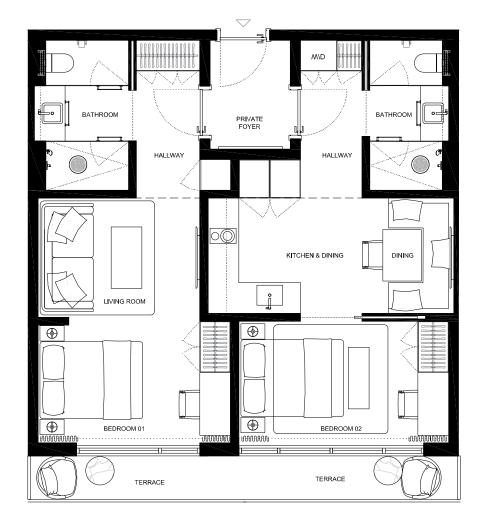


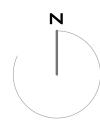
#### 2 BED + 2 BATH

 INTERIOR
 774sqft/72m2

 EXTERIOR
 84sqft/7,7m2

 TOTAL
 854sqft/79,7m2











01	03		05	07	09	11	13		15	17
	02	04	06		08	10	12	14	16	



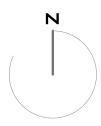
#### 2 BED + 2 BATH

 INTERIOR
 774sqft/72M2

 EXTERIOR
 84sqft/7,7M2

 TOTAL
 854sqft/79,7M2











01	03		05	07	09	11	13		15	17
	02	04	06		08	10	12	14	16	

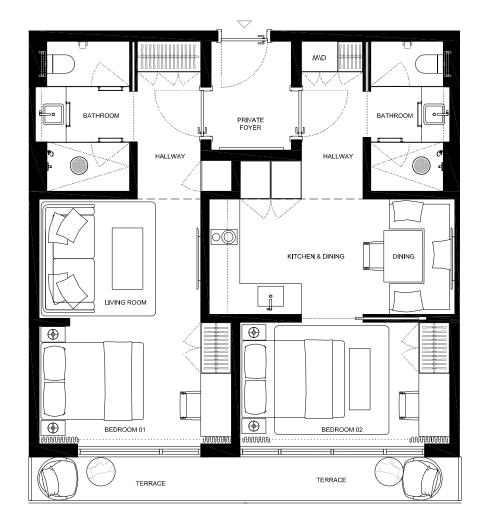


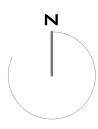
#### 2 BED + 2 BATH

 INTERIOR
 774sqft/72m2

 EXTERIOR
 84sqft/7,7m2

 TOTAL
 854sqft/79,7m2











01	03		05	07	09	11	13		15	17
	02	04	06		08	10	12	14	16	



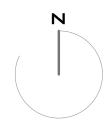
#### 2 BED + 2 BATH

 INTERIOR
 774sqft/72м2

 EXTERIOR
 84sqft/7,7м2

 TOTAL
 854sqft/79,7м2











01	03		05	07	09	11	13		15	17
	02	04	06		08	10	12	14	16	

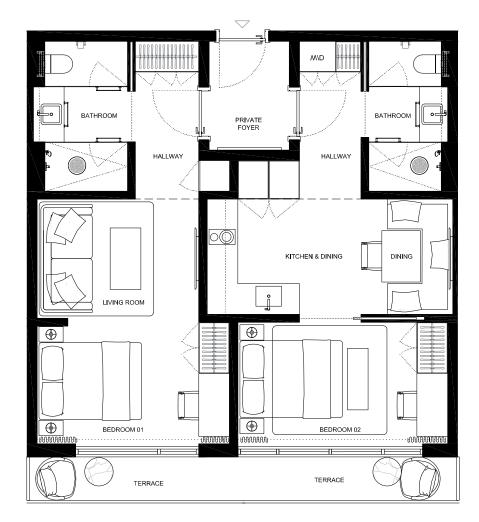


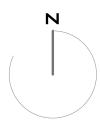
#### 2 BED + 2 BATH

 INTERIOR
 774sqft/72m2

 EXTERIOR
 84sqft/7,7m2

 TOTAL
 854sqft/79,7m2











01	03		05	07	09	11	13		15	17
	02	04	06		08	10	12	14	16	



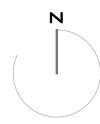
#### 2 BED + 2 BATH

 INTERIOR
 774sqft/72m2

 EXTERIOR
 84sqft/7,7m2

 TOTAL
 854sqft/79,7m2











01	03		05	07	09	11	13		15	17
	02	04	06		08	10	12	14	16	




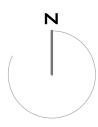
#### 2 BED + 2 BATH

 INTERIOR
 774sqft/72m2

 EXTERIOR
 84sqft/7,7m2

 TOTAL
 854sqft/79,7m2









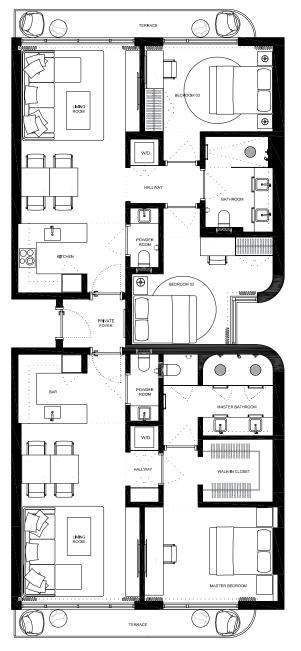


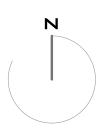
01	03		05	07	09	11	13		15	17
	02	04	06		08	10	12	14	16	



3 BED+2 BATH+ 2 1/2BATH

INTERIOR 1676sqFT/155,7M2 EXTERIOR 150sqFT/13,9M2 TOTAL 1826sqFT/169,6M2











01	03		05	07	09	11	13		15	17
	02	04	06		08	10	12	14	16	