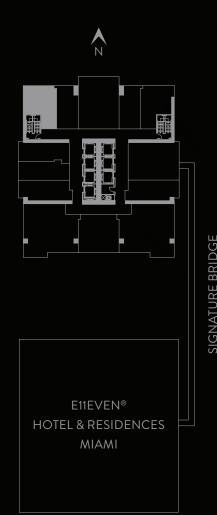




LEVELS 16 - 46

STUDIO | 1 BATH LEVELS 16-46 LIVING AREA: 477 S.F. | 44.31 M2

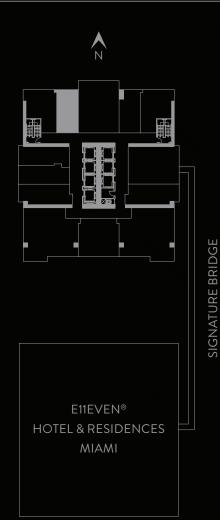




THESE DRAWINGS ARE CONCEPTUAL ONLY AND ARE FOR THE CONVENIENCE OF REFERENCE. THEY SHOULD NOT BE RELIED UPON AS REPRESENTATIONS, EXPRESS OR IMPLIED, OF THE FINAL DETAIL OF THE RESIDENCES. UNITS SHOWN ARE EXAMPLES OF UNIT TYPES AND MAY NOT DEPICT ACTUAL UNITS. STATED SQUARE FOOTAGES ARE RANGES FOR A PARTICULAR UNIT TYPE AND ARE MEASURED TO THE EXTERIOR BOUNDARIES. OF THE FINAL DETAIL OF THE EXTERIOR BUINT TYPES AND AND INCLUDES THE INTERIOR DEMISING WALLS ARE LARGER THAN THE AREA THAT WOULD BE DETERMINED BY USING THE DESCRIPTION AND DEFINITION OF THE "UNIT" SET FORTH IN THE DECLARATION AND/OR THE PROSPECTUS (WHICH GENERALLY ONLY INCLUDES THE INTERIOR AIRSPACE BETWEEN THE PERIMETER WALLS AND EXCLUDES INTERIOR STRUCTURAL COMPONENTS). THE AREA OF THE UNIT SET FORTH IN THE DECLARATION AND/OR THE PROSPECTUS (WHICH GENERALLY ONLY INCLUDES THE INTERIOR AIRSPACE BETWEEN THE PERIMETER WALLS AND EXCLUDES INTERIOR STRUCTURAL COMPONENTS). THE AREA OF THE UNIT SET FORTH IN THE DECLARATION AND/OR THE PROSPECTUS (WHICH GENERALLY ONLY INCLUDES THE INTERIOR AIRSPACE BETWEEN THE PERIMETER WALLS AND EXCLUDES INTERIOR STRUCTURAL COMPONENTS). THE AREA OF THE UNIT SET FORTH IN THE DECLARATION AND/OR THE PROSPECTUS (WHICH GENERALLY ONLY INCLUDES THE INTERIOR AIRSPACE BETWEEN THE PERIMETER WALLS AND EXCLUDES INTERIOR STRUCTURAL COMPONENTS). THE AREA OF THE UNIT SET FORTH IN THE DECLARATION AND/OR THE PROSPECTUS (WHICH GENERALLY ONLY INCLUDES THE INTERIOR AIRSPACE BETWEEN THE PERIMETER WALLS AND EXCLUDES INTERIOR STRUCTURAL COMPONENTS). THE AREA OF THE UNIT SET FORTH IN THE DECLARATION AND/OR THE PROSPECTUS IS LESS THAN THE SOURCE SOLUTE ON THE FORTAGE REPRESENTATION AND/OR THE PROSPECTUS (WHICH GENERALLY ONLY INCLUDES THE INTERIOR AIRSPACE BETWEEN THE PROSPECTUS IS LESS THAN THE SOURCE ARE REPRESENTATION AND ANY ADDENDATHERS, SOLE AND ANY ADDENDA THERES OR DEVICIDINS OF APEL

LEVELS 16 - 46

STUDIO | 1 BATH LEVELS 16-46 LIVING AREA: 384 S.F. | 35.67 M2





THESE DRAWINGS ARE CONCEPTUAL ONLY AND ARE FOR THE CONVENIENCE OF REFERENCE. THEY SHOULD NOT BE RELIED UPON AS REPRESENTATIONS, EXPRESS OR IMPLIED, OF THE FINAL DETAIL OF THE RESIDENCES. UNITS SHOWN ARE EXAMPLES OF UNITTYPES AND MAY NOT DEPICT ACTUAL UNITS. STATED SQUARE FOOTAGES ARE RANGES FOR A PARTICULAR UNIT TYPE AND ARE MEASURED TO THE EXTERIOR BOUNDARIES. OF THE FINAL DETAIL OF THE RESIDENCES. UNITS SHOWN ARE EXAMPLES OF UNITTYPES AND MAY NOT DEPICT ACTUAL UNITS. STATED SQUARE FOOTAGES ARE RANGES FOR A PARTICULAR UNIT TYPE AND ARE MEASURED TO THE EXTERIOR BOUNDARIES. OF THE EXTERIOR WALLS AND THE CONTRECTOR DEMISING WALLS ARE LARGER THAN THE AREA THAT WOULD BE DETERMINED BY USING THE DESCRIPTION AND DEFINITION OF THE "UNIT" SET FORTH IN THE DECLARATION AND/OR THE PROSPECTUS (WHICH GENERALLY ONLY INCLUDES THE INTERIOR AIRSPACE BETWEEN THE PERIMETER WALLS AND EXCLUDES INTERIOR STRUCTURAL COMPONENTS). THE AREA OF THE UNIT. STATED SQUARE FOOTAGES ARE RANGES FOR A PARTICULAR UNIT TYPE AND ARE MEASURED TO THE EXTERIOR BOUNDARIES. OF THE EXTERIOR BOUNDARIES. OF THE EXTERIOR BOUNDARIES. OF THE EXTERIOR WALLS AND THE CONTRUCTURE OF INTERIOR DESCRIPTION AND DESCRIPTION AND DESCRIPTION AND DESCRIPTION OF THE "UNIT" SET FORTH IN THE DECLARATION AND/OR THE PROSPECTUS (WHICH GENERALLY ONLY INCLUDES THE INTERIOR AIR SPACE BETWEEN THE PROSPECTUS IS INFORT THE DESCRIPTION AND DESCRIPTION AND/OR THE PROSPECTUS (WHICH GENERALLY ONLY INCLUDES THE INTERIOR AIR SPACE BETWEEN THE PROSPECTUS INTERIOR STRUCTURAL COMPONENTS). THE AREA OF THE UNIT. STOLEARD THE DECLARATION AND/OR THE PROSPECTUS IS LESS THAN THE SQUARE FOOTAGE REFLECTED HERE. DEDUCES, PLUCTURAL CONSTRUCTIONS OF DETAIL ARE CONCEPTUAL ONLY AND ARE NOT NECESSARIE BETWEEN THE PROSPECTUS INTERIOR STRUCTURAL COMPONENTS). THE AREA THAT WOULD BE DETERMINED BY USING THE DESCRIPTION OF THE FOOTAGE REFLECTED HERE. DEDUCES, PLUCTURES, SOUTHAND AND ANY ADDENDA THERE OR DETAIL OR CONFIGURATION AND ANY ADDENDA THERE OR DETAIL ON THE PROSPECTUS INTERIOR SOFT AND ANY ADDENDA THE

E11EVEN® RESIDENCES MIAMI BEYOND

BEYOND RESIDENCE

LEVELS 16 - 46

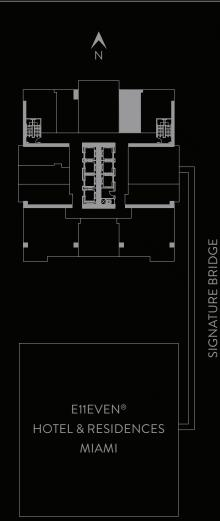


THESE DRAWINGS ARE CONCEPTUAL ONLY AND ARE FOR THE CONVENIENCE OF REFERENCE. THEY SHOULD NOT BE RELIED UPON AS REPRESENTATIONS, EXPRESS OR IMPLIED, OF THE FINAL DETAIL OF THE RESIDENCES. UNITS SHOWN ARE EXAMPLES OF UNITTYPES AND MAY NOT DEPICT ACTUAL UNITS. STATED SQUARE FOOTAGES ARE RANGES FOR A PARTICULAR UNIT TYPE AND ARE MEASURED TO THE EXTERIOR BOUNDARIES. OF THE RESIDENCES. UNITS SHOWN ARE EXAMPLES OF UNITTYPES AND MAY NOT DEPICT ACTUAL UNITS. STATED SQUARE FOOTAGES ARE RANGES FOR A PARTICULAR UNIT TYPE AND ARE MEASURED TO THE EXTERIOR BOUNDARIES. OF THE EXTERIOR WALLS AND THE CONTERLINE OF INTERIOR DEMISING WALLS ARE LARGER THAN THE AREA THAT WOULD BE DETERMINED BY USING THE DESCRIPTION AND DEFINITION OF THE "UNIT" SET FORTH IN THE DECLARATION AND/OR THE PROSPECTUS (WHICH GENERALLY ONLY INCLUDES THE INTERIOR BETWEEN THE PERIMETER WALLS AND EXCLUDES INTERIOR STRUCTURAL COMPONENTS). THE AREA OF THE CUNIT TYPE AND AND/OR THE PROSPECTUS IS LESS THAN THE AREA THAT WOULD BE DETERMINED BY USING THE DESCRIPTION AND/OR THE PROSPECTUS (WHICH GENERALLY ONLY INCLUDES THE INTERIOR AIRSPACE BETWEEN THE PERIMETER WALLS AND EXCLUDES INTERIOR STRUCTURAL COMPONENTS). THE AREA OF THE UNIT AS DEFINED IN THE DECLARATION AND/OR THE PROSPECTUS IS LESS THAN THE SOUARE FOOTAGE REFLECTED HERE. DEPICTIONS OF APPLIANCES, FULURAS, EQUIPMENT, COUNTERS, SOFFITS, FLOOR COVERINGS AND OTHER MATTERS OF DETAIL ARE CONCEPTUAL ONLY AND ARE NOT NECESSARILY INCLUDED IN EACH UNIT. CONSULT YOUR PURCHASE AGREEMENT AND ANY ADDENDA THERETO FOR THE INTERIOR SAND OTHER MATTERS OF DETAIL ARE CONCEPTUAL ONLY AND ARE NOT NECESSARILY INCLUDED IN EACH UNIT. CONSULT YOUR PURCHASE AGREEMENT AND ANY ADDENDA THERETO FOR THE INTERIOR SAND OTHER MATTERS OF DETAIL ARE CONCEPTUAL ONLY AND ARE NOT NECESSARILY INCLUDED IN EACH UNIT. CONSULT YOUR PURCHASE AGREEMENT AND ANY ADDENDA THERETO FOR THE ITEMS INCLUDED WITH ACTUAL CONSTRUCTION. ADDITIONALLY, MEASURES, SUPPONT ON ANY ADDENDA THERES OF DETAIL ARE CONCEPTUAL AND ANY FLOOR PLAN ARE NOTICE. SOLE AND MAY VARY



LEVELS 16 - 46

STUDIO | 1 BATH LEVELS 16-46 LIVING AREA: 384 S.F. | 35.67 M2





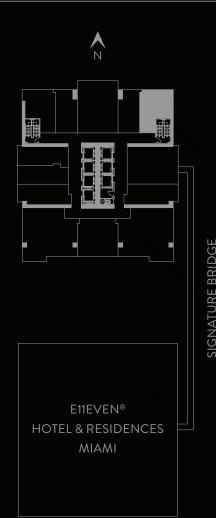
THESE DRAWINGS ARE CONCEPTUAL ONLY AND ARE FOR THE CONVENIENCE OF REFERENCE. THEY SHOULD NOT BE RELIED UPON AS REPRESENTATIONS, EXPRESS OR IMPLIED, OF THE FINAL DETAIL OF THE RESIDENCES. UNITS SHOWN ARE EXAMPLES OF UNITTYPES AND MAY NOT DEPICT ACTUAL UNITS. STATED SQUARE FOOTAGES ARE RANGES FOR A PARTICULAR UNIT TYPE AND ARE MEASURED TO THE EXTERIOR BOUNDARIES. OF THE RESIDENCES. UNITS SHOWN ARE EXAMPLES OF UNITTYPES AND MAY NOT DEPICT ACTUAL UNITS. STATED SQUARE FOOTAGES ARE RANGES FOR A PARTICULAR UNIT TYPE AND ARE MEASURED TO THE EXTERIOR BOUNDARIES. OF THE RESIDENCES. UNITS SHOWN ARE EXAMPLES OF UNITTYPES AND MAY NOT DEPICT ACTUAL UNITS. STATED SQUARE FOOTAGES ARE RANGES FOR A PARTICULAR UNIT TYPE AND ARE MEASURED TO THE EXTERIOR BOUNDARIES. OF THE RESIDENCES. UNITS SHOWN ARE EXAMPLES OF UNITTYPES AND MAY NOT DEPICT ACTUAL UNITS. STATED SQUARE FOOTAGES ARE RANGES FOR A PARTICULAR UNIT TYPE AND ARE MEASURED TO THE EXTERIOR BOUNDARIES. OF THE RESIDENCES. UNITS SHOWN ARE EXAMPLES OF UNITTYPES AND MAY NOT DEPICT ACTUAL UNITS. STATED SQUARE FOOTAGES ARE RANGES FOR A PARTICULAR UNIT TYPE AND ARE MEASURED TO THE EXTERIOR BOUNDARIES. OF THE RESIDENCES. UNITS SHOWN ARE EXAMPLES OF UNIT TYPES AND MAY NOT DEPICT ACTUAL UNITS. STATED SQUARE FOOTAGES ARE RANGES FOR A PARTICULAR UNIT TYPE AND ARE MEASURED TO THE EXTERIOR BOUNDARIES. OF THE DESCRIPTION AND DESCRIPTION AND/OR THE PROSPECTUS (WHICH GENERALLY ONLY INCLUDES THE INTERIOR SERVES. FOR THE NOTICULAR UNIT. CONSULT YOUR PROSPECTUS IS LESS THAN THE SOURCES. PORTH ON ANY ADDENDA THERED FOR THE CONTAGE ARE PROSPECTUS IS LESS THAN THE SOURCES. FORTH ON ANY ADDENDA THERED FOR THE INTERS OF DETAIL ARE CONCEPTUAL ONLY AND ARE NOT NECESSARILY INCLUDED IN EACH UNIT. CONSULT YOUR PURCHASE AGREEMENT AND ANY ADDENDA THERED FOR THE RADENS. FORTH ON ANY FLORE FORTAGE ARE APPROXIMATE, WILL VARY WITH ACTUAL CONSTRUCTION.

E11EVEN® RESIDENCES MIAMI BEYOND

BEYOND RESIDENCE

LEVELS 16 - 46

STUDIO | 1 BATH LEVELS 16-46 LIVING AREA: 477 S.F. | 44.31 M2





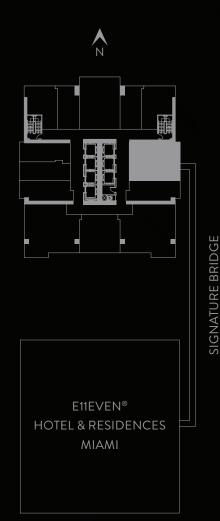
THESE DRAWINGS ARE CONCEPTUAL ONLY AND ARE FOR THE CONVENIENCE OF REFERENCE. THEY SHOULD NOT BE RELIED UPON AS REPRESENTATIONS, EXPRESS OR IMPLIED, OF THE FINAL DETAIL OF THE RESIDENCES. UNITS SHOWN ARE EXAMPLES OF UNITTYPES AND MAY NOT DEPICT ACTUAL UNITS. STATED SQUARE FOOTAGES ARE RANGES FOR A PARTICULAR UNIT TYPE AND ARE MEASURED TO THE EXTERIOR BOUNDARIES. OF THE RESIDENCES. UNITS SHOWN ARE EXAMPLES OF UNITTYPES AND MAY NOT DEPICT ACTUAL UNITS. STATED SQUARE FOOTAGES ARE RANGES FOR A PARTICULAR UNIT TYPE AND ARE MEASURED TO THE EXTERIOR BOUNDARIES. OF THE RESIDENCES. UNITS SHOWN ARE EXAMPLES OF UNITTYPES AND MAY NOT DEPICT ACTUAL UNITS. STATED SQUARE FOOTAGES ARE RANGES FOR A PARTICULAR UNIT TYPE AND ARE MEASURED TO THE EXTERIOR BOUNDARIES. OF THE RESIDENCES. UNITS SHOWN ARE EXAMPLES OF UNITTYPES AND MAY NOT DEPICT ACTUAL UNITS. STATED SQUARE FOOTAGES ARE RANGES FOR A PARTICULAR UNIT TYPE AND ARE MEASURED TO THE EXTERIOR BOUNDARIES. OF THE RESIDENCES. UNITS SHOWN ARE EXAMPLES OF UNITTYPES AND MAY NOT DEPICT ACTUAL UNITS. STATED SQUARE FOOTAGES ARE RANGES FOR A PARTICULAR UNIT TYPE AND ARE MEASURED TO THE EXTERIOR BOUNDARIES. OF THE RESIDENCES. UNITS SHOWN ARE EXAMPLES OF UNIT TYPES AND MAY NOT DEPICT ACTUAL UNITS. STATED SQUARE FOOTAGES ARE RANGES FOR A PARTICULAR UNIT TYPE AND ARE MEASURED TO THE EXTERIOR BOUNDARIES. OF THE DESCRIPTION AND DESCRIPTION AND/OR THE PROSPECTUS (WHICH GENERALLY ONLY INCLUDES THE INTERIOR SERVES. FOR THE NOTICULAR UNIT. CONSULT YOUR PROSPECTUS IS LESS THAN THE SOURCES. PORTH ON ANY ADDENDA THERED FOR THE CONTAGE ARE PROSPECTUS IS LESS THAN THE SOURCES. FORTH ON ANY ADDENDA THERED FOR THE INTERS OF DETAIL ARE CONCEPTUAL ONLY AND ARE NOT NECESSARILY INCLUDED IN EACH UNIT. CONSULT YOUR PURCHASE AGREEMENT AND ANY ADDENDA THERED FOR THE RADENS. FORTH ON ANY FLORE FORTAGE ARE APPROXIMATE, WILL VARY WITH ACTUAL CONSTRUCTION.

E11EVEN\* RESIDENCES MIAMI BEYOND

BEYOND RESIDENCE

LEVELS 16 - 46

1 BEDROOM | 1 BATH LEVELS 16-46 LIVING AREA: 668 S.F. | 62.06 M2 BALCONY: 119 S.F. | 11.06 M2





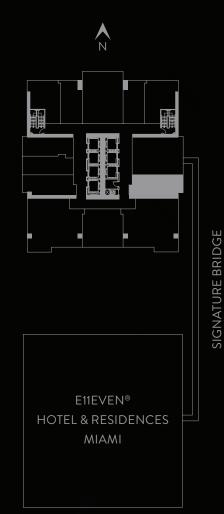
THESE DRAWINGS ARE CONCEPTUAL ONLY AND ARE FOR THE CONVENIENCE OF REFERENCE. THEY SHOULD NOT BE RELIED UPON AS REPRESENTATIONS, EXPRESS OR IMPLIED, OF THE FINAL DETAIL OF THE RESIDENCES. UNITS SHOWN ARE EXAMPLES OF UNITTYPES AND MAY NOT DEPICT ACTUAL UNITS. STATED SQUARE FOOTAGES ARE RANGES FOR A PARTICULAR UNIT TYPE AND ARE MEASURED TO THE EXTERIOR BOUNDARIES. OF THE FINAL DETAIL OF THE RESIDENCES. UNITS SHOWN ARE EXAMPLES OF UNITTYPES AND MAY NOT DEPICT ACTUAL UNITS. STATED SQUARE FOOTAGES ARE RANGES FOR A PARTICULAR UNIT TYPE AND ARE MEASURED TO THE EXTERIOR BOUNDARIES. OF THE EXTERIOR WALLS AND THE CONTRECTOR DEMISING WALLS ARE LARGER THAN THE AREA THAT WOULD BE DETERMINED BY USING THE DESCRIPTION AND DEFINITION OF THE "UNIT" SET FORTH IN THE DECLARATION AND/OR THE PROSPECTUS (WHICH GENERALLY ONLY INCLUDES THE INTERIOR AIRSPACE BETWEEN THE PERIMETER WALLS AND EXCLUDES INTERIOR STRUCTURAL COMPONENTS). THE AREA OF THE UNIT. STATED SQUARE FOOTAGES ARE RANGES FOR A PARTICULAR UNIT TYPE AND ARE MEASURED TO THE EXTERIOR BOUNDARIES. OF THE EXTERIOR BOUNDARIES. OF THE EXTERIOR BOUNDARIES. OF THE EXTERIOR WALLS AND THE CONTRUCTURE OF INTERIOR DESCRIPTION AND DESCRIPTION AND DESCRIPTION AND DESCRIPTION OF THE "UNIT" SET FORTH IN THE DECLARATION AND/OR THE PROSPECTUS (WHICH GENERALLY ONLY INCLUDES THE INTERIOR AIR SPACE BETWEEN THE PROSPECTUS IS INFORT THE DESCRIPTION AND DESCRIPTION AND/OR THE PROSPECTUS (WHICH GENERALLY ONLY INCLUDES THE INTERIOR AIR SPACE BETWEEN THE PROSPECTUS INTERIOR STRUCTURAL COMPONENTS). THE AREA OF THE UNIT. STOLEARD THE DECLARATION AND/OR THE PROSPECTUS IS LESS THAN THE SQUARE FOOTAGE REFLECTED HERE. DEDUCES, PLUCTURAL CONSTRUCTIONS OF DETAIL ARE CONCEPTUAL ONLY AND ARE NOT NECESSARIE BETWEEN THE PROSPECTUS INTERIOR STRUCTURAL COMPONENTS). THE AREA THAT WOULD BE DETERMINED BY USING THE DESCRIPTION OF THE FOOTAGE REFLECTED HERE. DEDUCES, PLUCTURES, SOUTHAND AND ANY ADDENDA THERE OR DETAIL OR CONFIGURATION AND ANY ADDENDA THERE OR DETAIL ON THE PROSPECTUS INTERIOR SOFT AND ANY ADDENDA THE

E11EVEN® RESIDENCES MIAMI BEYOND

BEYOND RESIDENCE

LEVLES 16 - 46

STUDIO | 1 BATH LEVELS 16-46 LIVING AREA: 405 S.F. | 37.63 M2 BALCONY: 55 S.F. | 5.11 M2





× N

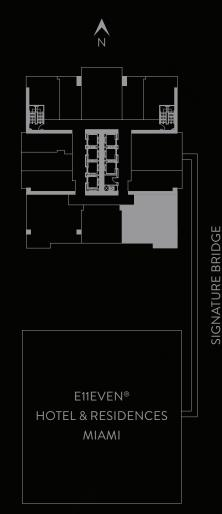
THESE DRAWINGS ARE CONCEPTUAL ONLY AND ARE FOR THE CONVENIENCE OF REFERENCE. THEY SHOULD NOT BE RELIED UPON AS REPRESENTATIONS, EXPRESS OR IMPLIED, OF THE FINAL DETAIL OF THE RESIDENCES. UNITS SHOWN ARE EXAMPLES OF UNITTYPES AND MAY NOT DEPICT ACTUAL UNITS. STATED SQUARE FOOTAGES ARE RANGES FOR A PARTICULAR UNIT TYPE AND ARE MEASURED TO THE EXTERIOR BOUNDARIES. OF THE FINAL DETAIL OF THE RESIDENCES. UNITS SHOWN ARE EXAMPLES OF UNITTYPES AND MAY NOT DEPICT ACTUAL UNITS. STATED SQUARE FOOTAGES ARE RANGES FOR A PARTICULAR UNIT TYPE AND ARE MEASURED TO THE EXTERIOR BOUNDARIES. OF THE EXTERIOR WALLS AND THE CONTRECTOR DEMISING WALLS ARE LARGER THAN THE AREA THAT WOULD BE DETERMINED BY USING THE DESCRIPTION AND DEFINITION OF THE "UNIT" SET FORTH IN THE DECLARATION AND/OR THE PROSPECTUS (WHICH GENERALLY ONLY INCLUDES THE INTERIOR AIRSPACE BETWEEN THE PERIMETER WALLS AND EXCLUDES INTERIOR STRUCTURAL COMPONENTS). THE AREA OF THE UNIT. STATED SQUARE FOOTAGES ARE RANGES FOR A PARTICULAR UNIT TYPE AND ARE MEASURED TO THE EXTERIOR BOUNDARIES. OF THE EXTERIOR BOUNDARIES. OF THE EXTERIOR BOUNDARIES. OF THE EXTERIOR WALLS AND THE CONTRUCTURE OF INTERIOR DESCRIPTION AND DESCRIPTION AND DESCRIPTION AND DESCRIPTION OF THE "UNIT" SET FORTH IN THE DECLARATION AND/OR THE PROSPECTUS (WHICH GENERALLY ONLY INCLUDES THE INTERIOR AIR SPACE BETWEEN THE PROSPECTUS IS INFORT THE DESCRIPTION AND DESCRIPTION AND/OR THE PROSPECTUS (WHICH GENERALLY ONLY INCLUDES THE INTERIOR AIR SPACE BETWEEN THE PROSPECTUS INTERIOR STRUCTURAL COMPONENTS). THE AREA OF THE UNIT. STOLEARD THE DECLARATION AND/OR THE PROSPECTUS IS LESS THAN THE SQUARE FOOTAGE REFLECTED HERE. DEDUCES, PLUCTURAL CONSTRUCTIONS OF DETAIL ARE CONCEPTUAL ONLY AND ARE NOT NECESSARIE BETWEEN THE PROSPECTUS INTERIOR STRUCTURAL COMPONENTS). THE AREA THAT WOULD BE DETERMINED BY USING THE DESCRIPTION OF THE FOOTAGE REFLECTED HERE. DEDUCES, PLUCTURES, SOUTHAND AND ANY ADDENDA THERE OR DETAIL OR CONFIGURATION AND ANY ADDENDA THERE OR DETAIL ON THE PROSPECTUS INTERIOR SOFT AND ANY ADDENDA THE

E11EVEN\* RESIDENCES MIAMI BEYOND

BEYOND RESIDENCE

LEVELS 16 - 46

2 BEDROOMS | 2 BATHS LEVELS 16-46 LIVING AREA: 993 S.F. | 92.25 M2 BALCONY: 85 S.F. | 7.90 M2





THESE DRAWINGS ARE CONCEPTUAL ONLY AND ARE FOR THE CONVENIENCE OF REFERENCE. THEY SHOULD NOT BE RELIED UPON AS REPRESENTATIONS, EXPRESS OR IMPLIED, OF THE FINAL DETAIL OF THE RESIDENCES. UNITS SHOWN ARE EXAMPLES OF UNITTYPES AND MAY NOT DEPICT ACTUAL UNITS. STATED SQUARE FOOTAGES ARE RANGES FOR A PARTICULAR UNIT TYPE AND ARE MEASURED TO THE EXTERIOR BOUNDARIES. OF THE RESIDENCES. UNITS SHOWN ARE EXAMPLES OF UNITTYPES AND MAY NOT DEPICT ACTUAL UNITS. STATED SQUARE FOOTAGES ARE RANGES FOR A PARTICULAR UNIT TYPE AND ARE MEASURED TO THE EXTERIOR BOUNDARIES. OF THE EXTERIOR WALLS AND THE CONTERLINE OF INTERIOR DEMISING WALLS ARE LARGER THAN THE AREA THAT WOULD BE DETERMINED BY USING THE DESCRIPTION AND DEFINITION OF THE "UNIT" SET FORTH IN THE DECLARATION AND/OR THE PROSPECTUS (WHICH GENERALLY ONLY INCLUDES THE INTERIOR BETWEEN THE PERIMETER WALLS AND EXCLUDES INTERIOR STRUCTURAL COMPONENTS). THE AREA OF THE CUNIT TYPE AND AND/OR THE PROSPECTUS IS LESS THAN THE AREA THAT WOULD BE DETERMINED BY USING THE DESCRIPTION AND/OR THE PROSPECTUS (WHICH GENERALLY ONLY INCLUDES THE INTERIOR AIRSPACE BETWEEN THE PERIMETER WALLS AND EXCLUDES INTERIOR STRUCTURAL COMPONENTS). THE AREA OF THE UNIT AS DEFINED IN THE DECLARATION AND/OR THE PROSPECTUS IS LESS THAN THE SOUARE FOOTAGE REFLECTED HERE. DEPICTIONS OF APPLIANCES, FULURAS, EQUIPMENT, COUNTERS, SOFFITS, FLOOR COVERINGS AND OTHER MATTERS OF DETAIL ARE CONCEPTUAL ONLY AND ARE NOT NECESSARILY INCLUDED IN EACH UNIT. CONSULT YOUR PURCHASE AGREEMENT AND ANY ADDENDA THERETO FOR THE INTERIOR SAND OTHER MATTERS OF DETAIL ARE CONCEPTUAL ONLY AND ARE NOT NECESSARILY INCLUDED IN EACH UNIT. CONSULT YOUR PURCHASE AGREEMENT AND ANY ADDENDA THERETO FOR THE INTERIOR SAND OTHER MATTERS OF DETAIL ARE CONCEPTUAL ONLY AND ARE NOT NECESSARILY INCLUDED IN EACH UNIT. CONSULT YOUR PURCHASE AGREEMENT AND ANY ADDENDA THERETO FOR THE ITEMS INCLUDED WITH ACTUAL CONSTRUCTION. ADDITIONALLY, MEASURES, SUPPONT ON ANY ADDENDA THERES OF DETAIL ARE CONCEPTUAL AND ANY FLOOR PLAN ARE NOTICE. SOLE AND MAY VARY

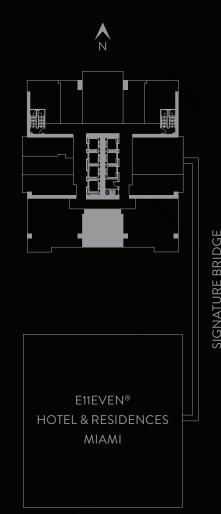
E11EVEN\* RESIDENCES MIAMI BEYOND

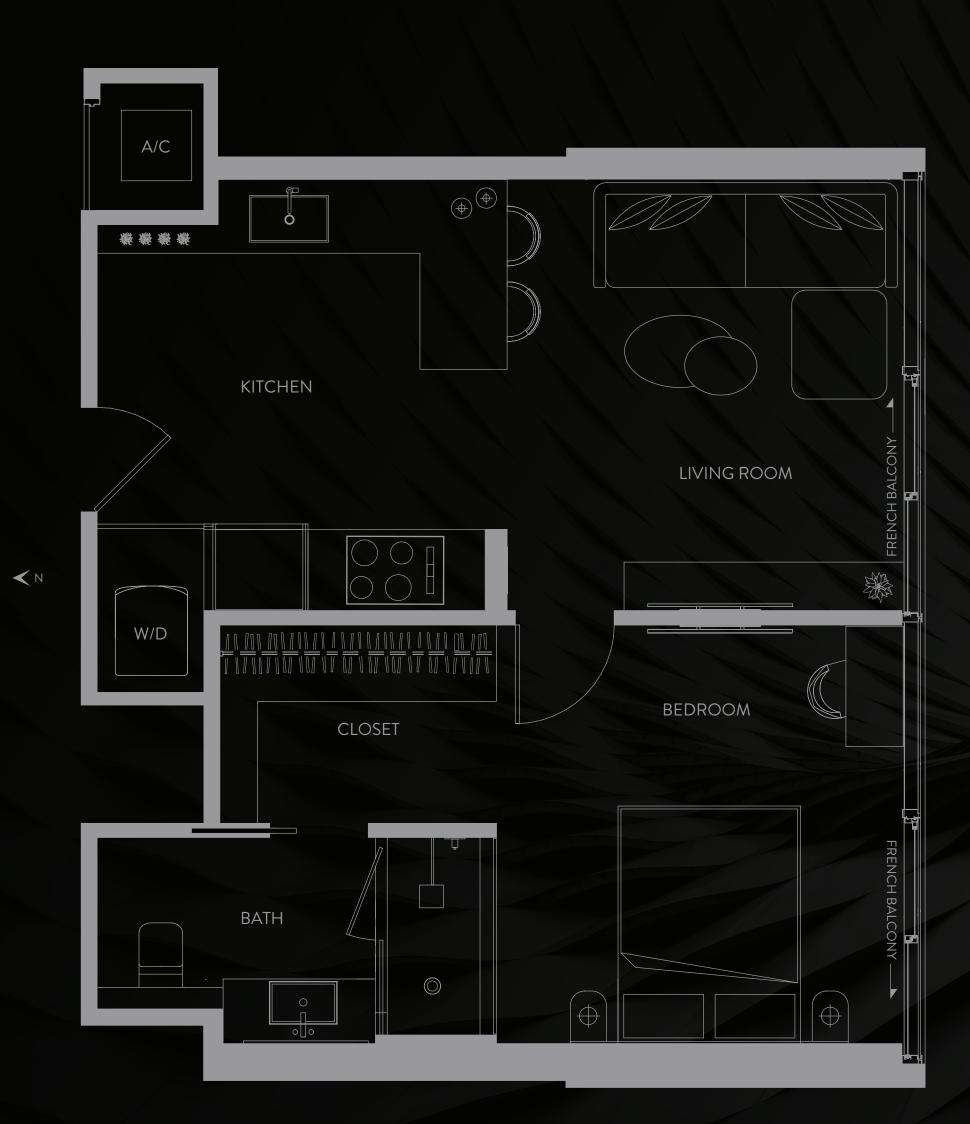
BEYOND RESIDENCE

LEVELS 16 - 46

BEYOND

1 BEDROOM | 1 BATH LEVELS 16-46 LIVING AREA: 620 S.F. | 57.60 M2



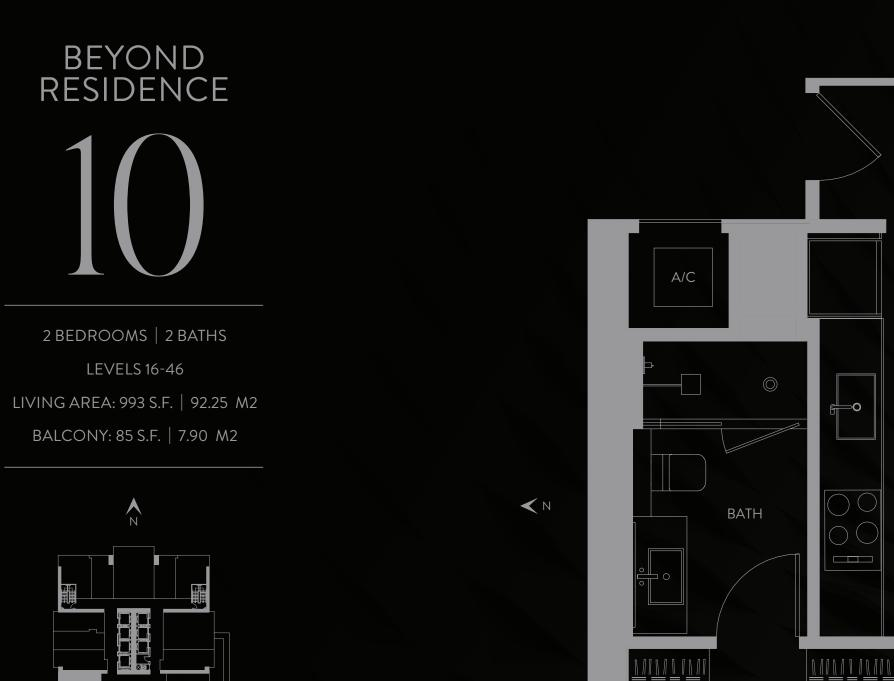


THESE DRAWINGS ARE CONCEPTUAL ONLY AND ARE FOR THE CONVENIENCE OF REFERENCE. THEY SHOULD NOT BE RELIED UPON AS REPRESENTATIONS, EXPRESS OR IMPLIED, OF THE FINAL DETAIL OF THE RESIDENCES. UNITS SHOWN ARE EXAMPLES OF UNITTYPES AND MAY NOT DEPICT ACTUAL UNITS. STATED SQUARE FOOTAGES ARE RANGES FOR A PARTICULAR UNIT TYPE AND ARE MEASURED TO THE EXTERIOR BOUNDARIES. OF THE RESIDENCES. UNITS SHOWN ARE EXAMPLES OF UNITTYPES AND MAY NOT DEPICT ACTUAL UNITS. STATED SQUARE FOOTAGES ARE RANGES FOR A PARTICULAR UNIT TYPE AND ARE MEASURED TO THE EXTERIOR BOUNDARIES. OF THE EXTERIOR WALLS AND THE CONTERLINE OF INTERIOR DEMISING WALLS ARE LARGER THAN THE AREA THAT WOULD BE DETERMINED BY USING THE DESCRIPTION AND DEFINITION OF THE "UNIT" SET FORTH IN THE DECLARATION AND/OR THE PROSPECTUS (WHICH GENERALLY ONLY INCLUDES THE INTERIOR BETWEEN THE PERIMETER WALLS AND EXCLUDES INTERIOR STRUCTURAL COMPONENTS). THE AREA OF THE CUNIT TYPE AND AND/OR THE PROSPECTUS IS LESS THAN THE AREA THAT WOULD BE DETERMINED BY USING THE DESCRIPTION AND/OR THE PROSPECTUS (WHICH GENERALLY ONLY INCLUDES THE INTERIOR AIRSPACE BETWEEN THE PERIMETER WALLS AND EXCLUDES INTERIOR STRUCTURAL COMPONENTS). THE AREA OF THE UNIT AS DEFINED IN THE DECLARATION AND/OR THE PROSPECTUS IS LESS THAN THE SOUARE FOOTAGE REFLECTED HERE. DEPICTIONS OF APPLIANCES, FULURAS, EQUIPMENT, COUNTERS, SOFFITS, FLOOR COVERINGS AND OTHER MATTERS OF DETAIL ARE CONCEPTUAL ONLY AND ARE NOT NECESSARILY INCLUDED IN EACH UNIT. CONSULT YOUR PURCHASE AGREEMENT AND ANY ADDENDA THERETO FOR THE INTERIOR SAND OTHER MATTERS OF DETAIL ARE CONCEPTUAL ONLY AND ARE NOT NECESSARILY INCLUDED IN EACH UNIT. CONSULT YOUR PURCHASE AGREEMENT AND ANY ADDENDA THERETO FOR THE INTERIOR SAND OTHER MATTERS OF DETAIL ARE CONCEPTUAL ONLY AND ARE NOT NECESSARILY INCLUDED IN EACH UNIT. CONSULT YOUR PURCHASE AGREEMENT AND ANY ADDENDA THERETO FOR THE ITEMS INCLUDED WITH ACTUAL CONSTRUCTION. ADDITIONALLY, MEASURES, SUPPONT ON ANY ADDENDA THERES OF DETAIL ARE CONCEPTUAL AND ANY FLOOR PLAN ARE NOTICE. SOLE AND MAY VARY

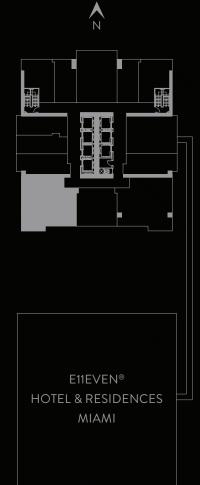




LEVELS 16 - 46







BRI

VATURE



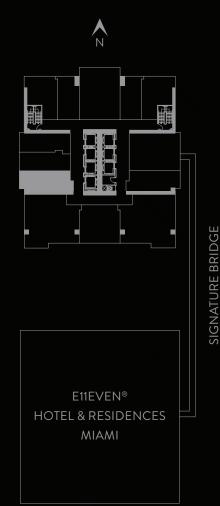
THESE DRAWINGS ARE CONCEPTUAL ONLY AND ARE FOR THE CONVENIENCE OF REFERENCE. THEY SHOULD NOT BE RELIED UPON AS REPRESENTATIONS, EXPRESS OR IMPLIED, OF THE FINAL DETAIL OF THE RESIDENCES. UNITS SHOWN ARE EXAMPLES OF UNITTYPES AND MAY NOT DEPICT ACTUAL UNITS. STATED SQUARE FOOTAGES ARE RANGES FOR A PARTICULAR UNIT TYPE AND ARE MEASURED TO THE EXTERIOR BOUNDARIES. OF THE RESIDENCES. UNITS SHOWN ARE EXAMPLES OF UNITTYPES AND MAY NOT DEPICT ACTUAL UNITS. STATED SQUARE FOOTAGES ARE RANGES FOR A PARTICULAR UNIT TYPE AND ARE MEASURED TO THE EXTERIOR BOUNDARIES. OF THE RESIDENCES. UNITS SHOWN ARE EXAMPLES OF UNITTYPES AND MAY NOT DEPICT ACTUAL UNITS. STATED SQUARE FOOTAGES ARE RANGES FOR A PARTICULAR UNIT TYPE AND ARE MEASURED TO THE EXTERIOR BOUNDARIES. OF THE RESIDENCES. UNITS SHOWN ARE EXAMPLES OF UNITTYPES AND MAY NOT DEPICT ACTUAL UNITS. STATED SQUARE FOOTAGES ARE RANGES FOR A PARTICULAR UNIT TYPE AND ARE MEASURED TO THE EXTERIOR BOUNDARIES. OF THE RESIDENCES. UNITS SHOWN ARE EXAMPLES OF UNITTYPES AND MAY NOT DEPICT ACTUAL UNITS. STATED SQUARE FOOTAGES ARE RANGES FOR A PARTICULAR UNIT TYPE AND ARE MEASURED TO THE EXTERIOR BOUNDARIES. OF THE RESIDENCES. UNITS SHOWN ARE EXAMPLES OF UNIT TYPES AND MAY NOT DEPICT ACTUAL UNITS. STATED SQUARE FOOTAGES ARE RANGES FOR A PARTICULAR UNIT TYPE AND ARE MEASURED TO THE EXTERIOR BOUNDARIES. OF THE DESCRIPTION AND DESCRIPTION AND/OR THE PROSPECTUS (WHICH GENERALLY ONLY INCLUDES THE INTERIOR SERVES. FOR THE NOTICULAR UNIT. CONSULT YOUR PROSPECTUS IS LESS THAN THE SOURCES. PORTH ON ANY ADDENDA THERED FOR THE CONTAGE ARE PROSPECTUS IS LESS THAN THE SOURCES. FORTH ON ANY ADDENDA THERED FOR THE INTERS OF DETAIL ARE CONCEPTUAL ONLY AND ARE NOT NECESSARILY INCLUDED IN EACH UNIT. CONSULT YOUR PURCHASE AGREEMENT AND ANY ADDENDA THERED FOR THE RADENS. FORTH ON ANY FLORE FORTAGE ARE APPROXIMATE, WILL VARY WITH ACTUAL CONSTRUCTION.

BEYOND RESIDENCE



LEVELS 16 - 46

STUDIO | 1 BATH LEVELS 16-46 LIVING AREA: 405 S.F. | 37.63 M2 BALCONY: 55 S.F. | 5.11 M2





× N

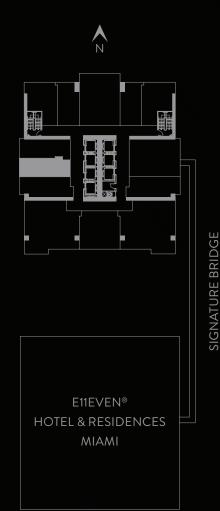
NOTICE. THE FOREGOING MATTERS ARE FURTHER ADDRESSED IN THE PURCHASE AGREEMENT AND ANY ADDENDA THERETO AND THE CONDOMINIUM DOCUMENTS.





LEVELS 16 - 46

STUDIO | 1 BATH LEVELS 16-46 LIVING AREA: 318 S.F. | 29.54 M2 BALCONY: 58 S.F. | 5.39 M2





× N

 THESE DRAWINGS ARE CONCEPTUAL ONLY AND ARE FOR THE CONVENIENCE OF REFERENCE. THEY SHOULD NOT BE RELIED UPON AS REPRESENTATIONS, EXPRESS OR IMPLIED, OF THE FINAL DETAIL OF THE RESIDENCES. UNITS SHOWN ARE EXAMPLES OF UNITTYPES AND MAY NOT DEPICT ACTUAL UNITS. STATED SQUARE FOOTAGES ARE RANGES FOR A PARTICULAR UNITTYPE AND ARE MEASURED TO THE EXTERIOR BOUNDARIES OF THE EXTERIOR WALLS AND THE CENTERLINE OF INTERIOR DEMISING WALLS ARE LARGER THAN THE AREA THAT WOULD BE DETERMINED BY USING THE PROSPECTUS (WHICH GENERALLY ONLY INCLUDES THE INTERIOR AIRSPACE BETWEEN THE PERIMETER WALLS AND EXCLUDES INTERIOR STRUCTURAL COMPONENTS). THE AREA OF THE UNIT" SET FORTH IN THE DECLARATION AND/OR THE PROSPECTUS IS LESS THAN THE SQUARE FOOTAGE REFLECTED HERE. DEPICTIONS OF APPLIANCES, PLUMBING FIXTURES, EQUIPMENT, COUNTERS, SOFFITS, FLOOR COVERINGS AND OTHER MATTERS OF DETAIL ARE CONCEPTUAL ONLY AND ARE NOT NECESSARILY INCLUDED IN EACH UNIT. CONSULT YOUR PURCHASE AGREEMENT AND ANY ADDENDA THE REFORMENTS, SOFFITS, FLOOR COVERINGS AND OTHER MATTERS OF DETAIL ARE CONCEPTUAL ONLY AND ARE NOT NECESSARILY INCLUDED IN EACH UNIT. DIMENSIONS AND SQUARE FOOTAGE ARE APPROXIMATE, WILL VARY WITH SPECIFIC UNITY PE AND MAY VARY WITH ACTUAL CONSTRUCTION. ADDITIONALLY, MEASUREMENTS OF ROOMS SET FORTH ON ANY FLOOR PLAN ARE NOMINAL AND GENERALLY TAKEN AT THE GREATEST POINTS OF EACH GIVEN ROOM (AS IF THE ROOM WERE A PERFECT RECTANGLE), WITHOUT REGARD FOR ANY ACTUAL CONSTRUCTION. AND FLOOR PLAN ARE NOMINAL AND GENERALLY TAKEN AT THE GREATEST POINTS OF EACH GIVEN ROOM (AS IF THE ROOM WERE A PERFECT RECTANGLE), WITHOUT REGARD FOR ANY ACTUAL CONSTRUCTION. AND FLOOR CONSTRUCTION. AND FLOOR CONSTRUCTION. AND ANY ADDRES FOR A PERFECT RECTANGLE), STRUCTURE AND ANY ADDRES FOR ANY ARY. THE DEVELOPER EXPRESSLY RESERVES THE RIGHT OMAKE MODIFICATIONS, REVISIONS AND CHANGES IT DEEMS DESIRABLE IN ITS SOLE AND ABSOLUTE DISCRETION AND ANY ADDRES FOR ANY ARY. THE DEVELOPER EXPRESSLY RESERVES THE RIGHT OMAKE MODIFICATIONS, REVISIONS AND CHANGES IT DEEMS DESIRABL NOTICE. THE FOREGOING MATTERS ARE FURTHER ADDRESSED IN THE PURCHASE AGREEMENT AND ANY ADDENDA THERETO AND THE CONDOMINIUM DOCUMENTS.

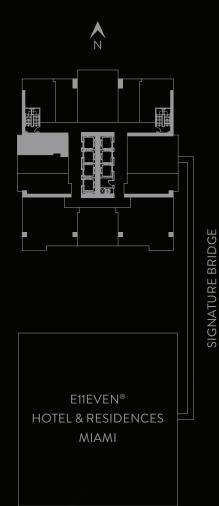
BEYOND RESIDENCE



LEVELS 16 - 46

STUDIO | 1 BATH LEVELS 16-46\* LIVING AREA: 350 S.F. | 32.52 M2 BALCONY: 60 S.F. | 5.57 M2

\*Residence 13 unavailable on floors 18, 22, 27, 31, 36, 40, 45





× N


 THESE DRAWINGS ARE CONCEPTUAL ONLY AND ARE FOR THE CONVENIENCE OF REFERENCE. THEY SHOULD NOT BE RELIED UPON AS REPRESENTATIONS, EXPRESS OR IMPLIED, OF THE FINAL DETAIL OF THE RESIDENCES. UNITS SHOWN ARE EXAMPLES OF UNITTYPES AND MAY NOT DEPICT ACTUAL UNITS. STATED SQUARE FOOTAGES ARE RANGES FOR A PARTICULAR UNITTYPE AND ARE MEASURED TO THE EXTERIOR BOUNDARIES OF THE EXTERIOR WALLS AND THE CENTERLINE OF INTERIOR DEMISING WALLS ARE LARGER THAN THE AREA THAT WOULD BE DETERMINED BY USING THE PROSPECTUS (WHICH GENERALLY ONLY INCLUDES THE INTERIOR AIRSPACE BETWEEN THE PERIMETER WALLS AND EXCLUDES INTERIOR STRUCTURAL COMPONENTS). THE AREA OF THE UNIT" SET FORTH IN THE DECLARATION AND/OR THE PROSPECTUS IS LESS THAN THE SQUARE FOOTAGE REFLECTED HERE. DEPICTIONS OF APPLIANCES, PLUMBING FIXTURES, EQUIPMENT, COUNTERS, SOFFITS, FLOOR COVERINGS AND OTHER MATTERS OF DETAIL ARE CONCEPTUAL ONLY AND ARE NOT NECESSARILY INCLUDED IN EACH UNIT. CONSULT YOUR PURCHASE AGREEMENT AND ANY ADDENDA THE REFORMENTS, SOFFITS, FLOOR COVERINGS AND OTHER MATTERS OF DETAIL ARE CONCEPTUAL ONLY AND ARE NOT NECESSARILY INCLUDED IN EACH UNIT. DIMENSIONS AND SQUARE FOOTAGE ARE APPROXIMATE, WILL VARY WITH SPECIFIC UNITY PE AND MAY VARY WITH ACTUAL CONSTRUCTION. ADDITIONALLY, MEASUREMENTS OF ROOMS SET FORTH ON ANY FLOOR PLAN ARE NOMINAL AND GENERALLY TAKEN AT THE GREATEST POINTS OF EACH GIVEN ROOM (AS IF THE ROOM WERE A PERFECT RECTANGLE), WITHOUT REGARD FOR ANY ACTUAL CONSTRUCTION. AND FLOOR PLAN ARE NOMINAL AND GENERALLY TAKEN AT THE GREATEST POINTS OF EACH GIVEN ROOM (AS IF THE ROOM WERE A PERFECT RECTANGLE), WITHOUT REGARD FOR ANY ACTUAL CONSTRUCTION. AND FLOOR CONSTRUCTION. AND FLOOR CONSTRUCTION. AND ANY ADDRES FOR A PERFECT RECTANGLE), STRUCTURE AND ANY ADDRES FOR ANY ARY. THE DEVELOPER EXPRESSLY RESERVES THE RIGHT OMAKE MODIFICATIONS, REVISIONS AND CHANGES IT DEEMS DESIRABLE IN ITS SOLE AND ABSOLUTE DISCRETION AND ANY ADDRES FOR ANY ARY. THE DEVELOPER EXPRESSLY RESERVES THE RIGHT OMAKE MODIFICATIONS, REVISIONS AND CHANGES IT DEEMS DESIRABL NOTICE. THE FOREGOING MATTERS ARE FURTHER ADDRESSED IN THE PURCHASE AGREEMENT AND ANY ADDENDA THERETO AND THE CONDOMINIUM DOCUMENTS.

E11EVEN\* RESIDENCES MIAMI BEYOND

PENTHOUSE COLLECTION

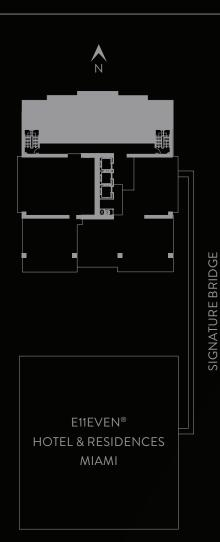


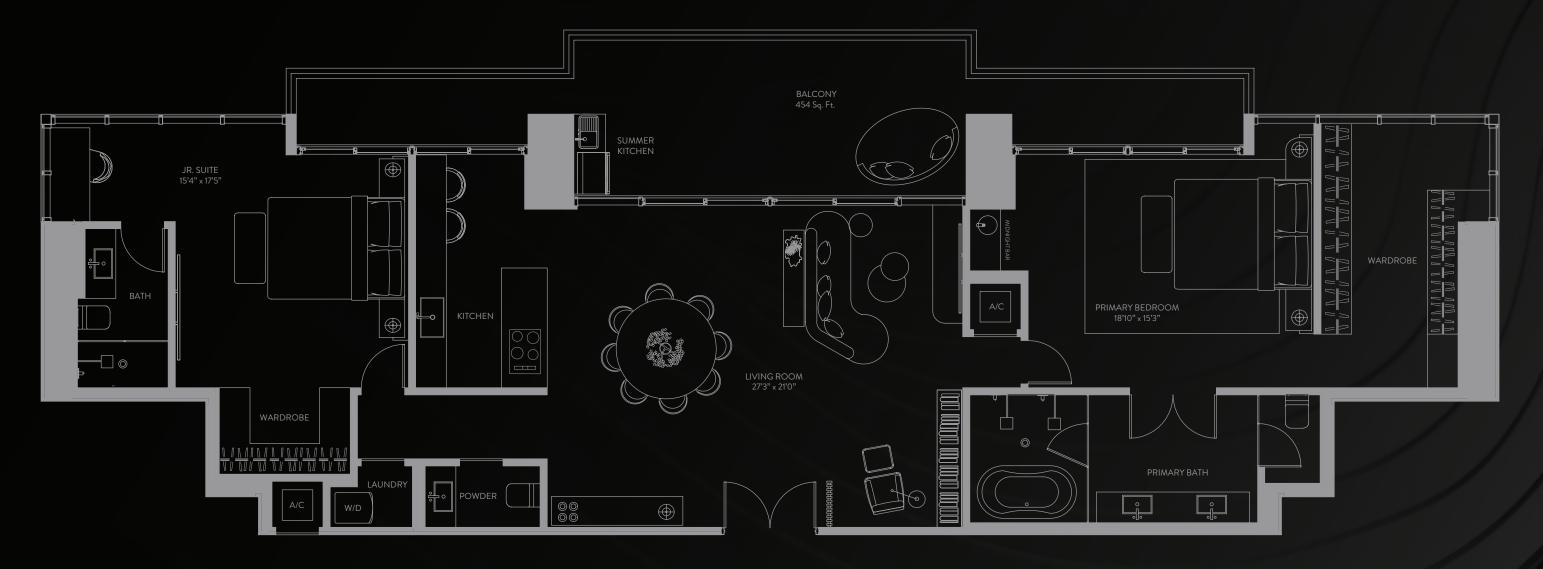
LEVELS 61 - 63



PENTHOUSE COLLECTION

2 BEDROOMS | 2.5 BATHS LEVELS 61-63 LIVING AREA: 2,213 S.F. | 205.59 M2 BALCONY: 454 S.F. | 42.18 M2





× N

E11EVEN® RESIDENCES MIAMI BEYOND

PENTHOUSE COLLECTION

LEVELS 61 - 63



### PENTHOUSE COLLECTION

3 BEDROOMS | 3.5 BATHS LEVELS 61-63 LIVING AREA: 2,762 S.F. | 256.59 M2 BALCONY 1: 297 S.F. | 27.59 M2 BALCONY 2: 174. S.F. | 16.16 M2





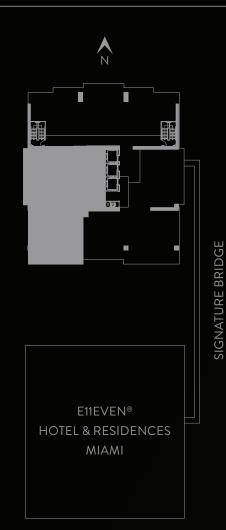
THESE DRAWINGS ARE CONCEPTUAL ONLY AND ARE FOR THE CONVENIENCE OF REFERENCE. THEY SHOULD NOT BE RELIED UPON AS REPRESENTATIONS, EXPRESS OR IMPLIED, OF THE FINAL DETAIL OF THE RESIDENCES. UNITS SHOWN ARE EXAMPLES OF UNITTYPES AND MAY NOT DEPICT ACTUAL UNITS. STATED SQUARE FOOTAGES ARE RANGES FOR A PARTICULAR UNIT TYPE AND ARE MEASURED TO THE EXTERIOR BOUNDARIES OF UNITTYPES AND MAY NOT DEPICT ACTUAL UNITS. STATED SQUARE FOOTAGES ARE RANGES FOR A PARTICULAR UNIT TYPE AND ARE MEASURED TO THE EXTERIOR BOUNDARIES OF THE RESIDENCES. UNITS SHOWN ARE EXAMPLES OF UNITTYPES AND MAY NOT DEPICT ACTUAL UNITS. STATED SQUARE FOOTAGES ARE RANGES FOR A PARTICULAR UNIT TYPE AND ARE MEASURED TO THE EXTERIOR BOUNDARIES OF UNITTYPES AND MAY NOT DEPICT ACTUAL UNITS. STATED SQUARE FOOTAGES ARE RANGES FOR A PARTICULAR UNIT TYPE AND ARE MEASURED TO THE EXTERIOR BOUNDARIES OF UNITTYPES AND MAY NOT DEPICT ACTUAL UNITS. STATED SQUARE FOOTAGES ARE RANGES FOR A PARTICULAR UNIT TYPE AND ARE MEASURED TO THE EXTERIOR BOUNDARIES OF UNITTYPES AND MAY NOT DEPICT ACTUAL UNITS. STATED SQUARE FOOTAGES ARE RANGES FOR A PARTICULAR UNIT TYPE AND ARE MEASURED TO THE EXTERIOR BOUNDARIES OF UNIT TYPES AND MAY NOT DEPICT ACTUAL UNITS. STATED SQUARE FOOTAGES ARE RANGES FOR A PARTICULAR UNIT TYPE AND ARE MEASURED TO THE EXTERIOR BOUNDARIES OF UNIT TYPES AND MAY NOT DEPICT ACTUAL UNITS. STATED SQUARE FOOTAGES ARE RANGES FOR A PARTICULAR UNIT TYPE AND ARE LARGER THAN THE DESCRIPTION AND PROSPECTUS (WHICH GENERALLY ONLY INCLUDES THE INTERS OF DETAIL ARE CONCEPTUAL ONLY AND ARE NOT NECESSARILY INCLUDED IN EACH UNIT. CONSULT YOUR PURCHASE AGREEMENT AND ANY ADDENDA THERED FOR THE RADITOR AND ANY ADDENDA THERES OF DETAIL ARE CONCEPTUAL ONLY AND ARE NOT NECESSARILY INCLUDED IN EAC

E11EVEN® RESIDENCES MIAMI BEYOND



# PENTHOUSE COLLECTION

3 BEDROOMS | 3.5 BATHS + DEN LEVELS 61-63 LIVING AREA: 2,675 S.F. | 248.51 M2 BALCONY 1: 297 S.F. | 27.59 M2 BALCONY 2: 230 S.F. | 21.37 M2




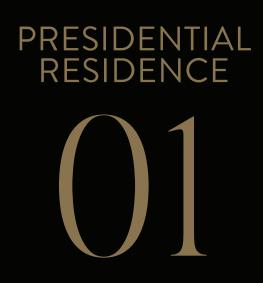


MIAMI BEYON RESIDENCES EILE

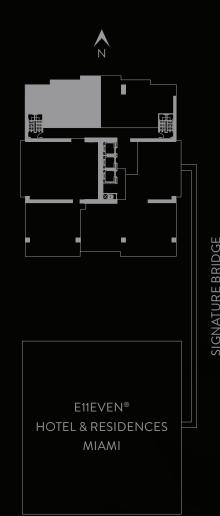
PRESIDENTIAL RESIDENCE

LEVELS 47 - 60





2 BEDROOMS | 2.5 BATHS LEVELS 47-60 LIVING AREA: 1,167 S.F. | 108.42 M2 BALCONY: 158 S.F. | 14.68 M2






THESE DRAWINGS ARE CONCEPTUAL ONLY AND ARE FOR THE CONVENIENCE OF REFERENCE. THEY SHOULD NOT BE RELIED UPON AS REPRESENTATIONS, EXPRESS OR IMPLIED, OF THE FINAL DETAIL OF THE RESIDENCES. UNITS SHOWN ARE EXAMPLES OF UNITTYPES AND MAY NOT DEPICT ACTUAL UNITS. STATED SQUARE FOOTAGES ARE RANGES FOR A PARTICULAR UNIT TYPE AND ARE MEASURED TO THE EXTERIOR BOUNDARIES OF UNITTYPES AND MAY NOT DEPICT ACTUAL UNITS. STATED SQUARE FOOTAGES ARE RANGES FOR A PARTICULAR UNIT TYPE AND ARE MEASURED TO THE EXTERIOR BOUNDARIES OF THE EXTERIOR BOUNDARIES. STATED SQUARE FOOTAGES ARE RANGES FOR A PARTICULAR UNIT TYPE AND ARE MEASURED TO THE EXTERIOR BOUNDARIES. OF THE EXTERIOR WALLS AND THE CENTERLINE OF INTERIOR DEMISING WALLS ARE LARGER THAN THE AREA THAT WOULD BE DETERMINED BY USING THE DESCRIPTION AND DEFINITION OF THE "UNIT" SET FORTH IN THE DECLARATION AND/OR THE PROSPECTUS (WHICH GENERALLY ONLY INCLUDES THE INTERIOR AIRSPACE BETWEEN THE PERIMETER WALLS AND EXCLUDES INTERIOR STRUCTURAL COMPONENTS). THE AREA OF THE UNIT AS DEFINED IN THE DECLARATION AND/OR THE PROSPECTUS IS LESS THAN THE SQUARE FOOTAGE REFLECTED HERE. DEPICTIONS OF APPLIANCES, PLUMBING FIXTURES, SOFITS, FLOOR COVERINGS AND OTHER MATTERS OF DETAIL ARE CONCEPTUAL ONLY AND ARE NOT NECESSARILY INCLUDES INTERIOR STRUCTURAL COMPONENTS). THE AREA OF THE UNIT AS DEFINED IN THE DECLARATION AND/OR THE PROSPECTUS IS LESS THAN THE SQUARE FOOTAGE REFLECTED HERE. DEPICTIONS OF APPLIANCES, PLUMBING FIXTURES, SOFITS, FLOOR COVERINGS AND OTHER MATTERS OF DETAIL ARE CONCEPTUAL ONLY AND ARE NOT NECESSARILY INCLUDED IN EACH UNIT. CONSULT YOUR PURCHASE AGREEMENT AND ANY ADDENDA THERETO FOR THE INTERIOR BETWEENT, SOFITS, FLOOR COVERINGS AND OTHER MATTERS OF DETAIL ARE CONCEPTUAL ONLY AND ARE NOT NECESSARILY INCLUDED IN EACH UNIT. CONSULT YOUR PURCHASE AGREEMENT AND ANY ADDENDA THERETO FOR THE INTERIOR SAND OTHER MATTERS OF DETAIL ARE CONCESTABLE. NOT MAD WITH AND ANY ADDENDA THERETO FOR THE ITEMS INCLUDED WITH THE UNIT. DIMENSIONS AND SQUARE FOOTAGE ARE APPROXIMATE, WITH OUT REGA



E11EVEN® RESIDENCES MIAMI BEYOND

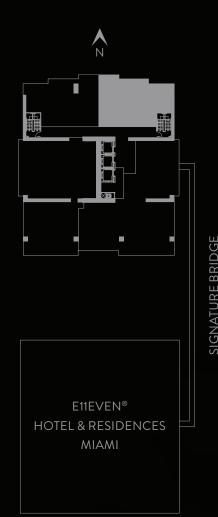
PRESIDENTIAL RESIDENCE

LEVELS 47 - 60



# PRESIDENTIAL RESIDENCE

2 BEDROOMS | 2.5 BATHS LEVELS 47-60 LIVING AREA: 1,167 S.F. | 108.42 M2 BALCONY: 158 S.F. | 14.68 M2






THESE DRAWINGS ARE CONCEPTUAL ONLY AND ARE FOR THE CONVENIENCE OF REFERENCE. THEY SHOULD NOT BE RELIED UPON AS REPRESENTATIONS, EXPRESS OR IMPLIED, OF THE FINAL DETAIL OF THE RESIDENCES. UNITS SHOWN ARE EXAMPLES OF UNITTYPES AND MAY NOT DEPICT ACTUAL UNITS. STATED SQUARE FOOTAGES ARE RANGES FOR A PARTICULAR UNIT TYPE AND ARE MEASURED TO THE EXTERIOR BOUNDARIES OF UNITTYPES AND MAY NOT DEPICT ACTUAL UNITS. STATED SQUARE FOOTAGES ARE RANGES FOR A PARTICULAR UNIT TYPE AND ARE MEASURED TO THE EXTERIOR BOUNDARIES OF THE EXTERIOR BOUNDARIES. STATED SQUARE FOOTAGES ARE RANGES FOR A PARTICULAR UNIT TYPE AND ARE MEASURED TO THE EXTERIOR BOUNDARIES. OF THE EXTERIOR WALLS AND THE CENTERLINE OF INTERIOR DEMISING WALLS ARE LARGER THAN THE AREA THAT WOULD BE DETERMINED BY USING THE DESCRIPTION AND DEFINITION OF THE "UNIT" SET FORTH IN THE DECLARATION AND/OR THE PROSPECTUS (WHICH GENERALLY ONLY INCLUDES THE INTERIOR AIRSPACE BETWEEN THE PERIMETER WALLS AND EXCLUDES INTERIOR STRUCTURAL COMPONENTS). THE AREA OF THE UNIT AS DEFINED IN THE DECLARATION AND/OR THE PROSPECTUS IS LESS THAN THE SQUARE FOOTAGE REFLECTED HERE. DEPICTIONS OF APPLIANCES, PLUMBING FIXTURES, SOFITS, FLOOR COVERINGS AND OTHER MATTERS OF DETAIL ARE CONCEPTUAL ONLY AND ARE NOT NECESSARILY INCLUDES INTERIOR STRUCTURAL COMPONENTS). THE AREA OF THE UNIT AS DEFINED IN THE DECLARATION AND/OR THE PROSPECTUS IS LESS THAN THE SQUARE FOOTAGE REFLECTED HERE. DEPICTIONS OF APPLIANCES, PLUMBING FIXTURES, SOFITS, FLOOR COVERINGS AND OTHER MATTERS OF DETAIL ARE CONCEPTUAL ONLY AND ARE NOT NECESSARILY INCLUDED IN EACH UNIT. CONSULT YOUR PURCHASE AGREEMENT AND ANY ADDENDA THERETO FOR THE INTERIOR BETWEENT, SOFITS, FLOOR COVERINGS AND OTHER MATTERS OF DETAIL ARE CONCEPTUAL ONLY AND ARE NOT NECESSARILY INCLUDED IN EACH UNIT. CONSULT YOUR PURCHASE AGREEMENT AND ANY ADDENDA THERETO FOR THE INTERIOR SAND OTHER MATTERS OF DETAIL ARE CONCESTABLE. NOT MAD WITH AND ANY ADDENDA THERETO FOR THE ITEMS INCLUDED WITH THE UNIT. DIMENSIONS AND SQUARE FOOTAGE ARE APPROXIMATE, WITH OUT REGA

E11EVEN® RESIDENCES MIAMI BEYOND

PRESIDENTIAL RESIDENCE

LEVELS 47 - 60



### PRESIDENTIAL RESIDENCE

3 BEDROOMS | 3.5 BATHS LEVELS 47-60 LIVING AREA: 2,762 S.F. | 256.60 M2 BALCONY 1: 297 S.F. | 27.59 M2 BALCONY 2: 174 S.F. | 16.16 M2






THESE DRAWINGS ARE CONCEPTUAL ONLY AND ARE FOR THE CONVENIENCE OF REFERENCE. THEY SHOULD NOT BE RELIED UPON AS REPRESENTATIONS, EXPRESS OR IMPLIED, OF THE FINAL DETAIL OF THE RESIDENCES. UNITS SHOWN ARE EXAMPLES OF UNITTYPES AND MAY NOT DEPICT ACTUAL UNITS. STATED SQUARE FOOTAGES ARE RANGES FOR A PARTICULAR UNITTYPE AND ARE MEASURED TO THE EXTERIOR BOUNDARIES OF UNITTYPES AND MAY NOT DEPICT ACTUAL UNITS. STATED SQUARE FOOTAGES ARE RANGES FOR A PARTICULAR UNITTYPE AND ARE MEASURED TO THE EXTERIOR BOUNDARIES OF THE RESIDENCES. UNITS SHOWN ARE EXAMPLES OF UNITTYPES AND MAY NOT DEPICT ACTUAL UNITS. STATED SQUARE FOOTAGES ARE RANGES FOR A PARTICULAR UNITTYPE AND ARE MEASURED TO THE EXTERIOR BOUNDARIES OF THE RESIDENCES. UNITS SHOWN ARE EXAMPLES OF UNITTYPES AND MAY NOT DEPICT ACTUAL UNITS. STATED SQUARE FOOTAGES ARE RANGES FOR A PARTICULAR UNITTYPE AND ARE MEASURED TO THE EXTERIOR BOUNDARIES OF THE RESIDENCES. UNITS SHOWN ARE EXAMPLES OF UNITTYPES AND MAY NOT DEPICT ACTUAL UNITS. STATED SQUARE FOOTAGES ARE RANGES FOR A PARTICULAR UNITTYPE AND ARE MEASURED TO THE EXTERIOR BOUNDARIES OF THE EXTERIOR BOUNDARIES OF UNIT TYPES AND MAY NOT DEPICT ACTUAL UNITS. STATED SQUARE FOOTAGES ARE RANGES FOR A PARTICULAR UNITTYPE AND ARE MEASURED TO THE EXTERIOR BOUNDARIES OF UNIT TYPES AND MAY NOT DEPICT ACTUAL UNITS. STATED SQUARE FOOTAGES ARE RANGES FOR A PARTICULAR UNITTYPE AND ARE MEASURED TO THE EXTERIOR BOUNDARIES OF UNIT TYPES AND MALLS AND EXCLUDES INTERIOR DEMISING WALLS ARE LARGER THAN THE AREA THAT WOULD BE DETERMINED BY USING THE DESCRIPTION AND/OR THE PROSPECTUS (WHICH GENERALLY ONLY INCLUDES THE INTERIOR DESCRIPTION AND/OR THE PROSPECTUS IS ENDED TO THE EXTERIOR BOUNDARIES. UNIT ONLY INCLUDES THE INTERIOR ARE POSTAGE ARE RANGES FOR A PARTICULAR UNIT. SET FORTH IN THE DECLARATION AND/OR THE PROSPECTUS IS ESSTINATED FORTAGE ARE FORTAGE ARE PROSPECTUS IS ESSTINATED. SET FORTH ON ANY ADDENDA THERED FOR THE ROSPECTUS (WHICH GENERALLY AND AND AND AND AND AND ANY ADDENDA THERES OF DETAIL ARE CONCEPTUAL ONLY INCLUDED IN EA

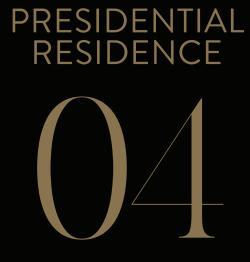
MIAMI BEYONI RESIDENCES EILE

PRESIDENTIAL RESIDENCE









2 BEDROOMS | 3 BATHS + DEN LEVELS 47-60 LIVING AREA: 2,328 S.F. | 216.28 M2 BALCONY 1 : 297 S.F. 27.59 M2 BALCONY 2: 230 S.F. | 21.37 M2



BALCONY 2 230 Sq. Ft.

NOTICE. THE FOREGOING MATTERS ARE FURTHER ADDRESSED IN THE PURCHASE AGREEMENT AND ANY ADDENDA THERETO AND THE CONDOMINIUM DOCUMENTS.



### PRESIDENTIAL RESIDENCES KEY PLAN

E 1 1 E V E N°

RESIDENCES, MIAMI

LEVELS 47 - 60

**RESIDENCE 01** 2 BEDROOMS | 2.5 BATHS LIVING AREA: 1,167 S.F. | 108.42 M<sup>2</sup> BALCONY: 158 S.F. | 14.68 M<sup>2</sup>

### **RESIDENCE 04**

3 BEDROOMS | 3.5 BATHS + DEN LIVING AREA: 2,675 S.F. | 248.51 M<sup>2</sup> BALCONY 1: 297 S.F. | 27.59 M<sup>2</sup> BALCONY 2: 230 S.F. | 21.37 M<sup>2</sup>

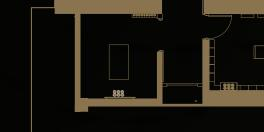


### **RESIDENCE 03**

3 BEDROOMS | 3.5 BATHS LIVING AREA: 2,762 S.F. | 256.60 M<sup>2</sup> BALCONY 1: 297 S.F. | 27.59 M<sup>2</sup> BALCONY 2: 174 S.F. | 16.16 M<sup>2</sup>







### RESIDENCE 04 2 BEDROOMS | 3 BATHS + DEN LIVING AREA: 2,328 S.F. | 216.28 M<sup>2</sup> BALCONY 1: 297 S.F. | 27.59 M<sup>2</sup> BALCONY 2: 230 S.F. | 21.37 M<sup>2</sup>



**RESIDENCE 03** 

3 BEDROOMS | 3.5 BATHS LIVING AREA: 2,762 S.F. | 256.60 M<sup>2</sup> BALCONY 1: 297 S.F. | 27.59 M<sup>2</sup> BALCONY 2: 174 S.F. | 16.16 M<sup>2</sup>

E 1 1 E V E N° RESIDENCES MIAMI

PRESIDENTIAL RESIDENCES KEY PLAN

LEVELS 50 & 55

THESE DRAWINGS ARE CONCEPTUAL ONLY AND ARE FOR THE CONVENIENCE OF REFERENCE. THEY SHOULD NOT BE RELIED UPON AS REPRESENTATIONS, EXPRESS OR IMPLIED, OF THE FINAL DETAIL OF THE RESIDENCES. UNITS SHOWN ARE EXAMPLES OF UNITTYPES AND MAY NOT DEPICT ACTUAL UNITS. STATED SQUARE FOOTAGES ARE RANGES FOR A PARTICULAR UNIT TYPE AND ARE MEASURED TO THE EXTERIOR BOUNDARIES OF THE INTERIOR SING WALLS AND THE CONVENIENCE OF REFERENCE. THEY SHOULD NOT BE RELIED UPON AS REPRESENTATIONS, EXPRESS OR IMPLIED, OF THE FINAL DETAIL OF THE RESIDENCES. UNITS SHOWN ARE EXAMPLES OF UNITTYPES AND MAY NOT DEPICT ACTUAL UNITS. STATED SQUARE FOOTAGES ARE RANGES FOR A PARTICULAR UNIT TYPE AND ARE MEASURED TO THE EXTERIOR BOUNDARIES OF THE INTERIOR RANGES FOR A PARTICULAR UNIT TYPE AND ARE MEASURED TO THE EXTERIOR BOUNDARIES OF UNIT TYPES AND MAY NOT DEPICT ACTUAL UNITS. STATED SQUARE FOOTAGES ARE RANGES FOR A PARTICULAR UNIT TYPE AND ARE MEASURED TO THE EXTERIOR BOUNDARIES OF UNIT TYPES AND MAY NOT DEPICT ACTUAL UNITS. STATED SQUARE FOOTAGES ARE RANGES FOR A PARTICULAR UNIT TYPE AND ARE MEASURED TO THE EXTERIOR BOUNDARIES OF THE "UNIT" SET FORTH IN THE DECLARATION AND/OR THE PROSPECTUS (WHICH GENERALLY ONLY INCLUDES THE INTERIOR AIRSPACE BETWEEN THE PERIMETER WALLS AND EXCLUDES INTERIOR STRUCTURAL COMPONENTS). THE AREA OF THE UNIT" AS DEFINED IN THE DECLARATION AND/OR THE PROSPECTUS (WHICH GENERALLY ONLY INCLUDES THE INTERIOR AIRSPACE BETWEEN THE POSTECTUS (WHICH GENERALLY ONLY INCLUDES THE INTERIOR AIRSPACE BETWEEN THE POSTECTUS (WHICH GENERALLY ONLY INCLUDES THE INTERIOR AIRSPACE BETWEEN THE POSTECTUS IS LESS THAN THE SOURCES THERE. DEPICTIONS OF APPLIANCES, PLOTOMENT, COUNTERS, SOFFITS, FLOOR COVERINGS AND OTHER MATTERS OF DETAIL ARE CONCEPTUAL ONLY AND ARE NOT NECESSARILY INCLUDED IN EACH UNIT. CONSULT YOUR PURCHASE AGREEMENT AND ANY ADDENDA THERETO FOR THE ITEMS INCLUDED ON THE WALLS AND EXCLUDES THE INTERIOR ANY ADDEND. THE INTERNO ON THE THERE OF OR THE INTERNO ON THE THE SOL ON THE THE ONSTRUCTURES. SOL AND THE RESTORT ON THE





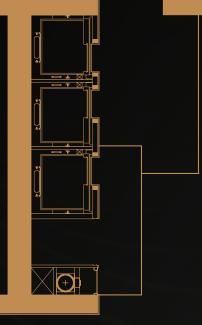
### E 1 1 E V E N° RESIDENCES, MIAMI

### PENTHOUSE COLLECTION KEY PLAN

### LEVELS 61- 63

### **RESIDENCE 03**

3 BEDROOMS | 3.5 BATHS + DEN LIVING AREA: 2,675 S.F. | 248.51 M<sup>2</sup> BALCONY 1: 297 S.F. | 27.59 M<sup>2</sup> BALCONY 2: 230 S.F. | 21.37 M<sup>2</sup>




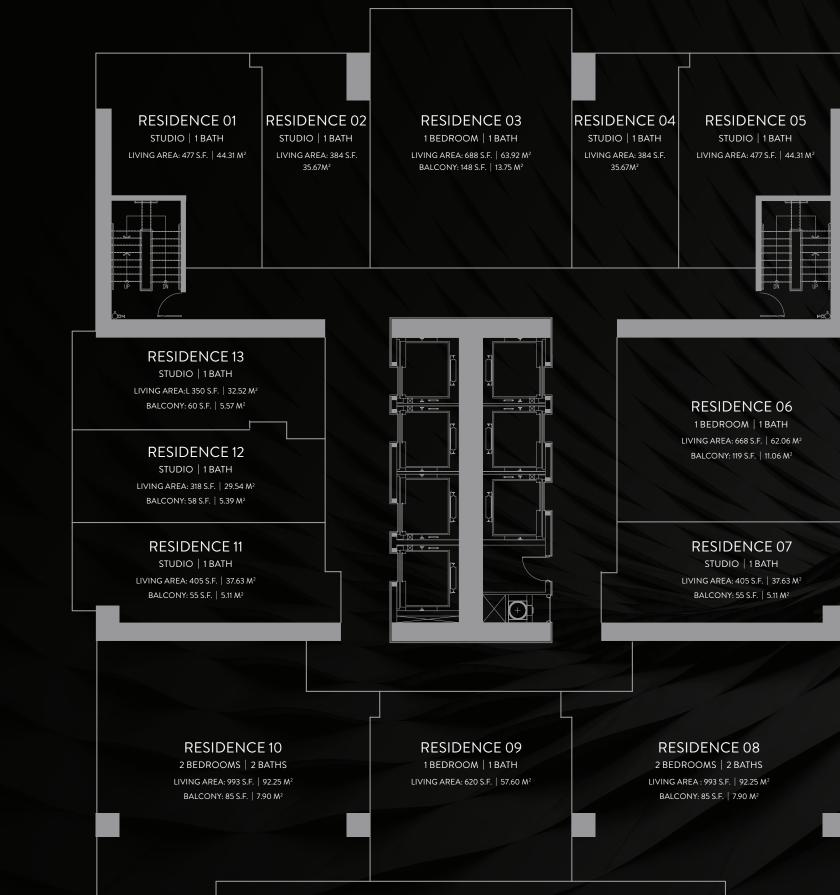
**RESIDENCE 02** 3 BEDROOMS | 3.5 BATHS

LIVING AREA: 2,762 S.F. | 256.60 M<sup>2</sup> BALCONY 1: 297 S.F. | 27.59 M<sup>2</sup> BALCONY 2: 174 S.F. | 16.16 M<sup>2</sup>









### E11EVEN® RESIDENCES, MIAMI

### **BEYOND RESIDENCES KEY PLAN**

LEVELS 16 - 46

1 THESE DRAWINGS ARE CONCEPTUAL ONLY AND ARE FOR THE CONVENIENCE OF REFERENCE. THEY SHOULD NOT BE RELIED UPON AS REPRESENTATIONS, EXPRESS OR IMPLIED, OF THE FINAL DETAIL OF THE RESIDENCES. UNITS SHOWN ARE EXAMPLES OF UNIT TYPES AND MAY NOT DEPICT ACTUAL UNITS. STATED SOURCES OR IMPLIED, OF THE FINAL DETAIL OF THE RESIDENCES. UNITS SHOWN ARE EXAMPLES OF UNIT TYPES AND MAY NOT DEPICT ACTUAL UNITS. STATED SOURCES OR IMPLIED, OF THE FINAL DETAIL OF THE RESIDENCES. UNITS SHOWN ARE EXAMPLES OF UNIT TYPES AND MAY NOT DEPICT ACTUAL UNITS. STATED SOURCES OR IMPLIED, OF THE FINAL DETAIL OF THE RESIDENCES. UNITS SHOWN ARE EXAMPLES OF UNIT TYPES AND MAY NOT DEPICT ACTUAL UNITS. STATED SOURCES OR IMPLIED, OF THE RESIDENCES. THE EXECUTED THE CONCEPTION OF THE CONVENTION OF THE FORT HOURD SERVICE SOUTH OF THE EXECUTED OF THE EXECUTED