

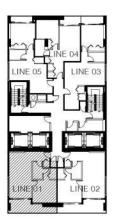


Level 11-17

1 Bedroom / 1 Bathroom

A/C: 573 SQ. FT. / 53 SQ. MT. Balcony: 133 SQ. FT. / 12 SQ. MT.

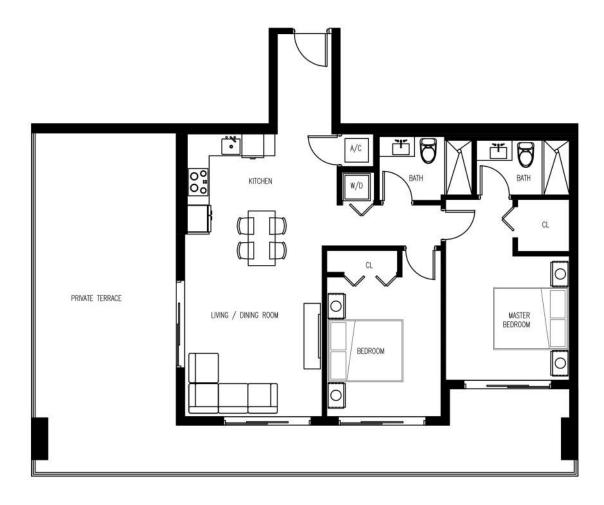
706 SQ. FT. / 65 SQ. MT. Total:









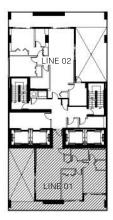


Level 18

2 Bedroom / 2 Bathroom

A/C: 908 SQ. FT. / 84 SQ. MT. Balcony: 627 SQ. FT. / 58 SQ. MT.

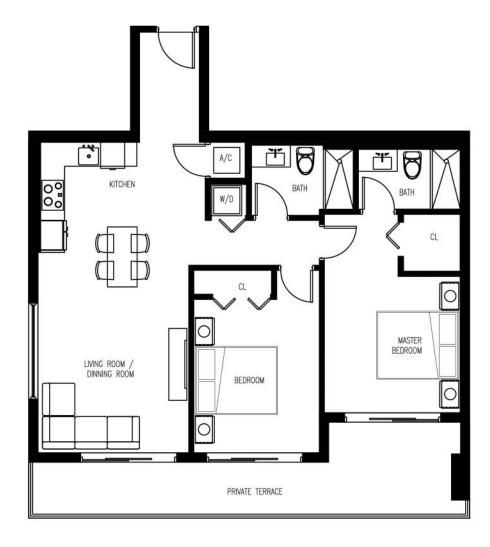
Total: 1,535 SQ. FT. / 142 SQ. MT.











Level 19

2 Bedroom / 2 Bathroom

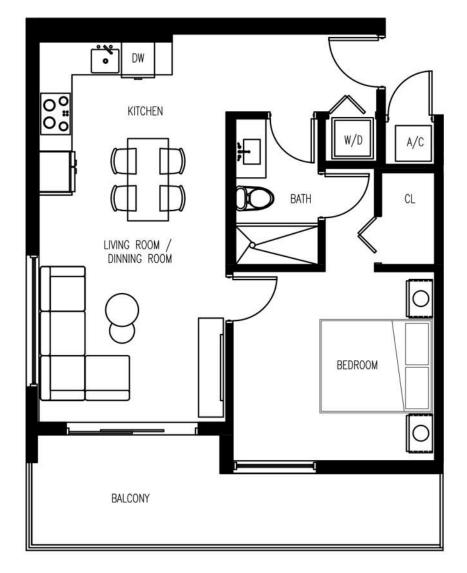
A/C: 908 SQ. FT. / 84 SQ. MT. Balcony: 211 SQ. FT. / 20 SQ. MT.

Total: 1,119 SQ. FT. / 104 SQ. MT.









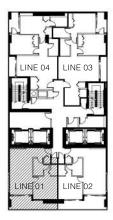


Level 20 - 23

1 Bedroom / 1 Bathroom

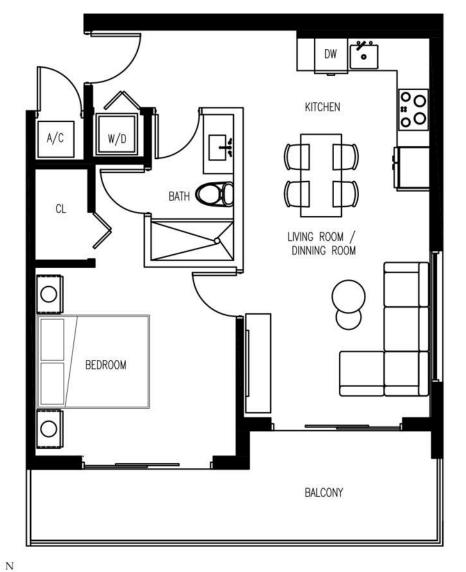
A/C: 573 SQ. FT. / 53 SQ. MT. Balcony: 133 SQ. FT. / 12 SQ. MT.

706 SQ. FT. / 65 SQ. MT. Total:









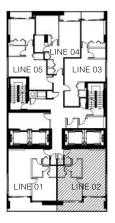


Level 11-17

1 Bedroom / 1 Bathroom

A/C: 570 SQ. FT. / 53 SQ. MT. Balcony: 133 SQ. FT. / 12 SQ. MT.

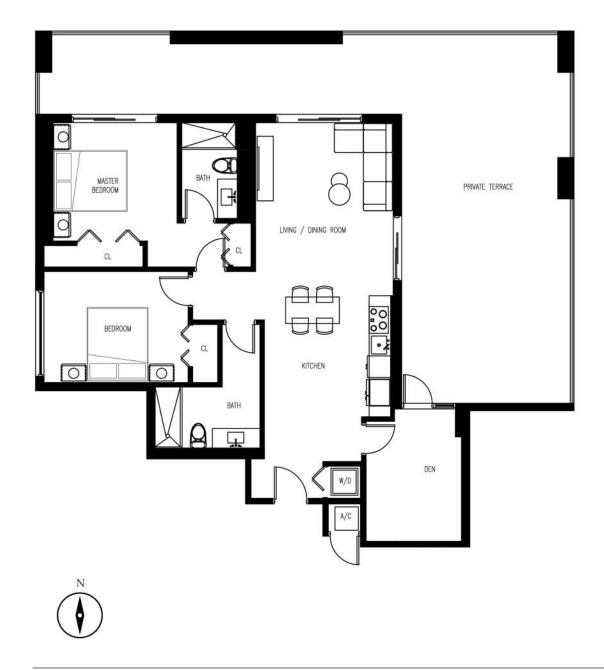
703 SQ. FT. / 65 SQ. MT. Total:











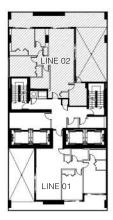


Level 18

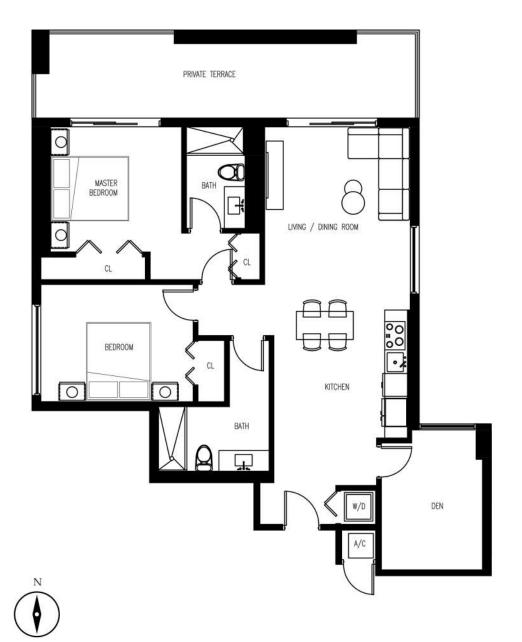
2 Bedroom / 2 Bathroom + Den

A/C: 1,066 SQ. FT. / 99 SQ. MT. Balcony: 816 SQ. FT. / 76 SQ. MT.

Total: 1,882 SQ. FT. / 175 SQ. MT.







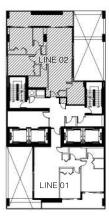


Level 19

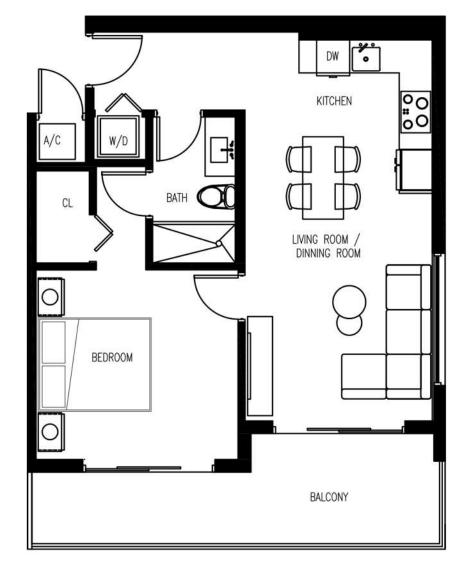
2 Bedroom / 2 Bathroom + Den

A/C: 1,066 SQ. FT. / 99 SQ. MT. Balcony: 263 SQ. FT. / 24 SQ. MT.

Total: 1,329 SQ. FT. / 123 SQ. MT.







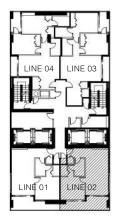


Level 20 - 23

1 Bedroom / 1 Bathroom

A/C: 570 SQ. FT. / 53 SQ. MT. Balcony: 133 SQ. FT. / 12 SQ. MT.

703 SQ. FT. / 65 SQ. MT. Total:









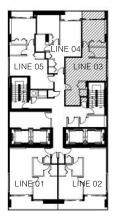


Level 11-17

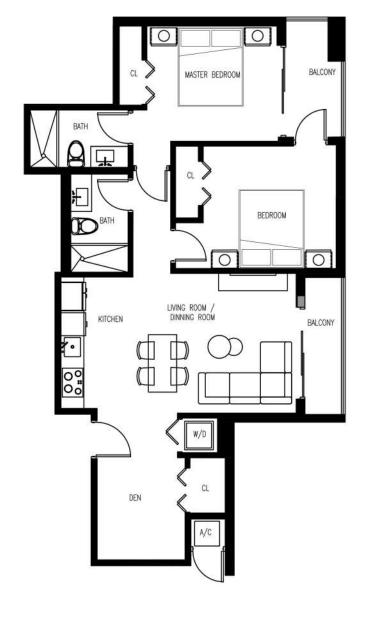
1 Bedroom / 1 Bathroom + Den

A/C: 583 SQ. FT. / 54 SQ. MT. Balcony: 44 SQ. FT. / 4 SQ. MT.

627 SQ. FT. / 58 SQ. MT. Total:







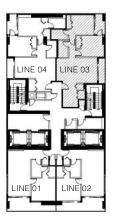


Level 20 - 23

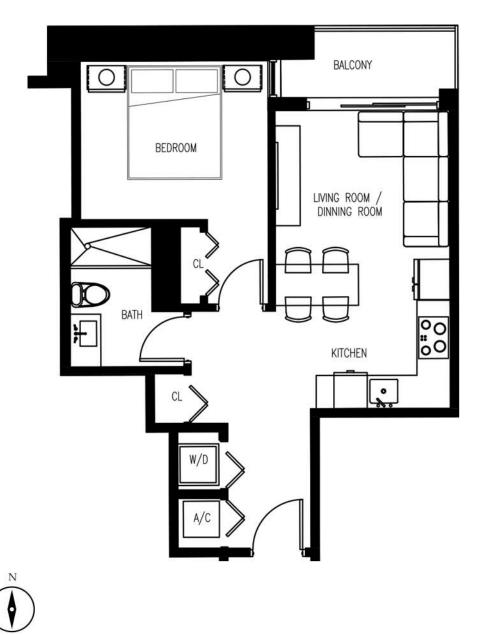
2 Bedroom / 2 Bath + Den

A/C: 820 SQ. FT. / 76 SQ. MT. Balcony: 90 SQ. FT. / 8 SQ. MT.

910 SQ. FT. / 84 SQ. MT. Total:







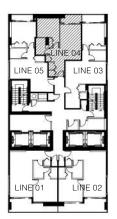


Level 11-17

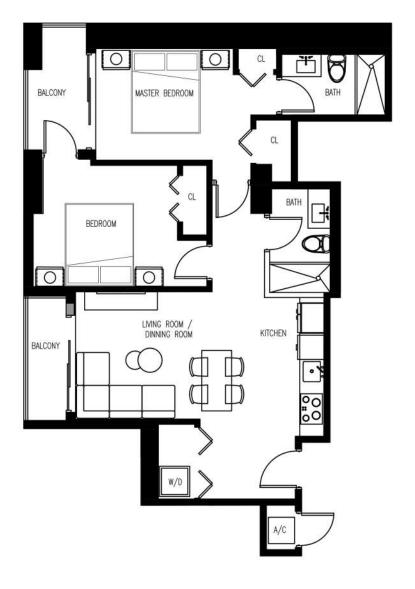
1 Bedroom / 1 Bathroom

A/C: 494 SQ. FT. / 46 SQ. MT. Balcony: 41 SQ. FT. / 4 SQ. MT.

Total: 535 SQ. FT. / 50 SQ. MT.







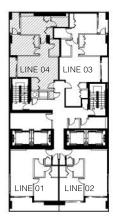


Level 20 - 23

2 Bedroom / 2 Bath

A/C: 743 SQ. FT. / 69 SQ. MT. Balcony: 84 SQ. FT. / 8 SQ. MT.

827 SQ. FT. / 77 SQ. MT. Total:











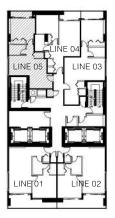


Level 11-17

1 Bedroom / 1 Bathroom

A/C: 516 SQ. FT. / 48 SQ. MT. Balcony: 33 SQ. FT. / 3 SQ. MT.

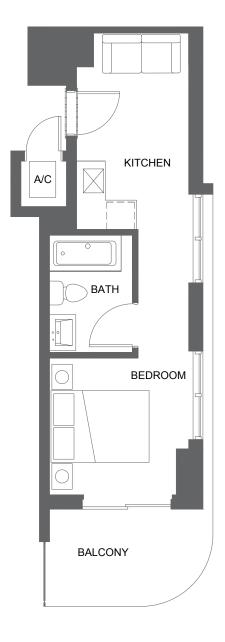
Total: 549 SQ. FT. / 51 SQ. MT.











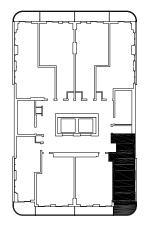


Level 10 - 14

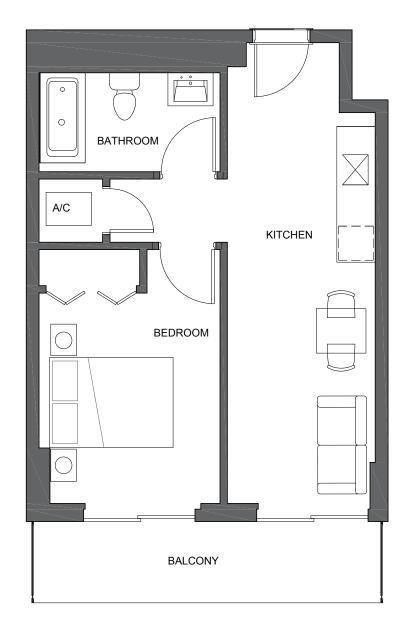
Studio

A/C: 376 SQ. FT. / 35 SQ. MT. Balcony: 67 SQ. FT. / 6 SQ. MT.

443 SQ. FT. / 41 SQ. MT. Total:







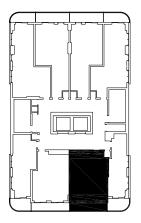


Level 10 - 14

1 Bedroom / 1 Bathroom

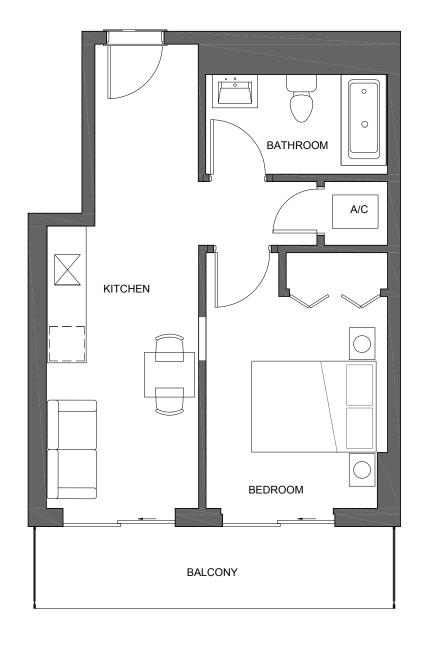
A/C: 488 SQ. FT. / 45 SQ. MT. Balcony: 80 SQ. FT. / 7 SQ. MT.

568 SQ. FT. / 52 SQ. MT. Total:









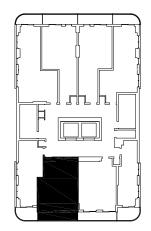


Level 10 - 14

1 Bedroom / 1 Bathroom

A/C: 497 SQ. FT. / 46 SQ. MT. Balcony: 82 SQ. FT. / 8 SQ. MT.

579 SQ. FT. / 54 SQ. MT. Total:









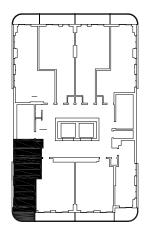


Level 10 - 14

Studio

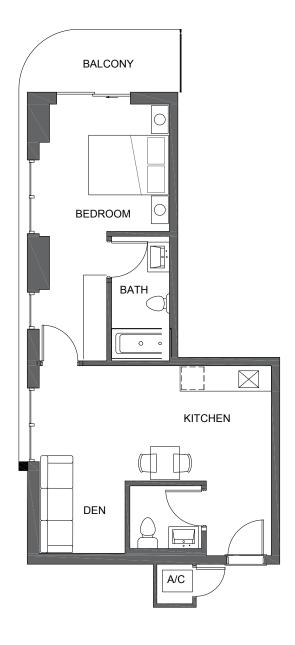
A/C: 414 SQ. FT. / 38 SQ. MT. Balcony: 64 SQ. FT. / 6 SQ. MT.

478 SQ. FT. / 44 SQ. MT. Total:









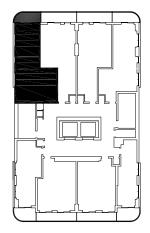


Level 10 - 14

1 Bedroom / 1.5 Bathroom + Den

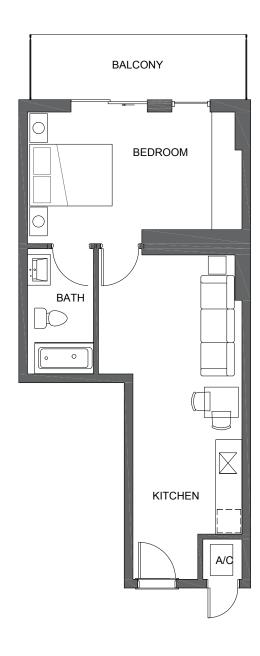
A/C: 651 SQ. FT. / 60 SQ. MT. Balcony: 60 SQ. FT. / 6 SQ. MT.

711 SQ. FT. / 66 SQ. MT. Total:









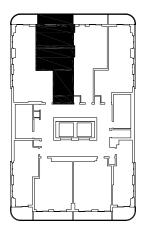


Level 10 - 14

1 Bedroom / 1 Bathroom

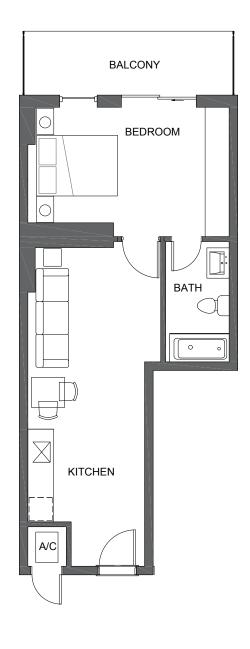
A/C: 550 SQ. FT. / 51 SQ. MT. Balcony: 86 SQ. FT. / 8 SQ. MT.

636 SQ. FT. / 59 SQ. MT. Total:









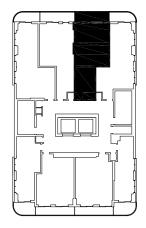


Level 10 - 14

1 Bedroom / 1 Bathroom

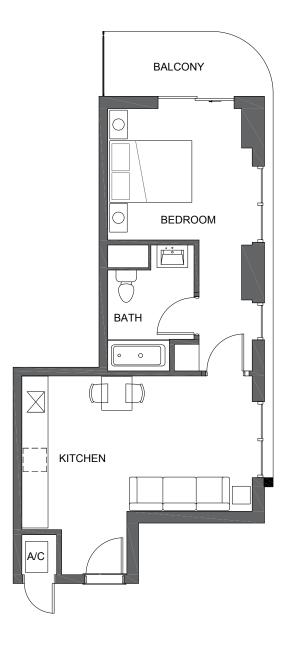
A/C: 559 SQ. FT. / 52 SQ. MT. Balcony: 85 SQ. FT. / 8 SQ. MT.

644 SQ. FT. / 60 SQ. MT. Total:









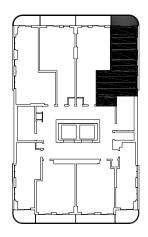


Level 10 - 14

1 Bedroom / 1 Bathroom

A/C: 576 SQ. FT. / 53 SQ. MT. Balcony: 61 SQ. FT. / 6 SQ. MT.

637 SQ. FT. / 59 SQ. MT. Total:











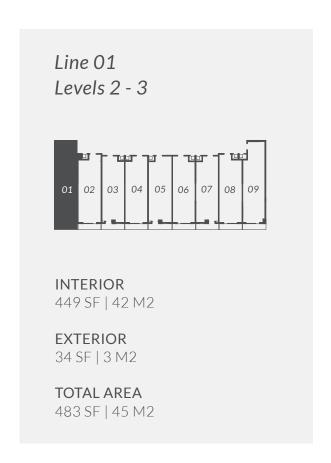


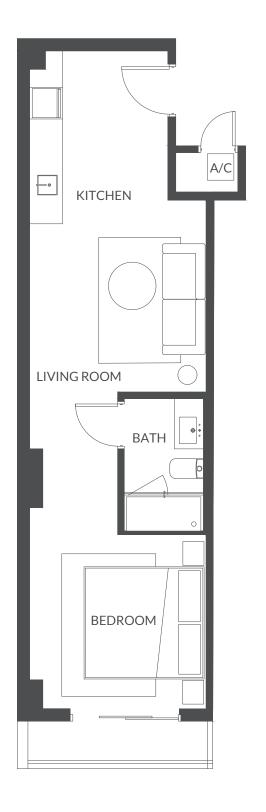


ARQUITECTONICAINTERIORS







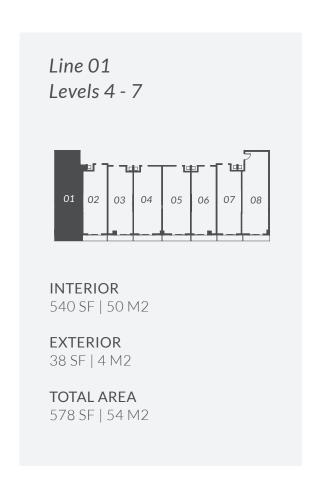


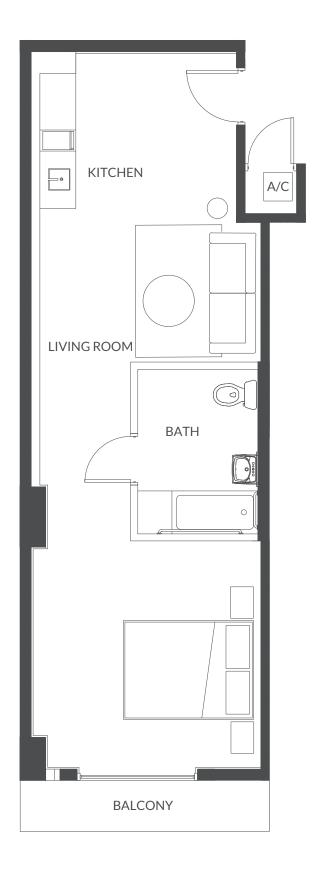


ARQUITECTONICAINTERIORS







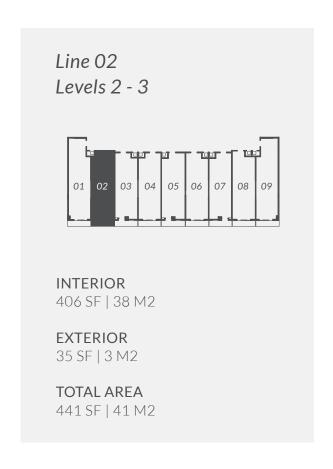




ARQUITECTONICAINTERIORS







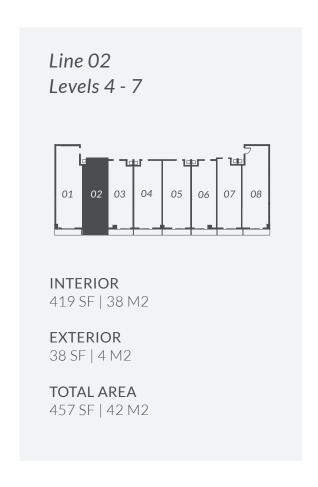




ARQUITECTONICAINTERIORS







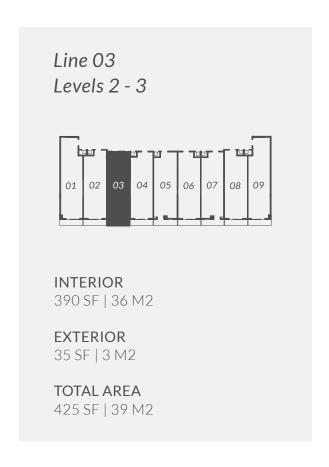


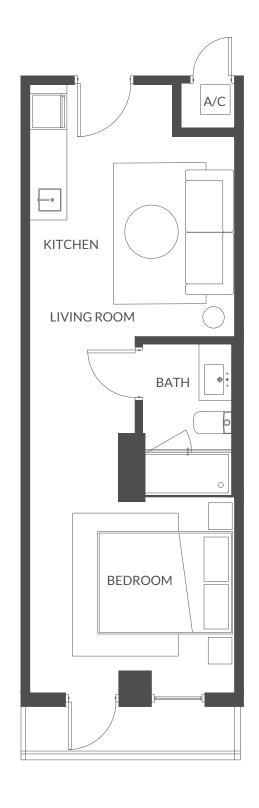


ARQUITECTONICAINTERIORS







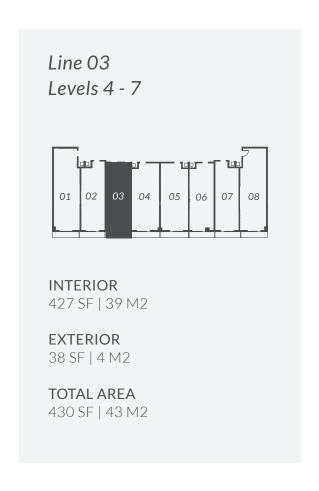




ARQUITECTONICAINTERIORS







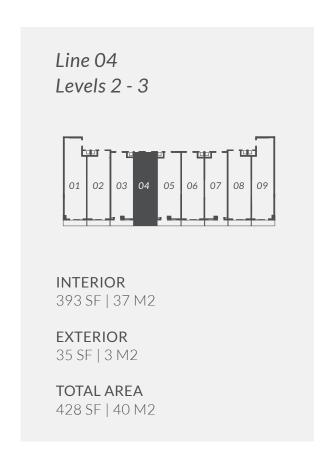




ARQUITECTONICAINTERIORS







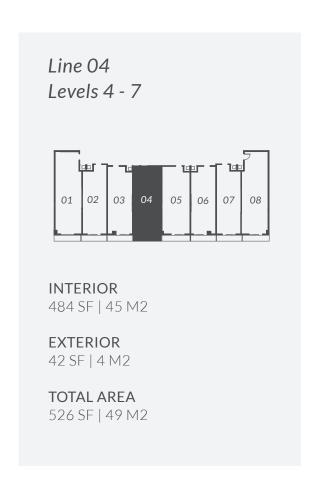


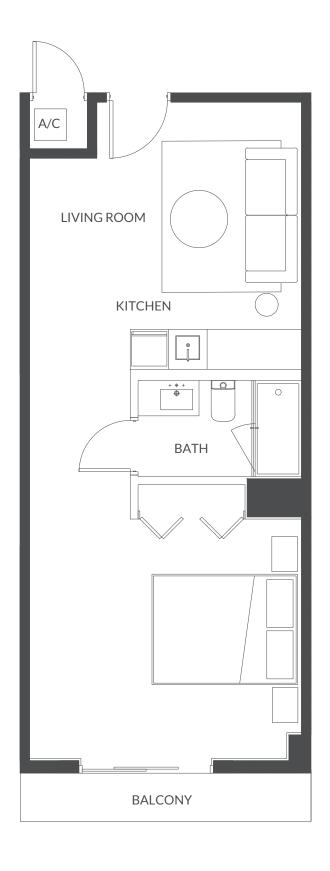


ARQUITECTONICAINTERIORS







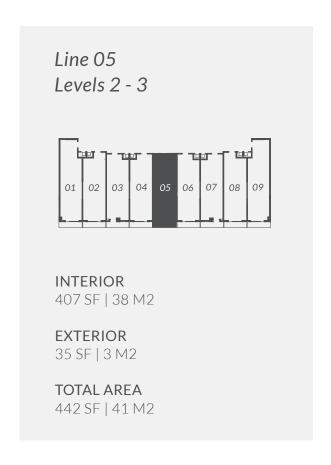


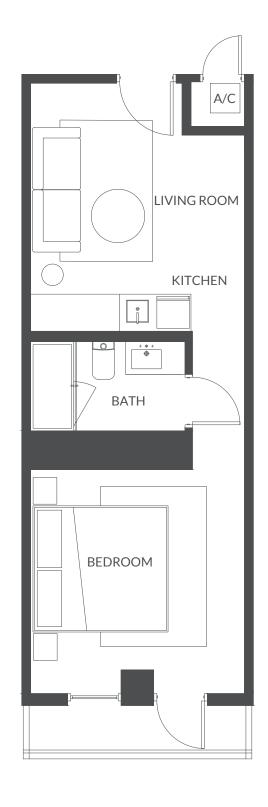


ARQUITECTONICAINTERIORS







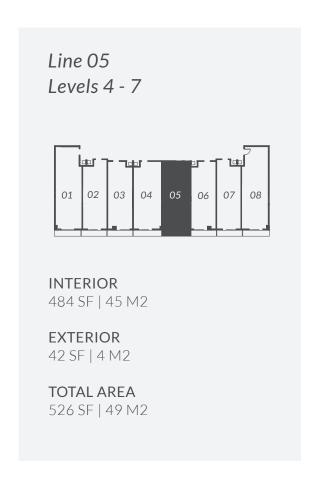


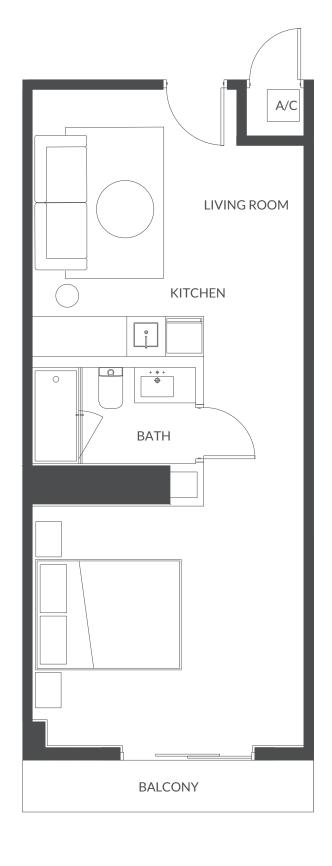


ARQUITECTONICAINTERIORS







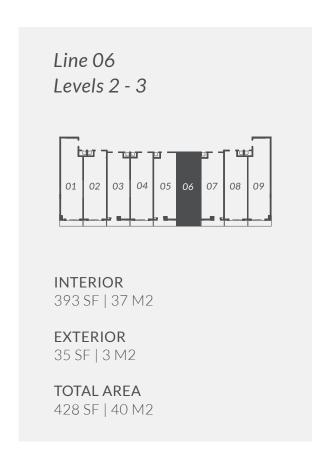




ARQUITECTONICAINTERIORS







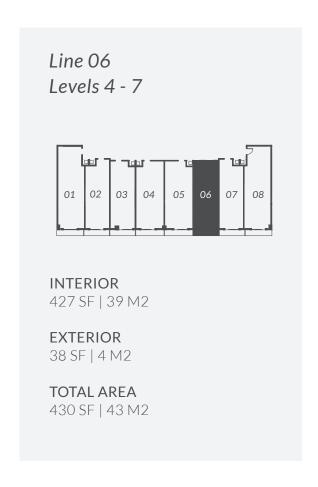


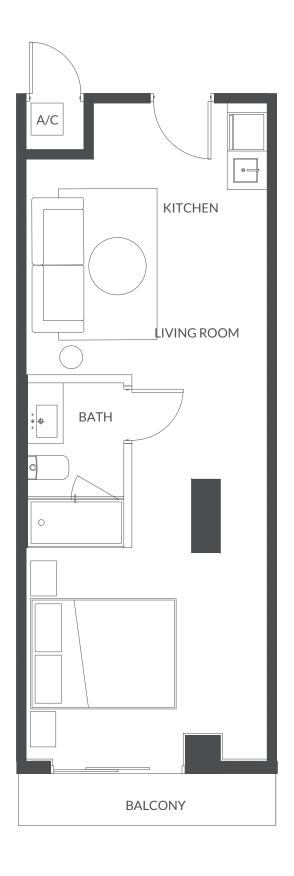


ARQUITECTONICAINTERIORS







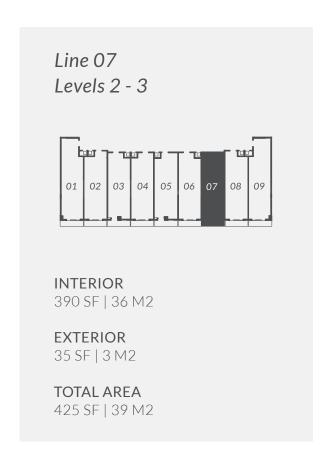




ARQUITECTONICAINTERIORS







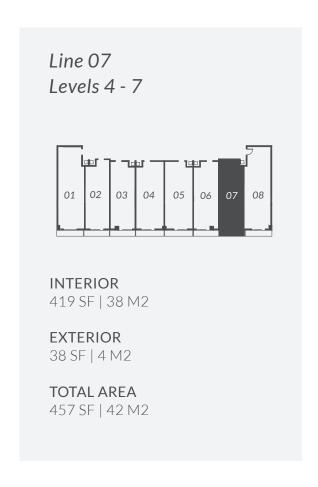




ARQUITECTONICAINTERIORS







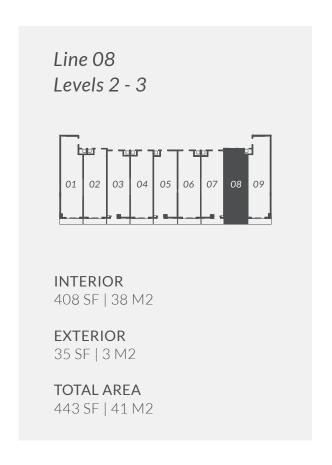




ARQUITECTONICAINTERIORS











ARQUITECTONICAINTERIORS







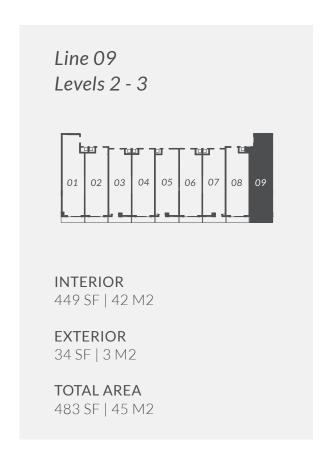












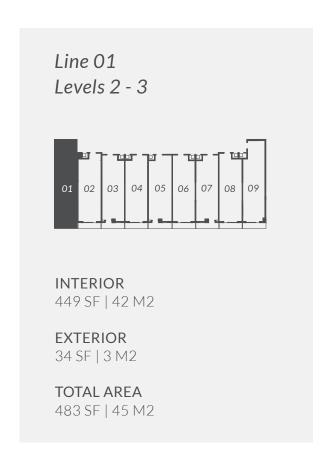





ARQUITECTONICAINTERIORS







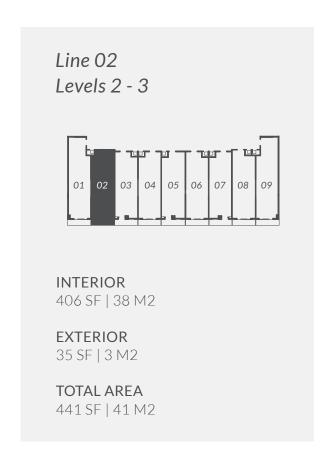




ARQUITECTONICAINTERIORS







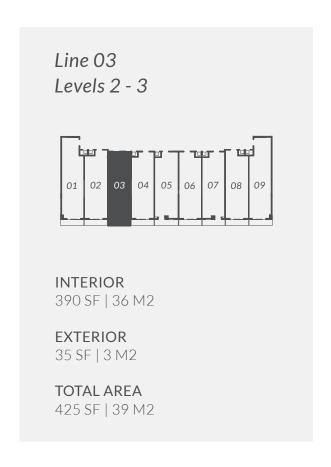




ARQUITECTONICAINTERIORS







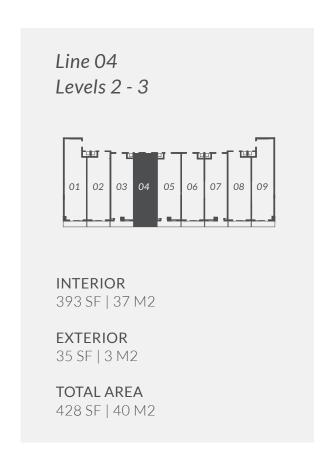




ARQUITECTONICAINTERIORS










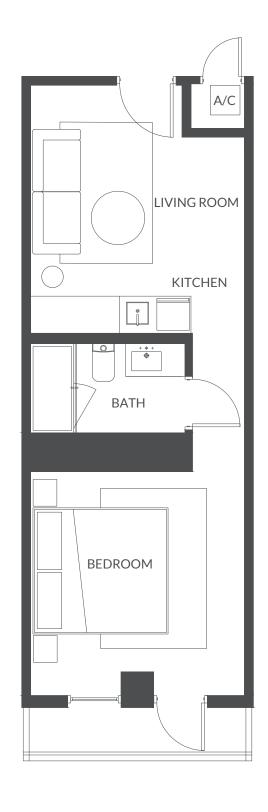


ARQUITECTONICAINTERIORS







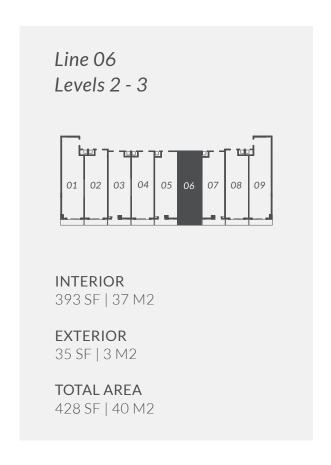




ARQUITECTONICAINTERIORS







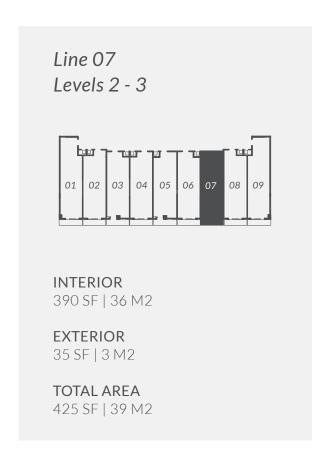




ARQUITECTONICAINTERIORS







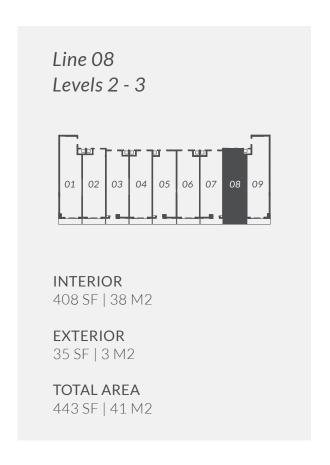




ARQUITECTONICAINTERIORS







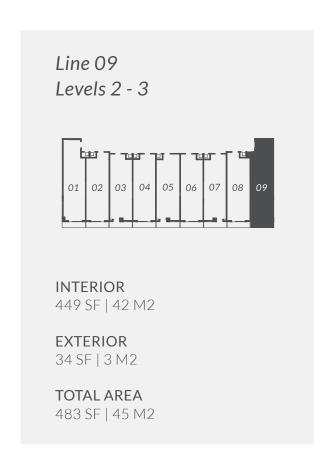




ARQUITECTONICAINTERIORS







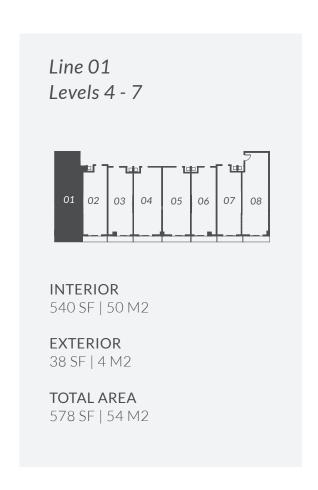


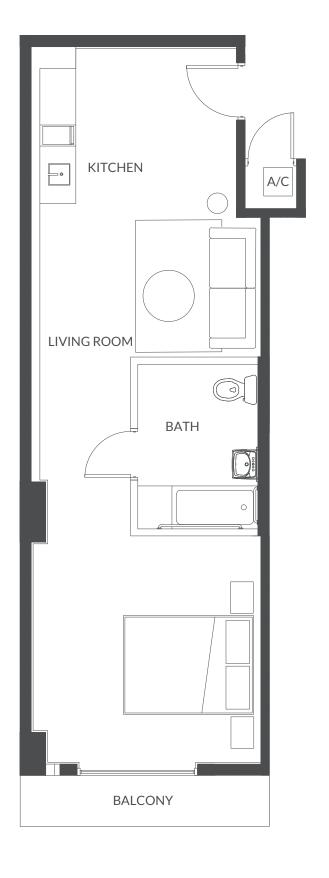


ARQUITECTONICAINTERIORS












ARQUITECTONICAINTERIORS












ARQUITECTONICAINTERIORS













ARQUITECTONICAINTERIORS













ARQUITECTONICAINTERIORS












ARQUITECTONICAINTERIORS









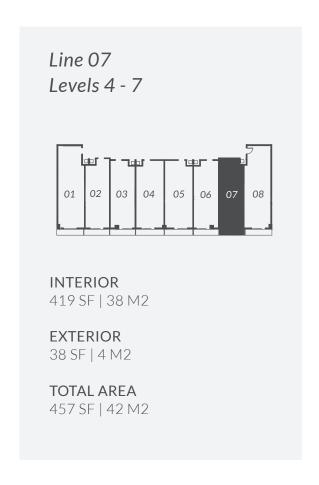


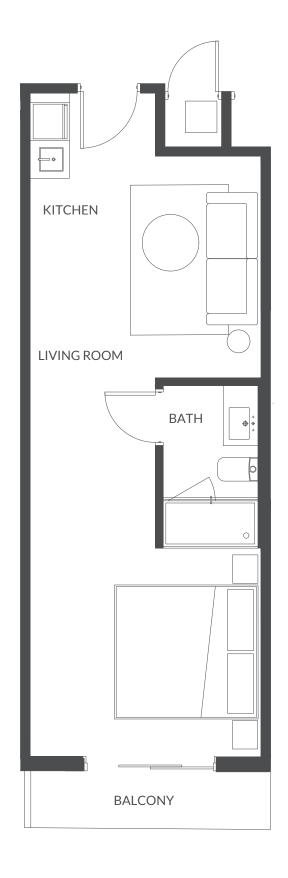














ARQUITECTONICAINTERIORS















Line 01 Levels 6 - 71 Bed / 1 Bath

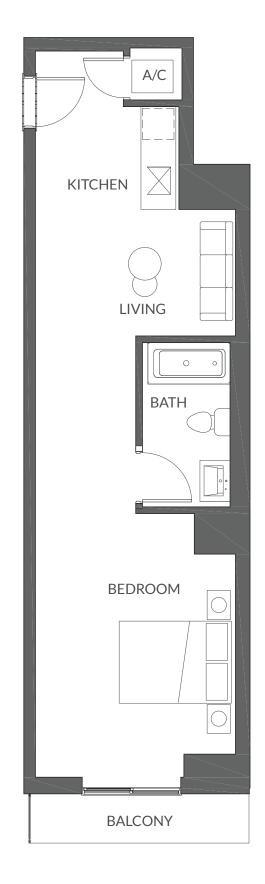
INTERIOR 584 SF | 54 M2

EXTERIOR 35 SF | 3 M2

TOTAL AREA 619 SF | 57 M2









Line 02 Levels 6 - 71 Bed / 1 Bath

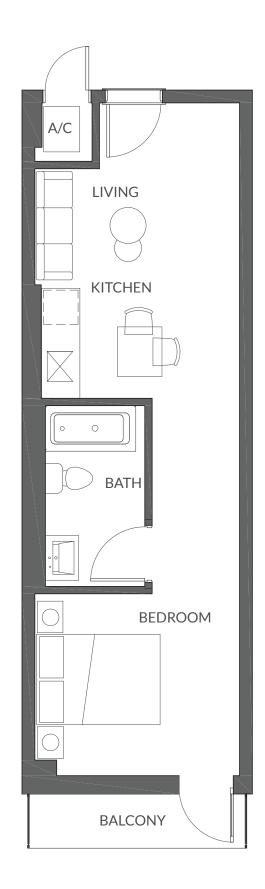
INTERIOR 464 SF | 43 M2

EXTERIOR 34 SF | 3 M2

TOTAL AREA498 SF | 46 M2









Line 03 Levels 6 - 71 Bed / 1 Bath

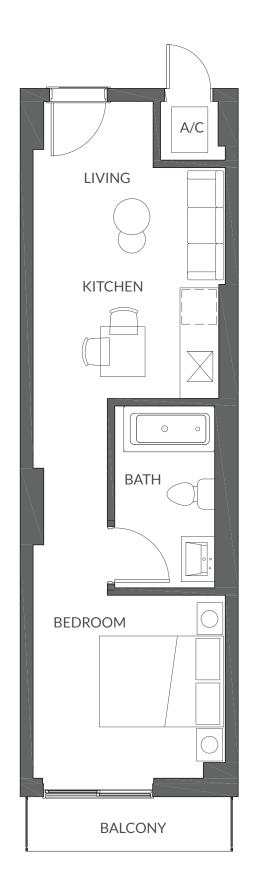
INTERIOR 435 SF | 40 M2

EXTERIOR 30 SF | 3 M2

TOTAL AREA465 SF | 43 M2









Line 04 Levels 6 - 71 Bed / 1 Bath

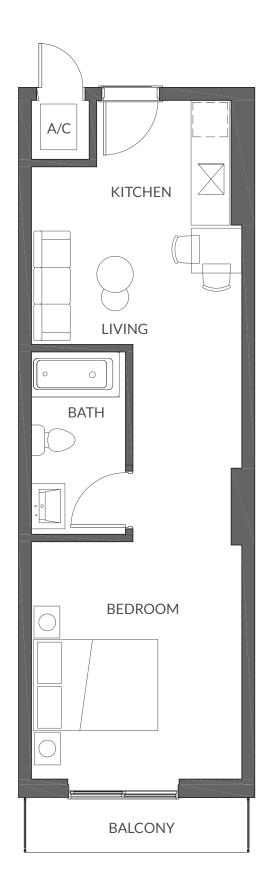
INTERIOR 472 SF | 44 M2

EXTERIOR 33 SF | 3 M2

TOTAL AREA 505 SF | 47 M2









Line 05 Levels 6 - 7

1 Bed / 1 Bath

INTERIOR 595 SF | 55 M2

EXTERIOR 44 SF | 4 M2

TOTAL AREA 639 SF | 59 M2










Line 06 Levels 6 - 71 Bed / 1 Bath

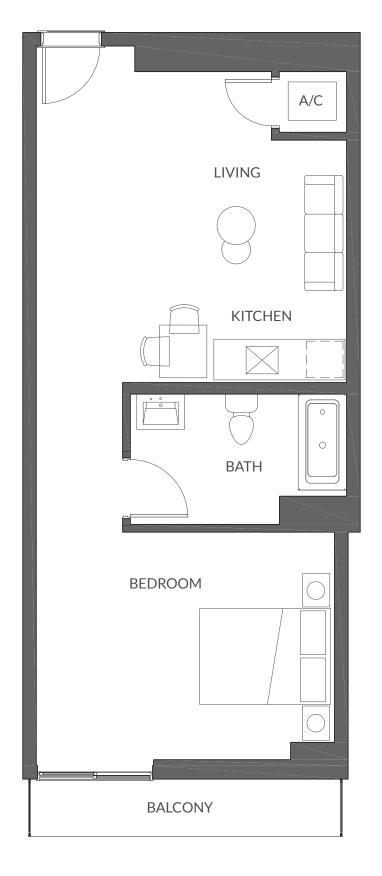
INTERIOR 645 SF | 60 M2

EXTERIOR 44 SF | 4 M2

TOTAL AREA 689 SF | 64 M2









Line 07 Levels 6 - 71 Bed / 1 Bath

INTERIOR 554 SF | 51 M2

EXTERIOR 39 SF | 4 M2

TOTAL AREA 593 SF | 55 M2









Line 08 Levels 6 - 71 Bed / 1 Bath

INTERIOR 481 SF | 45 M2

EXTERIOR 34 SF | 3 M2

TOTAL AREA 515 SF | 48 M2









Line 09 Levels 6 - 71 Bed / 1 Bath

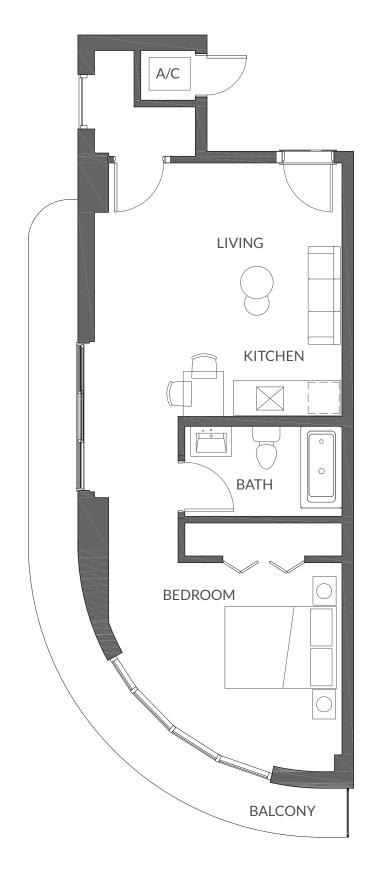
INTERIOR 641 SF | 60 M2

EXTERIOR 133 SF | 12 M2

TOTAL AREA774 SF | 72 M2









Line 01 Levels 6 - 71 Bed / 1 Bath


INTERIOR 584 SF | 54 M2

EXTERIOR 35 SF | 3 M2

TOTAL AREA 619 SF | 57 M2









Line 02 Levels 6 - 71 Bed / 1 Bath


INTERIOR 464 SF | 43 M2

EXTERIOR 34 SF | 3 M2

TOTAL AREA498 SF | 46 M2









Line 03 Levels 6 - 71 Bed / 1 Bath

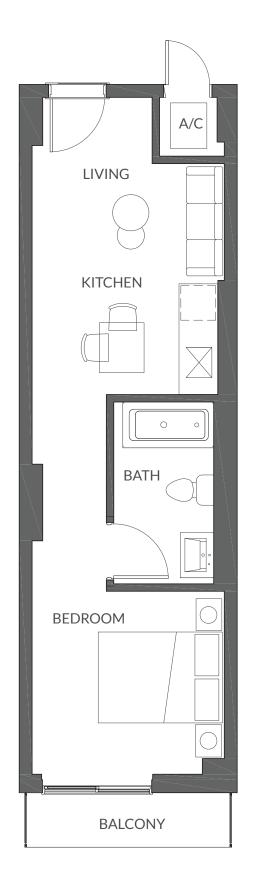
INTERIOR 435 SF | 40 M2

EXTERIOR 30 SF | 3 M2

TOTAL AREA465 SF | 43 M2









Line 04 Levels 6 - 71 Bed / 1 Bath


INTERIOR 472 SF | 44 M2

EXTERIOR 33 SF | 3 M2

TOTAL AREA 505 SF | 47 M2









Line 05 Levels 6 - 7

1 Bed / 1 Bath

INTERIOR 595 SF | 55 M2

EXTERIOR 44 SF | 4 M2

TOTAL AREA 639 SF | 59 M2










Line 06 Levels 6 - 71 Bed / 1 Bath


INTERIOR 645 SF | 60 M2

EXTERIOR 44 SF | 4 M2

TOTAL AREA 689 SF | 64 M2









Line 07 Levels 6 - 71 Bed / 1 Bath

INTERIOR 554 SF | 51 M2

EXTERIOR 39 SF | 4 M2

TOTAL AREA 593 SF | 55 M2









Line 08 Levels 6 - 71 Bed / 1 Bath

INTERIOR 481 SF | 45 M2

EXTERIOR 34 SF | 3 M2

TOTAL AREA 515 SF | 48 M2









Line 09 Levels 6 - 71 Bed / 1 Bath


INTERIOR 641 SF | 60 M2

EXTERIOR 133 SF | 12 M2

TOTAL AREA774 SF | 72 M2










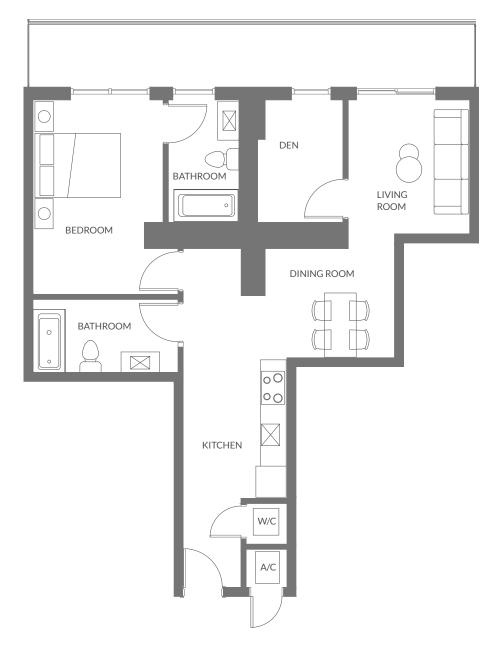
Line 04
PH Level 23
1 Bed / 2 Bath + Den

INTERIOR 857 SF | 80 M2

EXTERIOR 171 SF | 16 M2

TOTAL AREA 1028 SF | 96 M2









Line 01
Levels 2 - 5
1 Bed + Den / 2 Bath

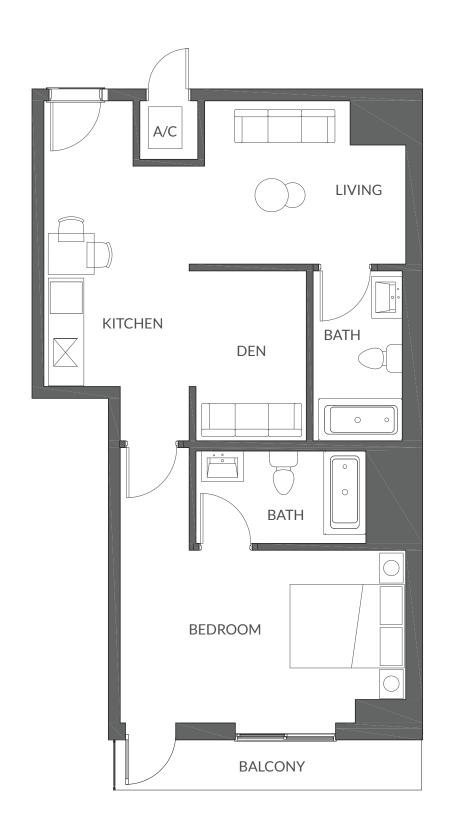
INTERIOR 791 SF | 73 M2

EXTERIOR 50 SF | 5 M2

TOTAL AREA 841 SF | 78 M2









Line 02 Levels 2 - 5 1 Bed + Den / 2 Bath

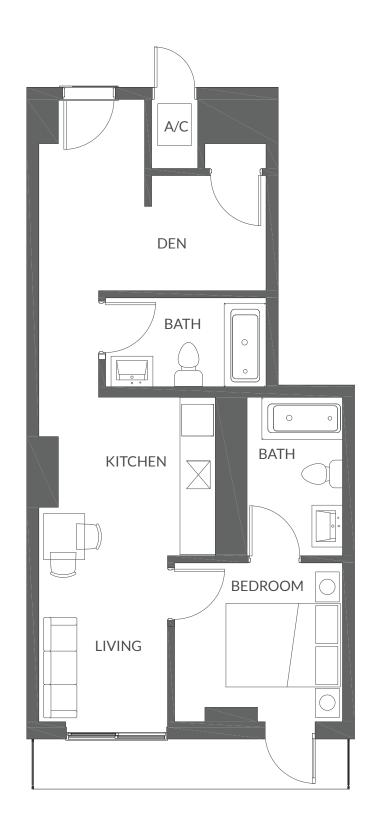
INTERIOR 648 SF | 60 M2

EXTERIOR 52 SF | 5 M2

TOTAL AREA700 SF | 65 M2









Line 03
Levels 2 - 5
1 Bed + Den / 2 Bath

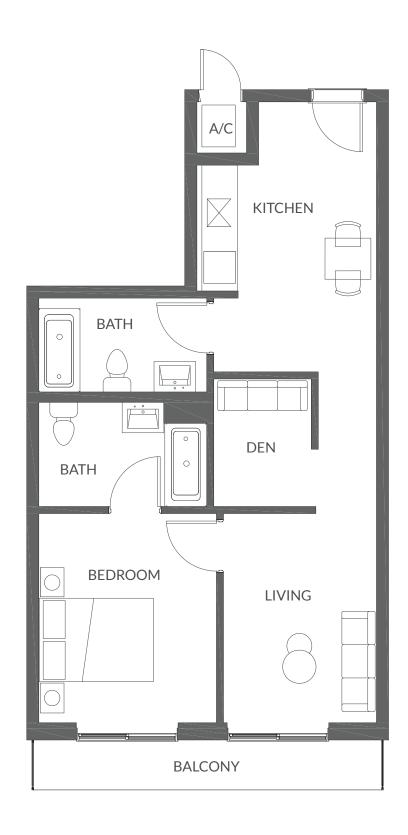
INTERIOR 708 SF | 66 M2

EXTERIOR 56 SF | 5 M2

TOTAL AREA 764 SF | 71 M2









Line 04
Levels 2 - 5
1 Bed + Den / 2 Bath

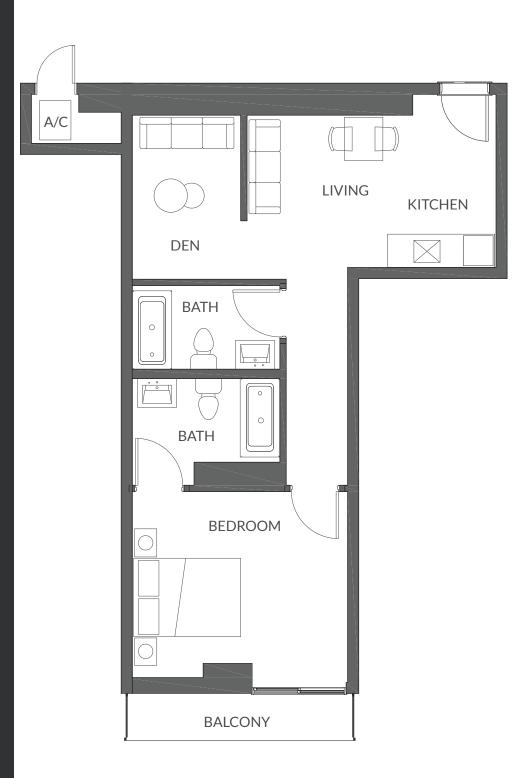
INTERIOR 650 SF | 60 M2

EXTERIOR 39 SF | 4 M2

TOTAL AREA 689 SF | 64 M2









Line 05
Levels 2 - 5
1 Bed + Den / 2 Bath

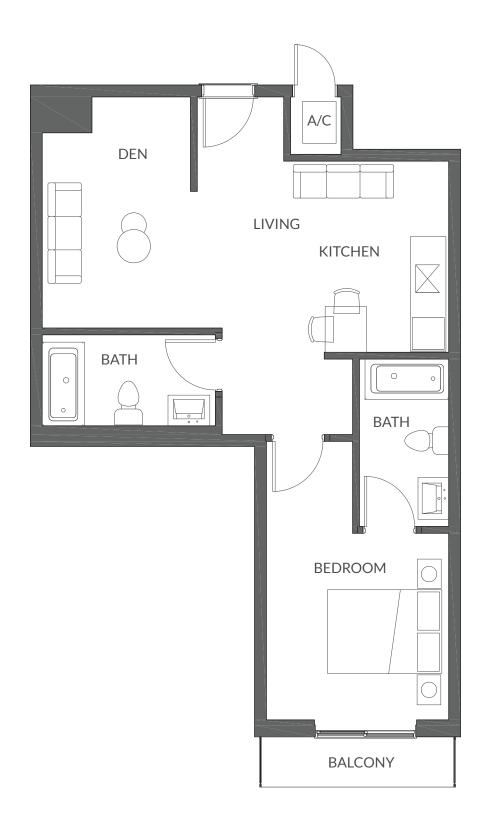
INTERIOR 698 SF | 65 M2

EXTERIOR 31 SF | 3 M2

TOTAL AREA729 SF | 68 M2









Line 06
Levels 2 - 5
1 Bed + Den / 2 Bath

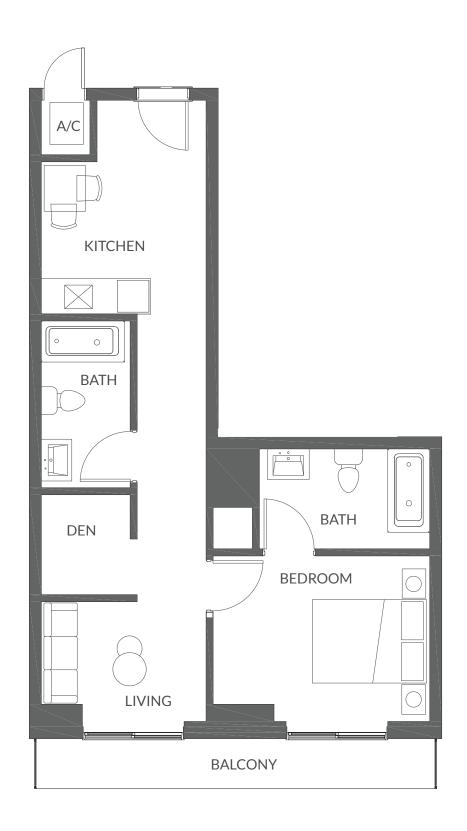
INTERIOR 650 SF | 61 M2

EXTERIOR 65 SF | 6 M2

TOTAL AREA 715 SF | 66 M2









Line 07 Levels 2 - 51 Bed / 1 Bath

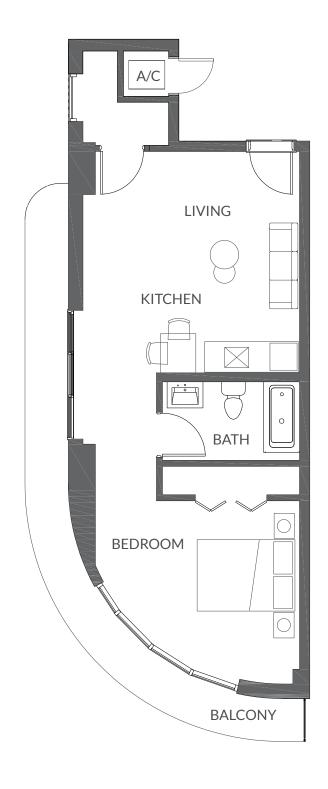
INTERIOR 636 SF | 59 M2

EXTERIOR 133 SF | 12 M2

TOTAL AREA 769 SF | 71 M2









Line 01
Levels 2 - 5
1 Bed + Den / 2 Bath


INTERIOR 791 SF | 73 M2

EXTERIOR 50 SF | 5 M2

TOTAL AREA 841 SF | 78 M2









Line 02 Levels 2 - 5 1 Bed + Den / 2 Bath


INTERIOR 648 SF | 60 M2

EXTERIOR 52 SF | 5 M2

TOTAL AREA700 SF | 65 M2









Line 03
Levels 2 - 5
1 Bed + Den / 2 Bath


INTERIOR 708 SF | 66 M2

EXTERIOR 56 SF | 5 M2

TOTAL AREA 764 SF | 71 M2









Line 04
Levels 2 - 5
1 Bed + Den / 2 Bath


INTERIOR 650 SF | 60 M2

EXTERIOR 39 SF | 4 M2

TOTAL AREA 689 SF | 64 M2









Line 05
Levels 2 - 5
1 Bed + Den / 2 Bath


INTERIOR 698 SF | 65 M2

EXTERIOR 31 SF | 3 M2

TOTAL AREA729 SF | 68 M2









Line 06
Levels 2 - 5
1 Bed + Den / 2 Bath

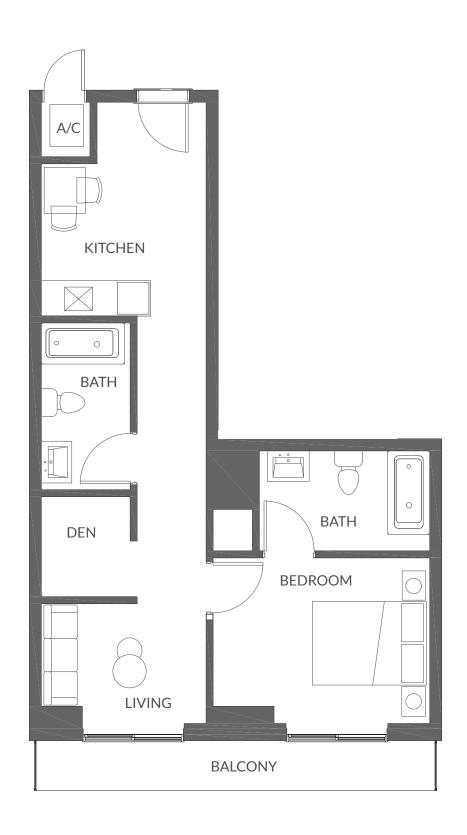
INTERIOR 650 SF | 61 M2

EXTERIOR 65 SF | 6 M2

TOTAL AREA 715 SF | 66 M2









Line 07 Levels 2 - 51 Bed / 1 Bath

INTERIOR 636 SF | 59 M2

EXTERIOR 133 SF | 12 M2

TOTAL AREA 769 SF | 71 M2





