

RESIDENCE

FLOOR

4 BEDROOMS

5 BATHROOMS 1 POWDER ROOM

DEN / SERVICE

4,784 SF | 444 SQM

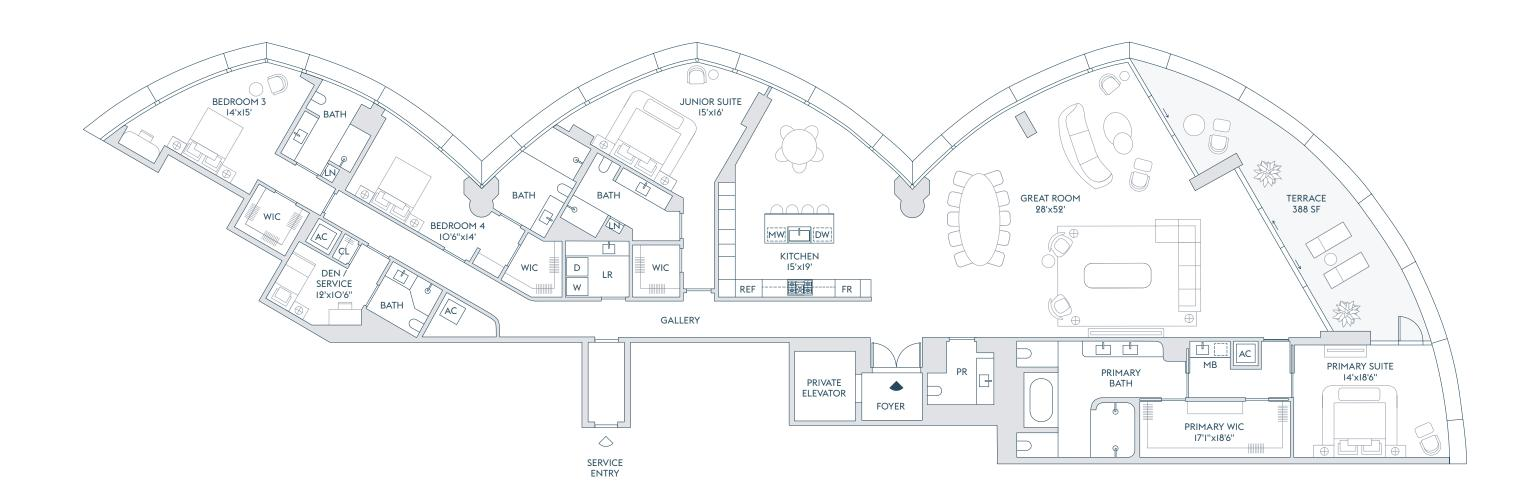
TOTAL

5,172 SF | 480 SQM

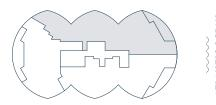
EXTERIOR 388 SF | 36 SQM

INTERIOR









RIVAGE A 3-17

RESIDENCE

FLOORS

4 BEDROOMS

5 BATHROOMS 1 POWDER ROOM

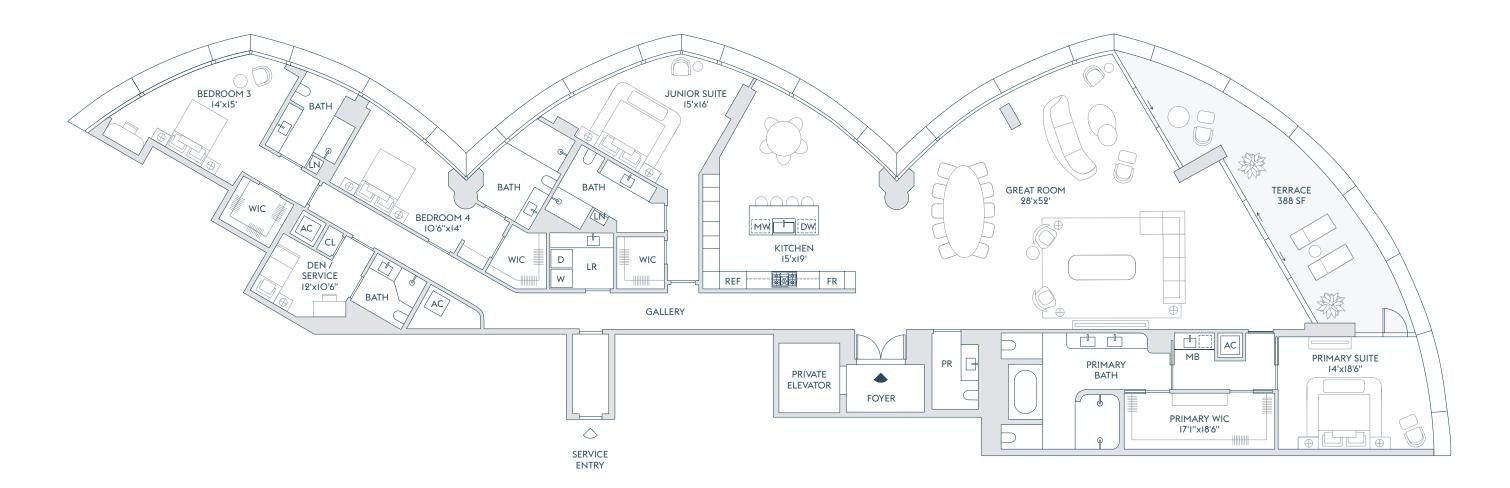
DEN / SERVICE

INTERIOR 4,810 SF | 446.5 SQM TOTAL

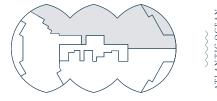
5,198 SF | 482.5 SQM

EXTERIOR 388 SF | 36 SQM

BAL HARBOUR









RESIDENCE

FLOOR

4 BEDROOMS

5 BATHROOMS 1 POWDER ROOM

DEN / SERVICE

4,215 SF | 391.5 SQM

TOTAL

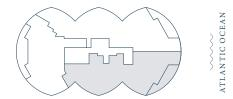
4,603 SF | 427.5 SQM

EXTERIOR 388 SF | 36 SQM

INTERIOR

SERVICE ENTRY \Diamond PRIMARY WIC 17'1"x18'6" **FOYER** PRIVATE **PRIMARY ELEVATOR** BATH PRIMARY SUITE **BATH** CL DEN / SERVICE MB GALLERY WIC BATH KITCHEN GREAT ROOM 28'x52' 16'x18' TERRACE 388 SF BEDROOM 3 BEDROOM 4 / 13'x14' DEN BATH 10'8"x14'6" BEDROOM 3 13'x13'4"







RESIDENCE

FLOORS

4 BEDROOMS

DEN / SERVICE

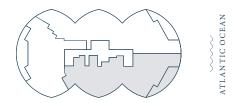
5 BATHROOMS 1 POWDER ROOM INTERIOR 4,358 SF | 404.5 SQM TOTAL

4,746 SF | 440.5 SQM

EXTERIOR 388 SF | 36 SQM

SERVICE ENTRY \Diamond PRIMARY WIC 17'1"x18'6" **FOYER** PRIVATE PRIMARY ELEVATOR PRIMARY SUITE DEN / SERVICE 14'x18'6" **F** Ш GALLERY WIC ■ BATH KITCHEN 16'x18' GREAT ROOM BATH WIC TERRACE 388 SF BEDROOM 3 BEDROOM 4 / 13'x14' DEN BATH L 10'8"x14'6" JUNIOR SUITE 15'x16'







RESIDENCE

FLOOR

C

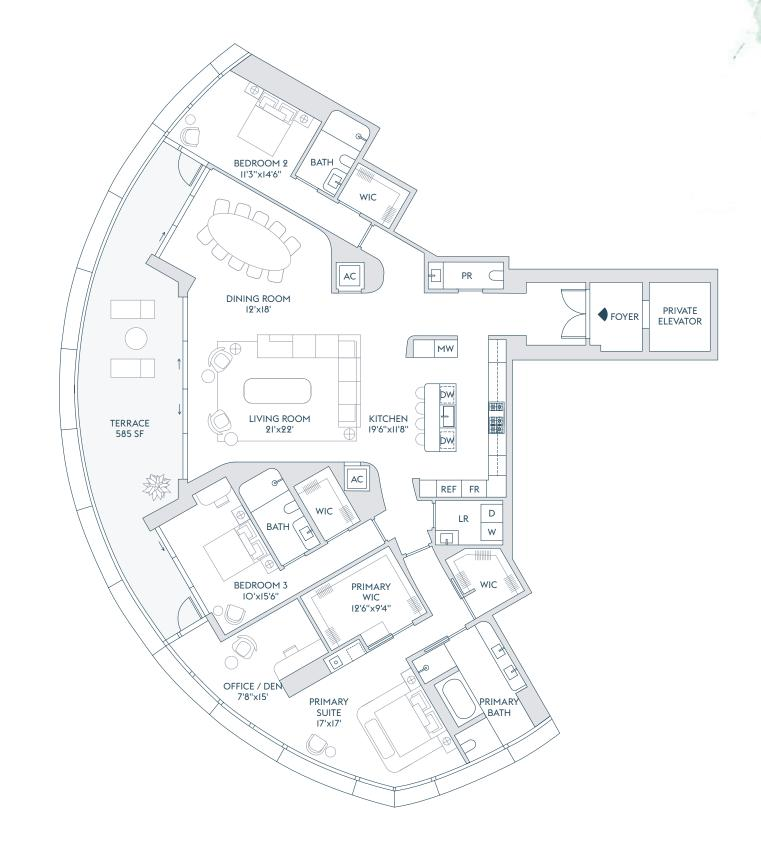
2

3 BEDROOMS
3 BATHROOMS
1 POWDER ROOM

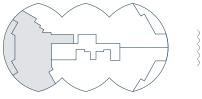
INTERIOR 3,284 SF | 305 SQM

EXTERIOR 585 SF | 54 SQM

TOTAL 3,869 SF | 359 SQM









RESIDENCE

FLOORS

C 3-17

3 BEDROOMS

3 BATHROOMS

1 POWDER ROOM

INTERIOR

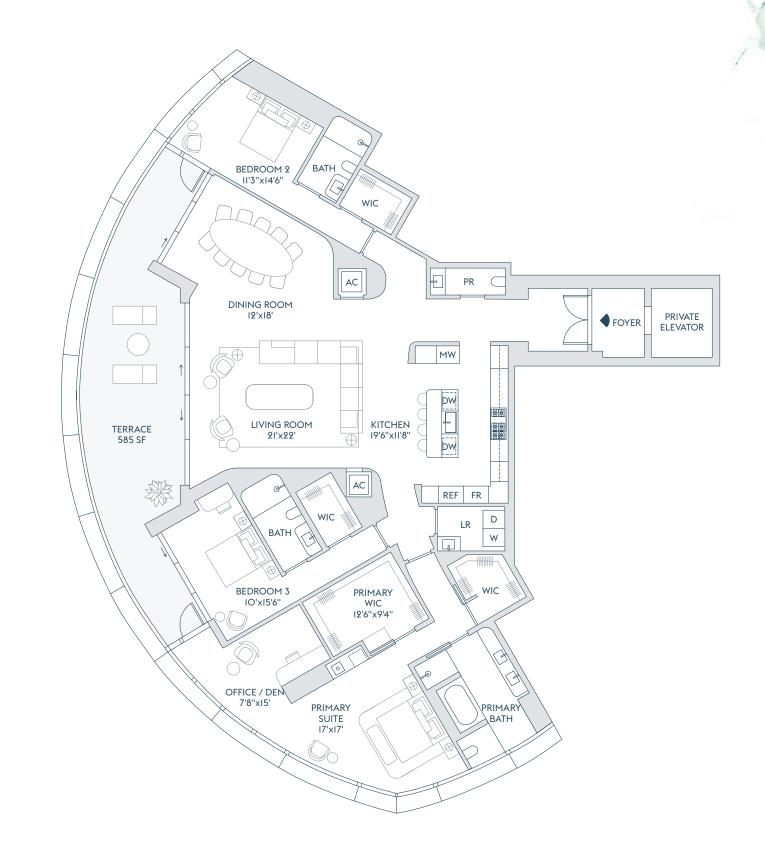
3,284 SF | 305 SQM

EXTERIOR

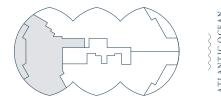
585 SF | 54 SQM

TOTAL

3,869 SF | 359 SQM







RIVAGE A 18-21

BAL HARBOUR

RESIDENCE

FLOORS

4 BEDROOMS

6 BATHROOMS

1 POWDER ROOM 1 OFFICE / BEDROOM

DEN / SERVICE CHILDRENS' SPACE TOTAL

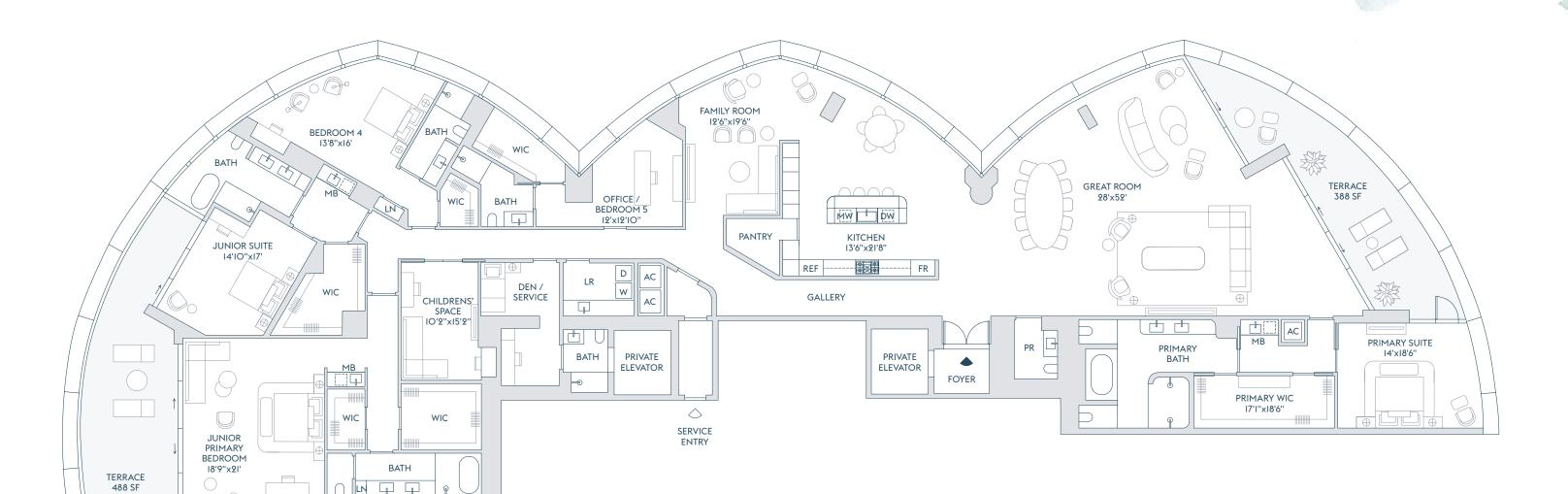
7,531 SF | 699 SQM

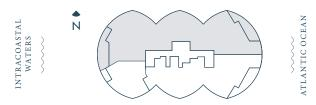
EXTERIOR

6,655 SF | 618 SQM

876 SF | 81 SQM

INTERIOR





RIVAGE B 18-21

BAL HARBOUR

RESIDENCE

FLOORS

4 BEDROOMS

6 BATHROOMS

INTERIOR

TOTAL 5,810 SF | 539.5 SQM

6,295 SF | 584.5 SQM

1 POWDER ROOM EXTERIOR 1 OFFICE / BEDROOM 485 SF | 45 SQM

DEN / SERVICE CHILDRENS' SPACE

SERVICE ENTRY \Diamond PRIMARY WIC 17'1"x18'6" **FOYER** PRIVATE PRIMARY __BATH **ELEVATOR** PRIMARY SUITE **BATH** DEN / SERVICE 14'x18'6" MB 🔚 WIC P[]] CHILDRENS' SPACE BEDROOM 3 II'IO"x6'II" REF TERRACE 12'8"x14' 97 SF KITCHEN 13'6"x21'8" BATH GREAT ROOM 28'x52' PANTRY OFFICE / BEDROOM 5 DW L MW WIC 12'x12'10" TERRACE BEDROOM 4 388 SF JUNIOR SUITE FAMILY ROOM 12'6"x19'6"



