

RESIDENCE

FLOOR

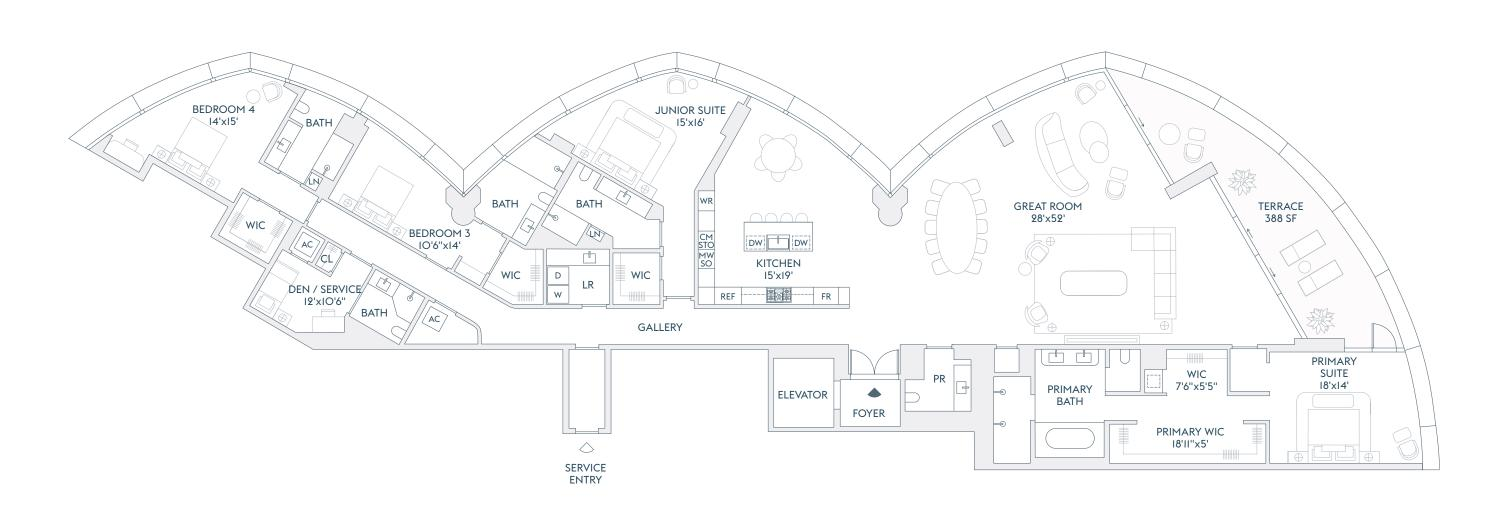
4 BEDROOMS 5 BATHROOMS POWDER ROOM DEN / SERVICE

INTERIOR 4,784 SF | 444 SQM

TOTAL5,172 SF | 480 SQM

EXTERIOR 388 SF | 36 SQM









RESIDENCE

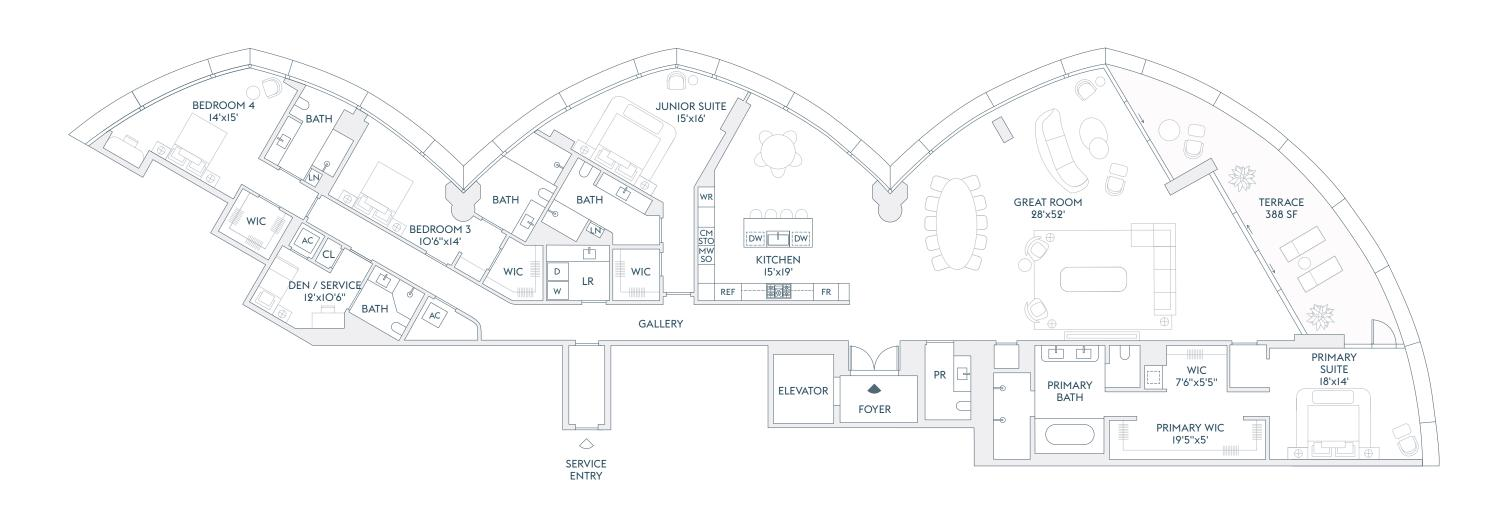
FLOORS

A 3-17

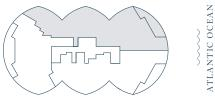
4 BEDROOMS 5 BATHROOMS POWDER ROOM DEN / SERVICE INTERIOR 4,810 SF | 447 SQM TOTAL 5,198 SF | 483 SQM

EXTERIOR 388 SF | 36 SQM











RESIDENCE

FLOOR

B

2

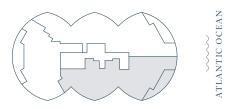
4 BEDROOMS 5 BATHROOMS POWDER ROOM DEN / SERVICE INTERIOR 4,215 SF | 392 SQM TOTAL

4,603 SF | 428 SQM

EXTERIOR 388 SF | 36 SQM

SERVICE ENTRY \Diamond PRIMARY WIC 18'11"x5' **FOYER PRIMARY ELEVATOR BATH** BATH WIC **PRIMARY** DEN / CL 7'6"x5'5" SUITE SERVICE 18'x14' **GALLERY** BATH WIC MW CM SO STO KITCHEN GREAT ROOM 28'x52' 16'x18' WIC TERRACE BATH 388 SF BEDROOM 4 BEDROOM 3 13'x14' 10'8"x14'6" BEDROOM 2 _l3'xl3'4" BATH







RESIDENCE

FLOORS

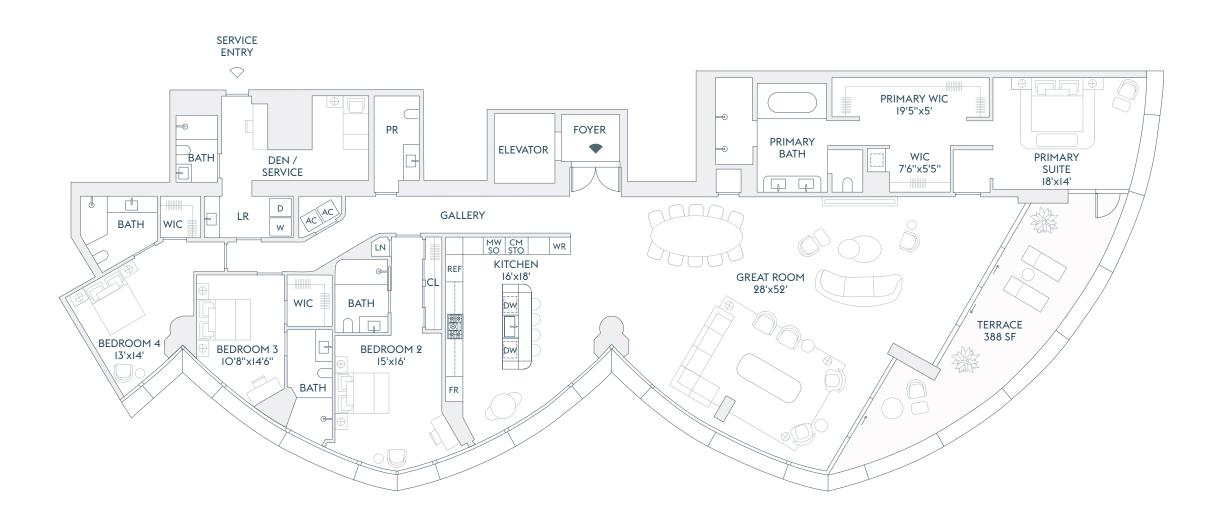
B 3-17

4 BEDROOMS 5 BATHROOMS POWDER ROOM DEN / SERVICE INTERIOR 4,358 SF | 405 SQM TOTAL

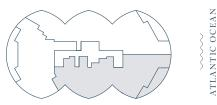
4,746 SF | 441 SQM

EXTERIOR 388 SF | 36 SQM

BAL HARBOUR









RESIDENCE

FLOOR

 \mathbb{C}

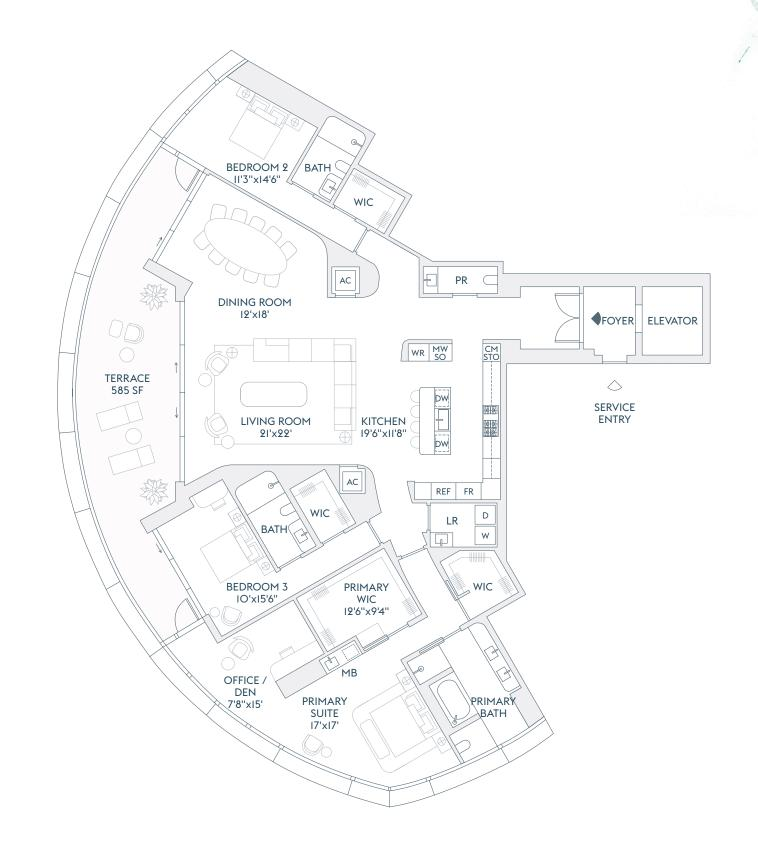
2

3 BEDROOMS 3 BATHROOMS POWDER ROOM

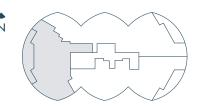
INTERIOR 3,284 SF | 305 SQM

EXTERIOR 585 SF | 54 SQM

TOTAL 3,869 SF | 359 SQM









RESIDENCE

FLOORS

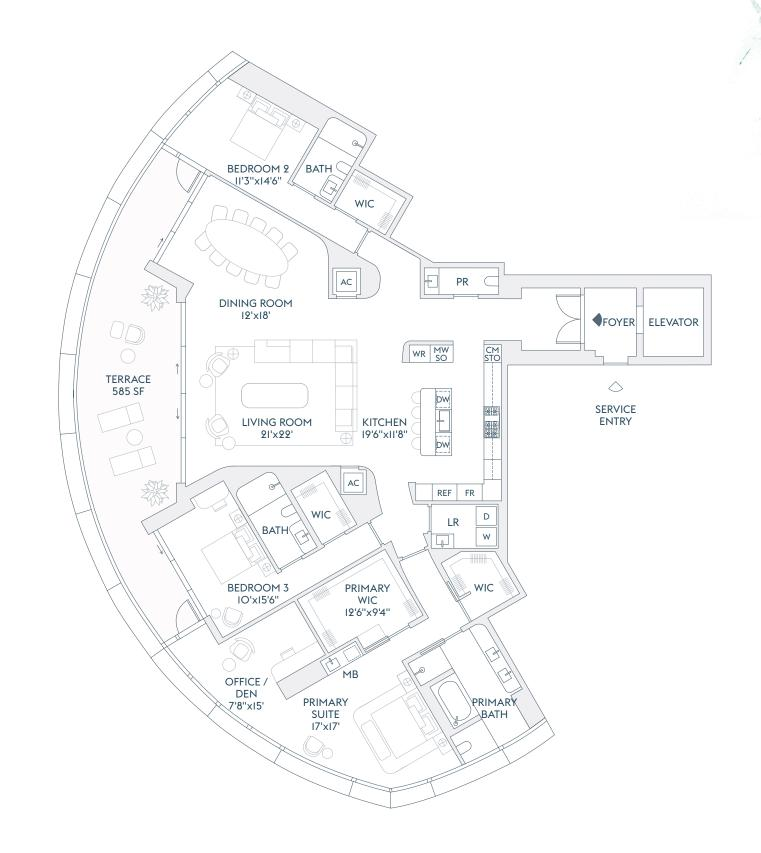
C 3-17

3 BEDROOMS 3 BATHROOMS POWDER ROOM

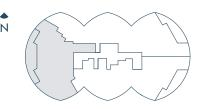
INTERIOR 3,297 SF | 306 SQM

EXTERIOR 585 SF | 54 SQM

TOTAL 3,882 SF | 361 SQM







RESIDENCE

FLOORS

A 18-21

4 BEDROOMS 6 BATHROOMS POWDER ROOM OFFICE / BEDROOM

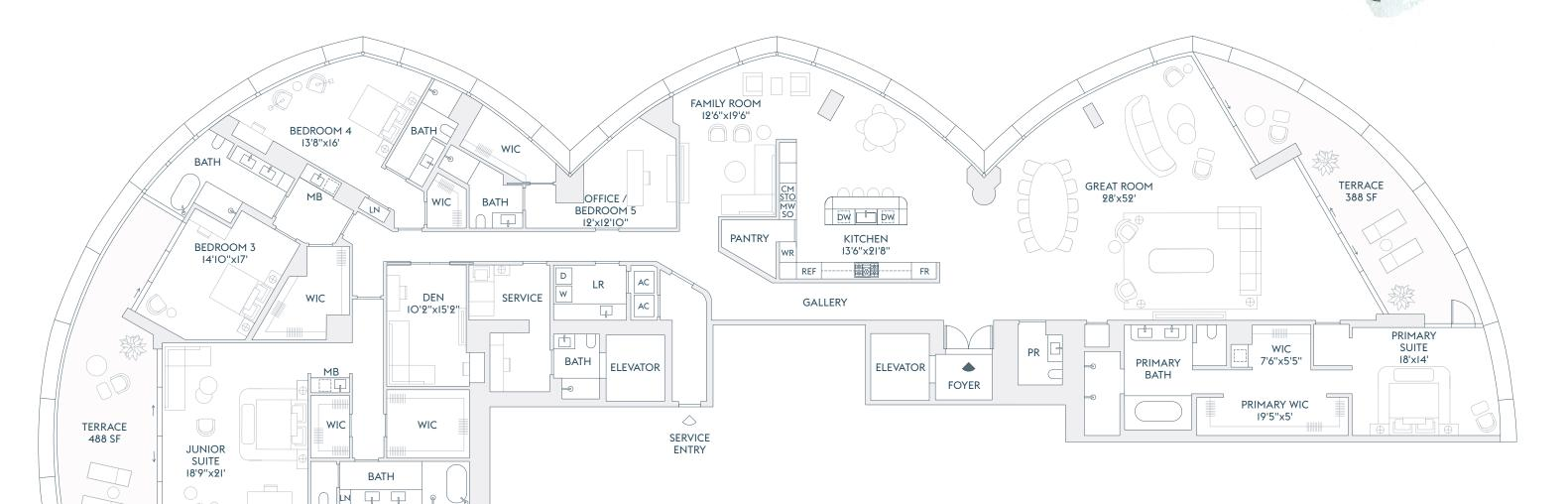
FAMILY ROOM

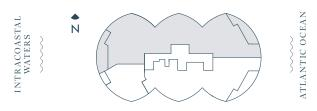
DEN SERVICE INTERIOR 6,655 SF | 618 SQM TOTAL7,531 SF | 700 SQM

EXTERIOR

876 SF | 81 SQM

BAL HARBOUR





BAL HARBOUR

RESIDENCE

FLOORS

B 18-21

4 BEDROOMS 6 BATHROOMS POWDER ROOM

FAMILY ROOM

DEN SERVICE INTERIOR 5,810 SF | 540 SQM TOTAL6,295 SF | 585 SQM

EXTERIOR

OFFICE / BEDROOM 485 SF | 45 SQM

SERVICE ENTRY \bigcirc PRIMARY WIC 19'5"x5' **FOYER** PRIMARY ELEVATOR BATH WIC **PRIMARY** BATH **SERVICE** 7'6"x5'5" SUITE BATH WIC 18'x14' LR DEN BEDROOM 4 TERRACE II'IO"x6'II" FR REF 12'8"x14' 97 SF KITCHEN BATH PANTRY 13'6"x21'8" OFFICE / BEDROOM 5 MW SO CM STO WIC BEDROOM 3 **BATH** \12'x12'1O" **GREAT ROOM** TERRACE 388 SF 28'x52' BATH JUNIOR SUITE 13'8"x16' FAMILY ROOM 12'6"x19'6"







OCEAN PENTHOUSE

FLOORS

A

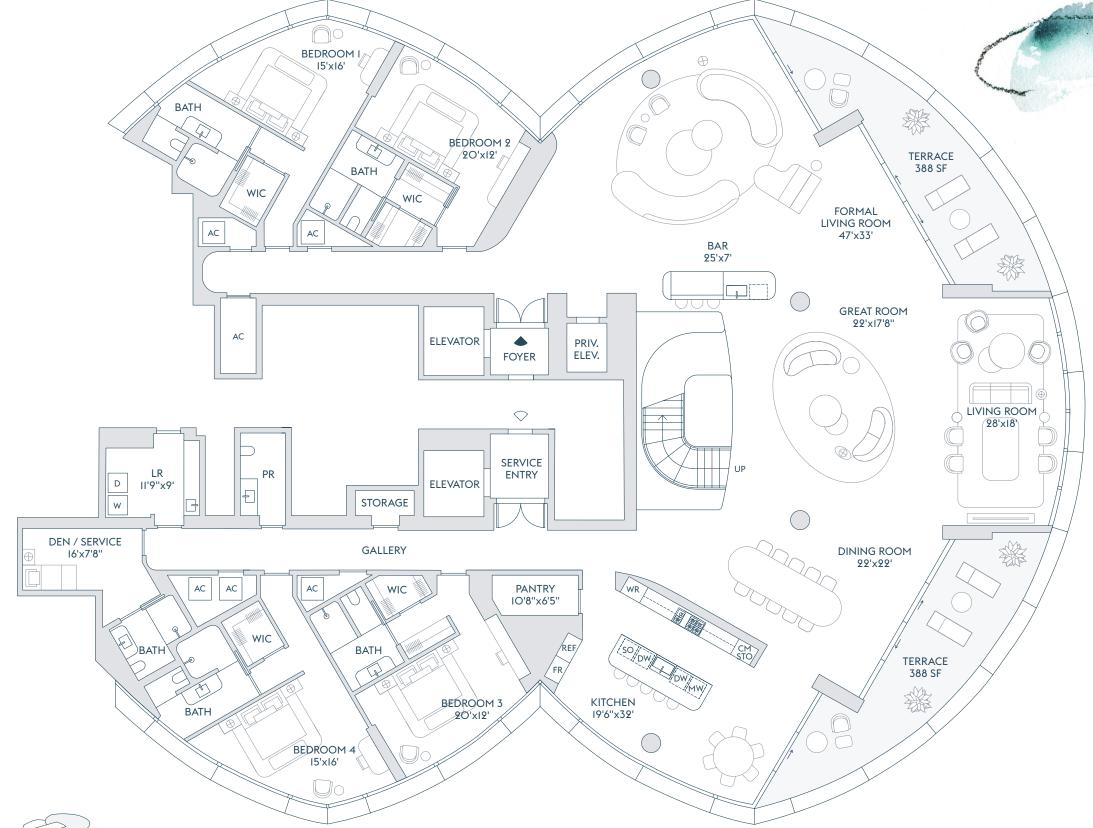
23, 24, 25

5 BEDROOMS
7 BATHROOMS
3 POWDER ROOMS
DEN / SERVICE
MEDIA ROOM
GAME ROOM
LIBRARY / LOUNGE
FITNESS STUDIO
OUTDOOR KITCHEN
POOL
PRIVATE ELEVATOR

INTERIOR 12,603 SF | 1,171 SQM

EXTERIOR 4,918 SF | 457 SQM

TOTAL 17,521 SF | 1,628 SQM



N CLICATION OF THE PARTY OF THE







OCEAN PENTHOUSE

FLOORS

A

23, 24, 25

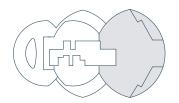
5 BEDROOMS
7 BATHROOMS
3 POWDER ROOMS
DEN / SERVICE
MEDIA ROOM
GAME ROOM
LIBRARY / LOUNGE
FITNESS STUDIO
OUTDOOR KITCHEN
POOL
PRIVATE ELEVATOR

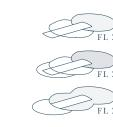
INTERIOR 12,603 SF | 1,171 SQM

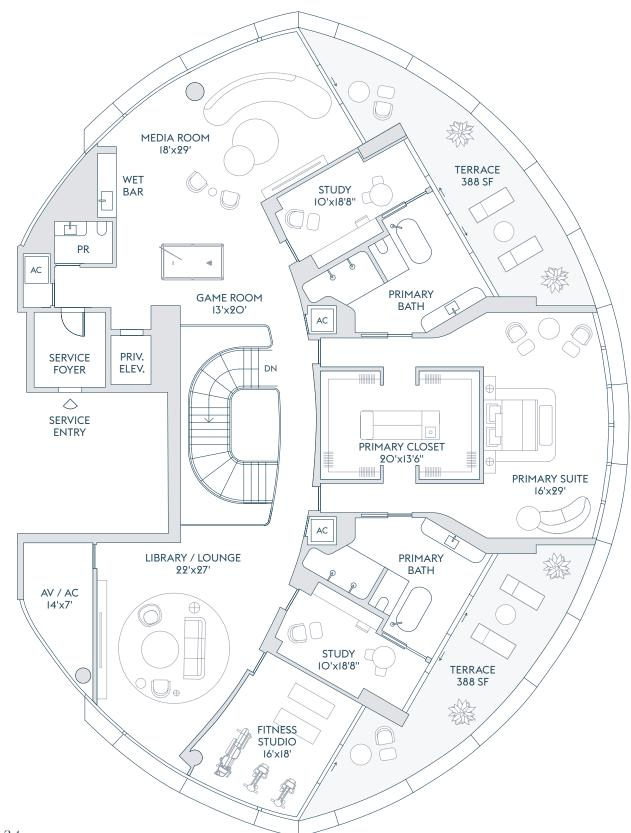
EXTERIOR 4,918 SF | 457 SQM

TOTAL 17,521 SF | 1,628 SQM









FLOOR 24



OCEAN PENTHOUSE

FLOORS

A

23, 24, 25

5 BEDROOMS
7 BATHROOMS
3 POWDER ROOMS
DEN / SERVICE
MEDIA ROOM
GAME ROOM
LIBRARY / LOUNGE
FITNESS STUDIO
OUTDOOR KITCHEN
POOL
PRIVATE ELEVATOR

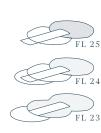
INTERIOR 12,603 SF | 1,171 SQM

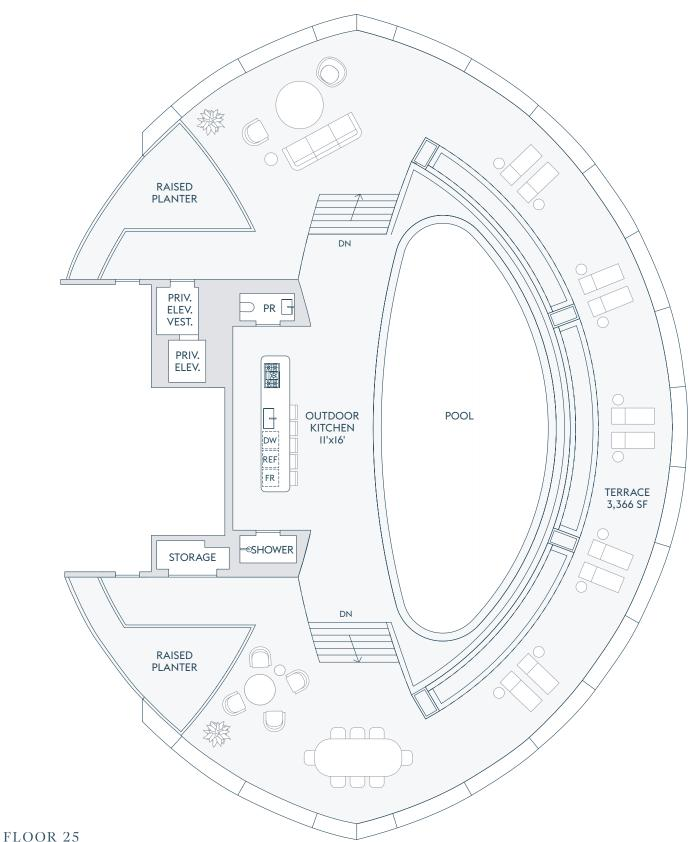
EXTERIOR 4,918 SF | 457 SQM

TOTAL 17,521 SF | 1,628 SQM











BAY PENTHOUSE

FLOORS

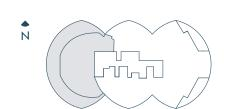
C 22, 23, 24

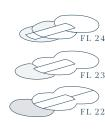
5 BEDROOMS
9 BATHROOMS
POWDER ROOM
2 DEN / SERVICE
FAMILY ROOM
FITNESS STUDIO
SKY ROOM
OUTDOOR KITCHEN
POOL
PRIVATE ELEVATOR

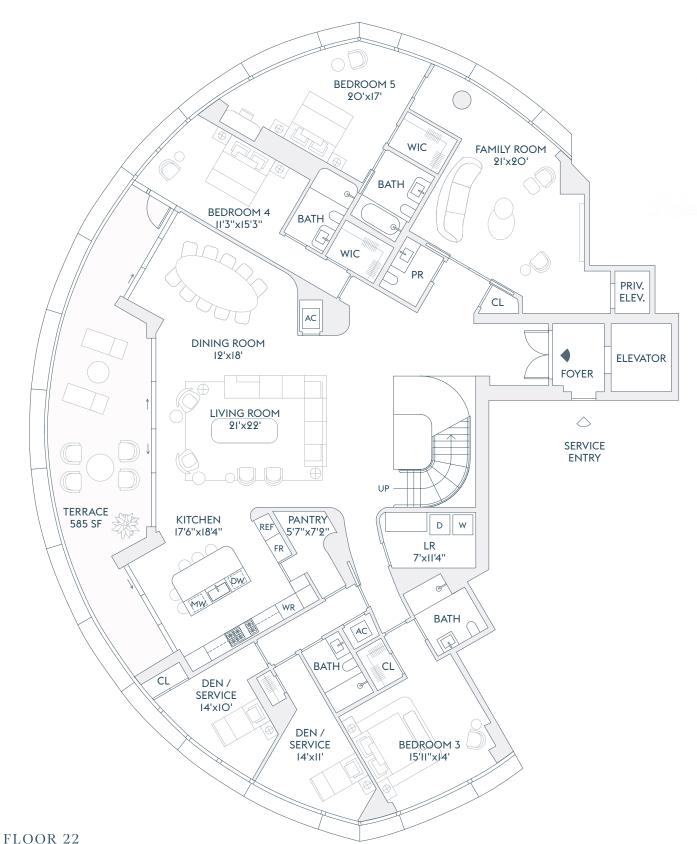
INTERIOR 8,677 SF | 806 SQM

EXTERIOR 4,928 SF | 458 SQM

TOTAL 13,605 SF | 1,264 SQM







BAL HARBOUR

BAY PENTHOUSE

FLOORS

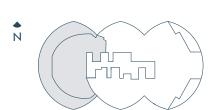
C 22, 23, 24

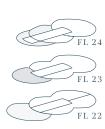
5 BEDROOMS
9 BATHROOMS
POWDER ROOM
2 DEN / SERVICE
FAMILY ROOM
FITNESS STUDIO
SKY ROOM
OUTDOOR KITCHEN
POOL
PRIVATE ELEVATOR

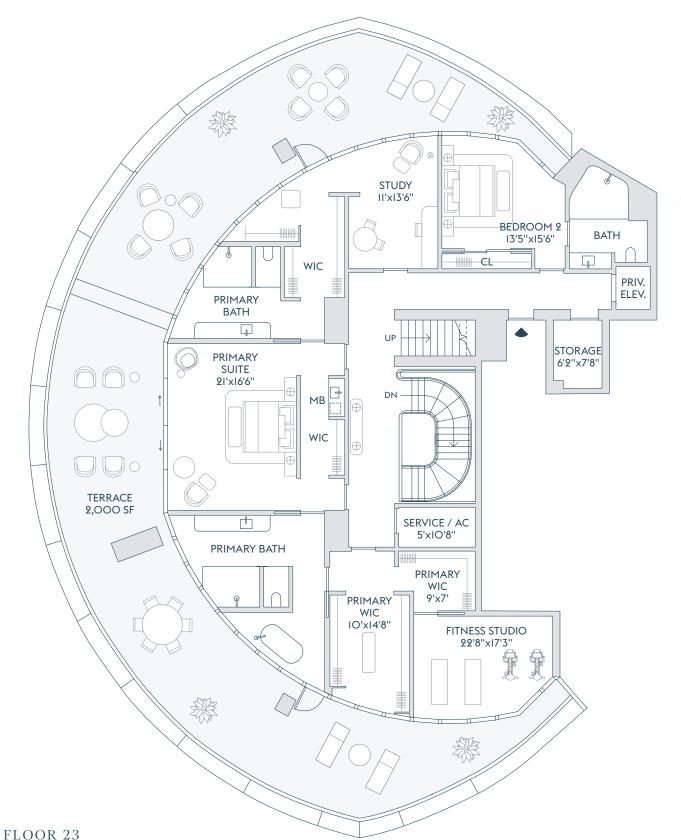
INTERIOR 8,677 SF | 806 SQM

EXTERIOR 4,928 SF | 458 SQM

TOTAL 13,605 SF | 1,264 SQM







BAL HARBOUR

BAY PENTHOUSE

FLOORS

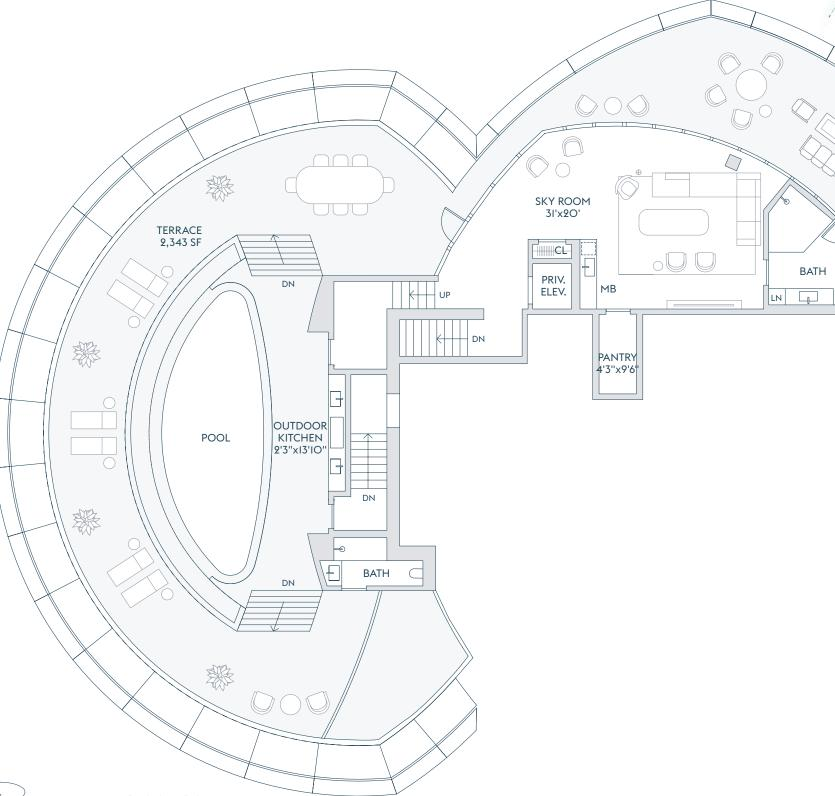
C 22,23,24

5 BEDROOMS
9 BATHROOMS
POWDER ROOM
2 DEN / SERVICE
FAMILY ROOM
FITNESS STUDIO
SKY ROOM
OUTDOOR KITCHEN
POOL
PRIVATE ELEVATOR

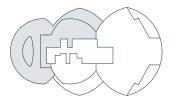
INTERIOR 8,677 SF | 806 SQM

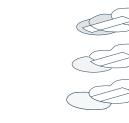
EXTERIOR 4,928 SF | 458 SQM

TOTAL 13,605 SF | 1,264 SQM









FLOOR 24



LOWER PENTHOUSE

FLOORS

A

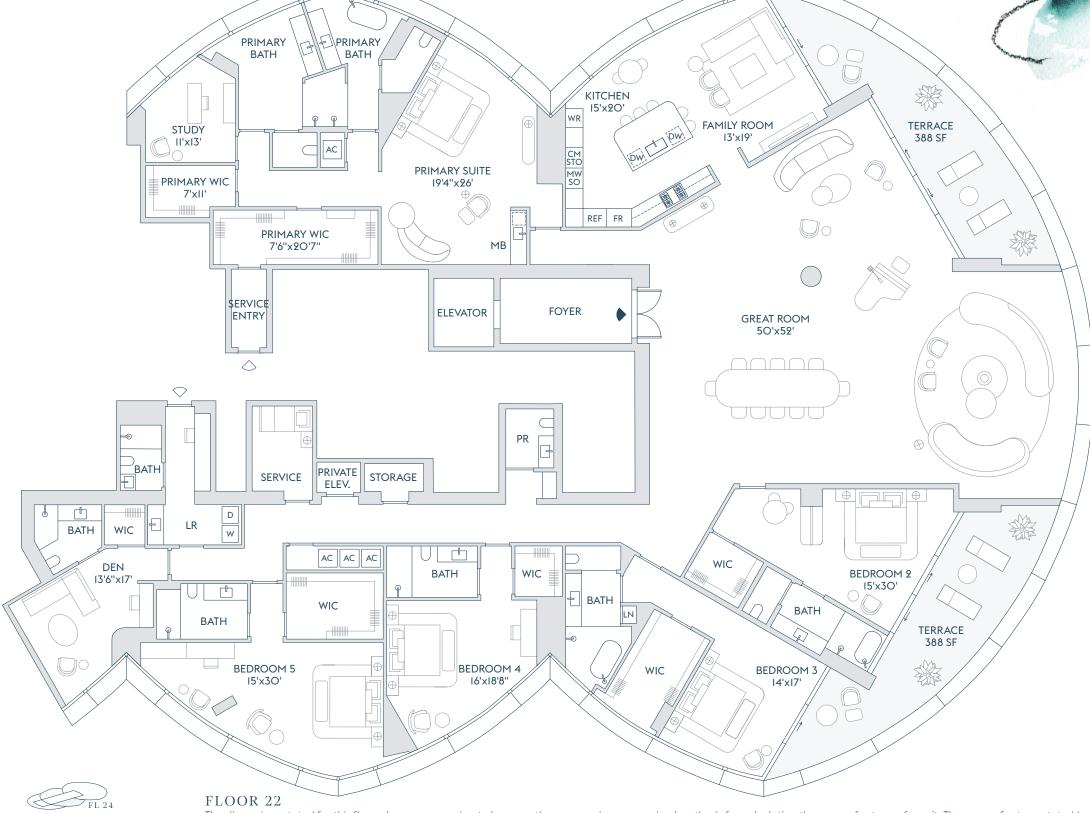
22,24

6 BEDROOMS
9 BATHROOMS
2 POWDER ROOMS
DEN
SERVICE
FAMILY ROOM
SKY ROOM
WINE ROOM
OUTDOOR KITCHEN
SPA POOL
PRIVATE ELEVATOR

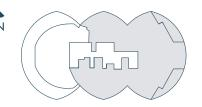
INTERIOR 9,464 SF | 879 SQM

EXTERIOR 1,346 SF | 125 SQM

TOTAL 10,810 SF | 1,004 SQM











LOWER PENTHOUSE

FLOORS

A

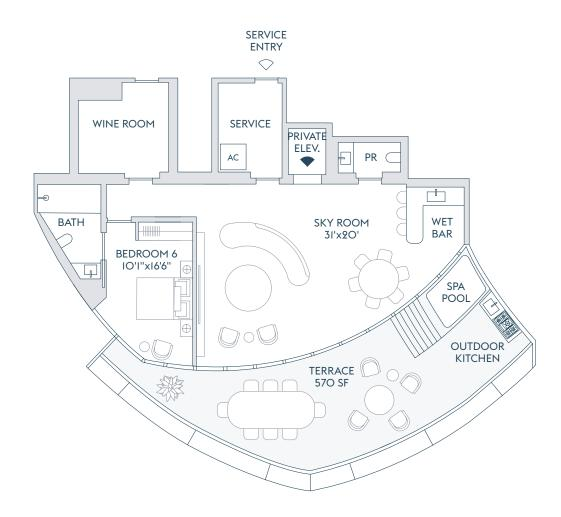
22,24

6 BEDROOMS
9 BATHROOMS
2 POWDER ROOMS
DEN
SERVICE
FAMILY ROOM
SKY ROOM
WINE ROOM
OUTDOOR KITCHEN
SPA POOL
PRIVATE ELEVATOR

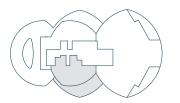
INTERIOR 9,464 SF | 879 SQM

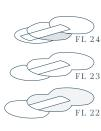
EXTERIOR 1,346 SF | 125 SQM

TOTAL 10,810 SF | 1,004 SQM









FLOOR 24