PENTHOUSE
PENTHOUSE 01
LEVEL 56

BATHROOM 6

POOL

4 BEDROOMS 6 BATHROOMS 2 POWDER + FAMILY +STAFF+ GYM

BEDROOM 4

STAFF

BUTLER KITCHEN

POWDER 1

BATHROOM 3

LAUNDRY

GALLERY 71'-10"x6'-0"

POOL

GYM

FAMILY LOUNGE

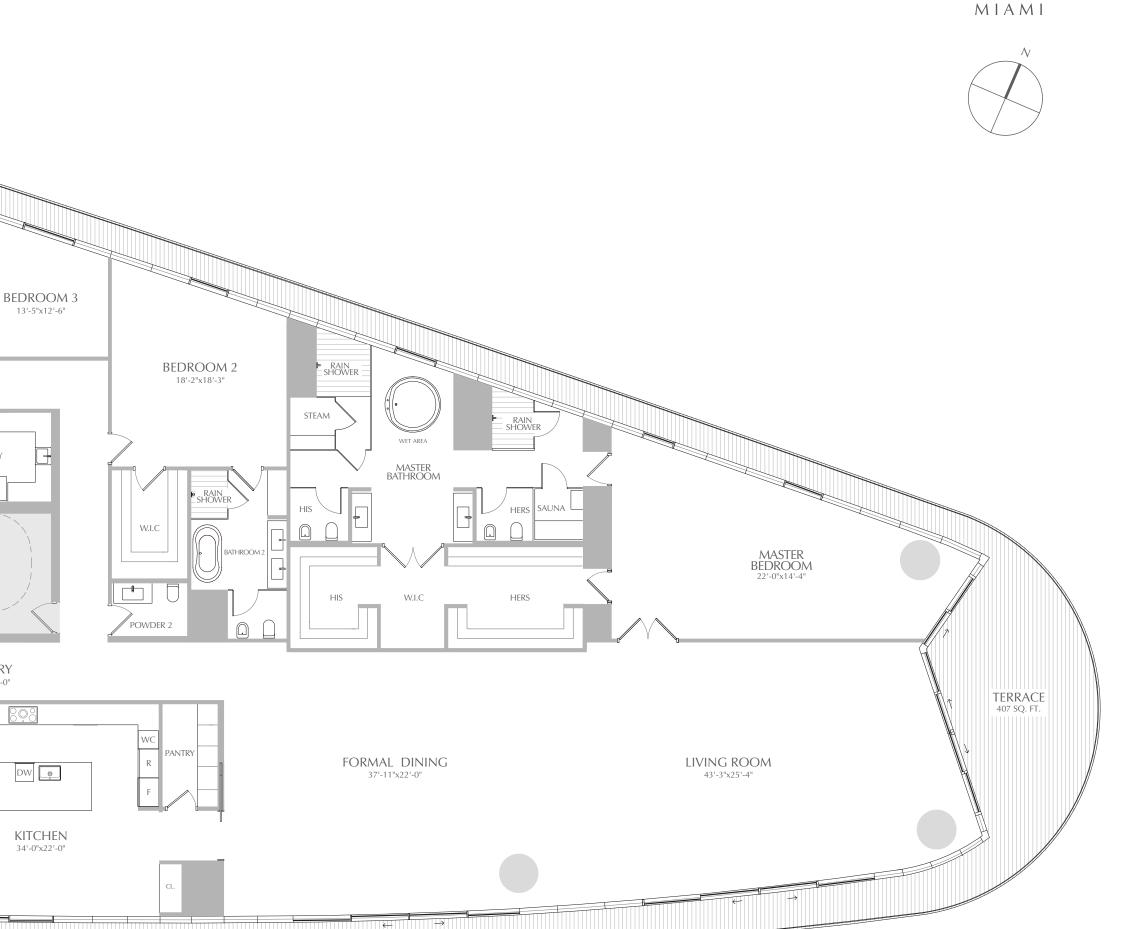
SERVICE ENTRANCE

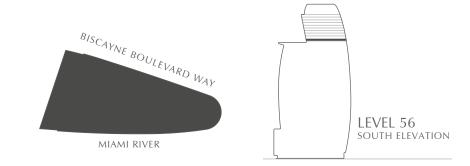
TERRACE 1355 SQ. FT. PRIVATE LOBBY INTERIOR: 10,190 SQ. FT. 947 SQ. M. EXTERIOR: 2,823 SQ. FT. 262 SQ. M. TOTAL: 13,013 SQ. FT. 1,209 SQ. M.



RESIDENCES

300 BISCAYNE BOULEVARD WAY









PENTHOUSE PENTHOUSE 02 LEVEL 57

POOL

4 BEDROOMS 5 BATHROOMS 3 POWDER + STAFF + FAMILY POOL + GYM

> GYM 36'-2"x13'-4"

FOYER

GALLERY 83'-10"x6'-0"

FAMILY LOUNGE 32'-5"x20'-6"

FIRE LOBBY

TERRACE

PRIVATE Lobby

GYM BAR

BEDROOM 4

STAFF 11'-7"x11'-8"

STORAGE

BATHROOM 3

BEDROOM 3

DW

KITCHEN

LAUNDRY

INTERIOR: 9,958 SQ. FT. 925 SQ. M. 3,077 SQ. FT. 286 SQ. M. **EXTERIOR:** TOTAL: 13,035 SQ. FT. 1,211 SQ. M.

BEDROOM 2

VC BUTLER'S

RAIN SHOWER

FORMAL DINING

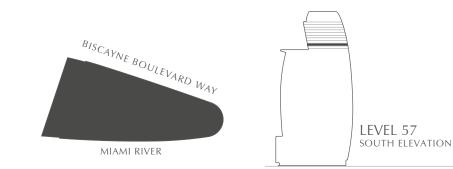


RESIDENCES

300 BISCAYNE BOULEVARD WAY MIAMI



TERRACE

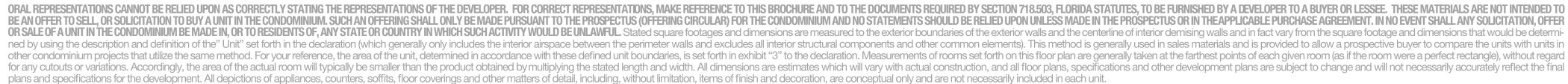


NIGHT BAR

LIVING ROOM







PENTHOUSE
PENTHOUSE 03
LEVEL 58

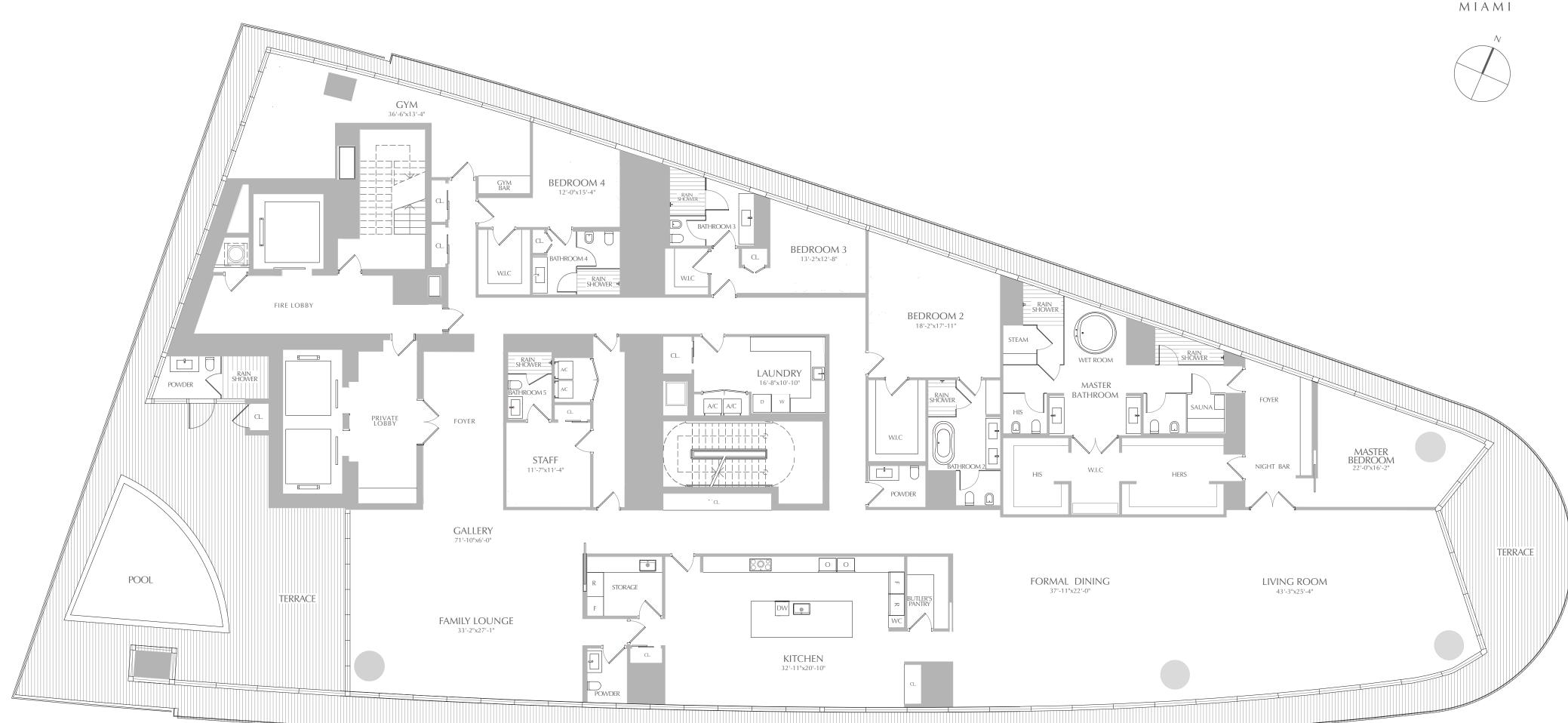
4 BEDROOMS 5 BATHROOMS 3 POWDER + STAFF + FAMILY POOL+GYM

INTERIOR: 9,681 SQ. FT. 900 SQ. M. EXTERIOR: 3,231 SQ. FT. 300 SQ. M. TOTAL: 12,912 SQ. FT. 1,200 SQ. M.

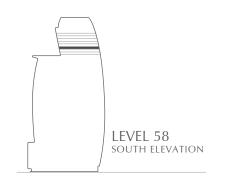


RESIDENCES

300 BISCAYNE BOULEVARD WAY











ORAL REPRESENTATIONS CANNOT BE RELIED UPON AS CORRECTLY STATING THE REPRESENTATIONS, MAKE REFERENCE TO THIS BROCHURE AND TO THE DOCUMENTS REQUIRED BY SECTION 718.503, FLORIDA STATUTES, TO BE FURNISHED BY A DEVELOPER TO A BUYER OR LESSEE. THESE MATERIALS ARE NOT INTENDED TO BE AN OFFER TO SELL, OR SOLICITATION TO BUY A UNIT IN THE CONDOMINIUM. SUCH AN OFFERING SHALL ONLY BE MADE IN THE PROSPECTUS (OFFERING CIRCULAR) FOR THE CONDOMINIUM AND NO STATEMENTS SHOULD BE RELIED UPON UNLESS MADE IN THE PROSPECTUS OR IN THEAPPLICABLE PURCHASE AGREEMENT. IN NO EVENT SHALL ANY SOLICITATION, OFFER OR SALE OF A UNIT IN THE CONDOMINIUM BE MADE IN, OR TO RESIDENTS OF, ANY STATE OR COUNTRY IN WHICH SUCH ACTIVITY WOULD BE UNLAWFUL. Stated square footages and dimensions are measured to the exterior boundaries of the exterior walls and the centerline of interior demissing walls and in fact vary from the square footage and dimensions that would be determined by using the description and definition of the" Unit" set forth in the declaration (which generally only includes the interior airspace between the perimeter walls and excluded the interior structural components and excluders and is generally used in sales materials and is provided to allow a prospective buyer to compare the units with units in other condominium projects that utilize the same method. For your reference, the area of the unit, determined in accordance with these defined unit poundaries, is set forth on this floor plan are generally taken at the farthest points of each given room (see friend will not necessarily accurately reflect the final plans and specifications for the development. All depictions of appliances, counters, soffits, floor coverings and other matters of detail, including, without limitation, items of finish and decoration, are conceptual only and are not necessarily included in each unit.

PENTHOUSE PENTHOUSE 04 LEVEL 59

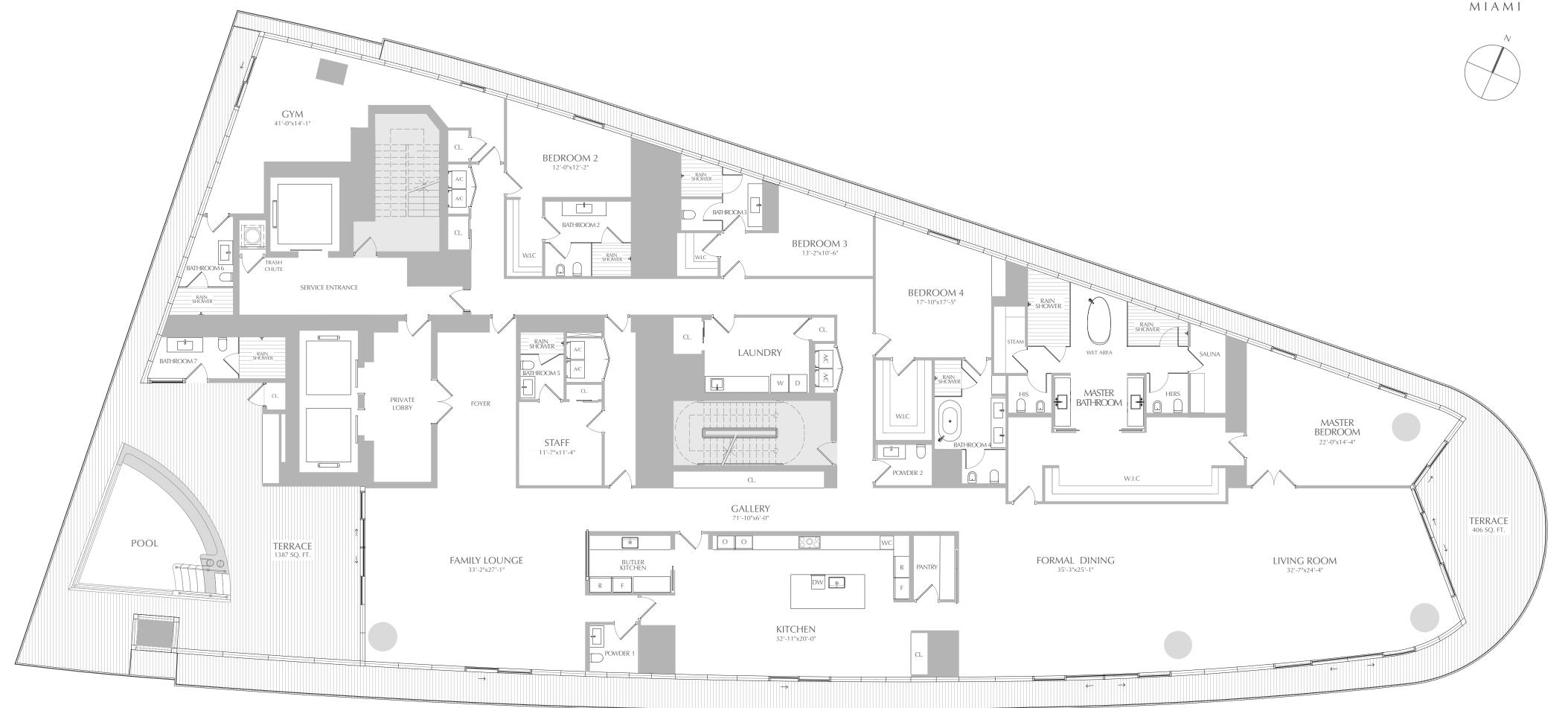
4 BEDROOMS 7 BATHROOMS 2 POWDER + FAMILY + STAFF + GYM POOL

INTERIOR: 9,573 SQ. FT. 889 SQ. M. **EXTERIOR:** 3,270 SQ. FT. 304 SQ. M. 12,843 SQ. FT. 1,193 SQ. M. TOTAL:



RESIDENCES

300 BISCAYNE BOULEVARD WAY











ORAL REPRESENTATIONS CANNOT BE RELIED UPON AS CORRECTLY STATING THE REPRESENTATIONS OF THE DEVELOPER. FOR CORRECT REPRESENTATIONS, MAKE REFERENCE TO THIS BROCHURE AND TO THE DOCUMENTS REQUIRED BY SECTION 718.503, FLORIDA STATUTES, TO BE FURNISHED BY A DEVELOPER TO A BUYER OR LESSEE. THESE MATERIALS ARE NOT INTENDED TO BE AN OFFER TO SELL, OR SOLICITATION TO BUY A UNIT IN THE CONDOMINIUM. SUCH AN OFFERING SHALL ONLY BE MADE PURSUANT TO THE PROSPECTUS OR IN THEAPPLICABLE PURCHASE AGREEMENT. IN NO EVENT SHALL ANY SOLICITATION, OFFER OR SALE OF A UNIT IN THE CONDOMINIUM BE MADE IN, OR TO RESIDENTS OF, ANY STATE OR COUNTRY IN WHICH SUCH ACTIVITY WOULD BE UNLAWFUL. Stated square footage and dimensions are measured to the exterior walls and the centerline of interior demising walls and in fact vary from the square footage and dimensions that would be determined. ned by using the description and definition of the" Unit" set forth in the declaration (which generally only includes the interior airspace between the perimeter walls and excludes all interior structural components and other common elements). This method is generally used in sales materials and is provided to allow a prospective buyer to compare the units with units in other condominium projects that utilize the same method. For your reference, the area of the unit, determined in accordance with these defined unit boundaries, is set forth in exhibit "3" to the declaration. Measurements of rooms set forth on this floor plan are generally taken at the farthest points of each given room (as if the room were a perfect rectangle), without regard for any cutouts or variations. Accordingly, the area of the actual room will typically be smaller than the product obtained by multiplying the stated length and width. All dimensions are estimates which will not necessarily accurately reflect the final plans and specifications for the development. All depictions of appliances, counters, soffits, floor coverings and other matters of detail, including, without limitation, items of finish and decoration, are conceptual only and are not necessarily included in each unit.

PENTHOUSE
PENTHOUSE 05
LEVEL 60

4 BEDROOMS
6 BATHROOMS
1 POWDER + FAMILY + STAFF + GYM
POOL

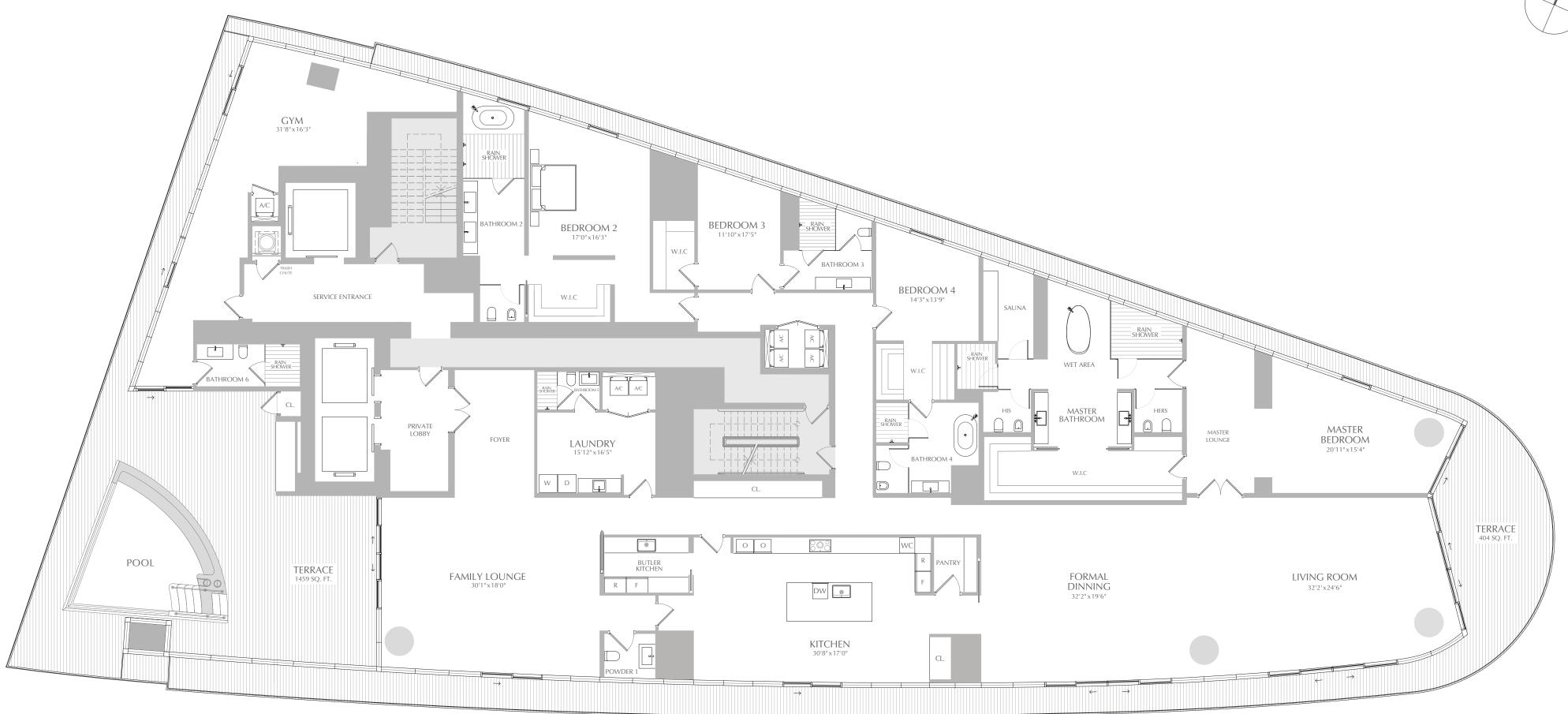
INTERIOR: 9,063 SQ. FT. 842 SQ. M. EXTERIOR: 3,324 SQ. FT. 309 SQ. M. TOTAL: 12,387 SQ. FT. 1,151 SQ. M.



RESIDENCES

300 BISCAYNE BOULEVARD WAY M I A M I











0' 2' 4' 6' 8' 10'

ORAL REPRESENTATIONS CANNOT BE RELIED UPON AS CORRECTLY STATING THE REPRESENTATIONS, MAKE REFERENCE TO THIS BROCHURE AND TO THE DOCUMENTS REQUIRED BY SECTION 718.503, FLORIDA STATUTES, TO BE FURNISHED BY A DEVELOPER TO A BUYER OR LESSE. THESE MATERIALS ARE NOT INTENDED TO BE AN OFFER TO SELL, OR SOLICITATION TO BUY A UNIT IN THE CONDOMINIUM. SUCH AN OFFERING CIRCULAR) FOR THE CONDOMINIUM AND NO STATEMENTS SHOULD BE RELIED UPON UNLESS MADE IN THE PROSPECTUS OR IN THEAPPLICABLE PURCHASE AGREEMENT. IN NO EVENT SHALL ANY SOLICITATION, OFFER OR SALE OF A UNIT IN THE CONDOMINIUM BE MADE IN, OR TO RESIDENTS OF, ANY STATE OR COUNTRY IN WHICH SUCH ACTIVITY WOULD BE UNLAWFUL. Stated square footages and dimensions are measured to the exterior walls and the centerline of interior demising walls and in fact vary from the square footage and dimensions that would be determined by using the description and definition of the" Unit" set forth in the declaration (which generally used in sales matherials and is provided to allow a prospective buyer to compare the units with units in other condominium projects that utilize the same method. For your reference, the area of the unit, determined in accordance with these defined unit boundaries of the declarations. Accordingly, the area of the actual room will typically be smaller than the product obtained by multiplying the stated length and will not necessarily accurately reflect the final plans and specifications for the development. All depictions of appliances, counters, soffits, floor coverings and other matters of detail, including, without limitation, items of finish and decoration are not necessarily included in each unit.

PENTHOUSE
PENTHOUSE 06
LEVEL 61

GYM 31'-8"x16'-3"

TERRACE

POOL

SERVICE ENTRANCE

PRIVATE Lobby

4 BEDROOMS
6 BATHROOMS
2 POWDER +FAMILY +STAFF + GYM
POOL

BEDROOM 2

STAFF 11'-7"x7'-0

LAUNDRY

FAMILY LOUNGE

BUTLER KITCHEN

POWDER 1

INTERIOR: 9,127 SQ. FT. 848 SQ. M. EXTERIOR: 3,399 SQ. FT. 316 SQ. M. TOTAL: 12,526 SQ. FT. 1,164 SQ. M.

BEDROOM 4

POWDER 2

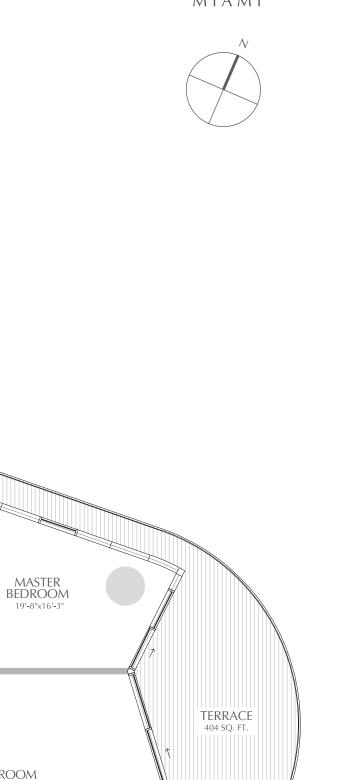
MASTER BATHROOM

FORMAL DINING



RESIDENCES

300 BISCAYNE BOULEVARD WAY M I A M I





LIVING ROOM 33'-2"x23'-9"







BEDROOM 3

GALLERY 66'-2"x6'-0"

DW .

KITCHEN 33'-9"x19'-0"

PENTHOUSE PENTHOUSE 07 LEVEL 62

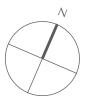
4 BEDROOMS 6 BATHROOMS 2 POWDER + FAMILY + STAFF + GYM + SPA POOL

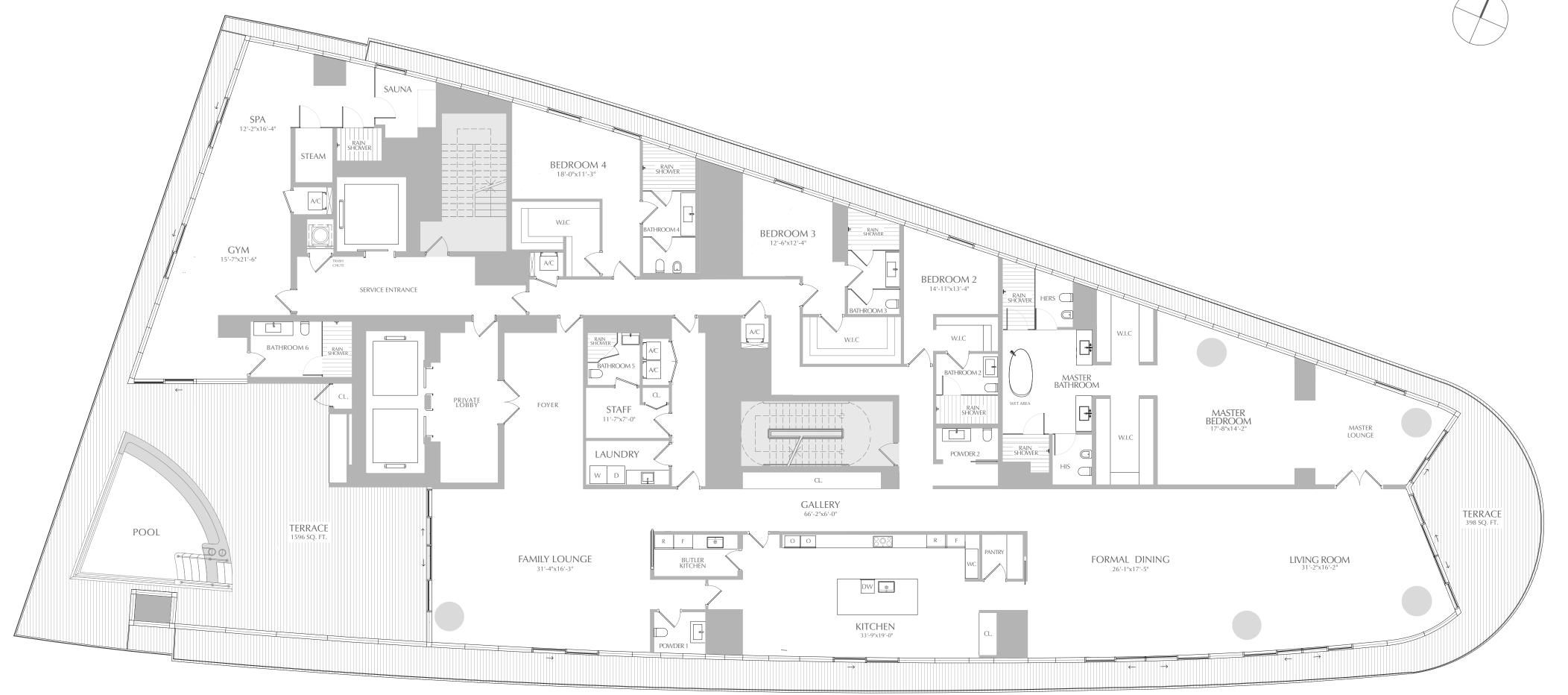
INTERIOR: 8,871 SQ. FT. 824 SQ. M. 3,468 SQ. FT. 322 SQ. M. **EXTERIOR:** 12,339 SQ. FT. 1,146 SQ. M. TOTAL:



RESIDENCES

300 BISCAYNE BOULEVARD WAY MIAMI













ORAL REPRESENTATIONS CANNOT BE RELIED UPON AS CORRECTLY STATING THE REPRESENTATIONS OF THE DEVELOPER. FOR CORRECT REPRESENTATIONS, MAKE REFERENCE TO THIS BROCHURE AND TO THE DOCUMENTS REQUIRED BY SECTION 718.503, FLORIDA STATUTES, TO BE FURNISHED BY A DEVELOPER TO A BUYER OR LESSEE. THESE MATERIALS ARE NOT INTENDED TO BE AN OFFER TO SELL, OR SOLICITATION TO BUY A UNIT IN THE CONDOMINIUM. SUCH AN OFFERING SHALL ONLY BE MADE PURSUANT TO THE PROSPECTUS OR IN THEAPPLICABLE PURCHASE AGREEMENT. IN NO EVENT SHALL ANY SOLICITATION, OFFER OR SALE OF A UNIT IN THE CONDOMINIUM BE MADE IN, OR TO RESIDENTS OF, ANY STATE OR COUNTRY IN WHICH SUCH ACTIVITY WOULD BE UNLAWFUL. Stated square footages and dimensions are measured to the exterior boundaries of the exterior walls and the centerline of interior demising walls and in fact vary from the square footages and dimensions that would be determined. ned by using the description and definition of the" Unit" set forth in the declaration (which generally only includes the interior airspace between the perimeter walls and excludes all interior structural components and other common elements). This method is generally used in sales materials and is provided to allow a prospective buyer to compare the units with units in other condominium projects that utilize the same method. For your reference, the area of the unit, determined in accordance with these defined unit boundaries, is set forth in exhibit "3" to the declaration. Measurements of rooms set forth on this floor plan are generally taken at the farthest points of each given room (as if the room were a perfect rectangle), without regard for any cutouts or variations. Accordingly, the area of the actual room will typically be smaller than the product obtained by multiplying the stated length and width. All dimensions are estimates which will not necessarily accurately reflect the final plans and specifications for the development. All depictions of appliances, counters, soffits, floor coverings and other matters of detail, including, without limitation, items of finish and decoration, are conceptual only and are not necessarily included in each unit.

PENTHOUSE PENTHOUSE 08 LEVEL 63 - 64 - 65

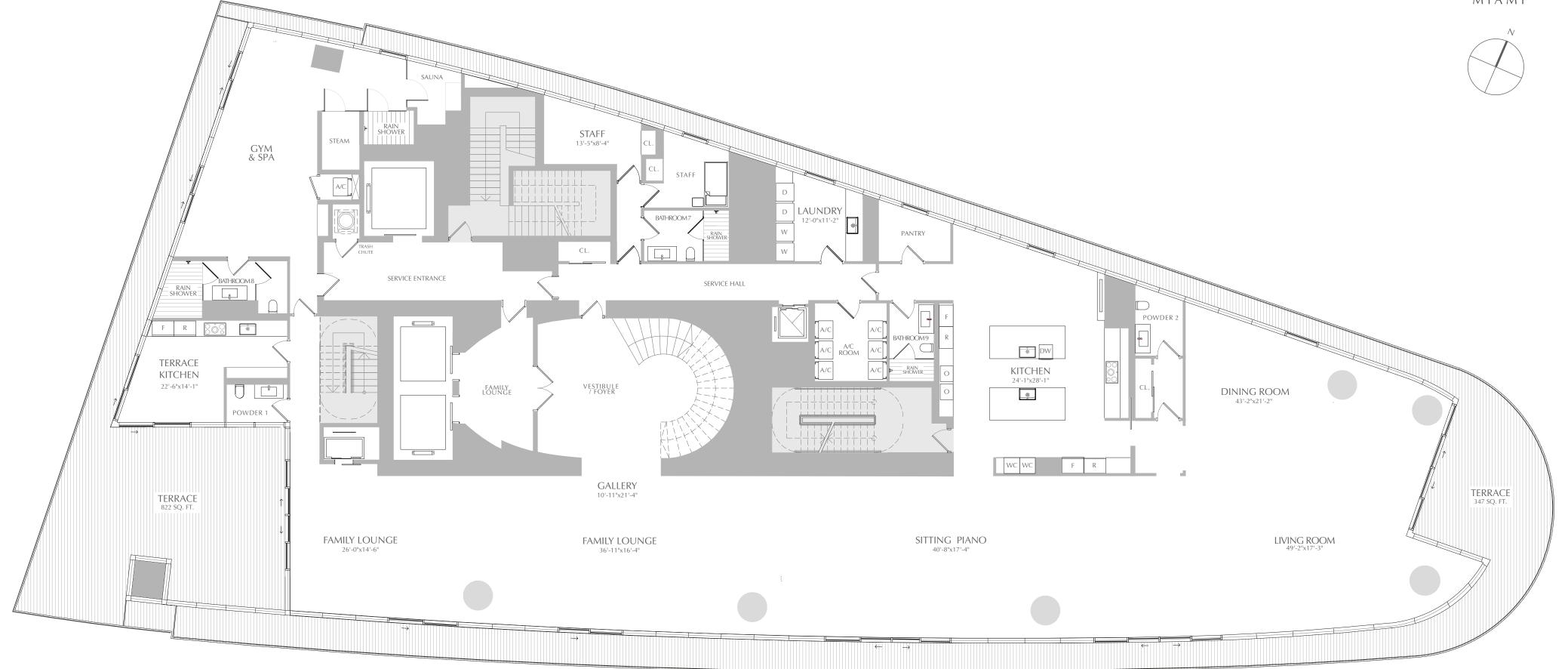
7 BEDROOMS 10 BATHROOMS + 4 POWDER + STAFF FAMILY + GYM + SPAPOOL

INTERIOR: 19,868 SQ. FT. 1,846 SQ. M. **EXTERIOR:** 7,323 SQ. FT. 680 SQ. M. TOTAL: 27,191 SQ. FT. 2,526 SQ. M.



RESIDENCES

300 BISCAYNE BOULEVARD WAY MIAMI











ORAL REPRESENTATIONS CANNOT BE RELIED UPON AS CORRECTLY STATING THE REPRESENTATIONS OF THE DEVELOPER. FOR CORRECT REPRESENTATIONS, MAKE REFERENCE TO THIS BROCHURE AND TO THE DOCUMENTS REQUIRED BY SECTION 718.503, FLORIDA STATUTES, TO BE FURNISHED BY A DEVELOPER TO A BUYER OR LESSEE. THESE MATERIALS ARE NOT INTENDED TO BE AN OFFER TO SELL, OR SOLICITATION TO BUY A UNIT IN THE CONDOMINIUM. SUCH AN OFFERING SHALL ONLY BE MADE PURSUANT TO THE PROSPECTUS OR IN THEAPPLICABLE PURCHASE AGREEMENT. IN NO EVENT SHALL ANY SOLICITATION, OFFER OR SALE OF A UNIT IN THE CONDOMINIUM BE MADE IN, OR TO RESIDENTS OF, ANY STATE OR COUNTRY IN WHICH SUCH ACTIVITY WOULD BE UNLAWFUL. Stated square footages and dimensions are measured to the exterior boundaries of the exterior walls and the centerline of interior demising walls and in fact vary from the square footages and dimensions that would be determined. ned by using the description and definition of the" Unit" set forth in the declaration (which generally only includes the interior airspace between the perimeter walls and excludes all interior structural components and other common elements). This method is generally used in sales materials and is provided to allow a prospective buyer to compare the units with units in other condominium projects that utilize the same method. For your reference, the area of the unit, determined in accordance with these defined unit boundaries, is set forth in exhibit "3" to the declaration. Measurements of rooms set forth on this floor plan are generally taken at the farthest points of each given room (as if the room were a perfect rectangle), without regard for any cutouts or variations. Accordingly, the area of the actual room will typically be smaller than the product obtained by multiplying the stated length and width. All dimensions are estimates which will not necessarily accurately reflect the final plans and specifications for the development. All depictions of appliances, counters, soffits, floor coverings and other matters of detail, including, without limitation, items of finish and decoration, are conceptual only and are not necessarily included in each unit.

PENTHOUSE
PENTHOUSE 08
LEVEL 63 - 64 - 65

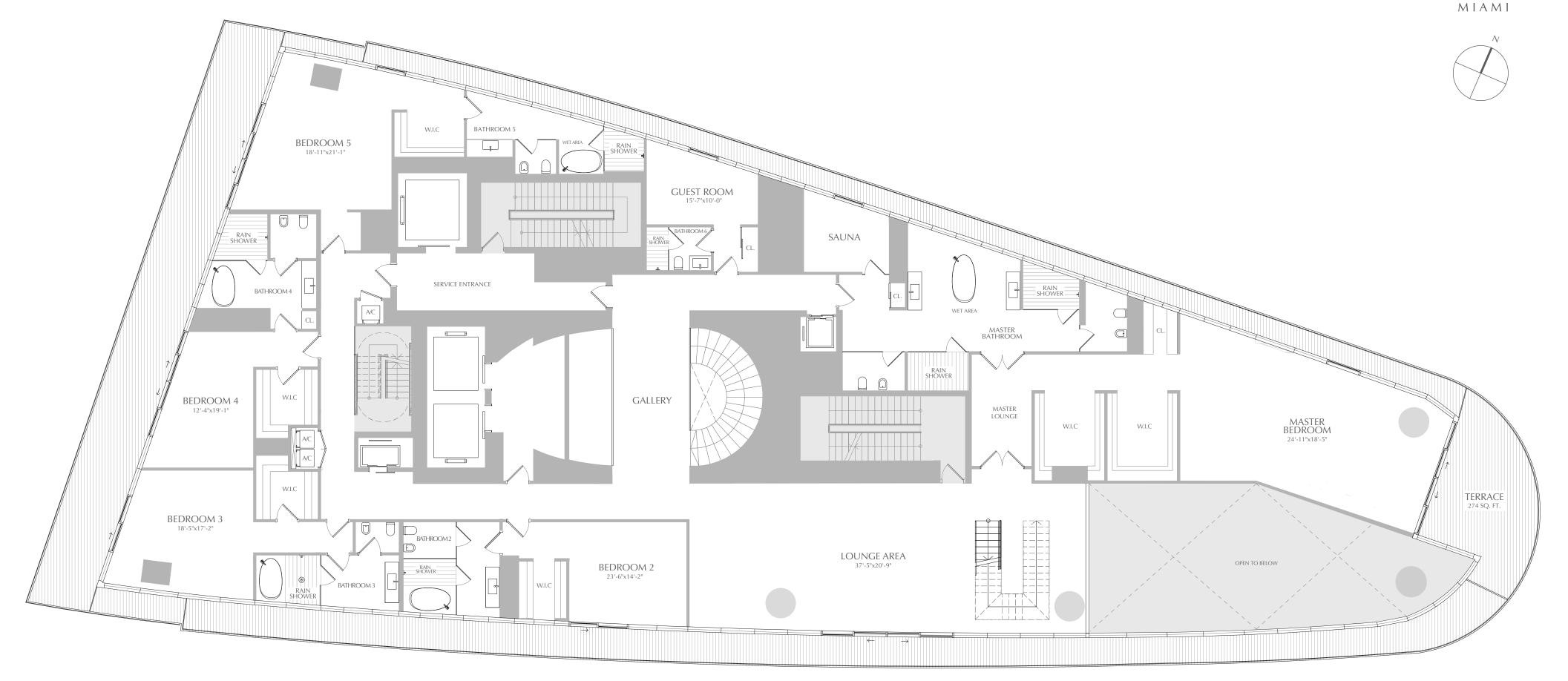
7 BEDROOMS 10 BATHROOMS + 4 POWDER + STAFF FAMILY + GYM + SPA POOL

INTERIOR: 19,868 SQ. FT. 1,846 SQ. M. EXTERIOR: 7,323 SQ. FT. 680 SQ. M. TOTAL: 27,191 SQ. FT. 2,526 SQ. M.

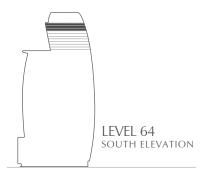


RESIDENCES

300 BISCAYNE BOULEVARD WAY











ORAL REPRESENTATIONS CANNOT BE RELIED UPON AS CORRECTLY STATING THE REPRESENTATIONS, MAKE REFERENCE TO THIS BROCHURE AND TO THE DOCUMENTS REQUIRED BY SECTION 718.503, FLORIDA STATUTES, TO BE FURNISHED BY A DEVELOPER TO A BUYER OR LESSEE. THESE MATERIALS ARE NOT INTENDED TO BE AN OFFER TO SELL, OR SOLICITATION TO BUY A UNIT IN THE CONDOMINIUM. SUCH AN OFFERING SHALL ONLY BE MADE IN THE PROSPECTUS (OFFERING CIRCULAR) FOR THE CONDOMINIUM AND NO STATEMENTS SHOULD BE RELIED UPON UNLESS MADE IN THE PROSPECTUS OR IN THE APPLICABLE PURCHASE AGREEMENT. IN NO EVENT SHALL ANY SOLICITATION, OFFER OR SALE OF A UNIT IN THE CONDOMINIUM BE MADE IN, OR TO RESIDENTS OF, ANY STATE OR COUNTRY IN WHICH SUCH ACTIVITY WOULD BE UNLAWFUL. Stated square footages and dimensions are measured to the exterior boundaries of the exterior walls and the centerline of interior demissing walls and in fact vary from the square footage and dimensions that would be determined by using the description and definition of the? Unit? set forth in the square footage and dimensions are measured to the exterior walls and the centerline of interior demissing walls and in fact vary from the square footages and dimensions are measured to the exterior boundaries of the exterior walls and the centerline of interior demissing walls and in fact vary from the square footages and dimensions are measured to the exterior walls and the centerline of interior demissing walls and in fact vary from the square footages and dimensions are measured to the exterior walls and the centerline of interior demissing walls and in fact vary from the square footages and dimensions that would be determined by using the description and definition of the? Unit? set forth in the exterior walls and in fact vary from the exterior walls and in fact vary from the square footages and dimensions are measured to the exterior walls and the centerline of interior demission walls and in fact vary from the square footages and dimensions that would be exterior walls and the centerline of the exterio

PENTHOUSE PENTHOUSE 08 LEVEL 63 - 64 - 65

7 BEDROOMS 10 BATHROOMS + 4 POWDER + STAFF FAMILY + GYM + SPAPOOL

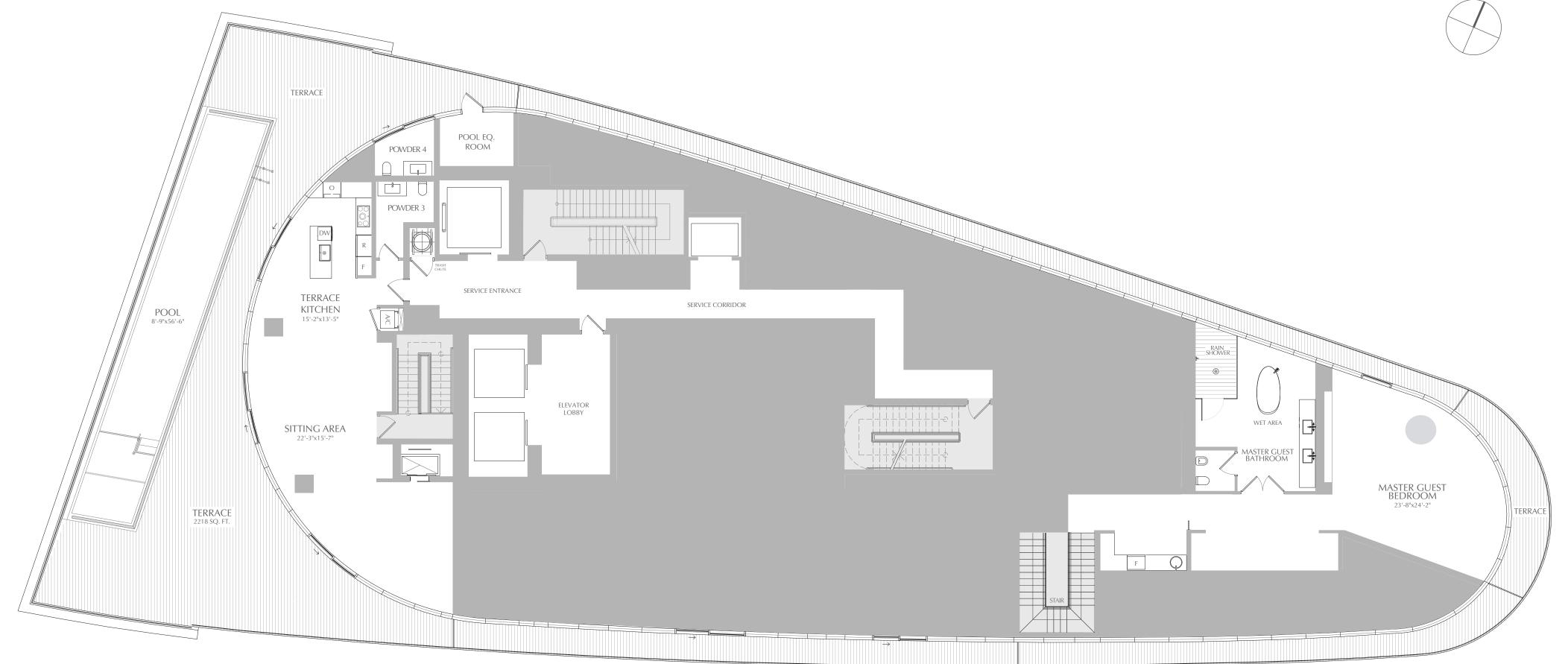
INTERIOR: 19,868 SQ. FT. 1,846 SQ. M. 7,323 SQ. FT. 680 SQ. M. **EXTERIOR:** 27,191 SQ. FT. 2,526 SQ. M. TOTAL:



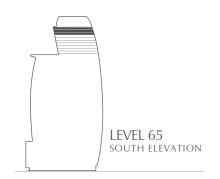
RESIDENCES

300 BISCAYNE BOULEVARD WAY MIAMI













ORAL REPRESENTATIONS CANNOT BE RELIED UPON AS CORRECTLY STATING THE REPRESENTATIONS OF THE DEVELOPER. FOR CORRECT REPRESENTATIONS, MAKE REFERENCE TO THIS BROCHURE AND TO THE DOCUMENTS REQUIRED BY SECTION 718.503, FLORIDA STATUTES, TO BE FURNISHED BY A DEVELOPER TO A BUYER OR LESSEE. THESE MATERIALS ARE NOT INTENDED TO BE AN OFFER TO SELL, OR SOLICITATION TO BUY A UNIT IN THE CONDOMINIUM. SUCH AN OFFERING SHALL ONLY BE MADE PURSUANT TO THE PROSPECTUS OR IN THEAPPLICABLE PURCHASE AGREEMENT. IN NO EVENT SHALL ANY SOLICITATION, OFFER OR SALE OF A UNIT IN THE CONDOMINIUM BE MADE IN, OR TO RESIDENTS OF, ANY STATE OR COUNTRY IN WHICH SUCH ACTIVITY WOULD BE UNLAWFUL. Stated square footages and dimensions are measured to the exterior boundaries of the exterior walls and the centerline of interior demising walls and in fact vary from the square footages and dimensions that would be determined. ned by using the description and definition of the" Unit" set forth in the declaration (which generally only includes the interior airspace between the perimeter walls and excludes all interior structural components and other common elements). This method is generally used in sales materials and is provided to allow a prospective buyer to compare the units with units in other condominium projects that utilize the same method. For your reference, the area of the unit, determined in accordance with these defined unit boundaries, is set forth in exhibit "3" to the declaration. Measurements of rooms set forth on this floor plan are generally taken at the farthest points of each given room (as if the room were a perfect rectangle), without regard for any cutouts or variations. Accordingly, the area of the actual room will typically be smaller than the product obtained by multiplying the stated length and width. All dimensions are estimates which will not necessarily accurately reflect the final plans and specifications for the development. All depictions of appliances, counters, soffits, floor coverings and other matters of detail, including, without limitation, items of finish and decoration, are conceptual only and are not necessarily included in each unit.

3 BEDROOMS 3.5 BATHROOMS LIBRARY

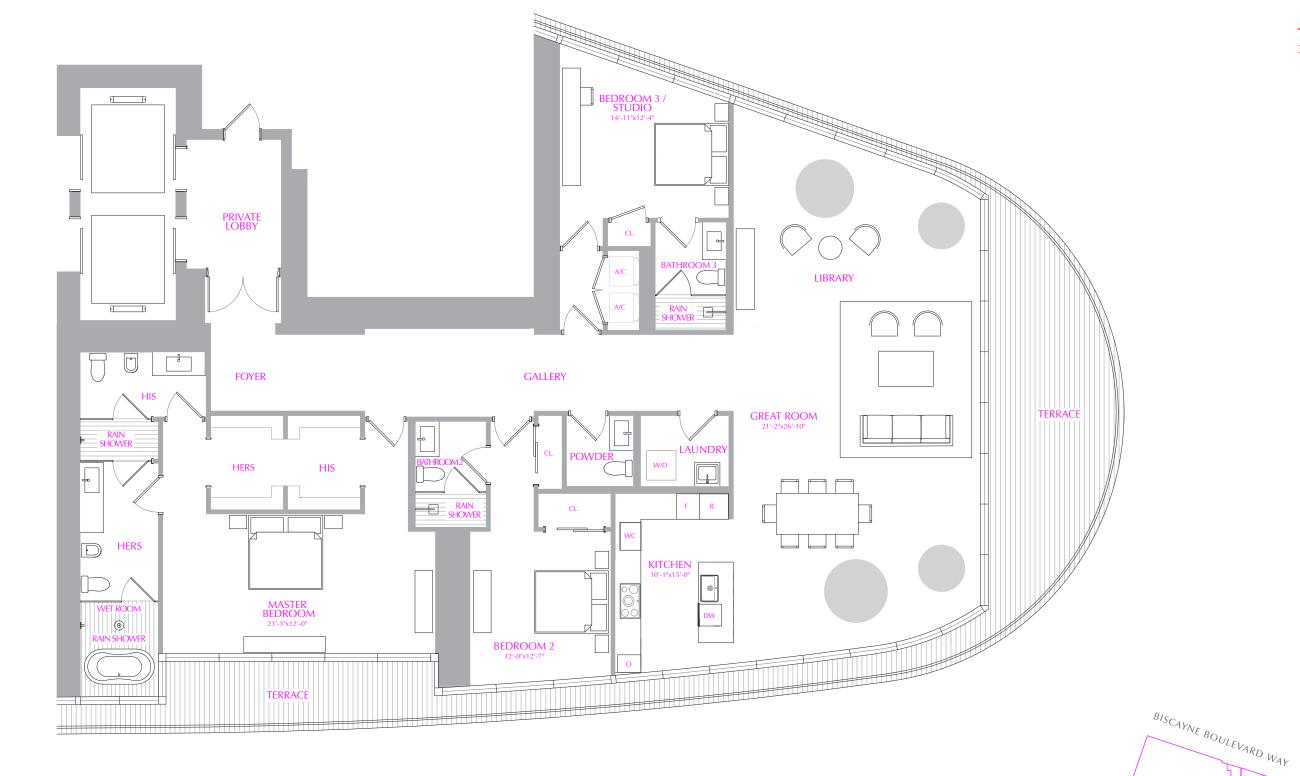
INTERIOR: 3,127 SQ. FT. 291 SQ. M. **EXTERIOR:** 594 SQ. FT. 55 SQ. M. TOTAL: 3,721 SQ. FT. 346 SQ. M.

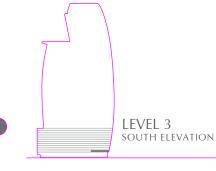


RESIDENCES

300 BISCAYNE BOULEVARD WAY MIAMI









4 BEDROOMS 4.5 BATHROOMS LIBRARY

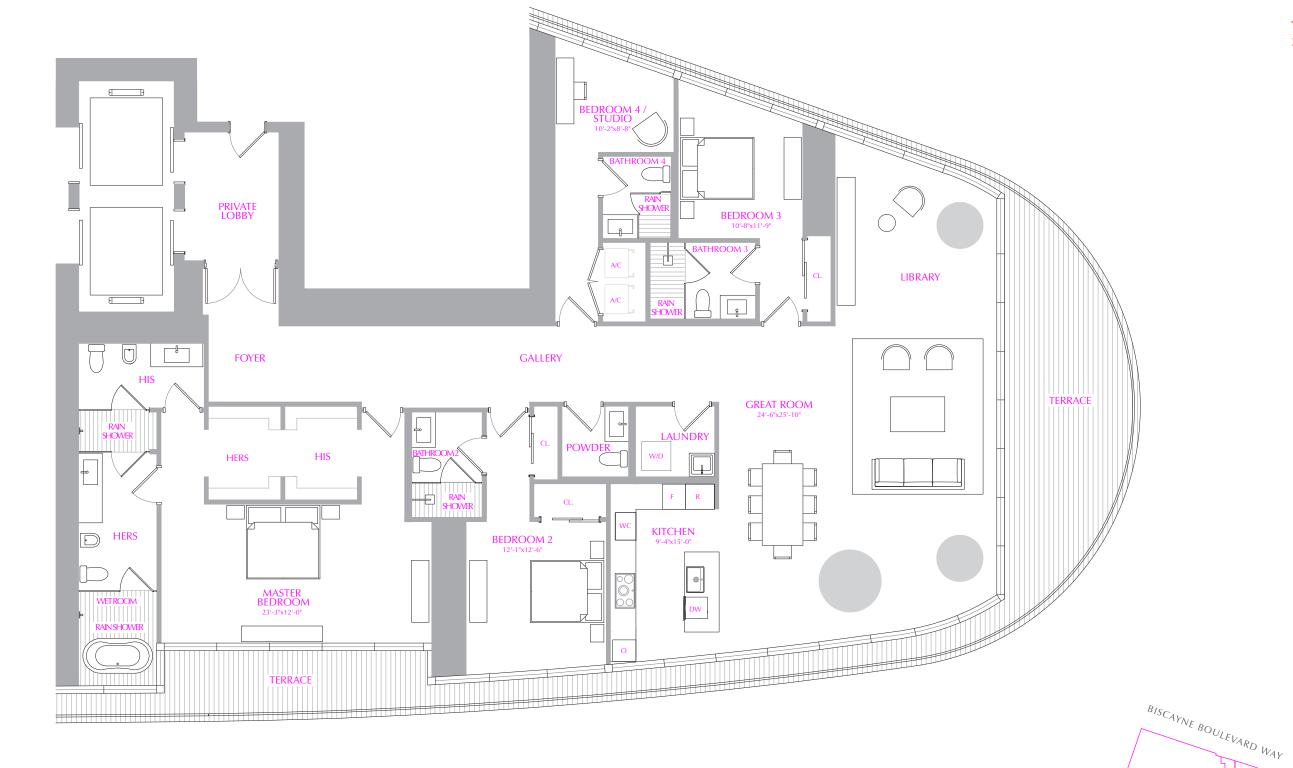
INTERIOR: 3,235 SQ. FT. 301 SQ. M. **EXTERIOR:** 607 SQ. FT. 56 SQ. M. TOTAL: 3,842 SQ. FT. 357 SQ. M.

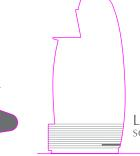


RESIDENCES

300 BISCAYNE BOULEVARD WAY MIAMI











4 BEDROOMS 4.5 BATHROOMS LIBRARY

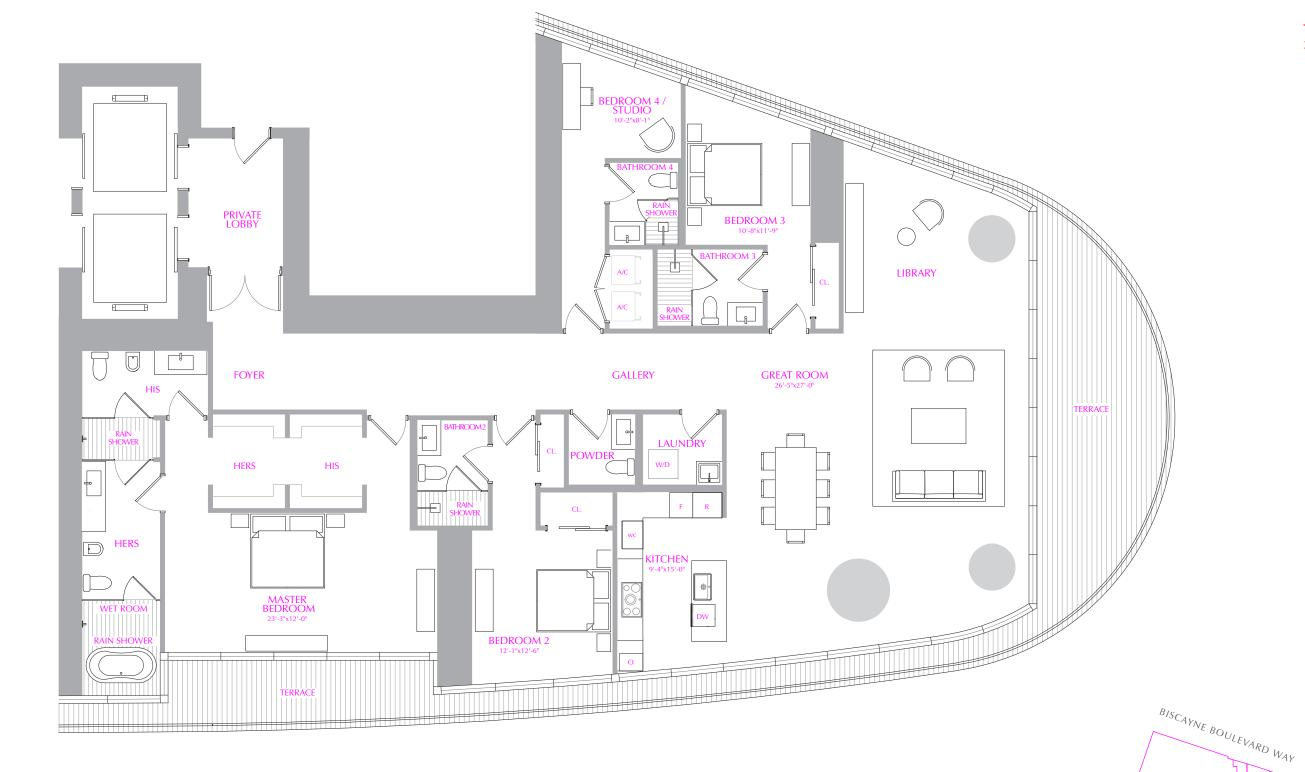
INTERIOR: 3,308 SQ. FT. 307 SQ. M. **EXTERIOR:** 612 SQ. FT. 57 SQ. M. TOTAL: 3,920 SQ. FT. 364 SQ. M.





300 BISCAYNE BOULEVARD WAY MIAMI









4 BEDROOMS 4.5 BATHROOMS LIBRARY

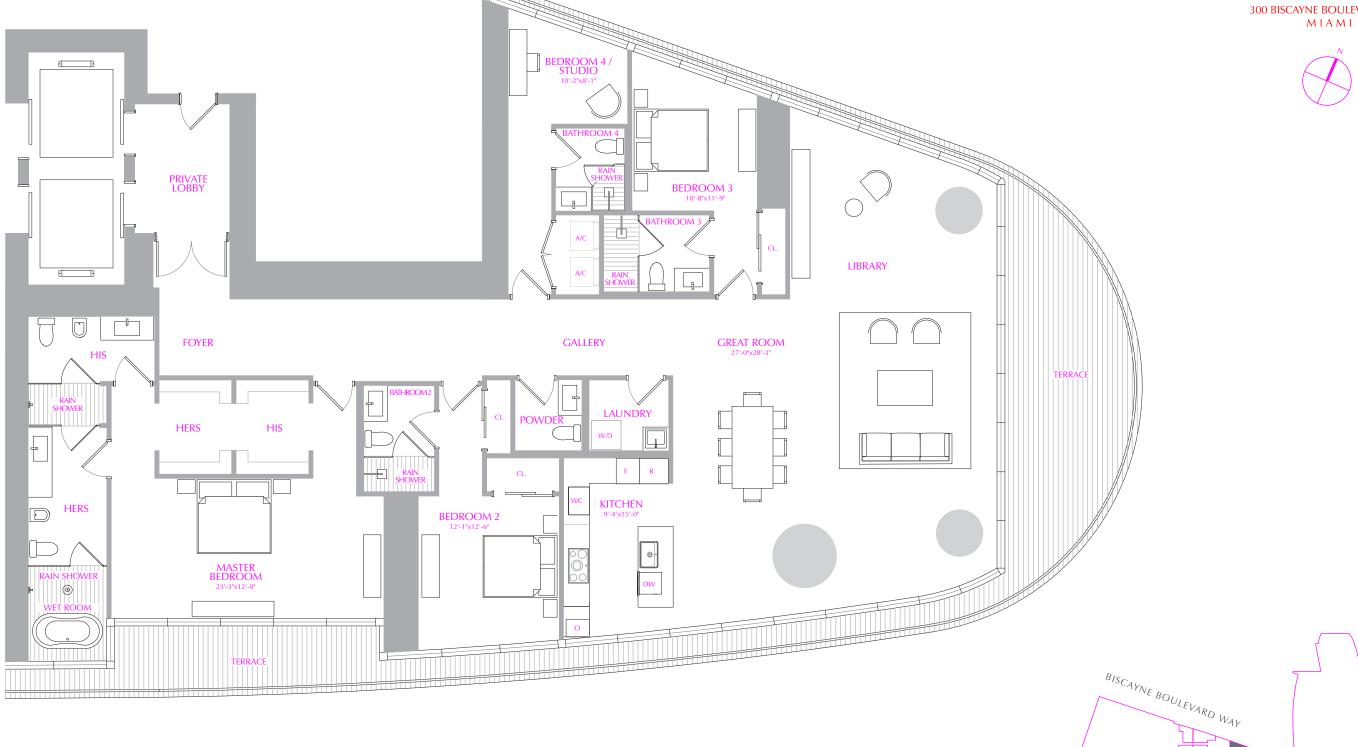
INTERIOR: 3,360 SQ. FT. 312 SQ. M. **EXTERIOR:** 631 SQ. FT. 59 SQ. M. TOTAL: 3,991 SQ. FT. 371 SQ. M.





300 BISCAYNE BOULEVARD WAY

LEVEL 6 SOUTH ELEVATION



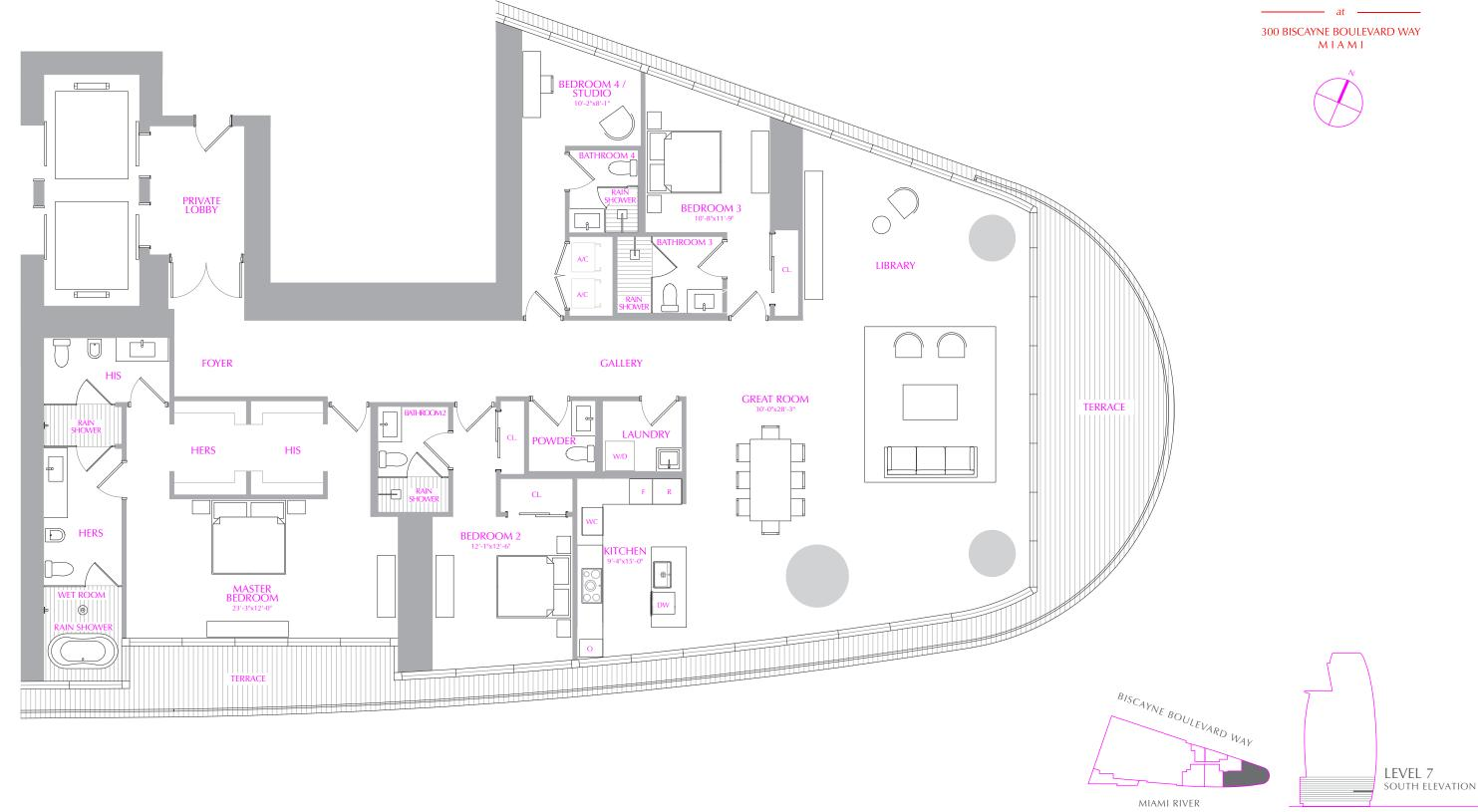


4 BEDROOMS 4.5 BATHROOMS LIBRARY

INTERIOR: 3,438 SQ. FT. 320 SQ. M. **EXTERIOR:** 615 SQ. FT. 57 SQ. M. TOTAL: 4,053 SQ. FT. 377 SQ. M.







4 BEDROOMS 4.5 BATHROOMS LIBRARY

INTERIOR: 3,496 SQ. FT. 325 SQ. M. **EXTERIOR:** 618 SQ. FT. 57 SQ. M. TOTAL: 4,114 SQ. FT. 382 SQ. M.

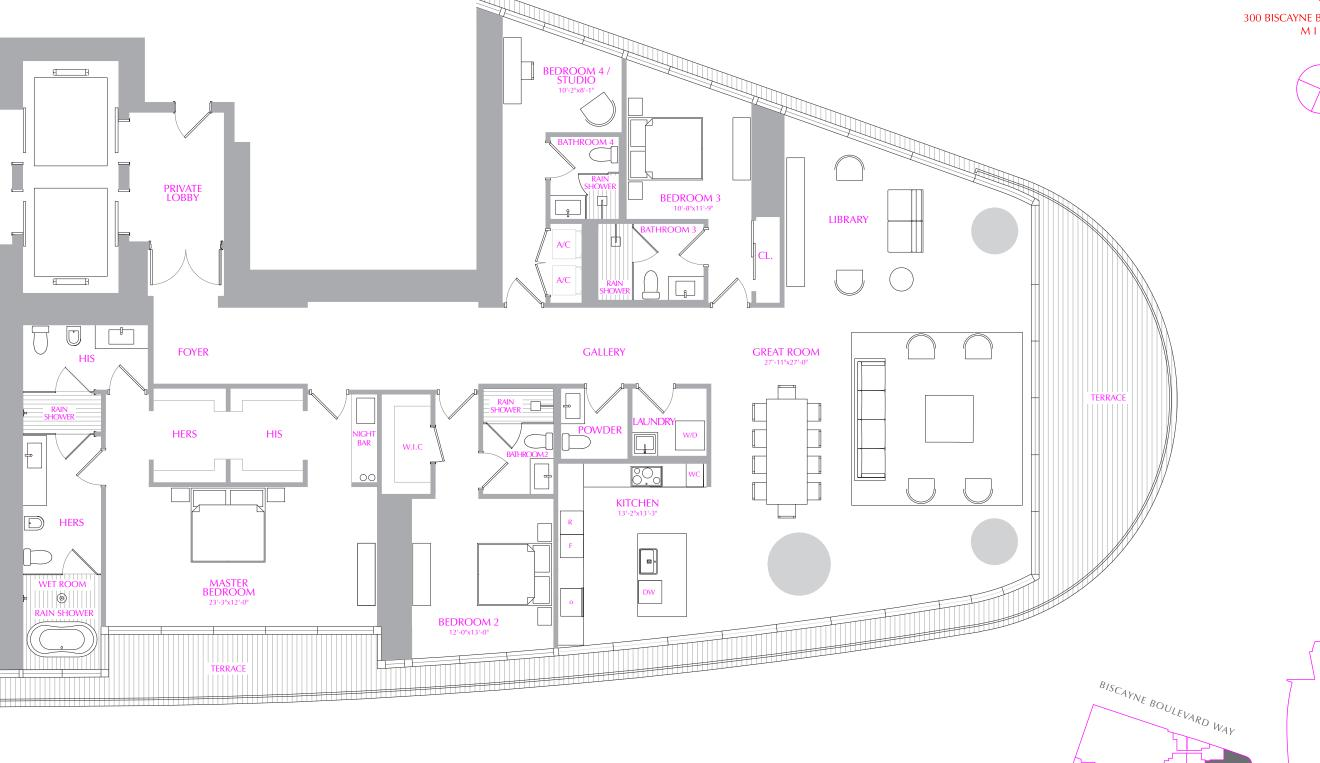


RESIDENCES

300 BISCAYNE BOULEVARD WAY MIAMI



LEVEL 8 SOUTH ELEVATION



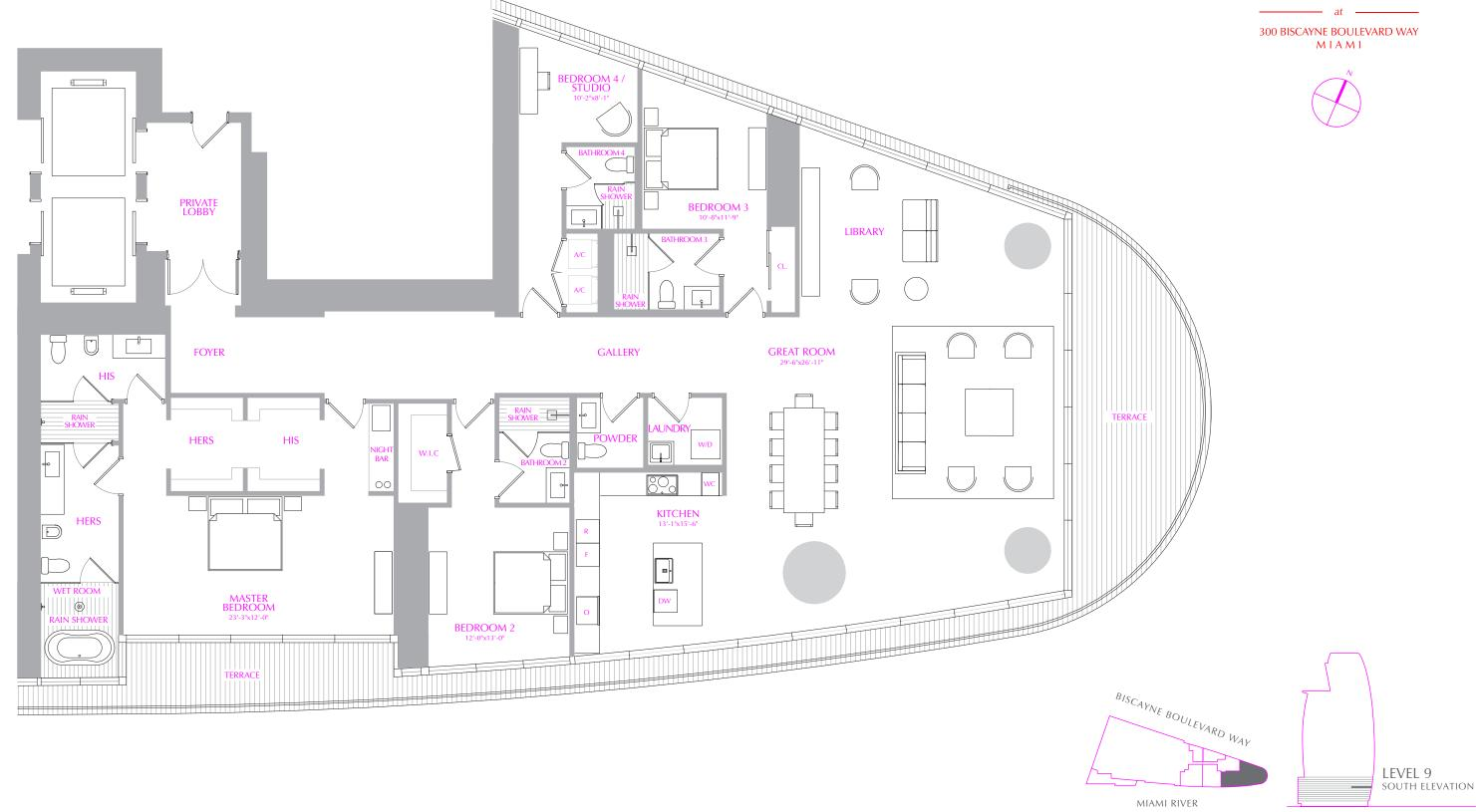


4 BEDROOMS 4.5 BATHROOMS LIBRARY

INTERIOR: 3,549 SQ. FT. 330 SQ. M. **EXTERIOR:** 622 SQ. FT. 58 SQ. M. TOTAL: 4,171 SQ. FT. 388 SQ. M.







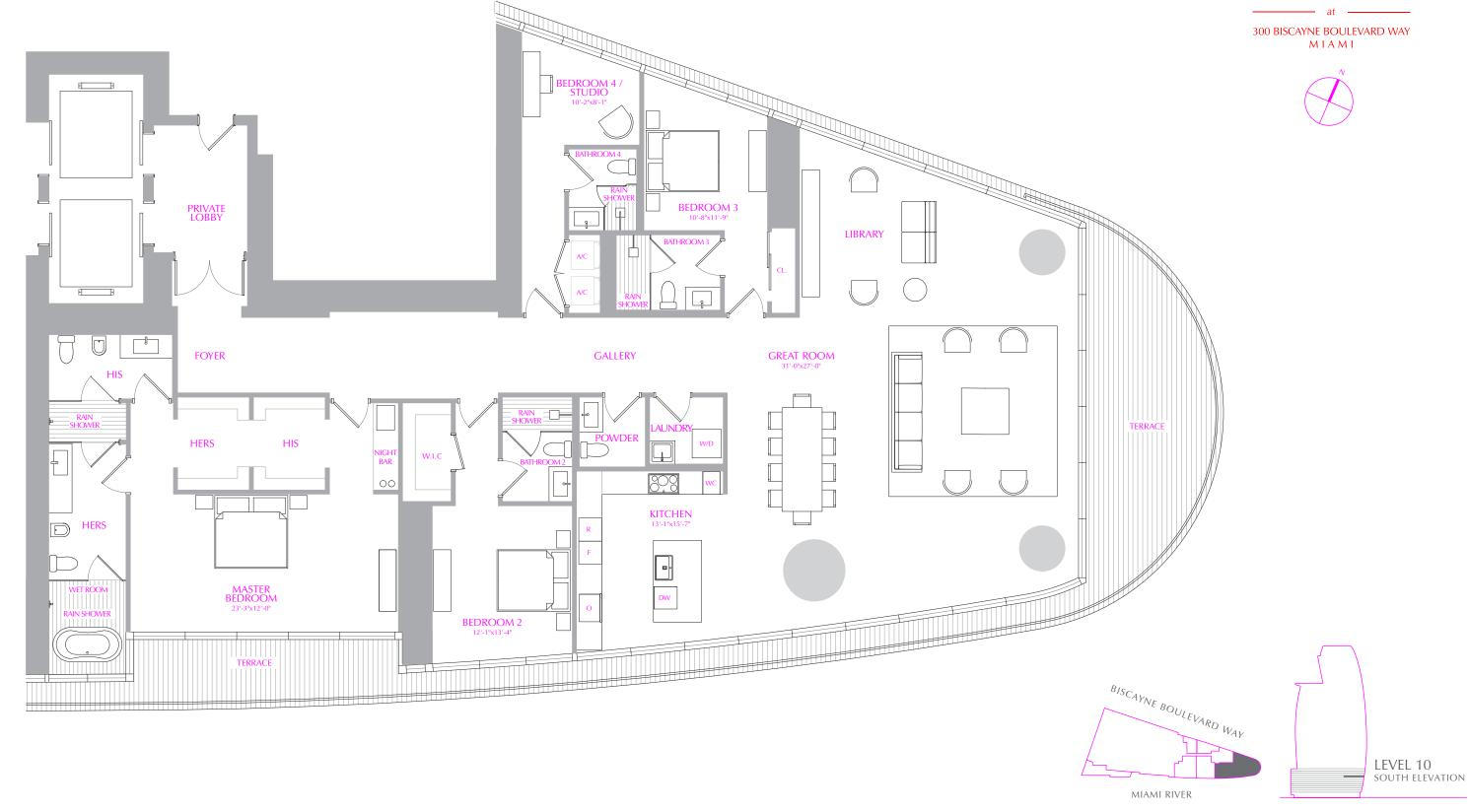


4 BEDROOMS 4.5 BATHROOMS LIBRARY

INTERIOR: 3,598 SQ. FT. 334 SQ. M. **EXTERIOR:** 622 SQ. FT. 58 SQ. M. TOTAL: 4,220 SQ. FT. 392 SQ. M.





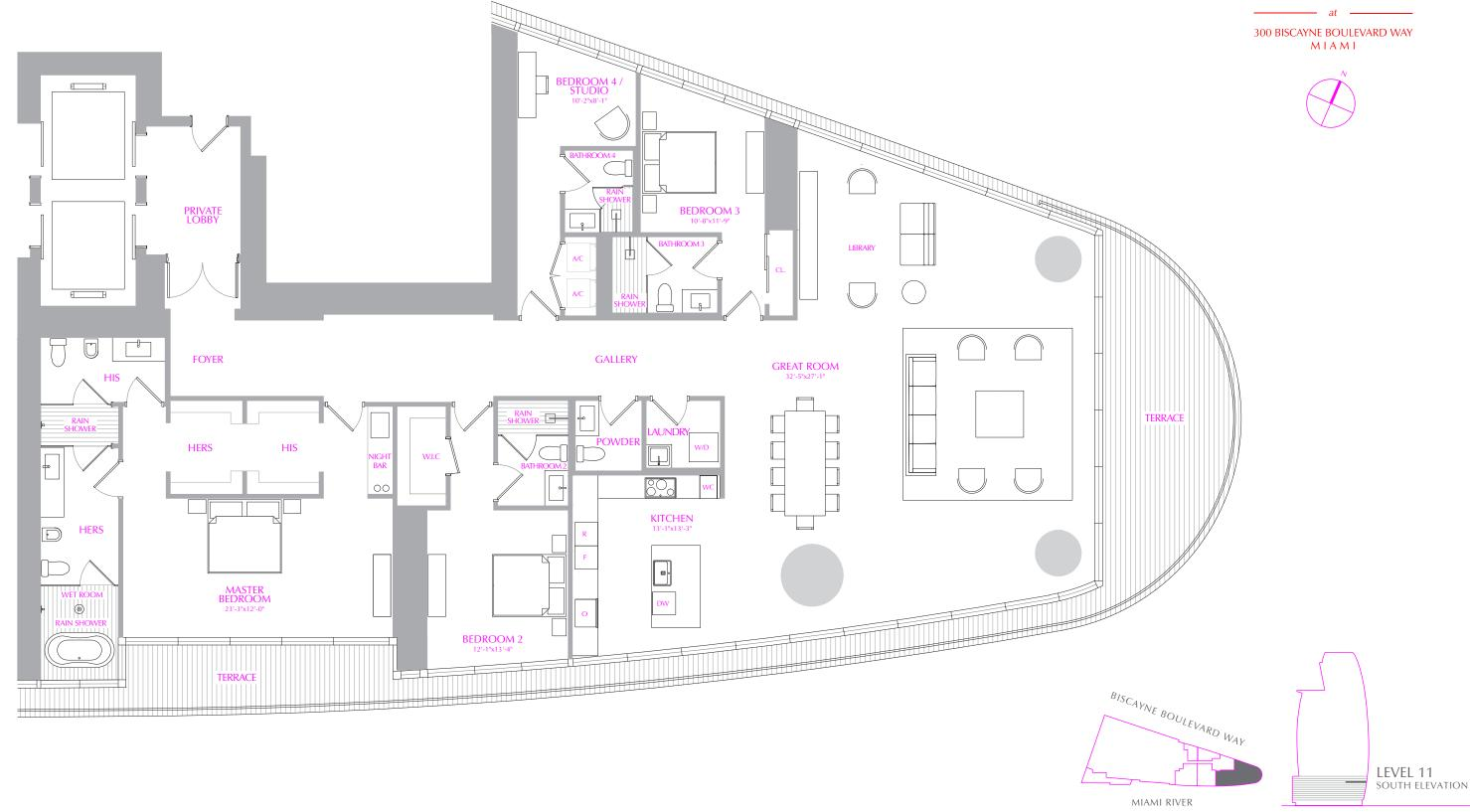


4 BEDROOMS 4.5 BATHROOMS LIBRARY

INTERIOR: 3,643 SQ. FT. 338 SQ. M. **EXTERIOR:** 622 SQ. FT. 58 SQ. M. TOTAL: 4,265 SQ. FT. 396 SQ. M.



RESIDENCES





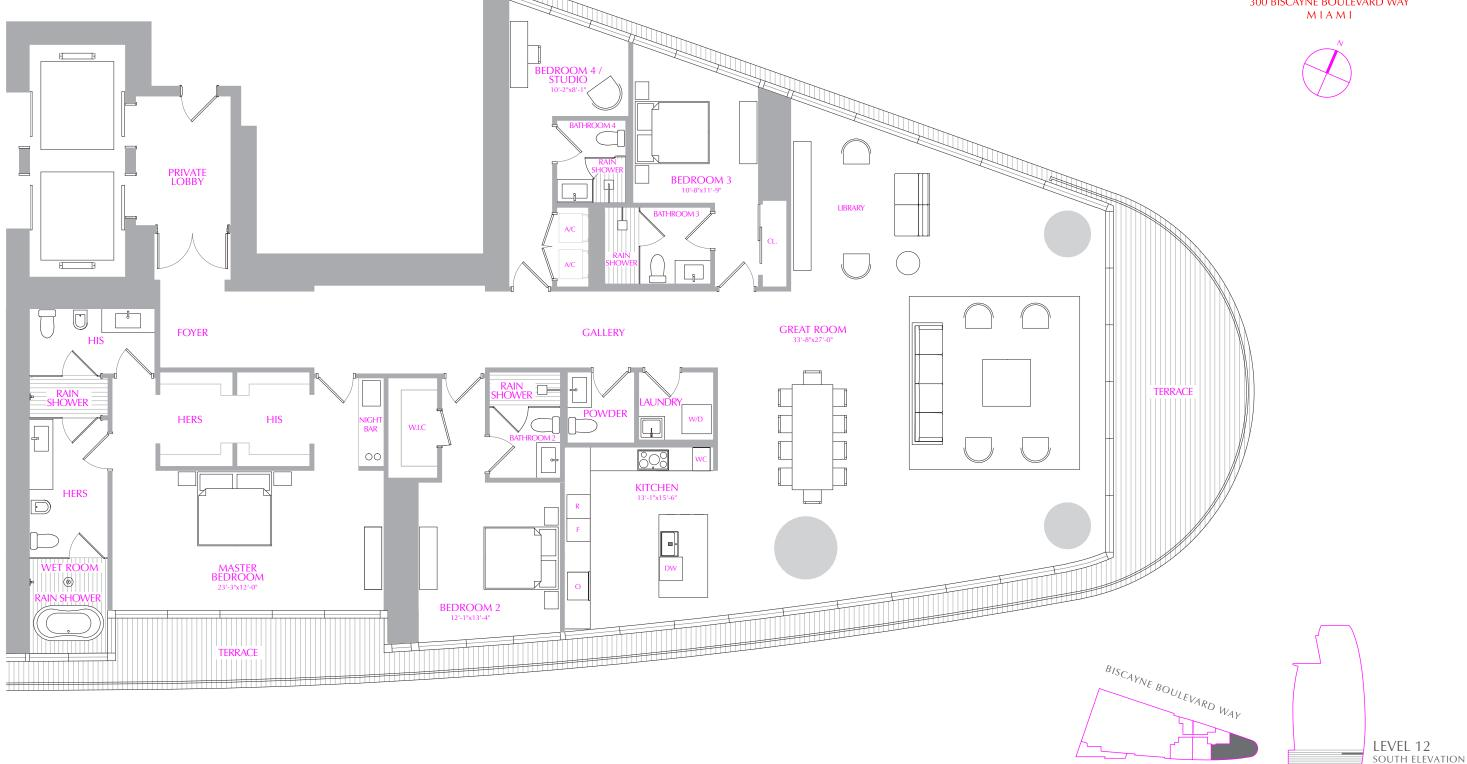
4 BEDROOMS 4.5 BATHROOMS LIBRARY

INTERIOR: 3,683 SQ. FT. 342 SQ. M. **EXTERIOR:** 627 SQ. FT. 58 SQ. M. TOTAL: 4,310 SQ. FT. 400 SQ. M.





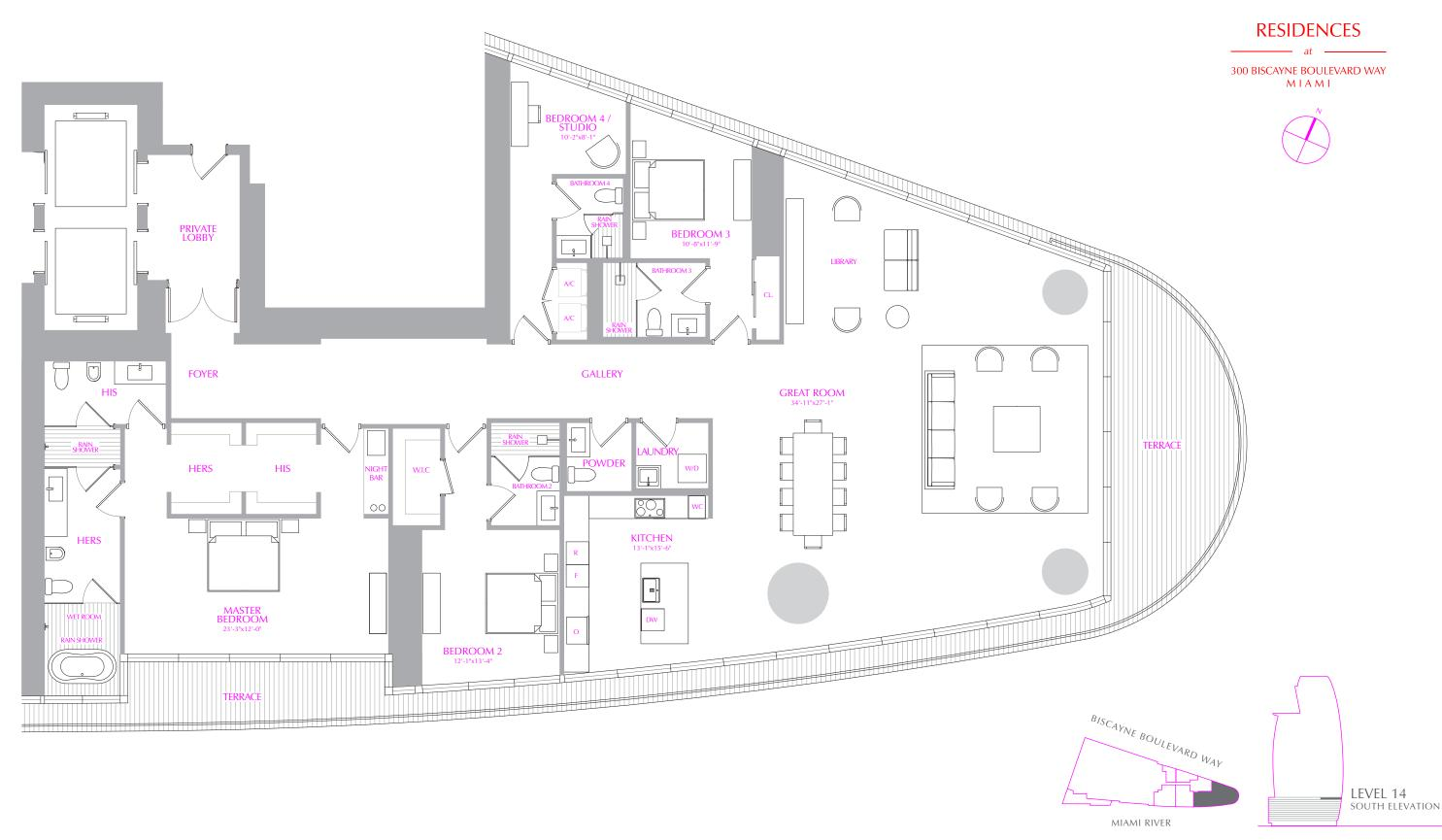
300 BISCAYNE BOULEVARD WAY



4 BEDROOMS 4.5 BATHROOMS LIBRARY

INTERIOR: 3,723 SQ. FT. 346 SQ. M. **EXTERIOR:** 627 SQ. FT. 58 SQ. M. TOTAL: 4,350 SQ. FT. 404 SQ. M.





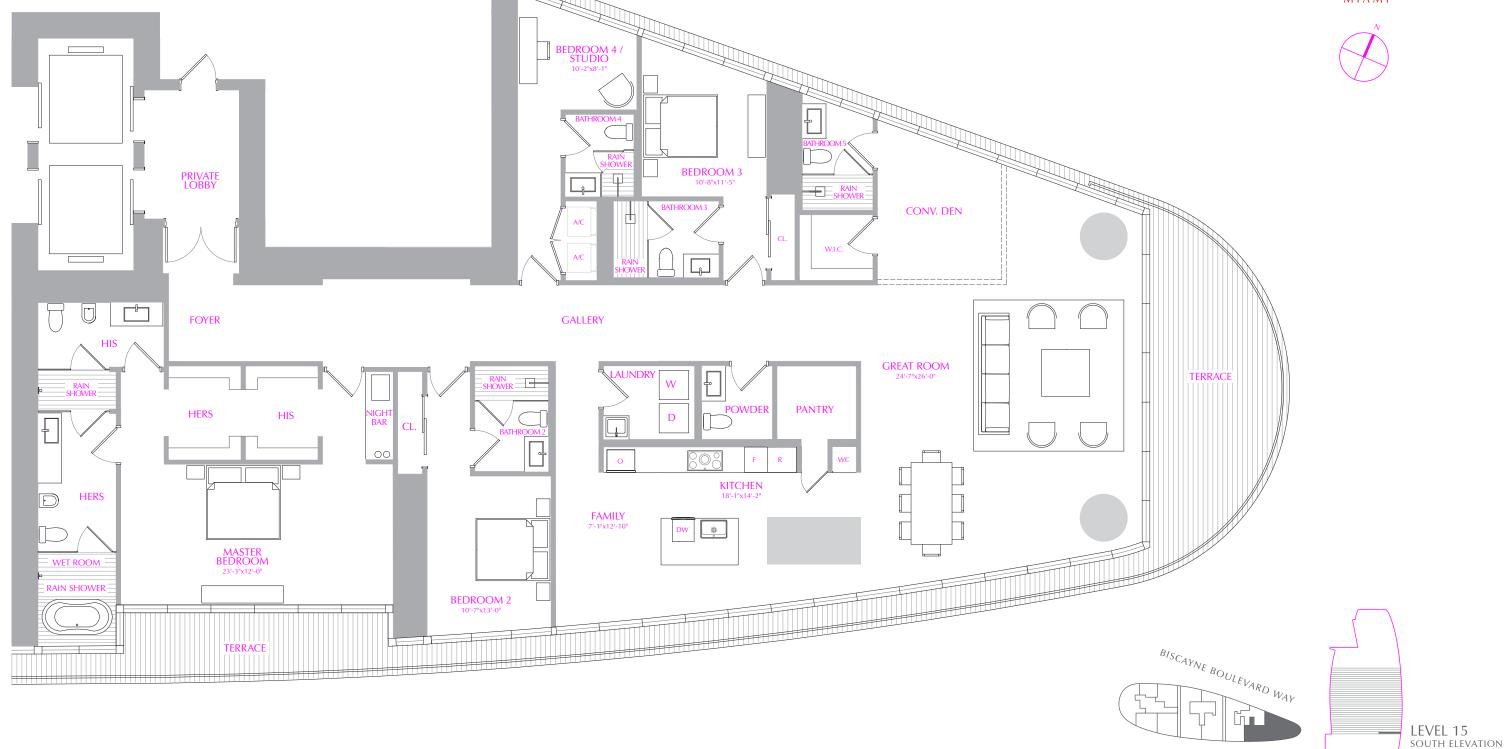
4 BEDROOMS 5.5 BATHROOMS CONV. DEN

INTERIOR: 3,758 SQ. FT. 349 SQ. M. **EXTERIOR:** 627 SQ. FT. 58 SQ. M. TOTAL: 4,385 SQ. FT. 407 SQ. M.



RESIDENCES

300 BISCAYNE BOULEVARD WAY MIAMI



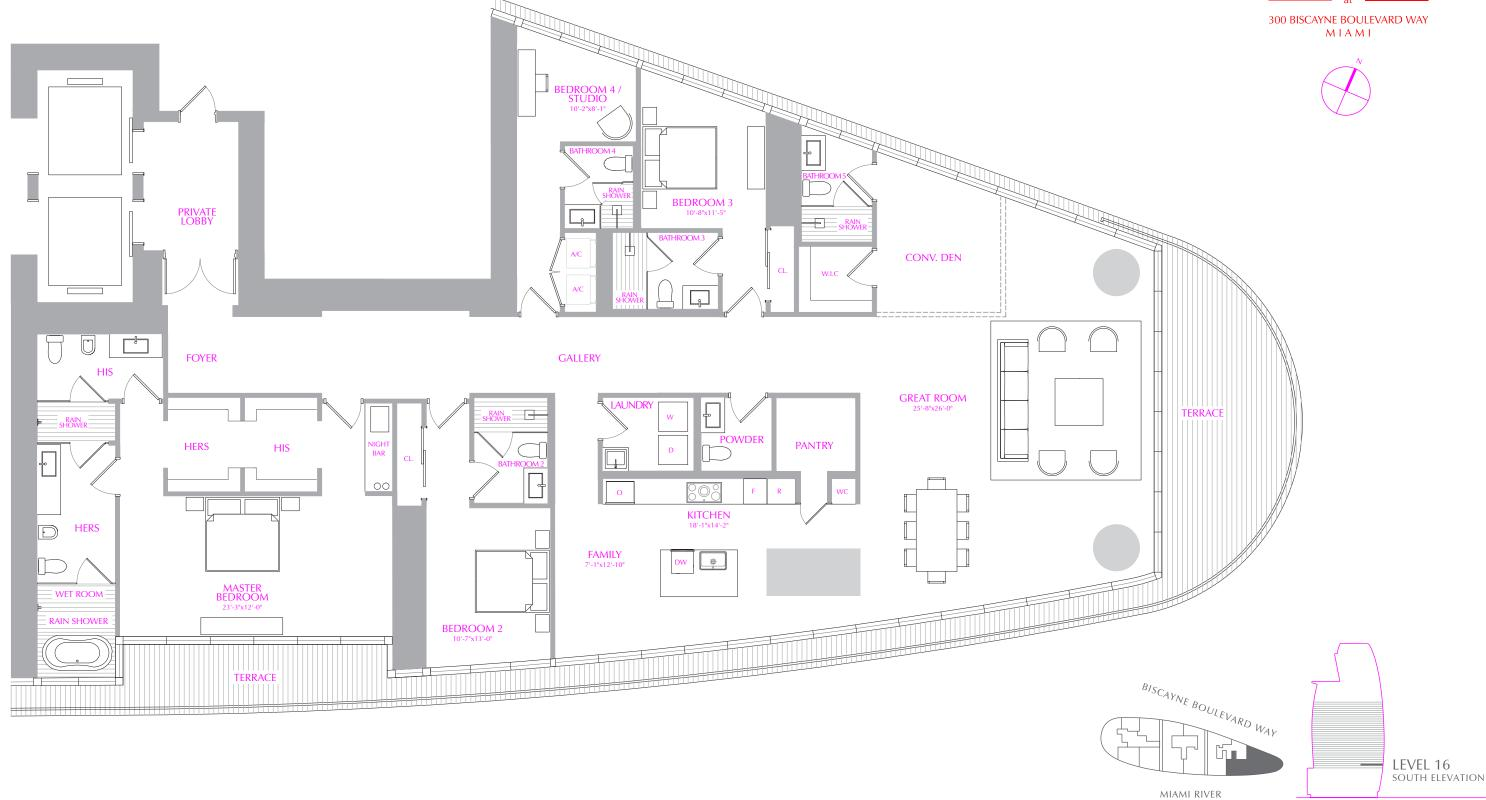


4 BEDROOMS 5.5 BATHROOMS CONV. DEN

INTERIOR: 3,787 SQ. FT. 352 SQ. M. **EXTERIOR:** 623 SQ. FT. 58 SQ. M. TOTAL: 4,410 SQ. FT. 410 SQ. M.







PRIVATE LOBBY

FOYER

HERS

HERS

HIS

00

BEDROOM 2

4 BEDROOMS 5.5 BATHROOMS CONV. DEN

INTERIOR: 3,816 SQ. FT. 354 SQ. M. **EXTERIOR:** 623 SQ. FT. 58 SQ. M. TOTAL: 4,439 SQ. FT. 412 SQ. M.

BEDROOM 3

10'-8"x11'-5

GALLERY

FAMILY 7'-1"x12'-10'

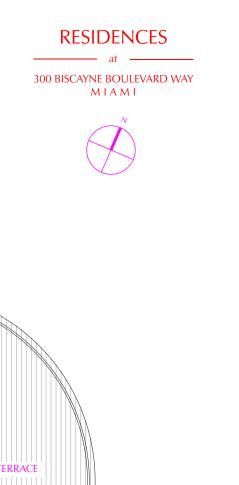
CONV. DEN

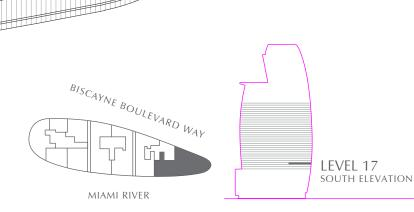
GREAT ROOM

PANTRY

KITCHEN







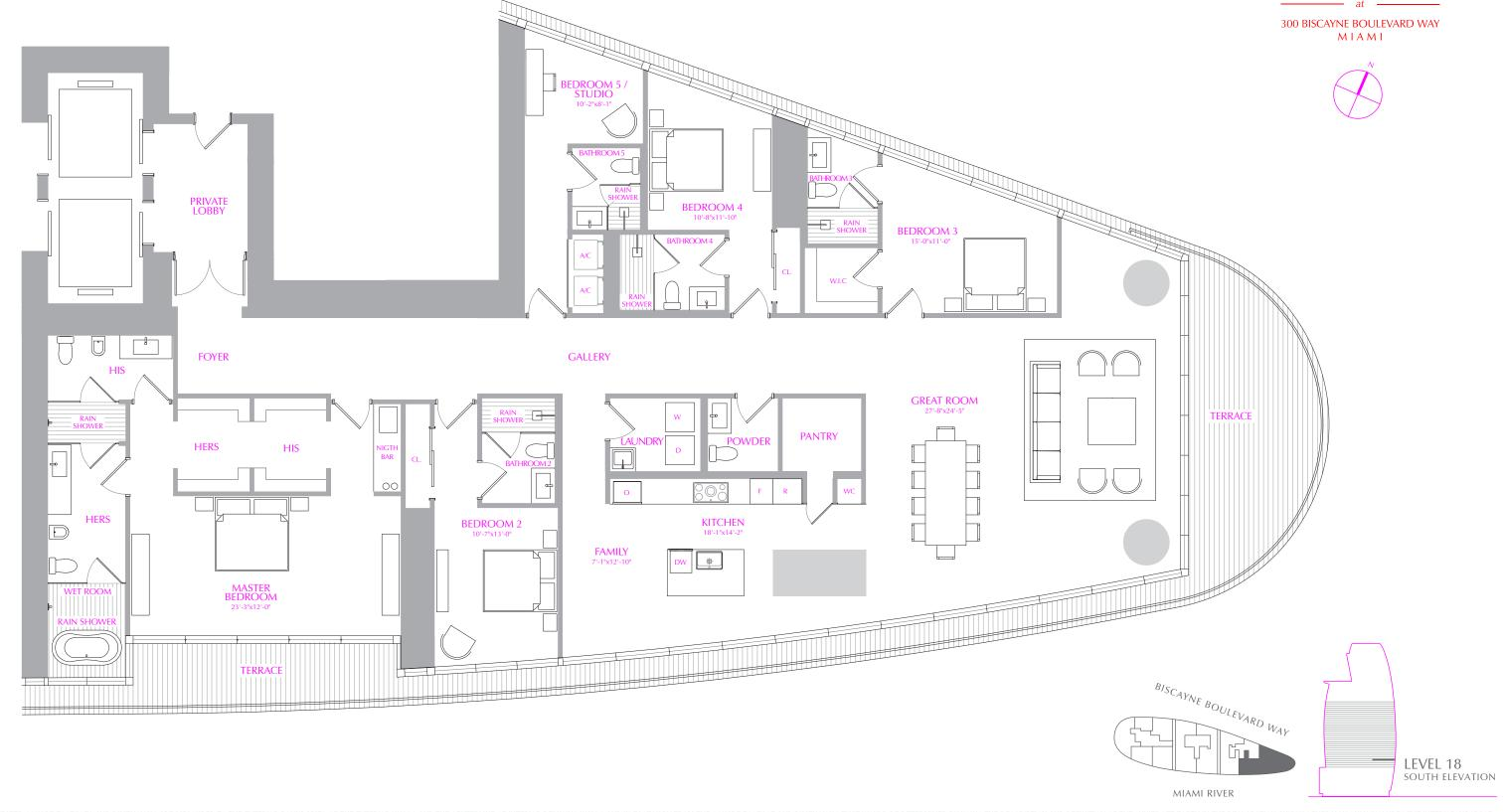


5 BEDROOMS 5.5 BATHROOMS **FAMILY**

INTERIOR: 3,842 SQ. FT. 357 SQ. M. **EXTERIOR:** 623 SQ. FT. 58 SQ. M. TOTAL: 4,465 SQ. FT. 415 SQ. M.





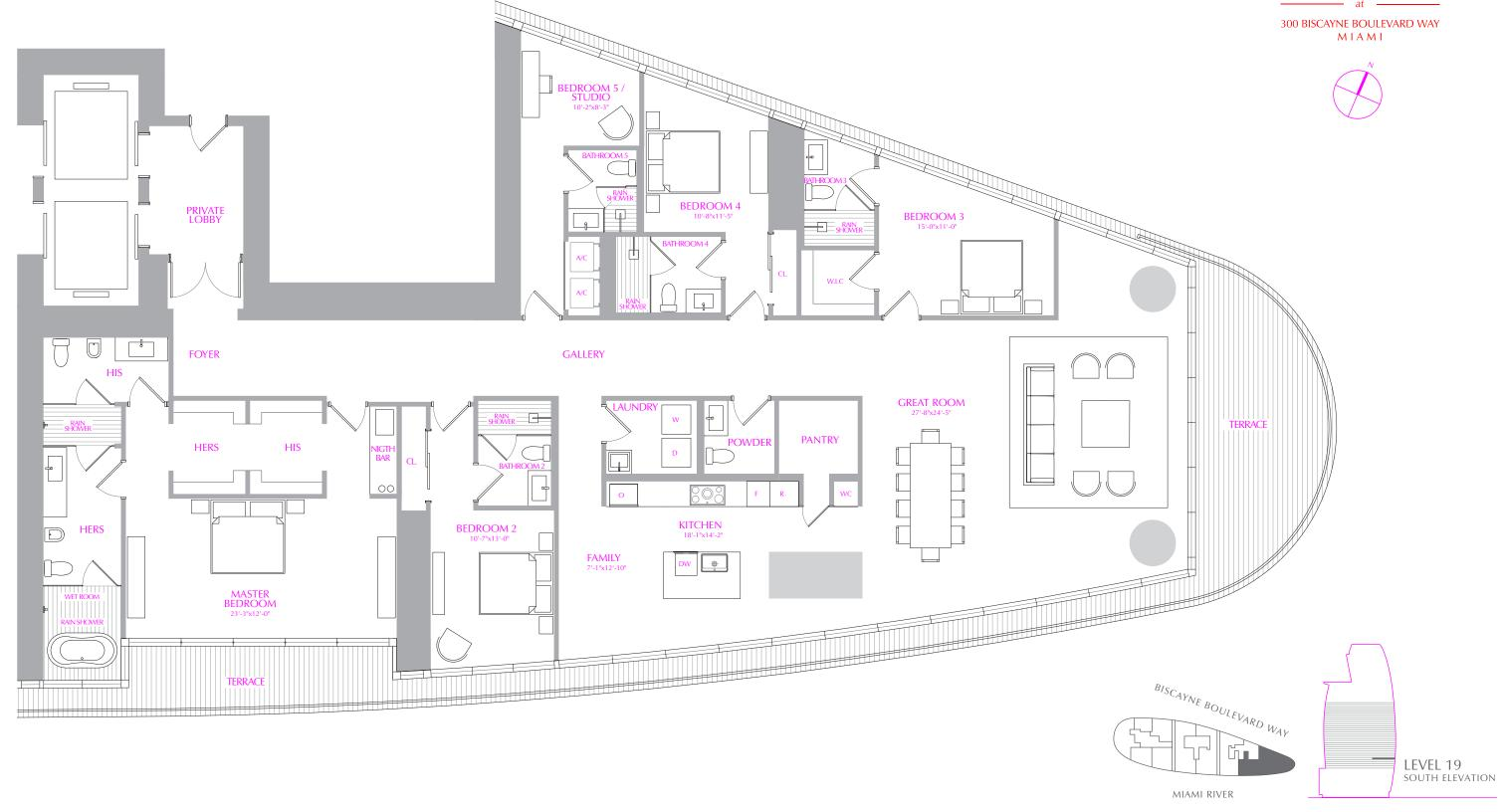


5 BEDROOMS 5.5 BATHROOMS **FAMILY**

INTERIOR: 3,865 SQ. FT. 359 SQ. M. **EXTERIOR:** 623 SQ. FT. 58 SQ. M. TOTAL: 4,488 SQ. FT. 417 SQ. M.





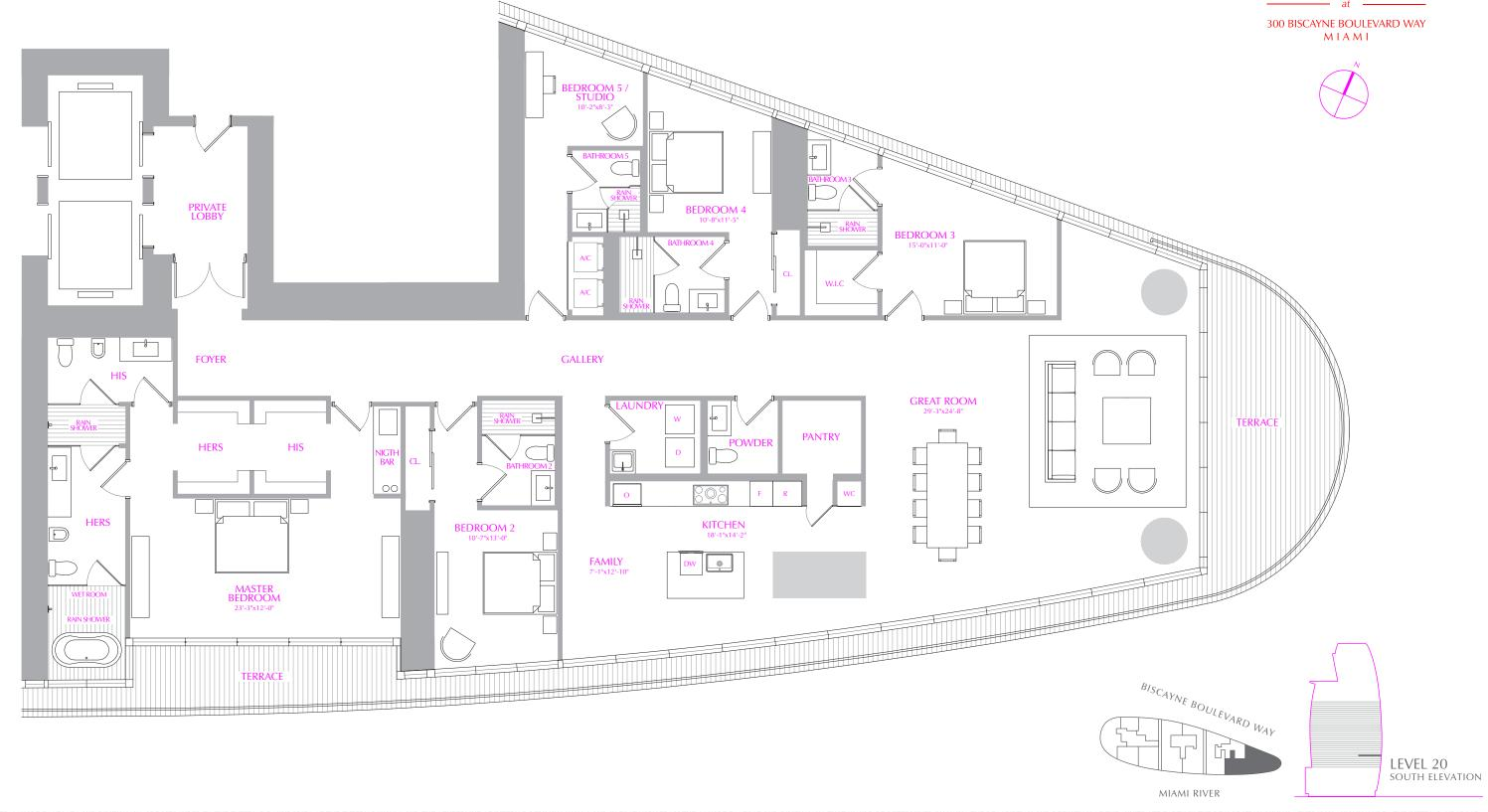


5 BEDROOMS 5.5 BATHROOMS **FAMILY**

INTERIOR: 3,887 SQ. FT. 361 SQ. M. **EXTERIOR:** 623 SQ. FT. 58 SQ. M. TOTAL: 4,510 SQ. FT. 419 SQ. M.





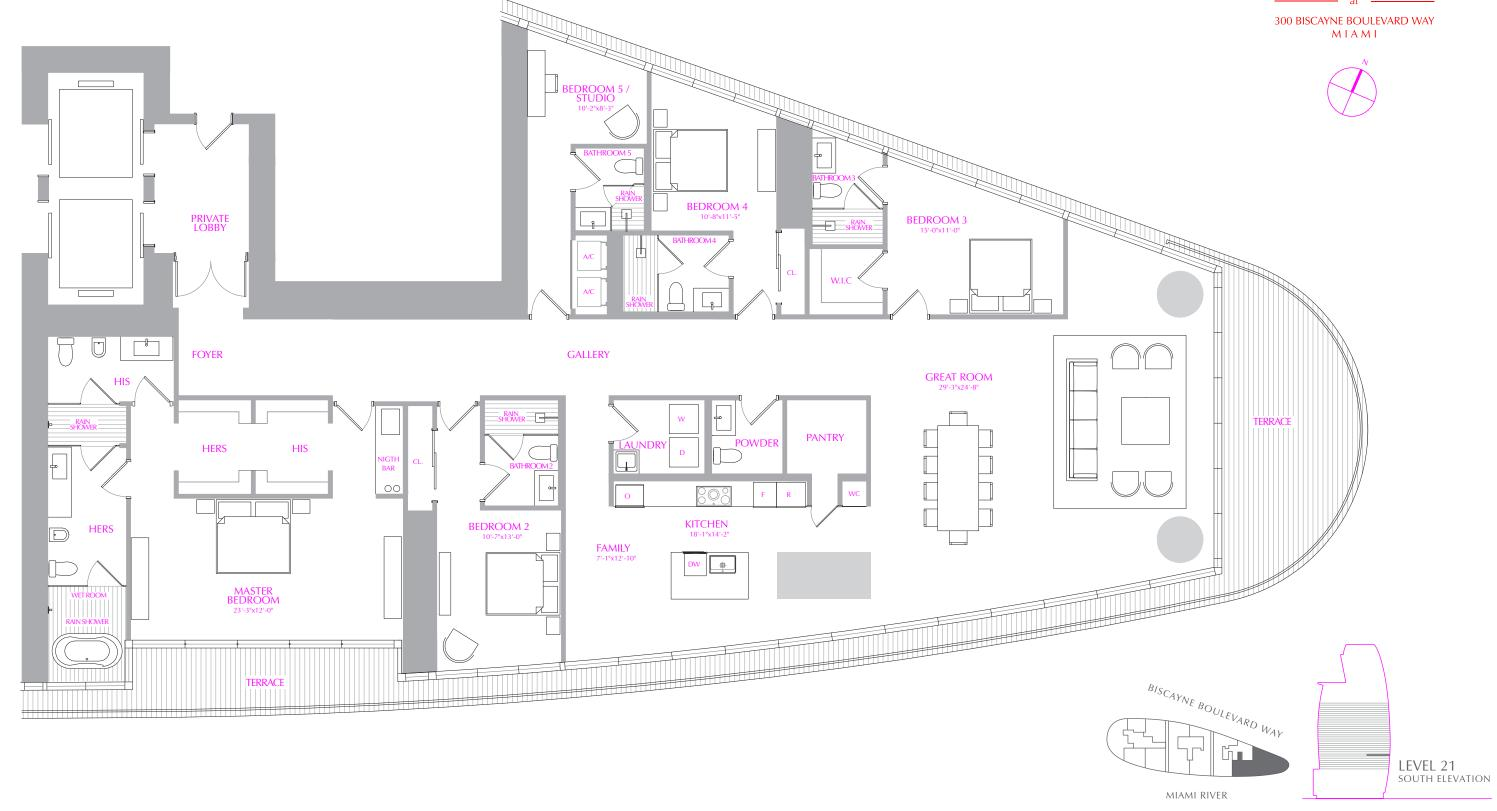


5 BEDROOMS 5.5 BATHROOMS **FAMILY**

INTERIOR: 3,906 SQ. FT. 363 SQ. M. **EXTERIOR:** 623 SQ. FT. 58 SQ. M. TOTAL: 4,529 SQ. FT. 421 SQ. M.

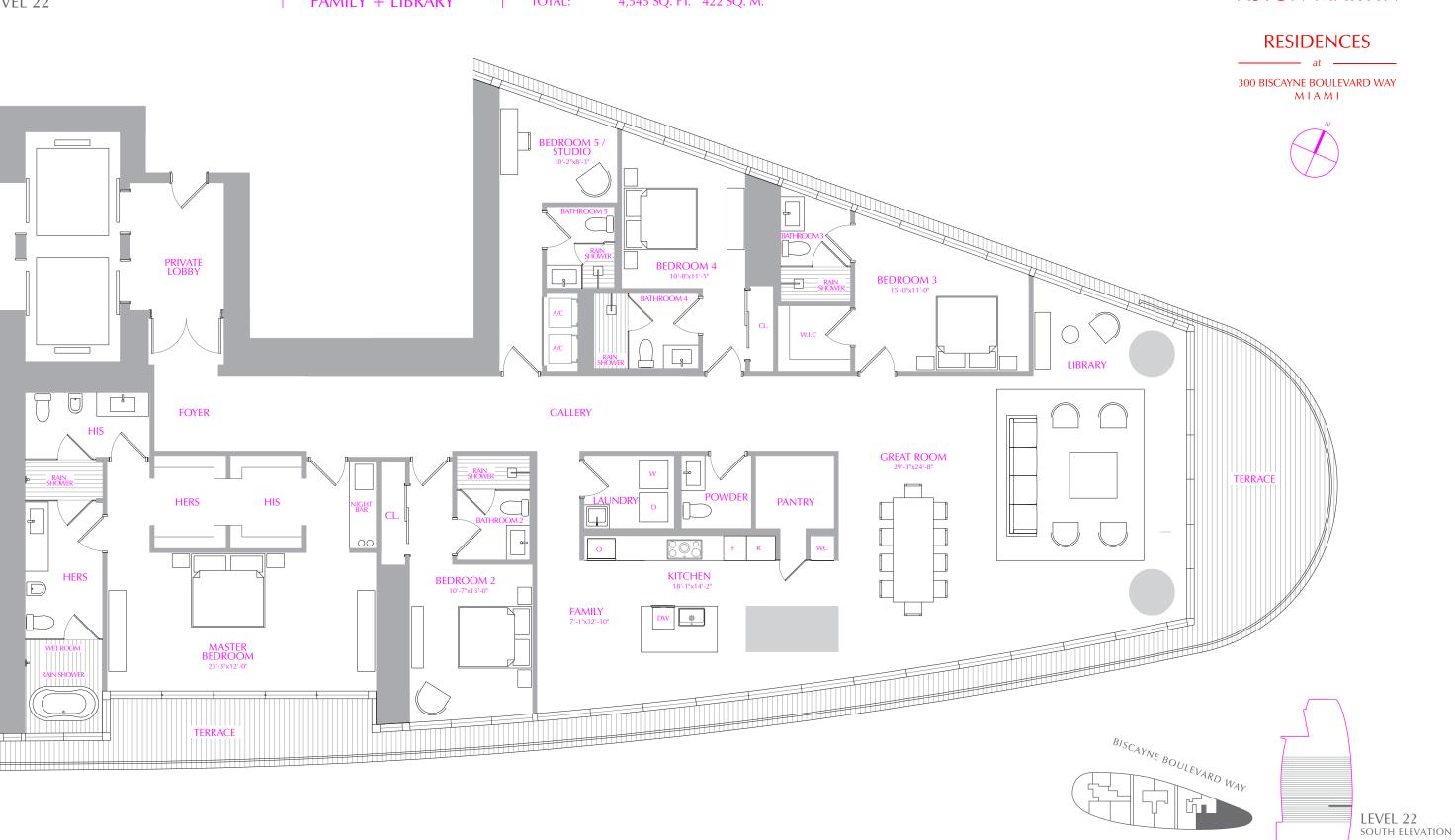






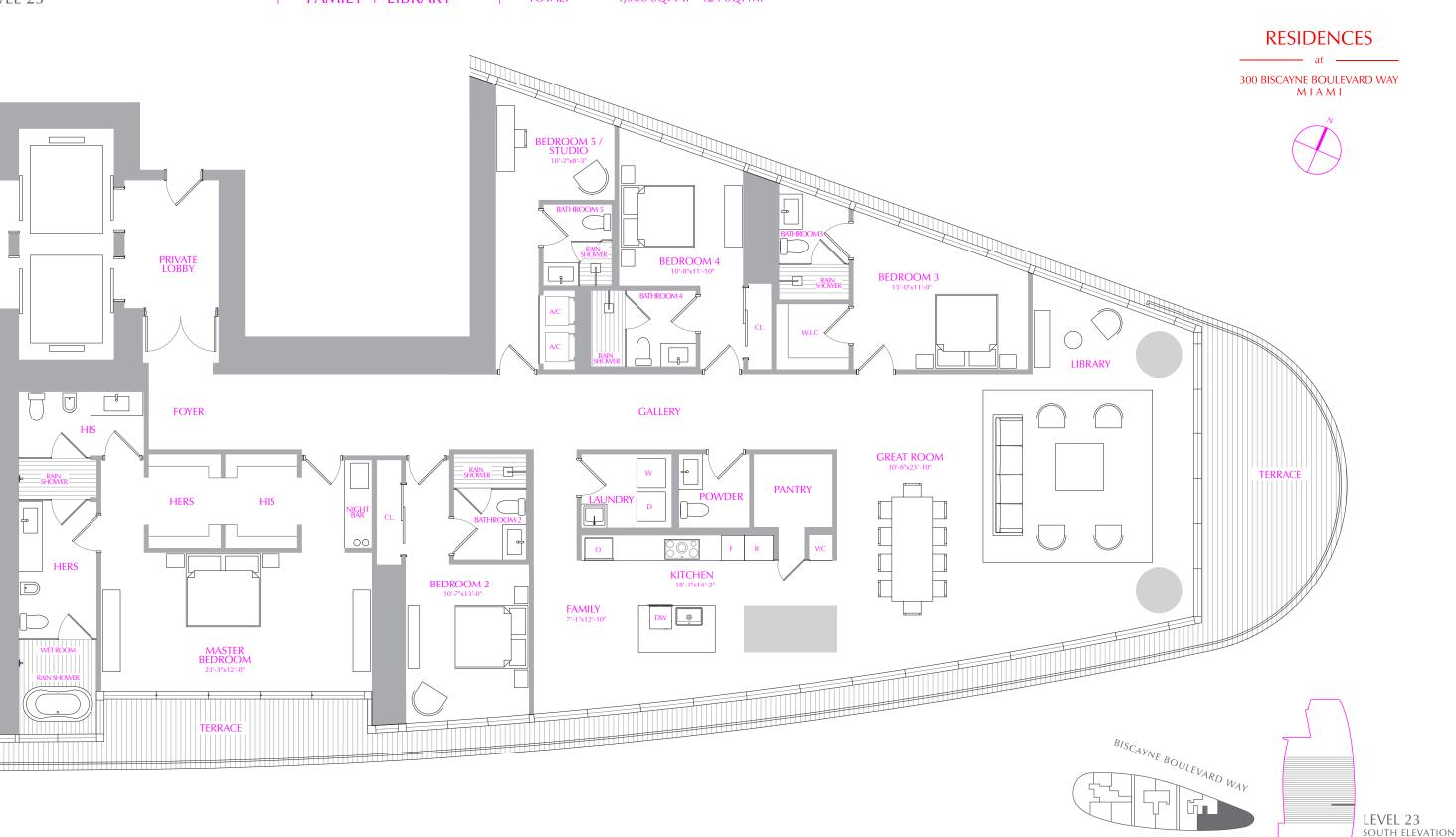
5 BEDROOMS 5.5 BATHROOMS FAMILY + LIBRARY **INTERIOR:** 3,922 SQ. FT. 364 SQ. M. **EXTERIOR:** 623 SQ. FT. 58 SQ. M. TOTAL: 4,545 SQ. FT. 422 SQ. M.





5 BEDROOMS 5.5 BATHROOMS FAMILY + LIBRARY **INTERIOR:** 3,937 SQ. FT. 366 SQ. M. **EXTERIOR:** 623 SQ. FT. 58 SQ. M. TOTAL: 4,560 SQ. FT. 424 SQ. M.

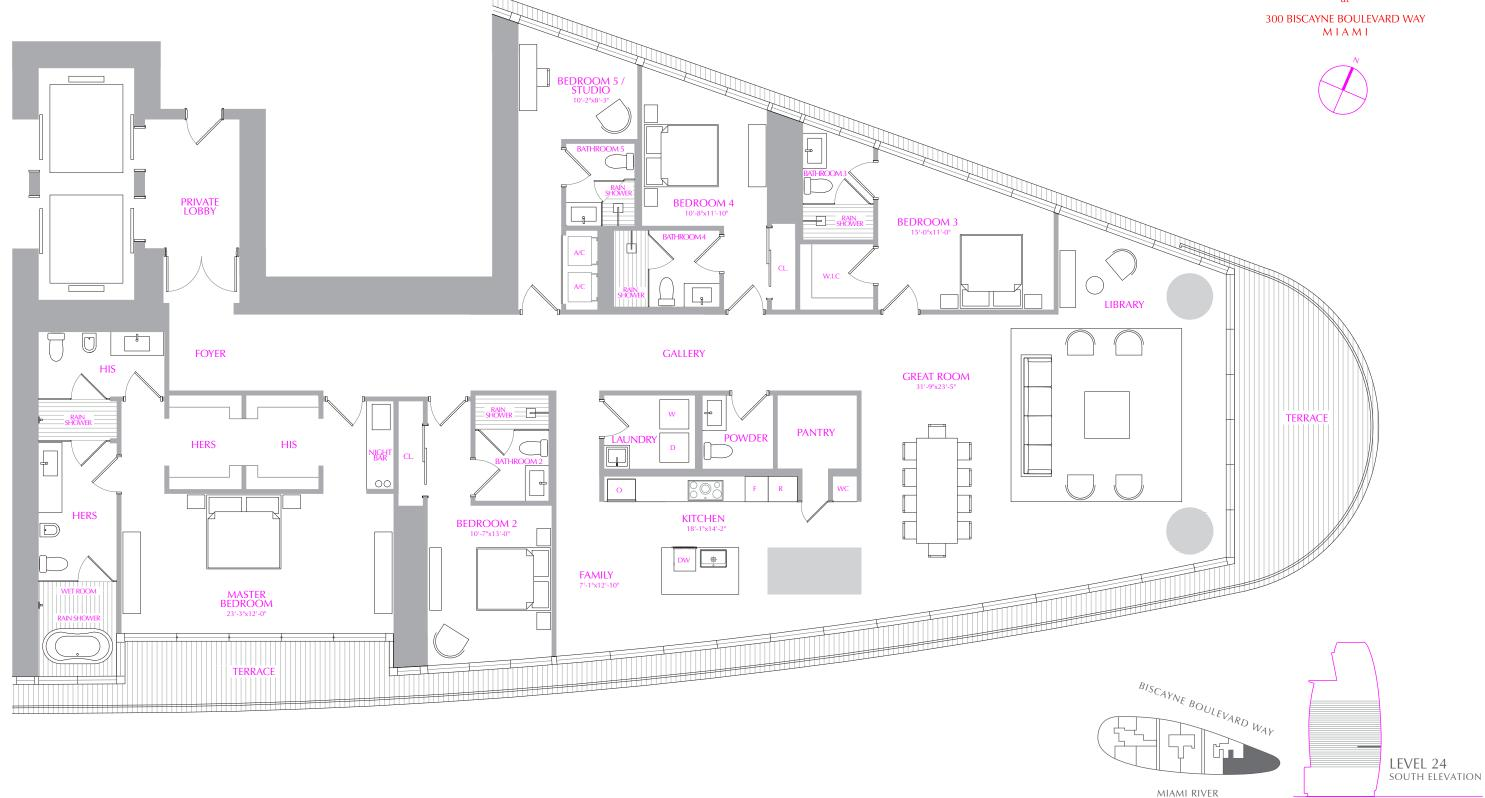




5 BEDROOMS 5.5 BATHROOMS FAMILY + LIBRARY **INTERIOR:** 3,950 SQ. FT. 367 SQ. M. **EXTERIOR:** 623 SQ. FT. 58 SQ. M. TOTAL: 4,573 SQ. FT. 425 SQ. M.

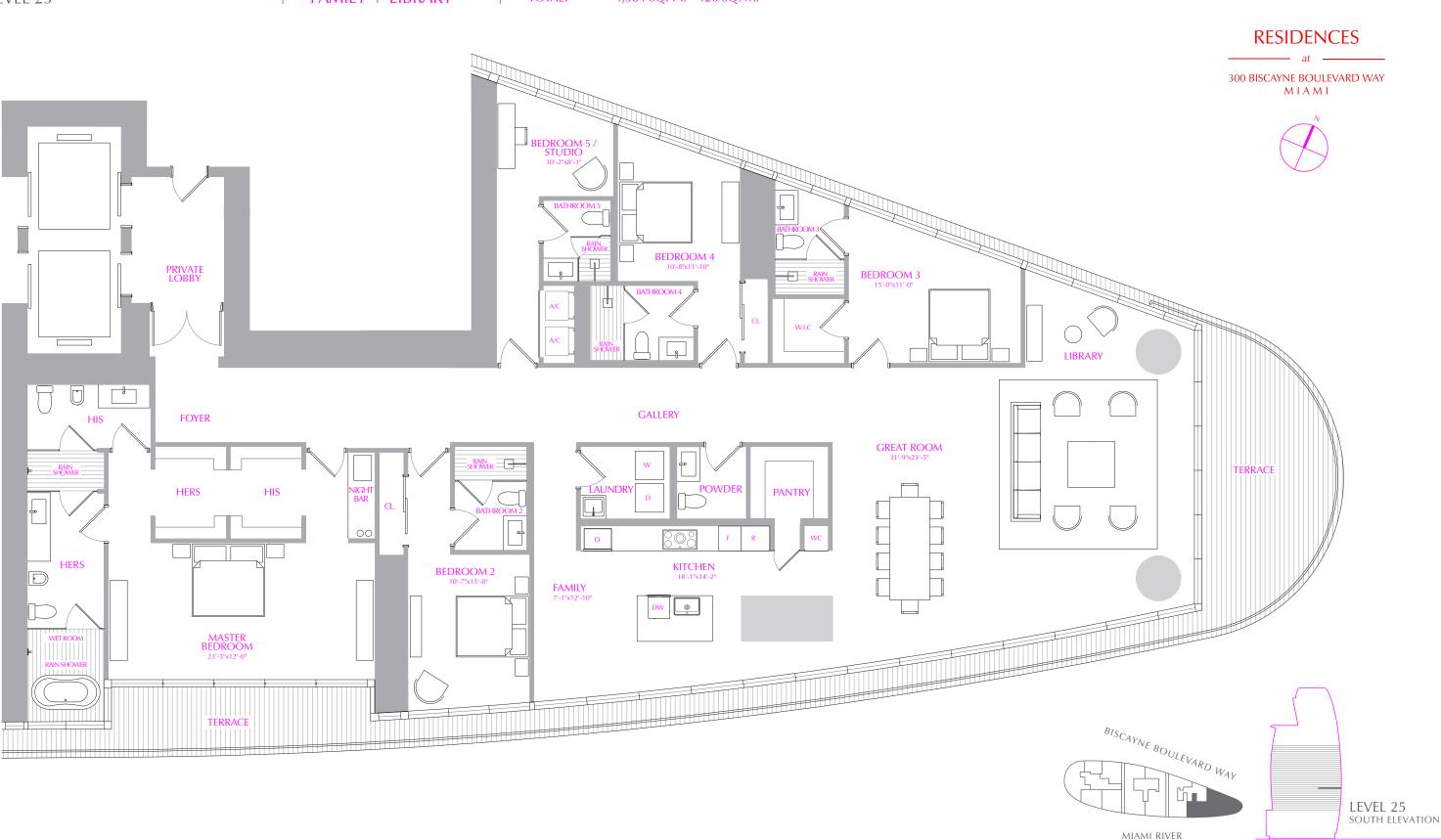






5 BEDROOMS 5.5 BATHROOMS FAMILY + LIBRARY **INTERIOR:** 3,961 SQ. FT. 368 SQ. M. **EXTERIOR:** 623 SQ. FT. 58 SQ. M. TOTAL: 4,584 SQ. FT. 426 SQ. M.

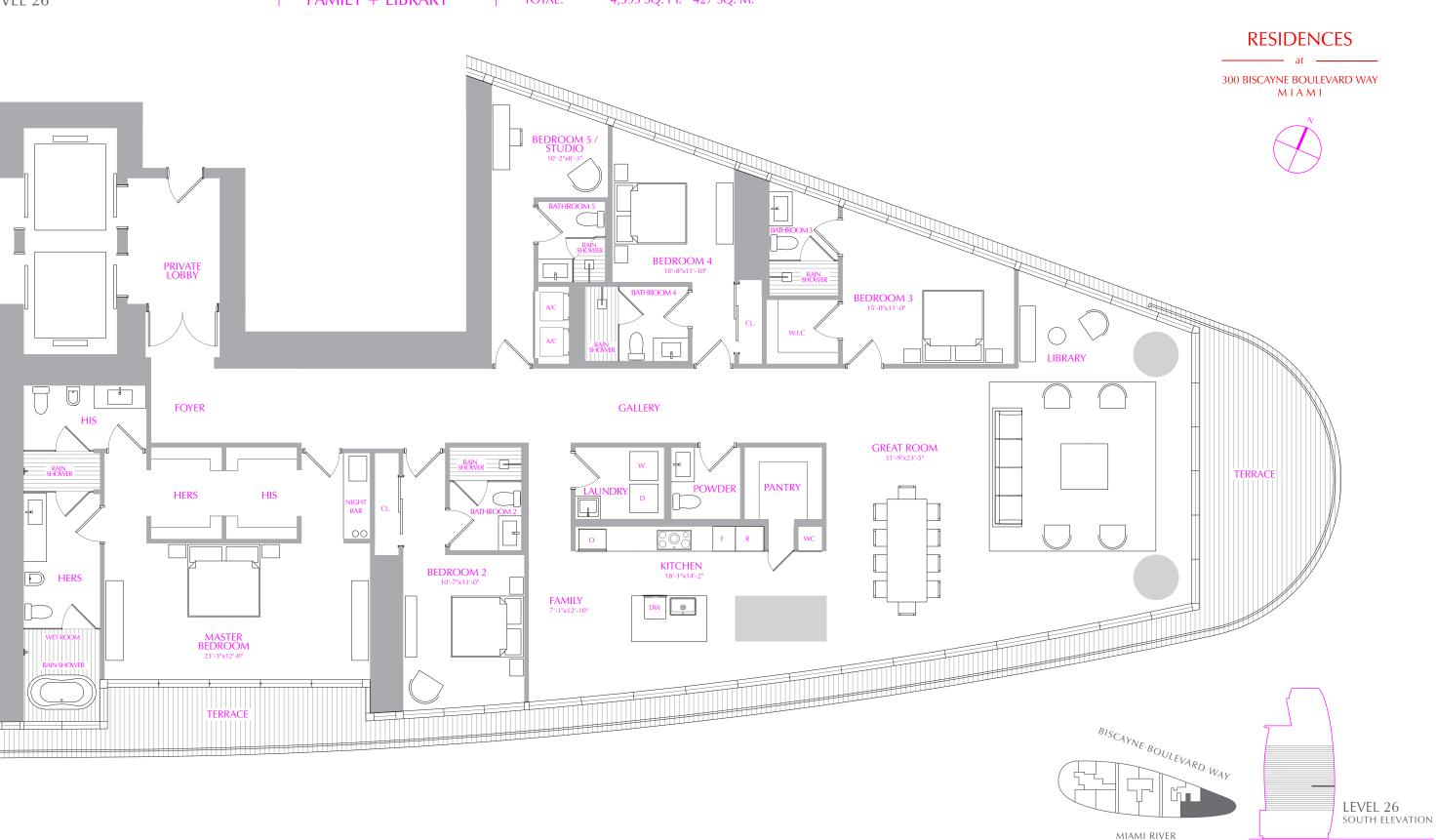




PANORAMIC RESIDENCES **RESIDENCES 01** LEVEL 26

5 BEDROOMS 5.5 BATHROOMS FAMILY + LIBRARY **INTERIOR:** 3,971 SQ. FT. 369 SQ. M. **EXTERIOR:** 624 SQ. FT. 58 SQ. M. TOTAL: 4,595 SQ. FT. 427 SQ. M.





5 BEDROOMS 5.5 BATHROOMS FAMILY + LIBRARY **INTERIOR:** 3,978 SQ. FT. 370 SQ. M. **EXTERIOR:** 624 SQ. FT. 58 SQ. M. TOTAL: 4,602 SQ. FT. 428 SQ. M.



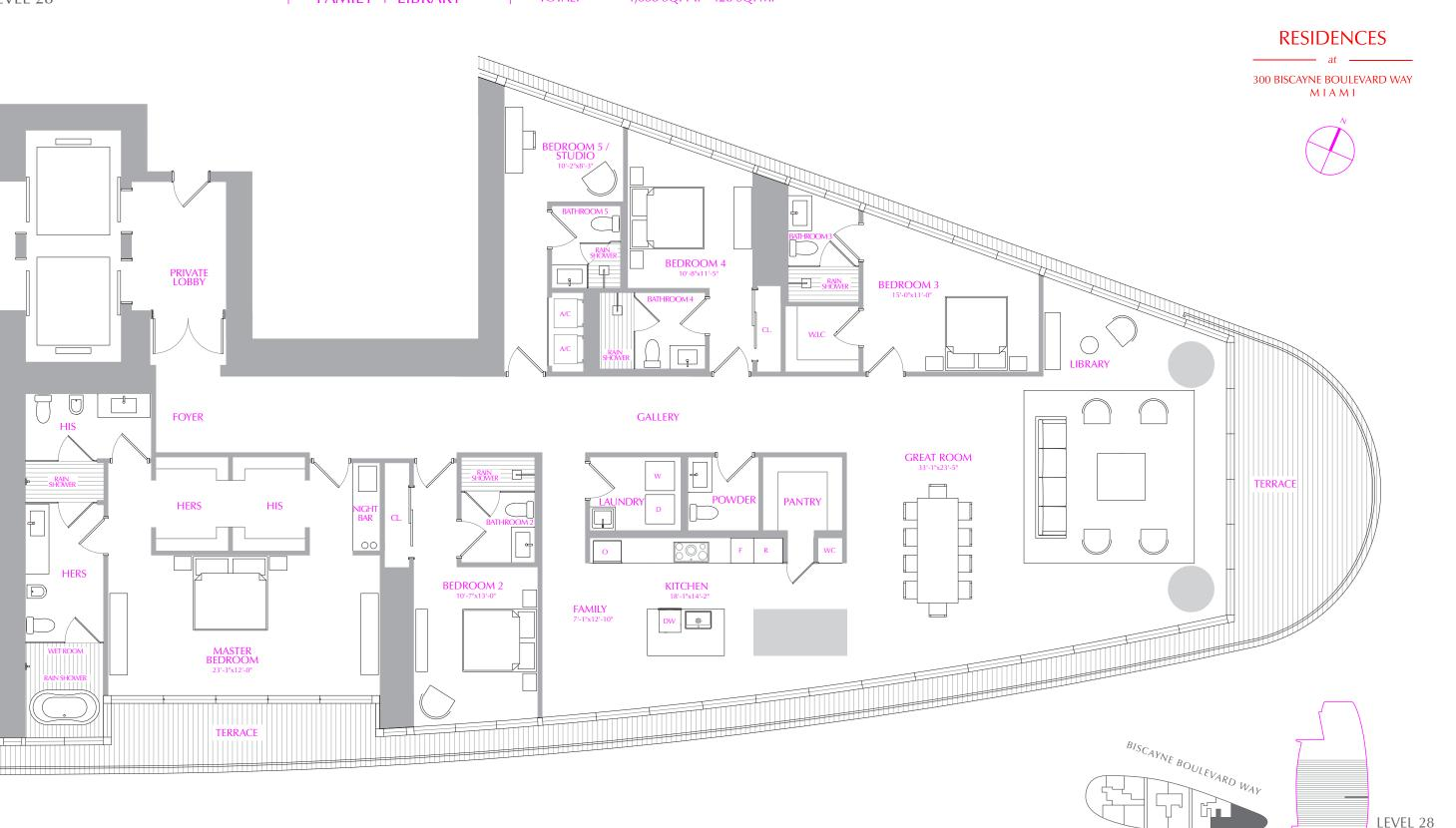




5 BEDROOMS 5.5 BATHROOMS FAMILY + LIBRARY **INTERIOR:** 3,984 SQ. FT. 370 SQ. M. **EXTERIOR:** 624 SQ. FT. 58 SQ. M. TOTAL: 4,608 SQ. FT. 428 SQ. M.



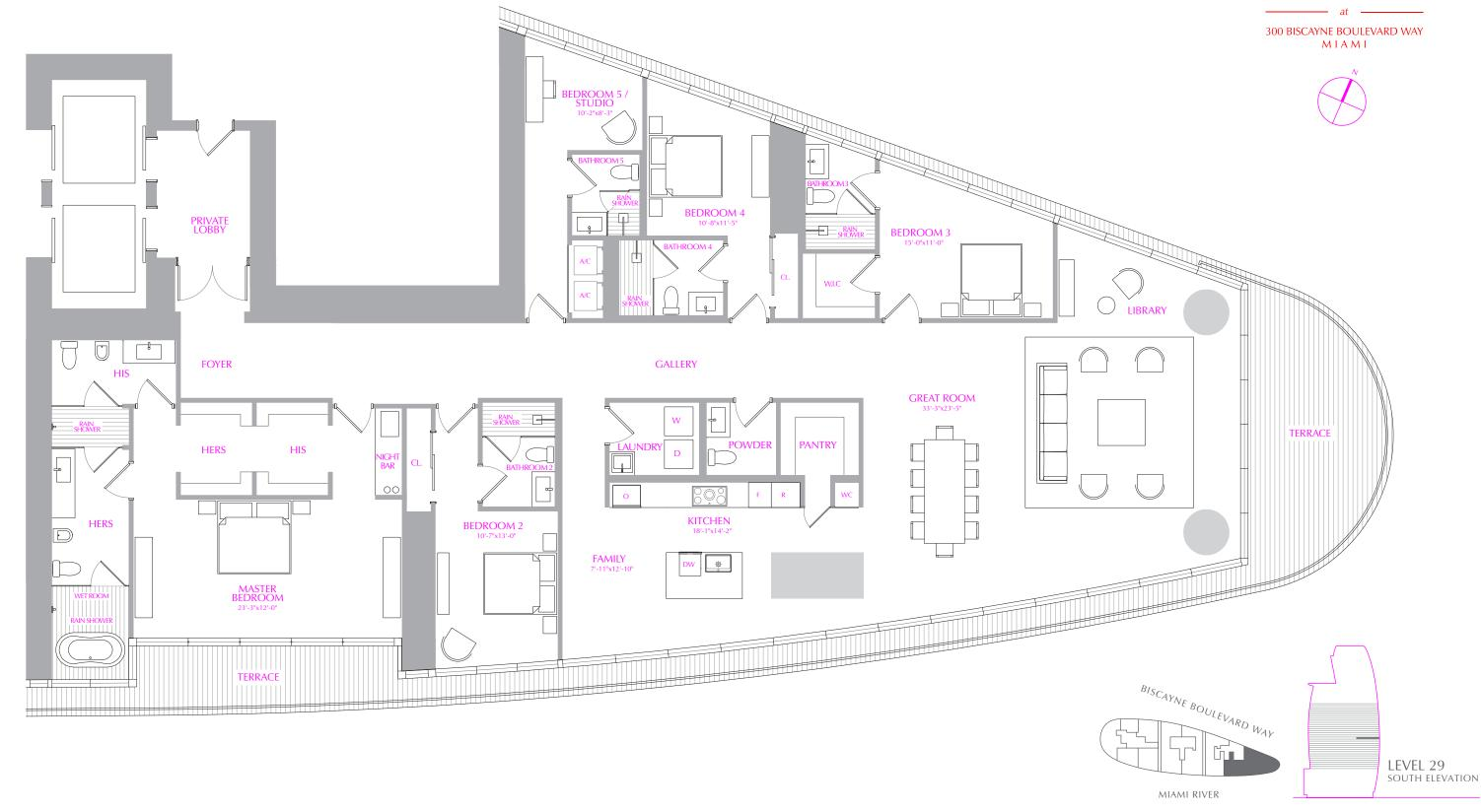
SOUTH ELEVATION



5 BEDROOMS 5.5 BATHROOMS FAMILY + LIBRARY **INTERIOR:** 3,990 SQ. FT. 371 SQ. M. **EXTERIOR:** 624 SQ. FT. 58 SQ. M. TOTAL: 4,614 SQ. FT. 429 SQ. M.



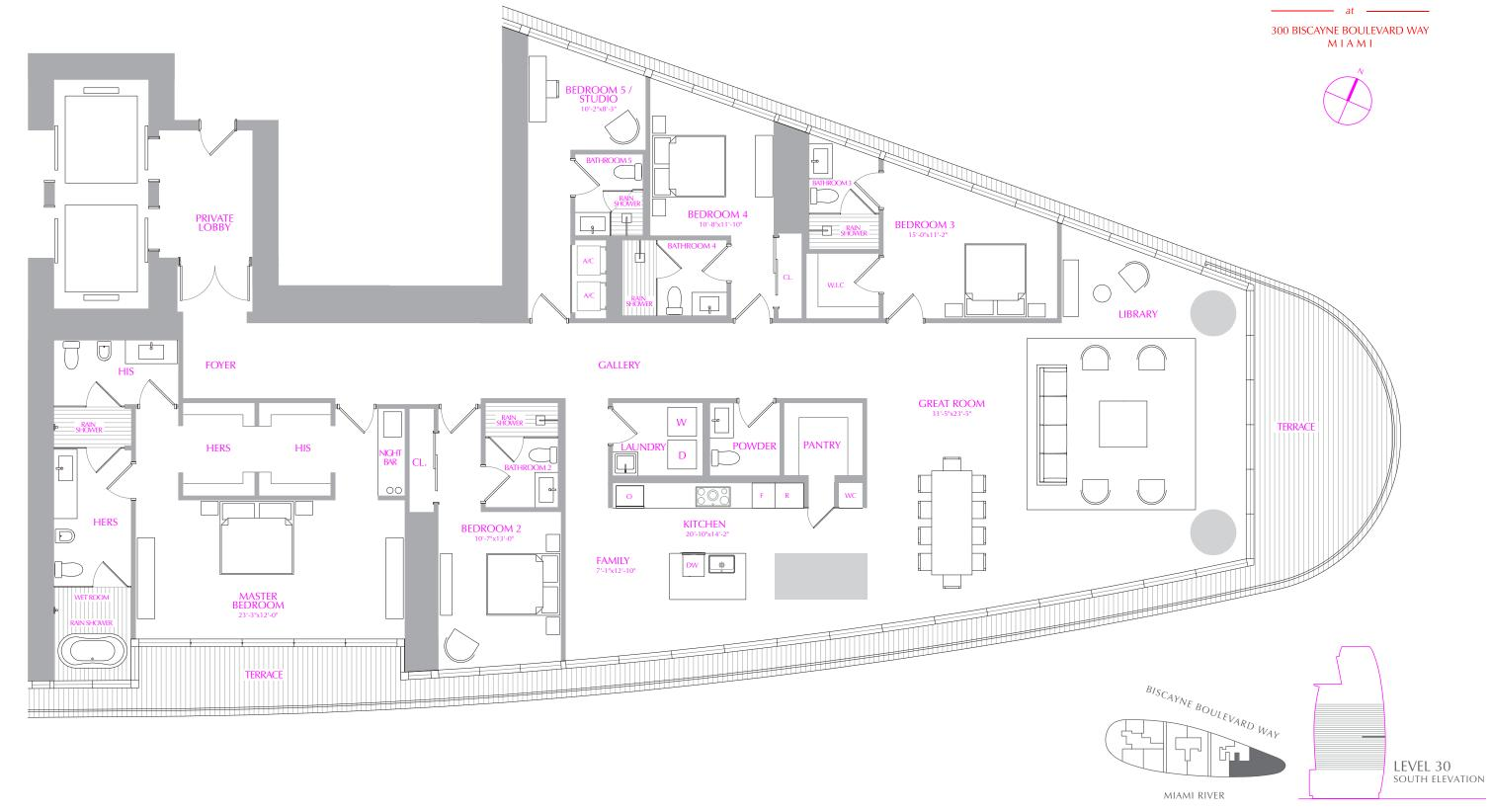




5 BEDROOMS 5.5 BATHROOMS FAMILY + LIBRARY **INTERIOR:** 3,993 SQ. FT. 371 SQ. M. **EXTERIOR:** 624 SQ. FT. 58 SQ. M. TOTAL: 4,617 SQ. FT. 429 SQ. M.



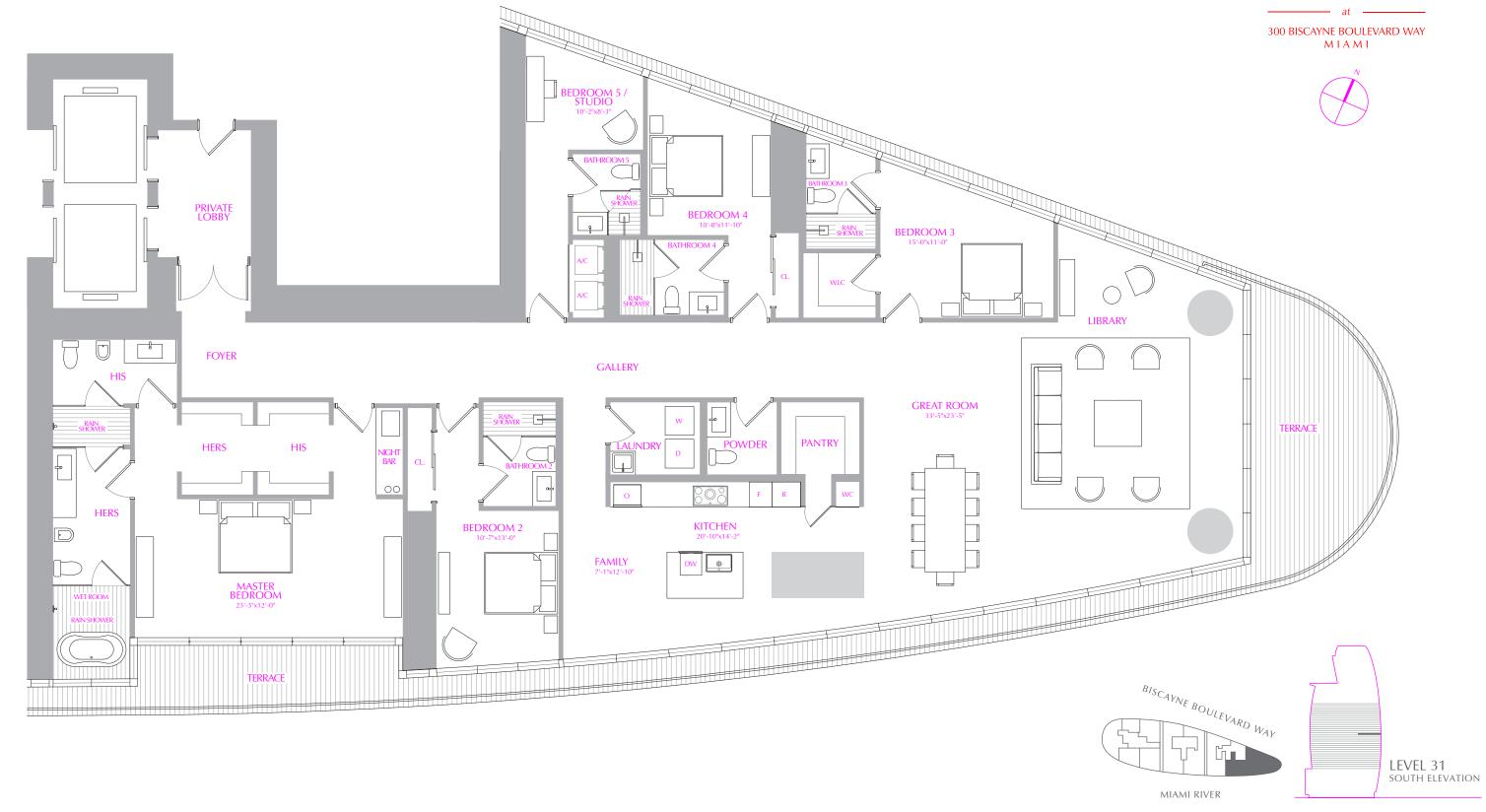




5 BEDROOMS 5.5 BATHROOMS FAMILY + LIBRARY **INTERIOR:** 3,994 SQ. FT. 371 SQ. M. **EXTERIOR:** 627 SQ. FT. 58 SQ. M. TOTAL: 4,621 SQ. FT. 429 SQ. M.



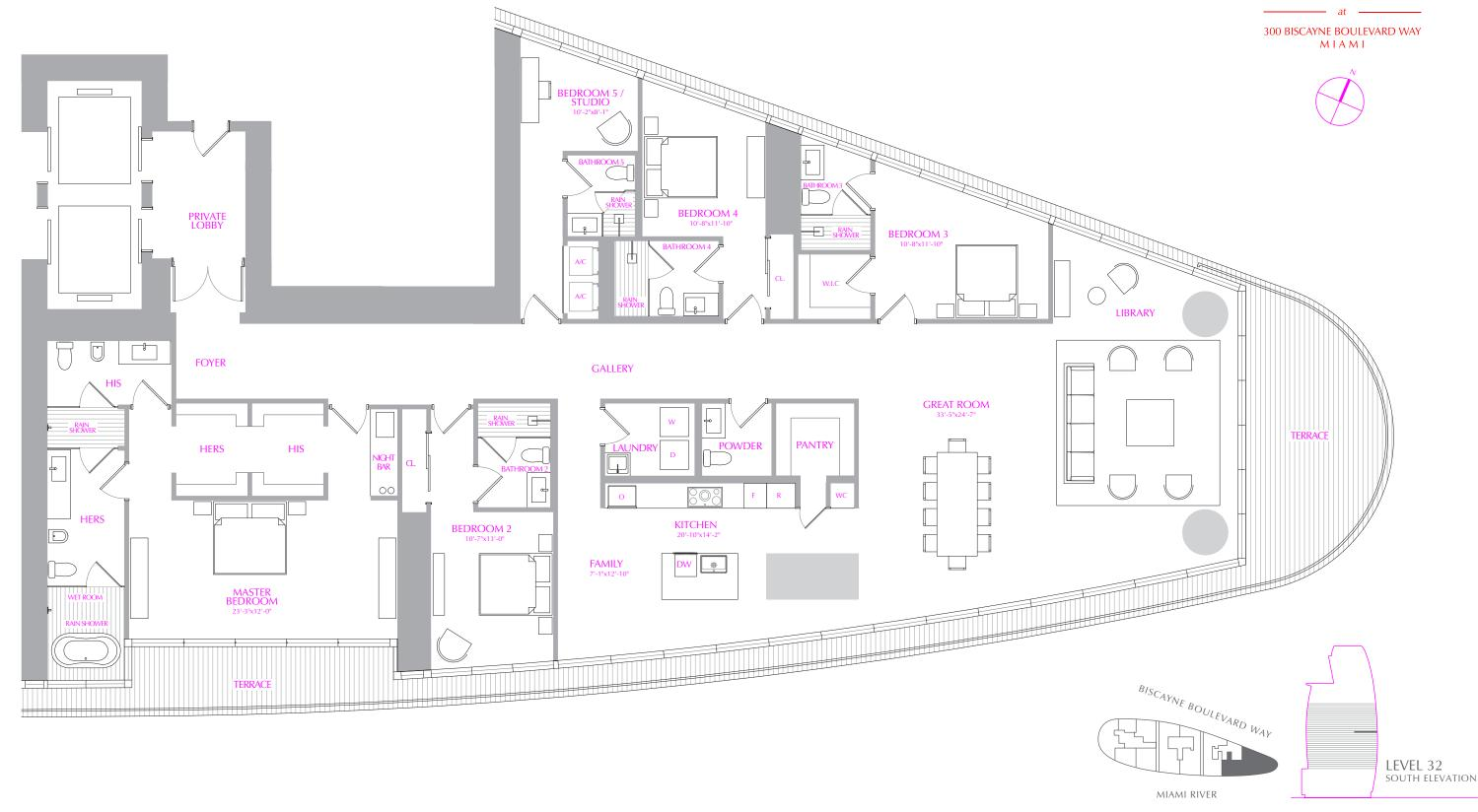




5 BEDROOMS 5.5 BATHROOMS FAMILY + LIBRARY **INTERIOR:** 3,994 SQ. FT. 371 SQ. M. **EXTERIOR:** 627 SQ. FT. 58 SQ. M. TOTAL: 4,621 SQ. FT. 429 SQ. M.



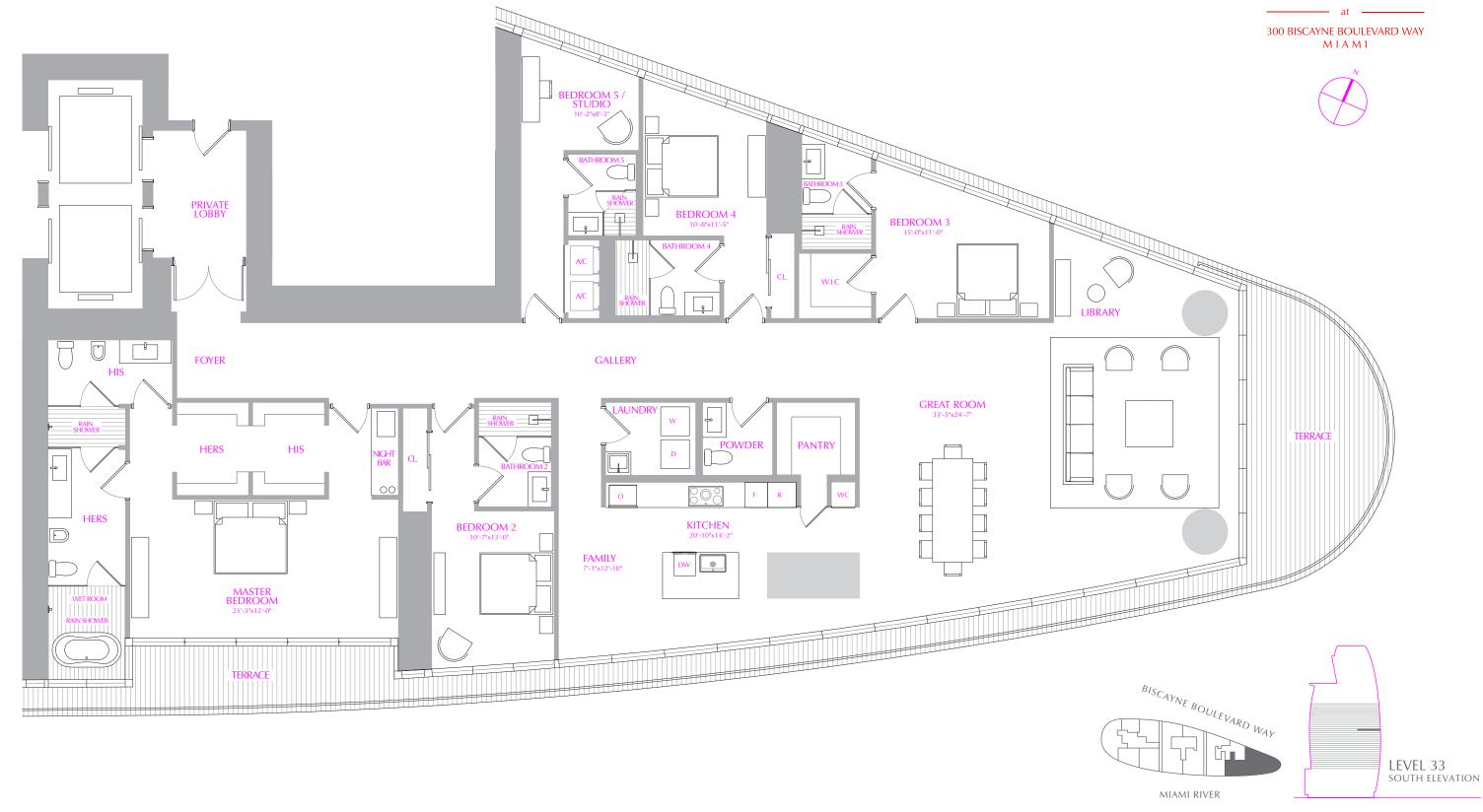




5 BEDROOMS 5.5 BATHROOMS FAMILY + LIBRARY **INTERIOR:** 3,994 SQ. FT. 371 SQ. M. **EXTERIOR:** 627 SQ. FT. 58 SQ. M. TOTAL: 4,621 SQ. FT. 429 SQ. M.





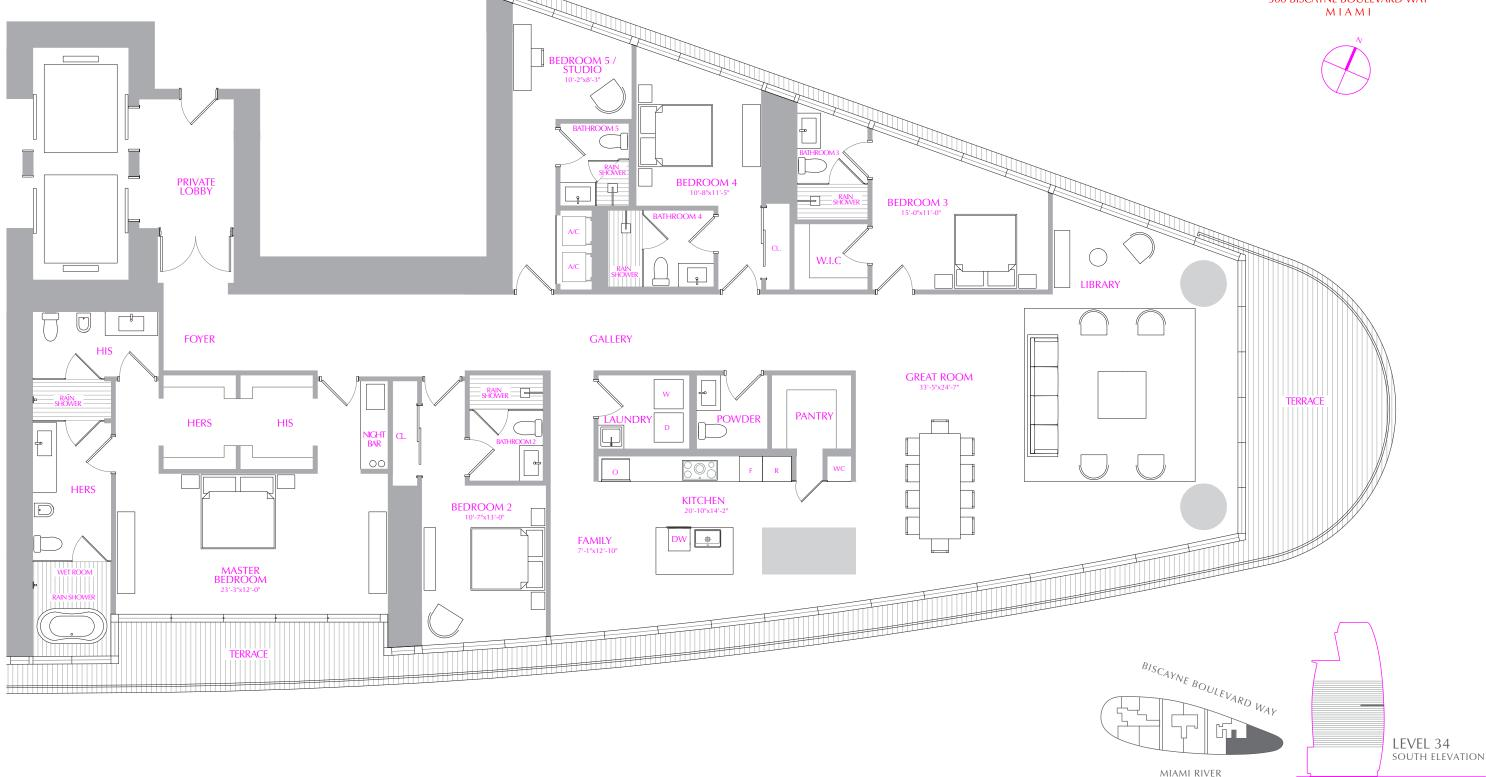


5 BEDROOMS 5.5 BATHROOMS FAMILY + LIBRARY **INTERIOR:** 3,993 SQ. FT. 371 SQ. M. **EXTERIOR:** 627 SQ. FT. 58 SQ. M. TOTAL: 4,620 SQ. FT. 429 SQ. M.





300 BISCAYNE BOULEVARD WAY

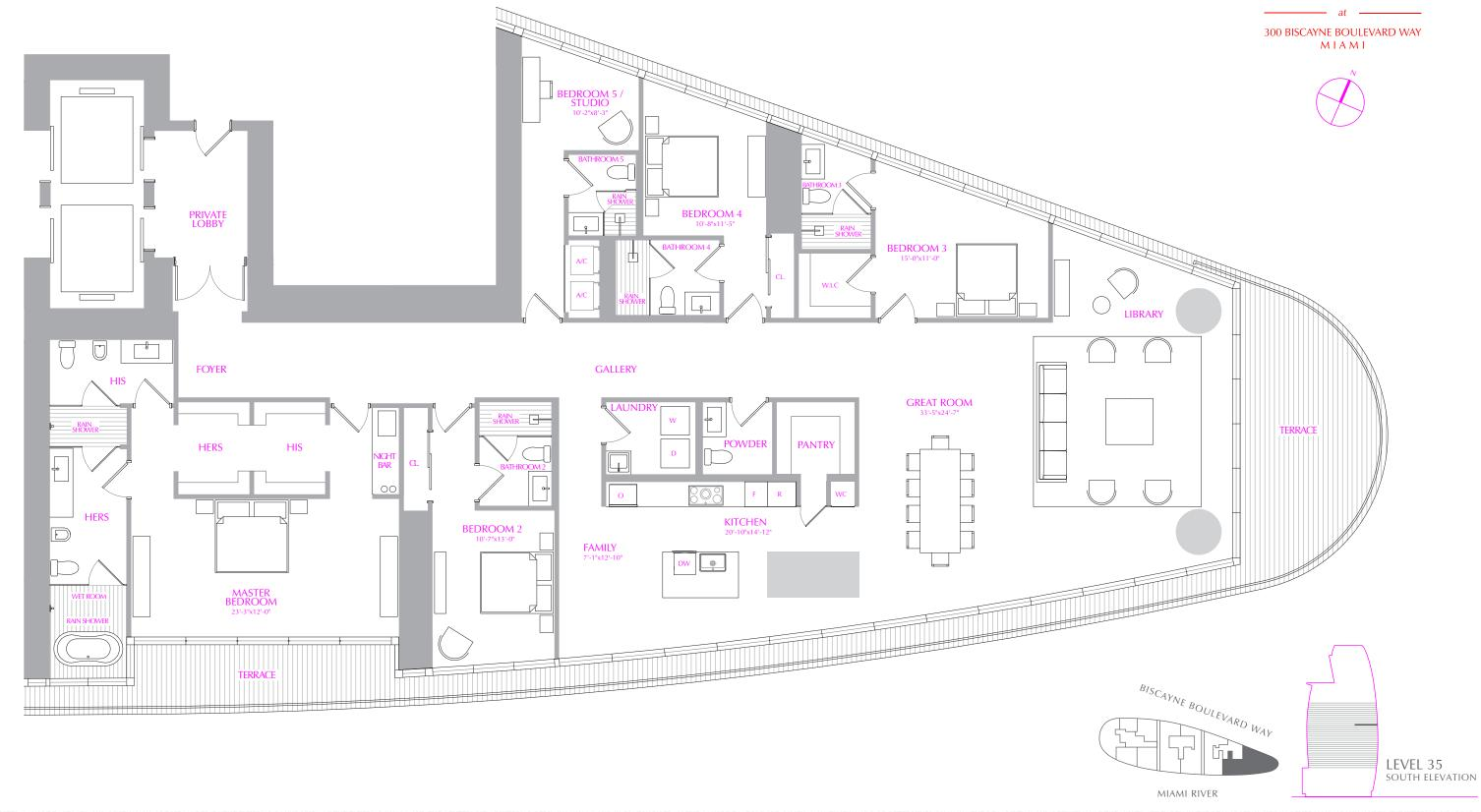




5 BEDROOMS 5.5 BATHROOMS FAMILY + LIBRARY **INTERIOR:** 3,984 SQ. FT. 370 SQ. M. **EXTERIOR:** 627 SQ. FT. 58 SQ. M. TOTAL: 4,611 SQ. FT. 428 SQ. M.





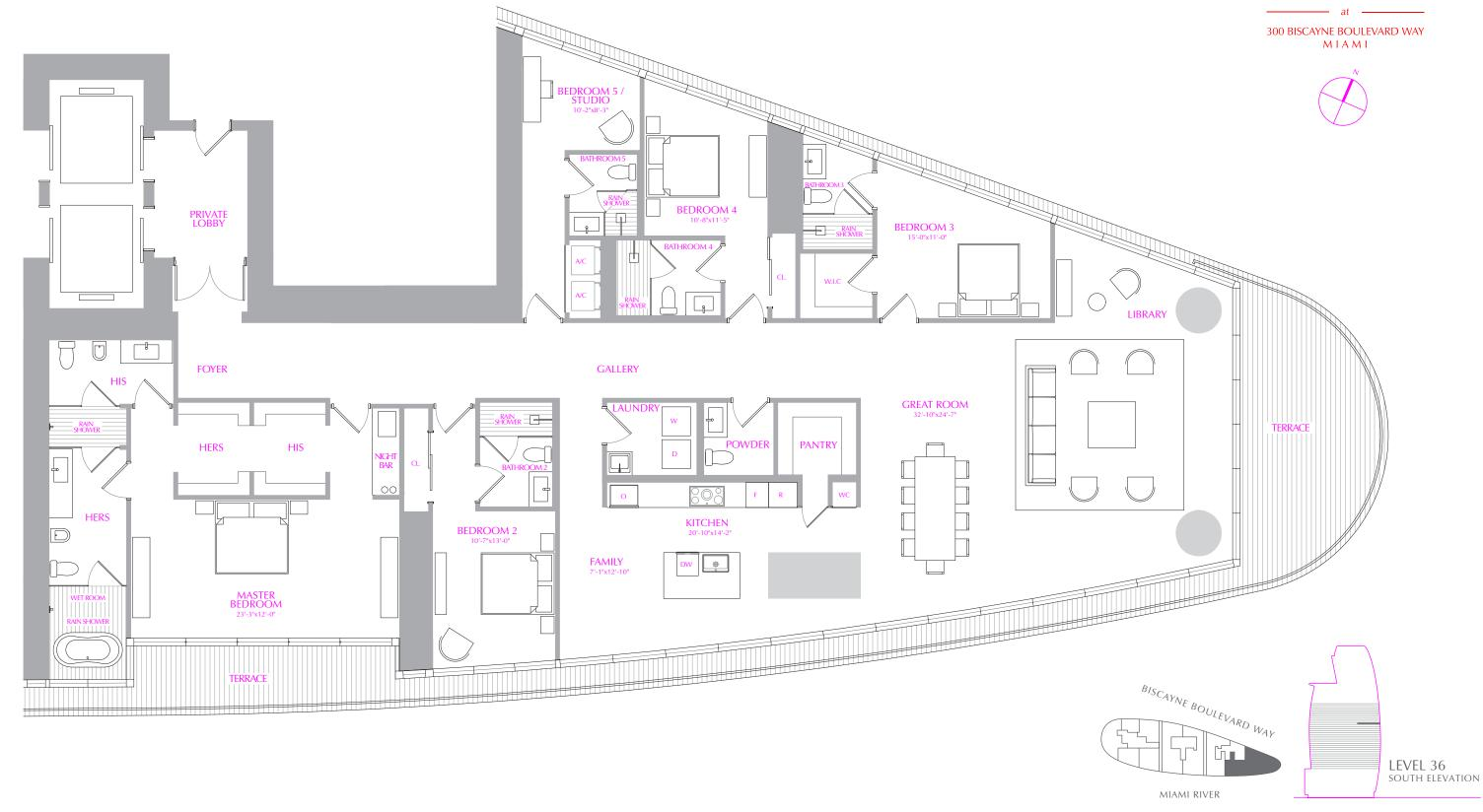


PANORAMIC RESIDENCES **RESIDENCES 01** LEVEL 36

5 BEDROOMS 5.5 BATHROOMS FAMILY + LIBRARY **INTERIOR:** 3,978 SQ. FT. 370 SQ. M. **EXTERIOR:** 627 SQ. FT. 58 SQ. M. TOTAL: 4,605 SQ. FT. 428 SQ. M.



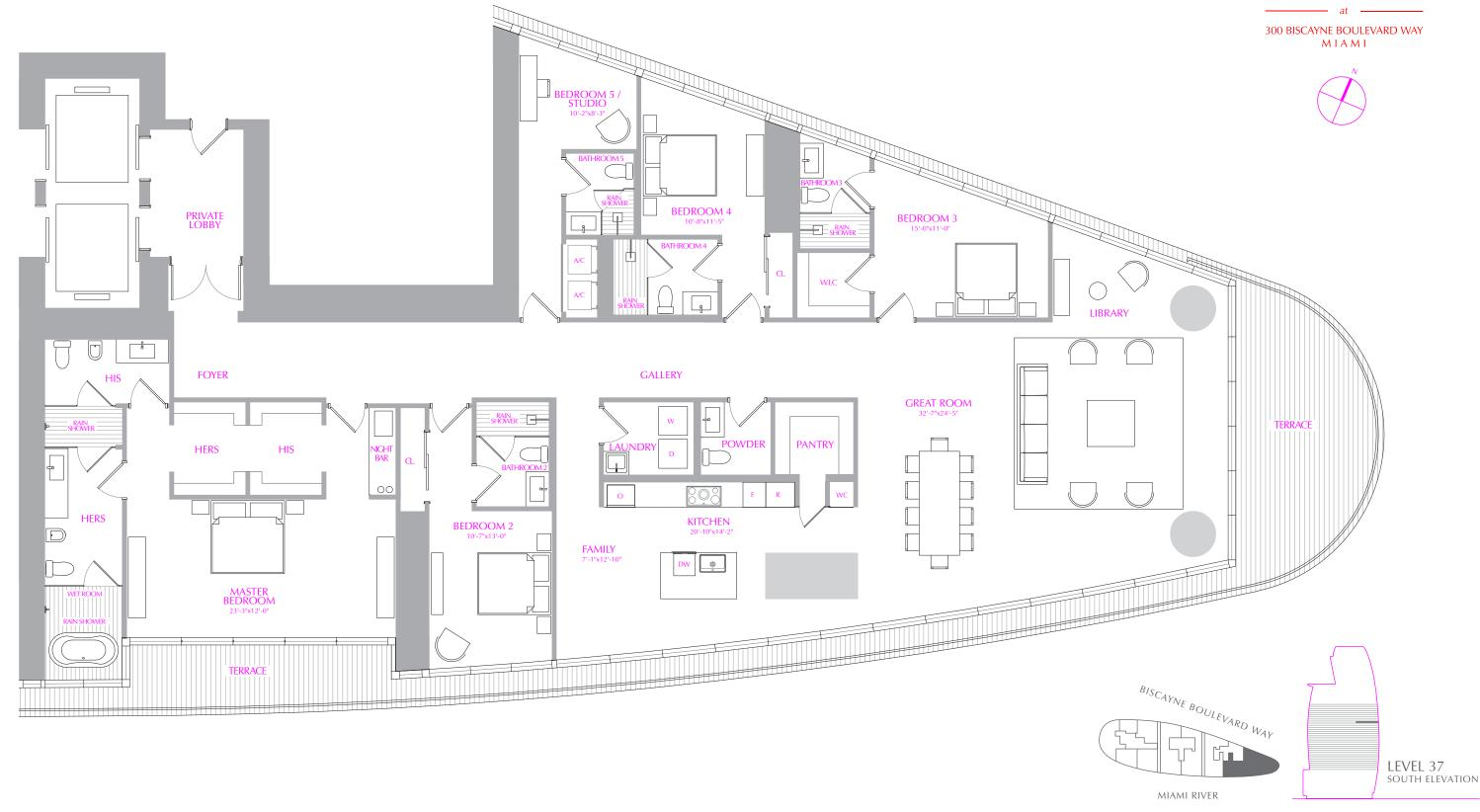




5 BEDROOMS 5.5 BATHROOMS FAMILY + LIBRARY **INTERIOR:** 3,971 SQ. FT. 369 SQ. M. **EXTERIOR:** 627 SQ. FT. 58 SQ. M. TOTAL: 4,598 SQ. FT. 427 SQ. M.



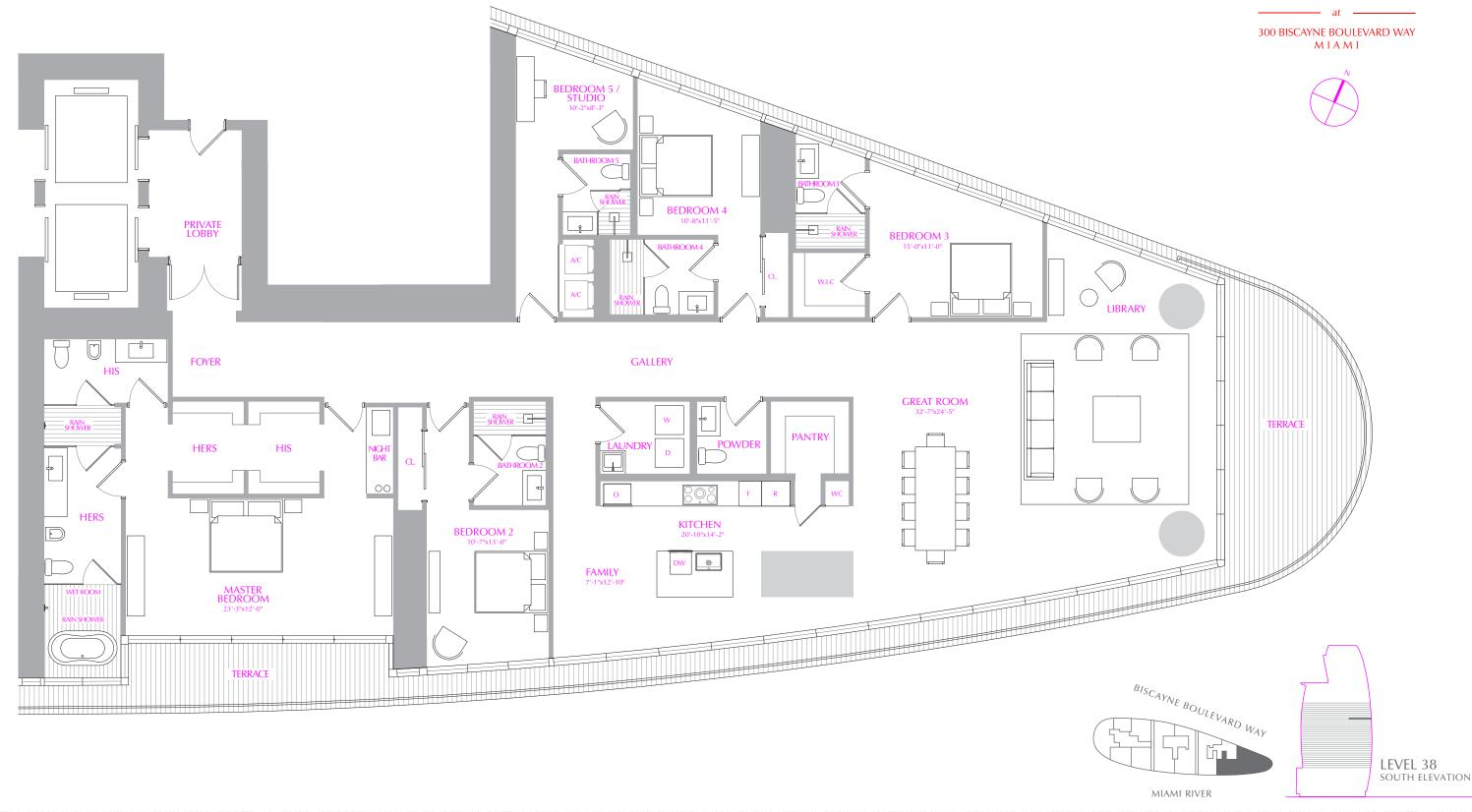




5 BEDROOMS 5.5 BATHROOMS FAMILY + LIBRARY **INTERIOR:** 3,962 SQ. FT. 368 SQ. M. **EXTERIOR:** 629 SQ. FT. 59 SQ. M. TOTAL: 4,591 SQ. FT. 427 SQ. M.



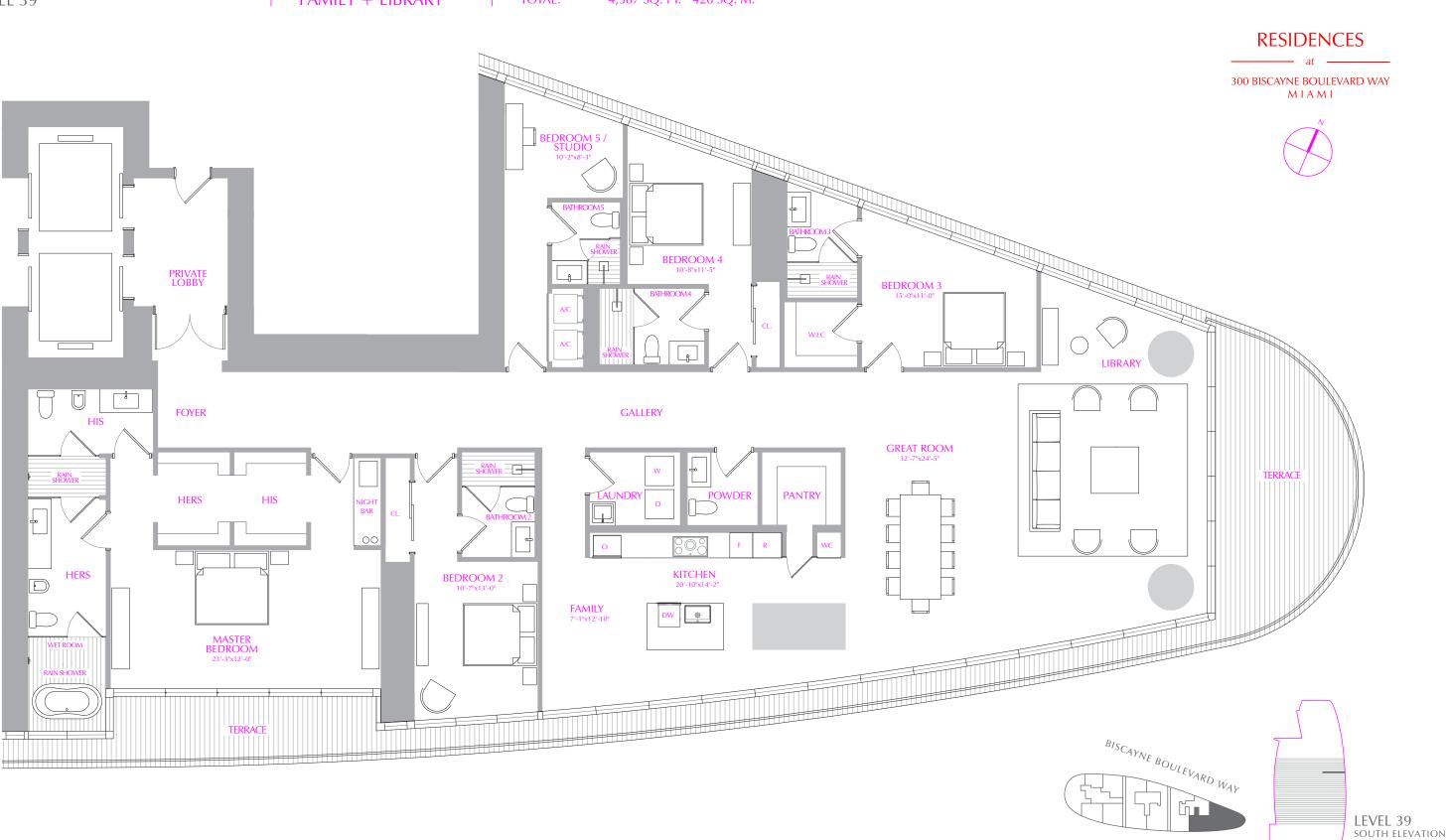
RESIDENCES



5 BEDROOMS 5.5 BATHROOMS FAMILY + LIBRARY **INTERIOR:** 3,951 SQ. FT. 367 SQ. M. **EXTERIOR:** 636 SQ. FT. 59 SQ. M. TOTAL: 4,587 SQ. FT. 426 SQ. M.

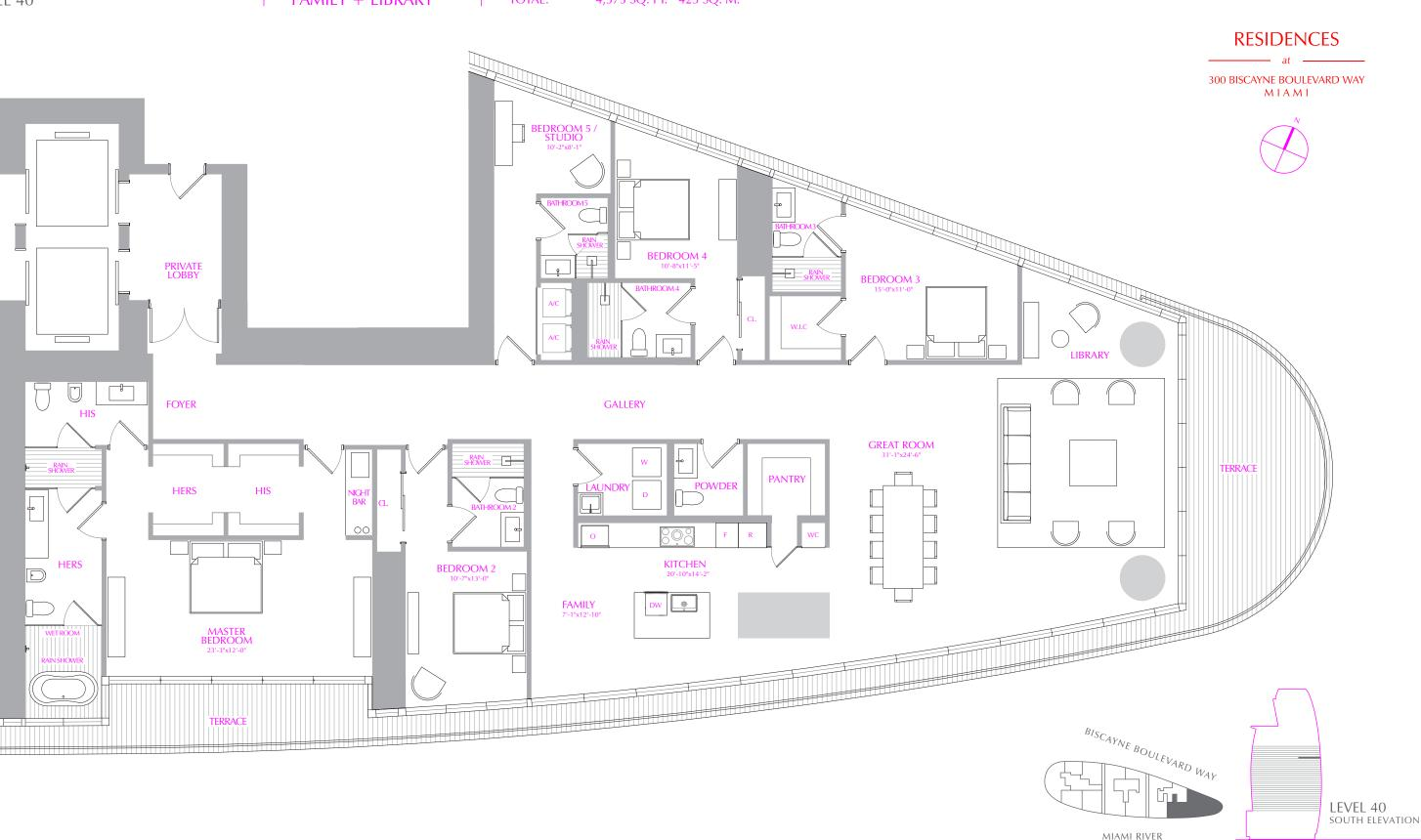


MIAMI RIVER



5 BEDROOMS 5.5 BATHROOMS FAMILY + LIBRARY **INTERIOR:** 3,935 SQ. FT. 365 SQ. M. **EXTERIOR:** 638 SQ. FT. 60 SQ. M. TOTAL: 4,573 SQ. FT. 425 SQ. M.

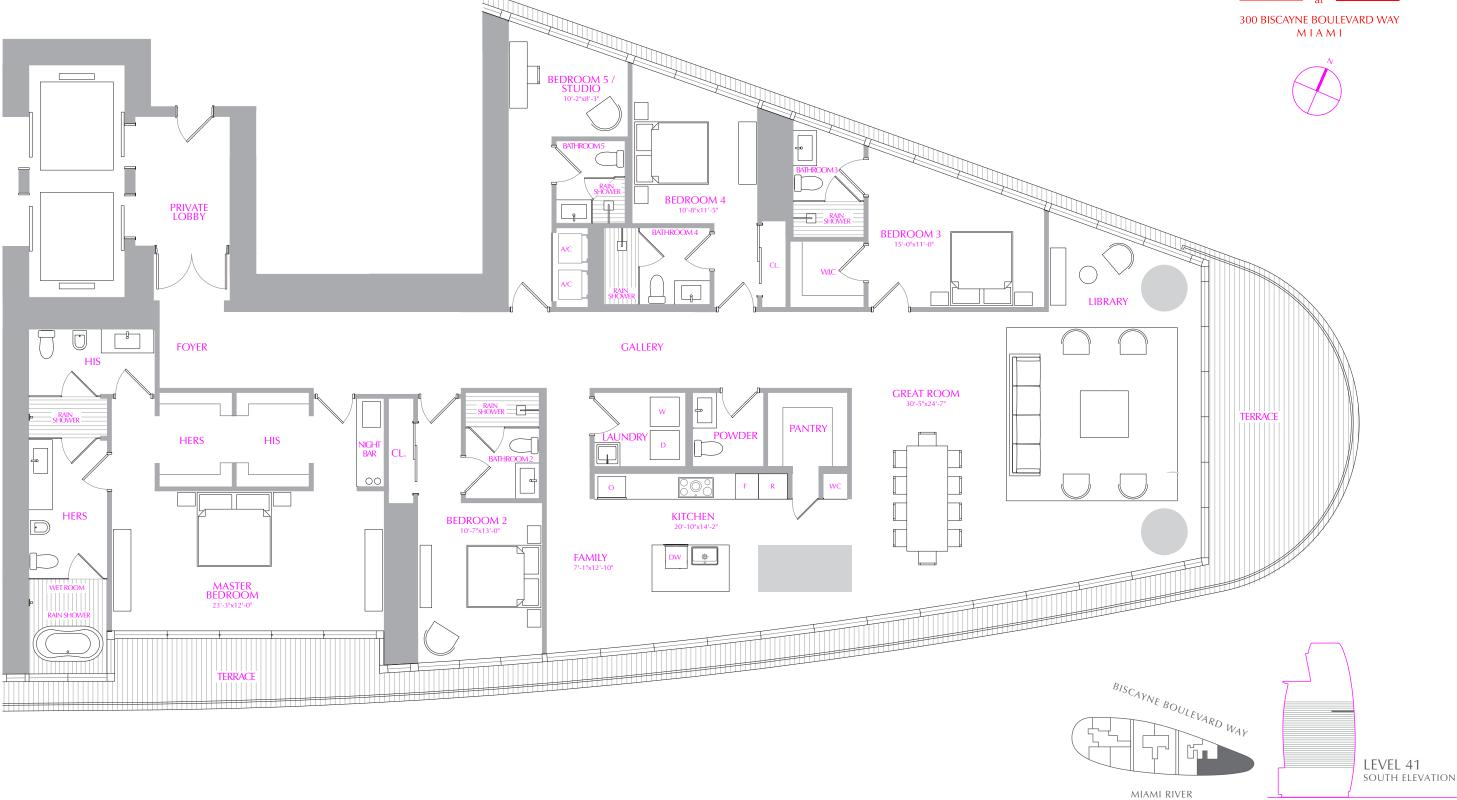




5 BEDROOMS 5.5 BATHROOMS FAMILY + LIBRARY **INTERIOR:** 3,916 SQ. FT. 364 SQ. M. **EXTERIOR:** 640 SQ. FT. 59 SQ. M. TOTAL: 4,556 SQ. FT. 423 SQ. M.





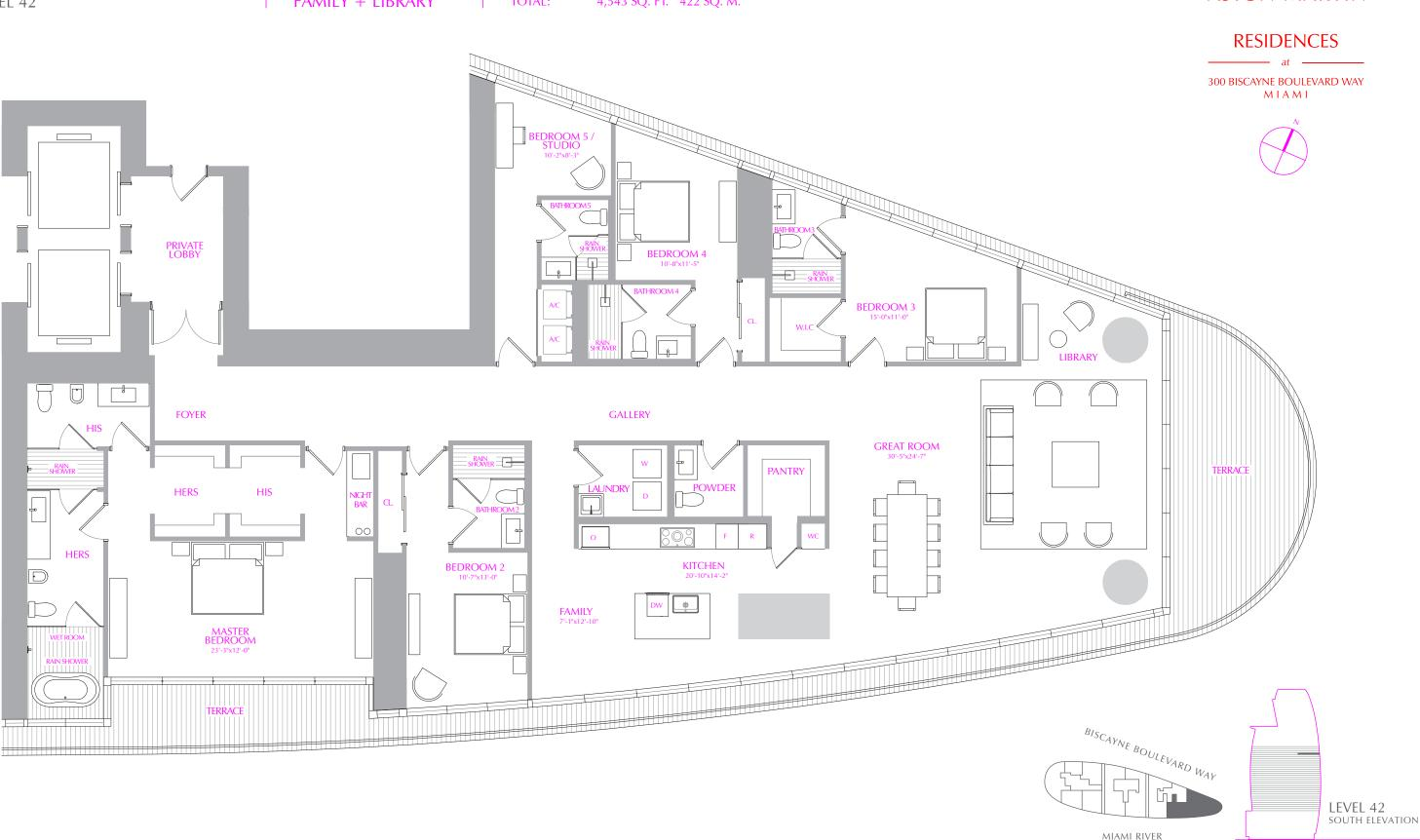




PANORAMIC RESIDENCES **RESIDENCES 01** LEVEL 42

5 BEDROOMS 5.5 BATHROOMS FAMILY + LIBRARY **INTERIOR:** 3,901 SQ. FT. 362 SQ. M. **EXTERIOR:** 642 SQ. FT. 60 SQ. M. TOTAL: 4,543 SQ. FT. 422 SQ. M.



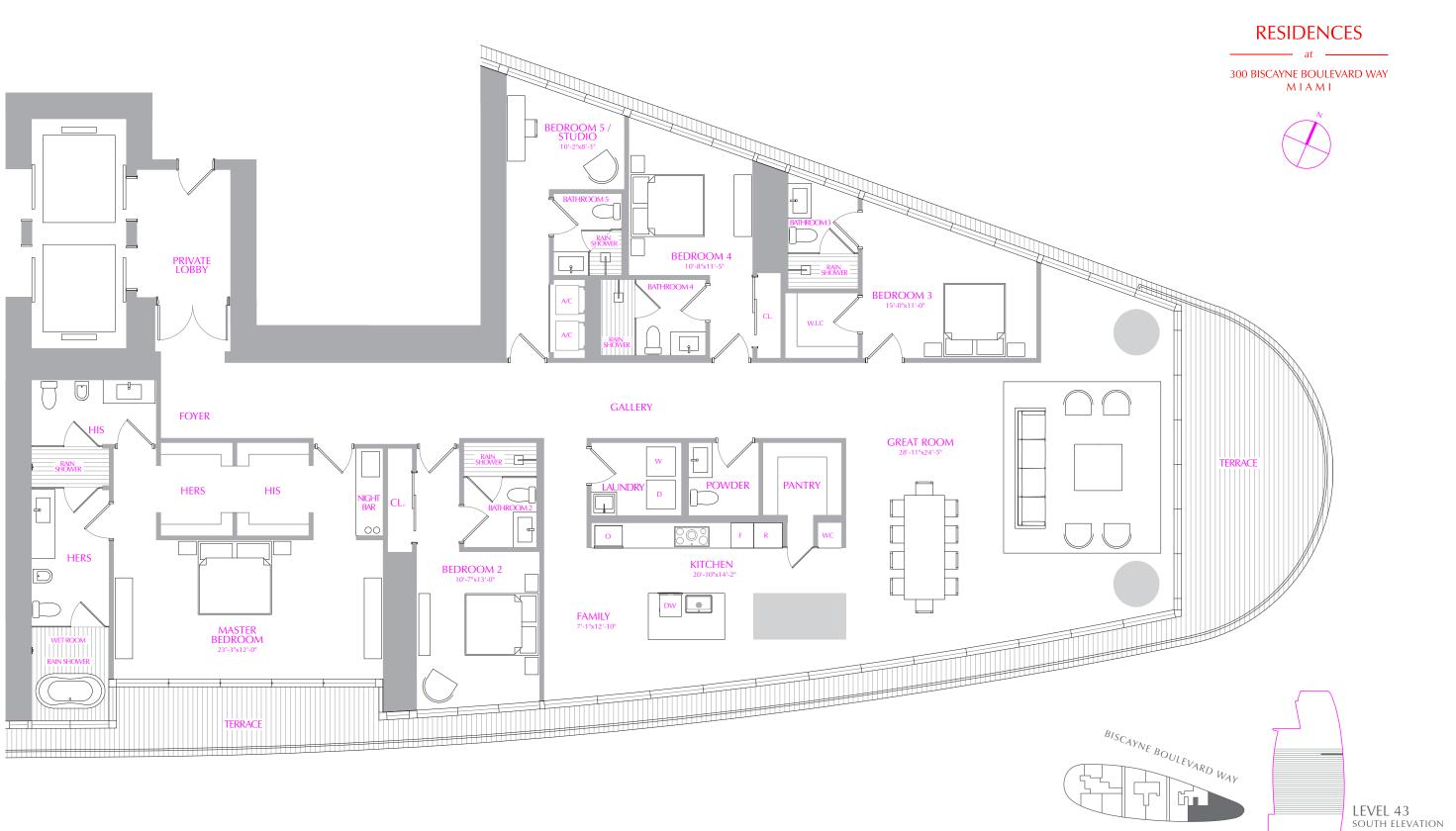


5 BEDROOMS 5.5 BATHROOMS **FAMILY**

INTERIOR: 3,878 SQ. FT. 360 SQ. M. **EXTERIOR:** 648 SQ. FT. 60 SQ. M. TOTAL: 4,526 SQ. FT. 420 SQ. M.



MIAMI RIVER

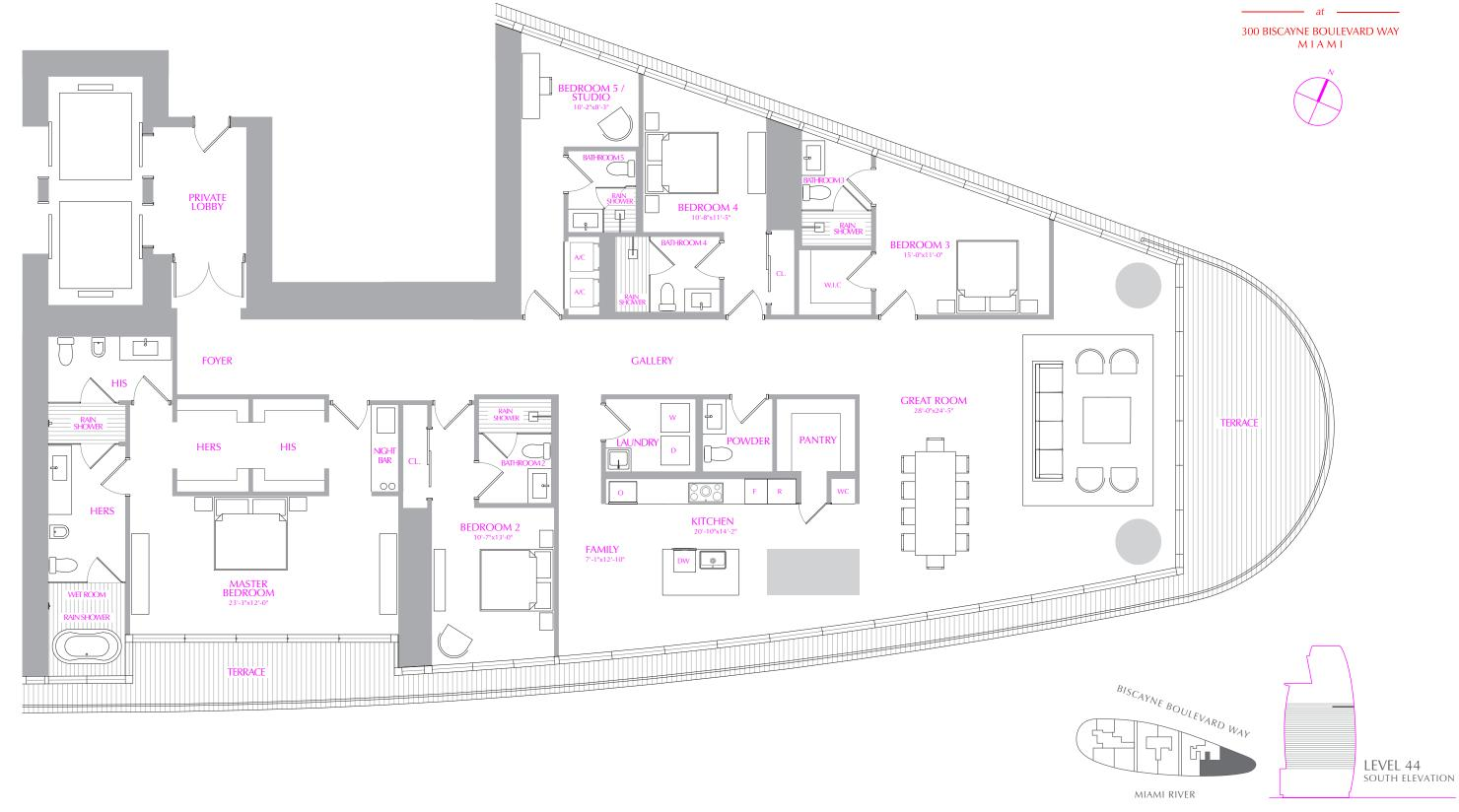


5 BEDROOMS 5.5 BATHROOMS **FAMILY**

INTERIOR: 3,854 SQ. FT. 358 SQ. M. **EXTERIOR:** 649 SQ. FT. 60 SQ. M. TOTAL: 4,503 SQ. FT. 418 SQ. M.



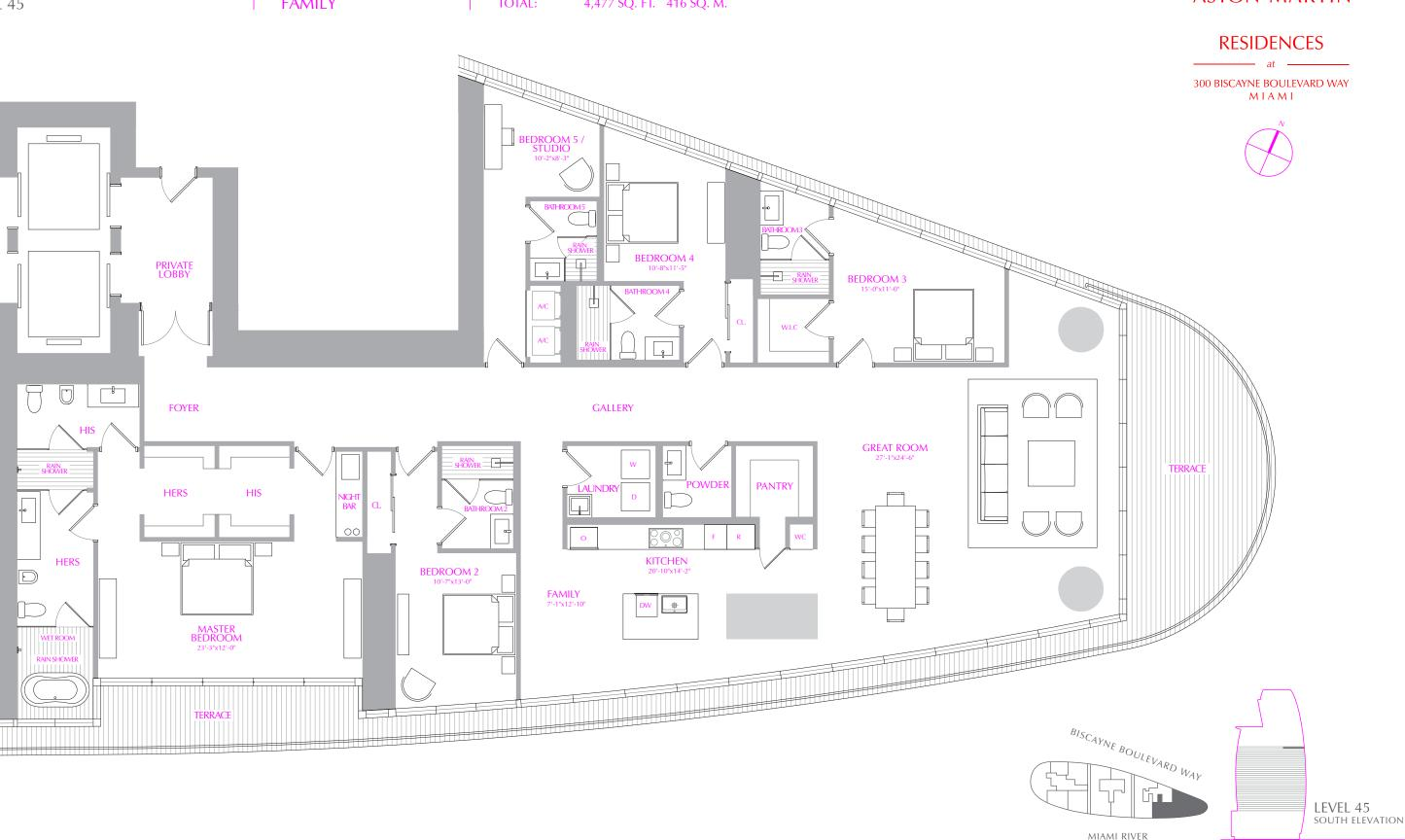




5 BEDROOMS 5.5 BATHROOMS **FAMILY**

INTERIOR: 3,827 SQ. FT. 356 SQ. M. **EXTERIOR:** 650 SQ. FT. 60 SQ. M. TOTAL: 4,477 SQ. FT. 416 SQ. M.



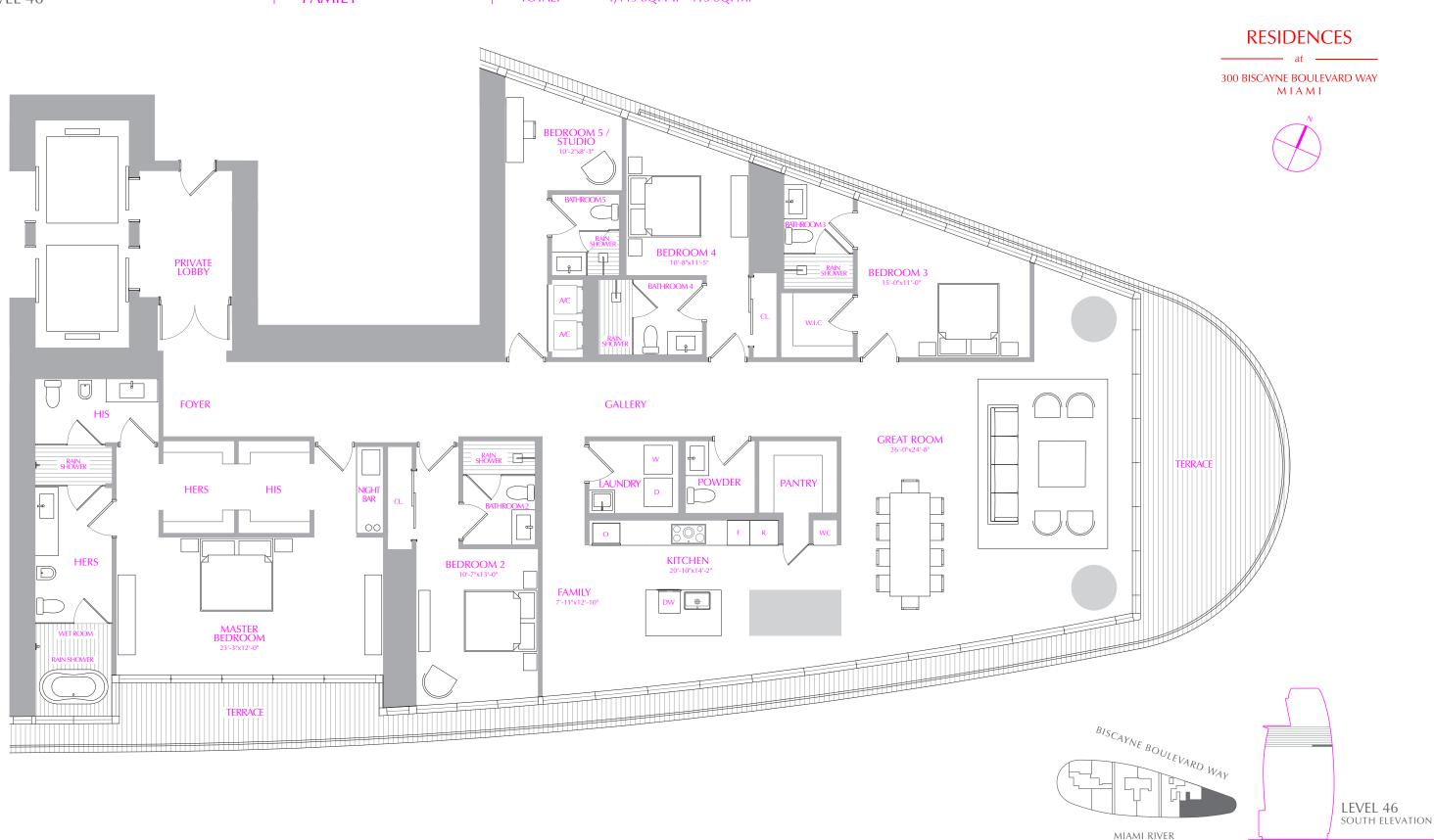


SKY RESIDENCES RESIDENCES 01 LEVEL 46

5 BEDROOMS 5.5 BATHROOMS **FAMILY**

INTERIOR: 3,798 SQ. FT. 353 SQ. M. **EXTERIOR:** 651 SQ. FT. 60 SQ. M. TOTAL: 4,449 SQ. FT. 413 SQ. M.

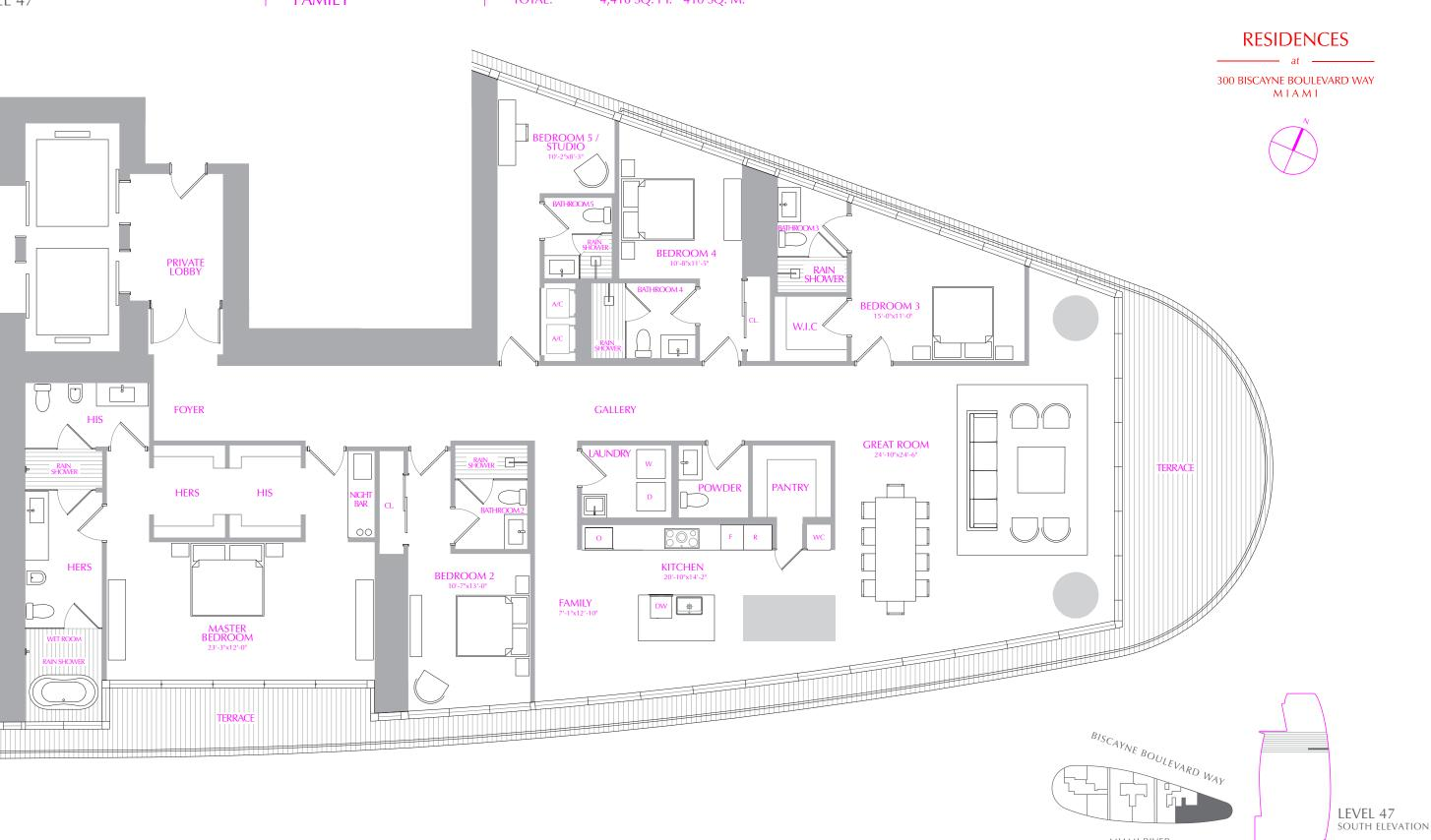




SKY RESIDENCES RESIDENCES 01

5 BEDROOMS 5.5 BATHROOMS **INTERIOR:** 3,764 SQ. FT. 350 SQ. M. **EXTERIOR:** 652 SQ. FT. 61 SQ. M. TOTAL: 4,416 SQ. FT. 410 SQ. M.

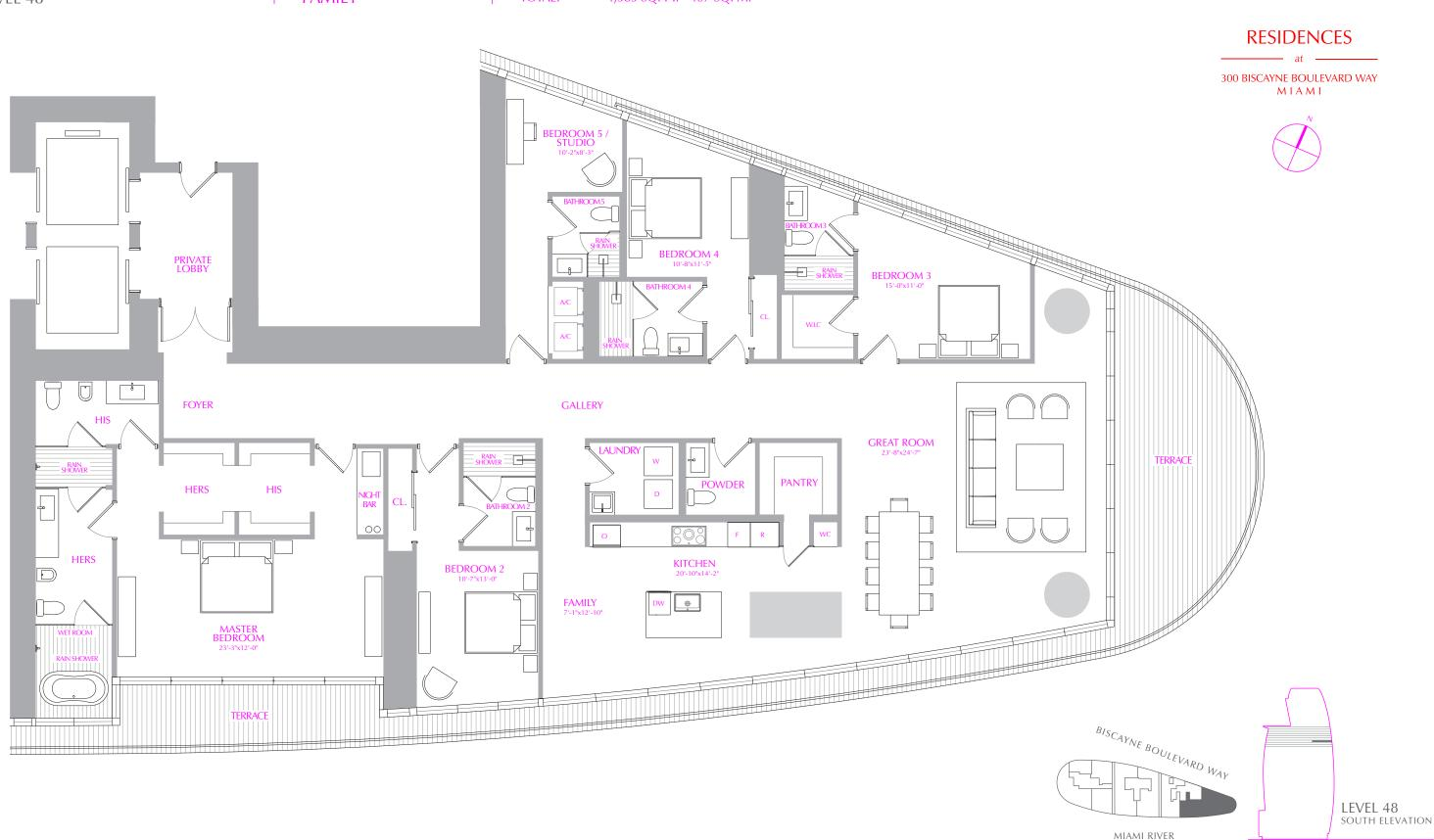




SKY RESIDENCES RESIDENCES 01 LEVEL 48

5 BEDROOMS 5.5 BATHROOMS **INTERIOR:** 3,731 SQ. FT. 346 SQ. M. **EXTERIOR:** 654 SQ. FT. 61 SQ. M. TOTAL: 4,385 SQ. FT. 407 SQ. M.



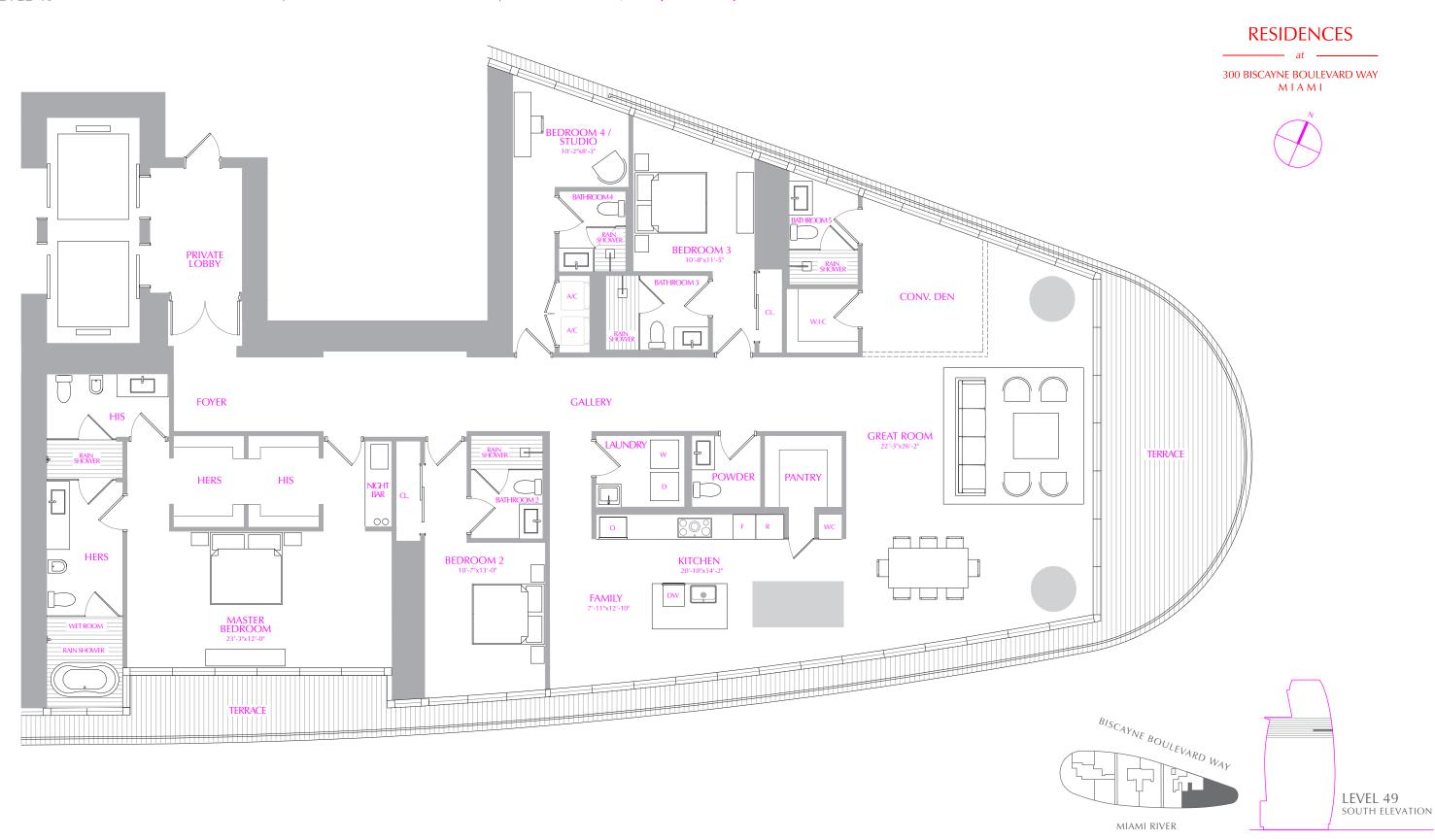


SKY RESIDENCES RESIDENCES 01

4 BEDROOMS 5.5 BATHROOMS CONV. DEN

INTERIOR: 3,689 SQ. FT. 343 SQ. M. **EXTERIOR:** 660 SQ. FT. 61 SQ. M. TOTAL: 4,349 SQ. FT. 404 SQ. M.



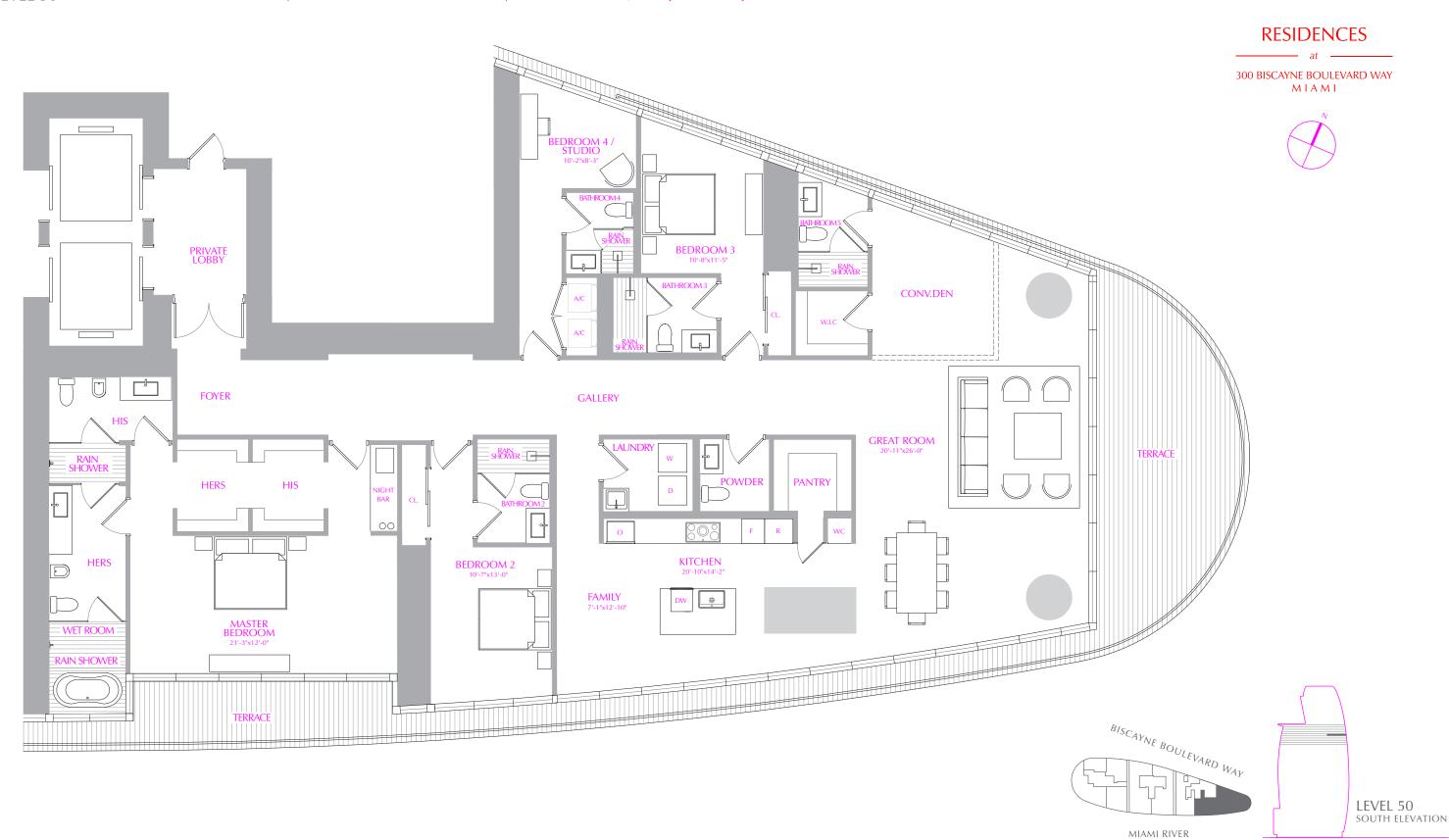




4 BEDROOMS 5.5 BATHROOMS CONV. DEN

INTERIOR: 3,645 SQ. FT. 338 SQ. M. **EXTERIOR:** 663 SQ. FT. 62 SQ. M. TOTAL: 4,308 SQ. FT. 400 SQ. M.





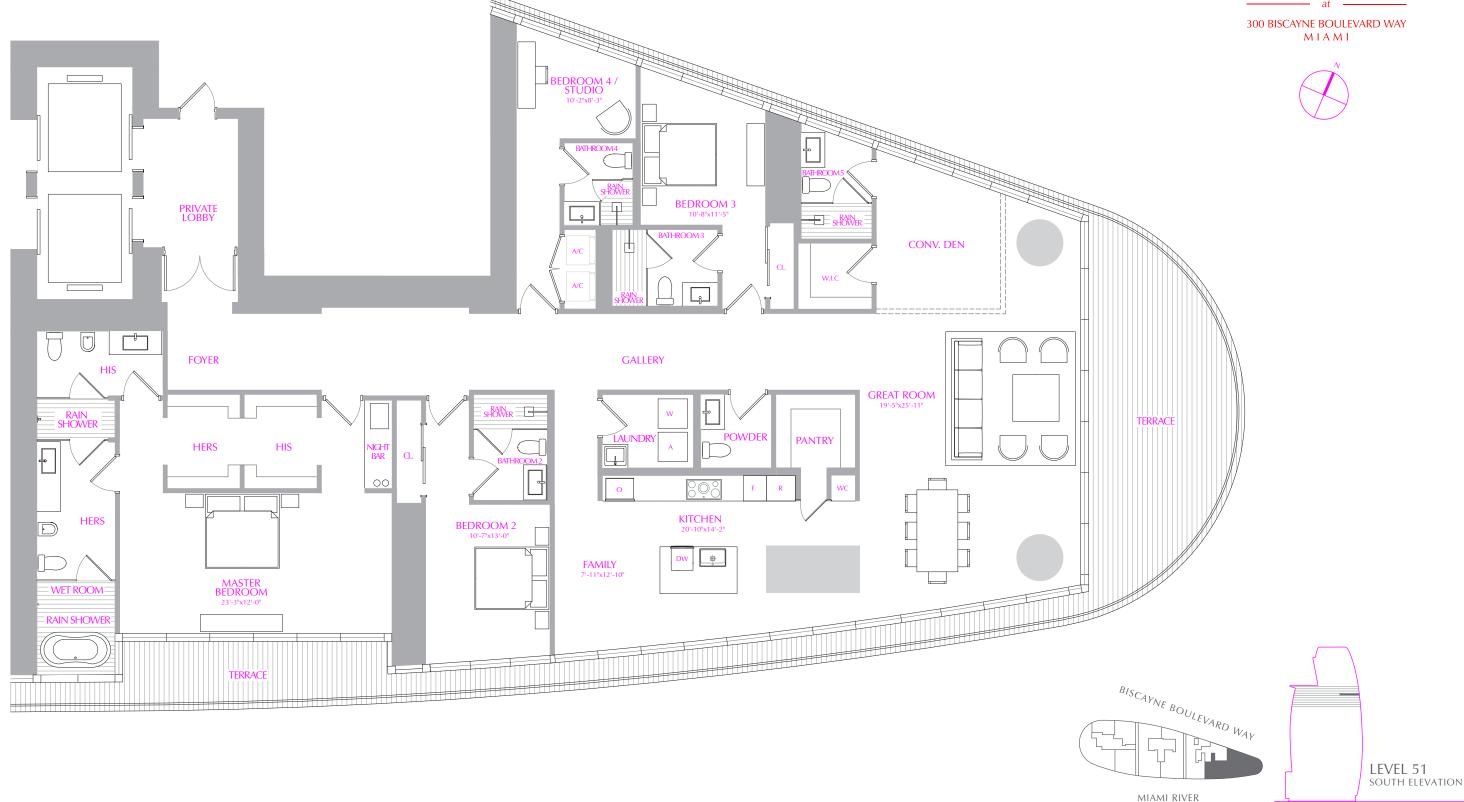


4 BEDROOMS 5.5 BATHROOMS CONV. DEN

INTERIOR: 3,601 SQ. FT. 334 SQ. M. **EXTERIOR:** 663 SQ. FT. 62 SQ. M. TOTAL: 4,264 SQ. FT. 396 SQ. M.







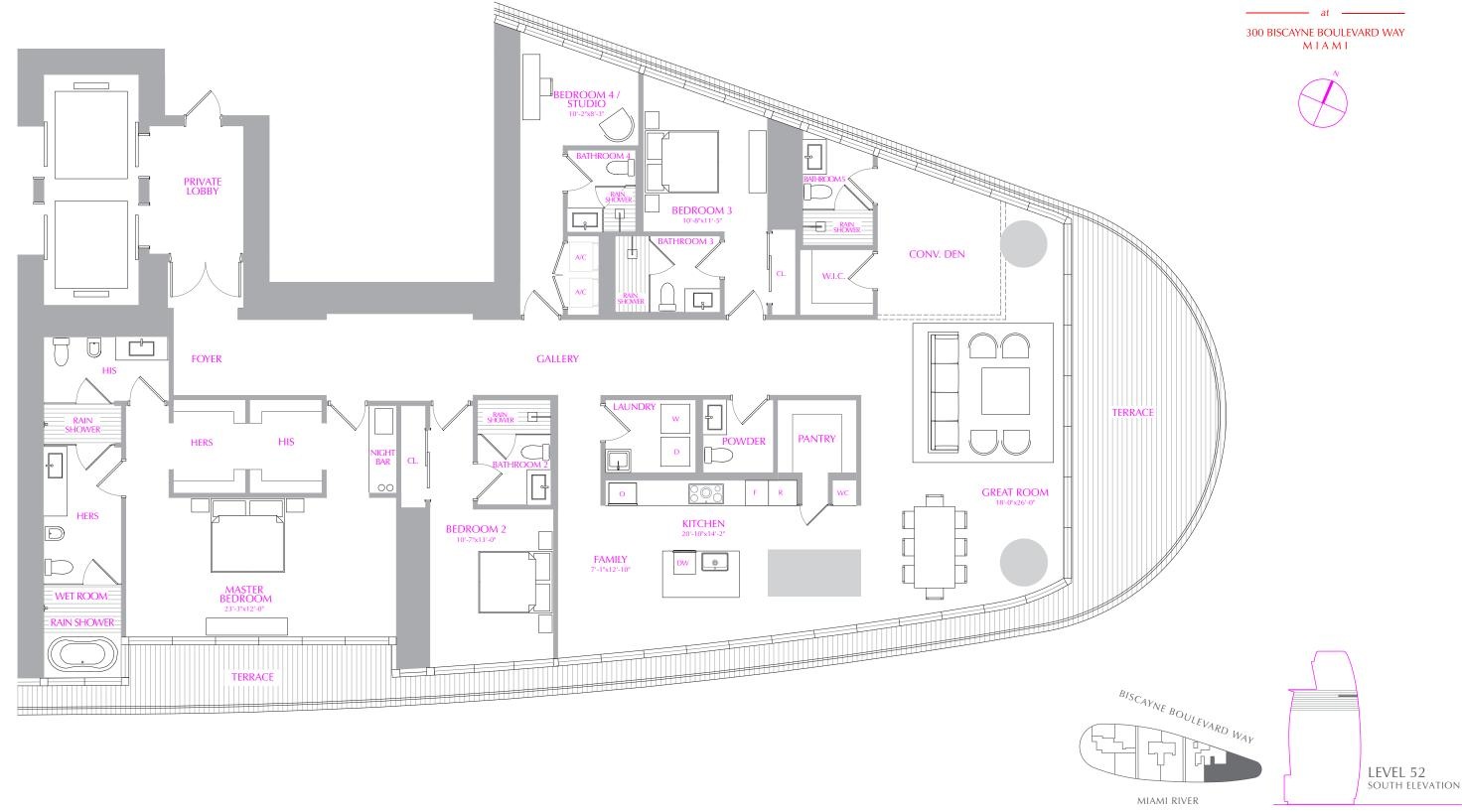
SKY RESIDENCES RESIDENCES 01

4 BEDROOMS 5.5 BATHROOMS CONV. DEN

INTERIOR: 3,555 SQ. FT. 330 SQ. M. **EXTERIOR:** 669 SQ. FT. 62 SQ. M. TOTAL: 4,224 SQ. FT. 392 SQ. M.



RESIDENCES



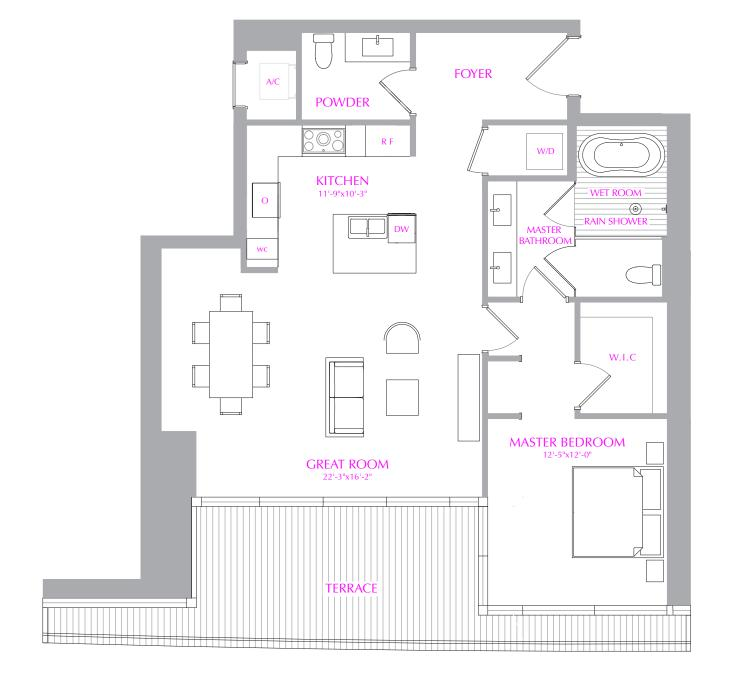


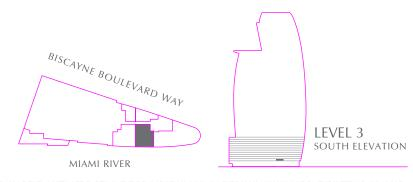
1 BEDROOMS 1.5 BATHROOMS **INTERIOR:** 1,248 SQ. FT. 116 SQ. M. **EXTERIOR:** 274 SQ. FT. 25 SQ. M. TOTAL: 1,522 SQ. FT. 141 SQ. M.



RESIDENCES







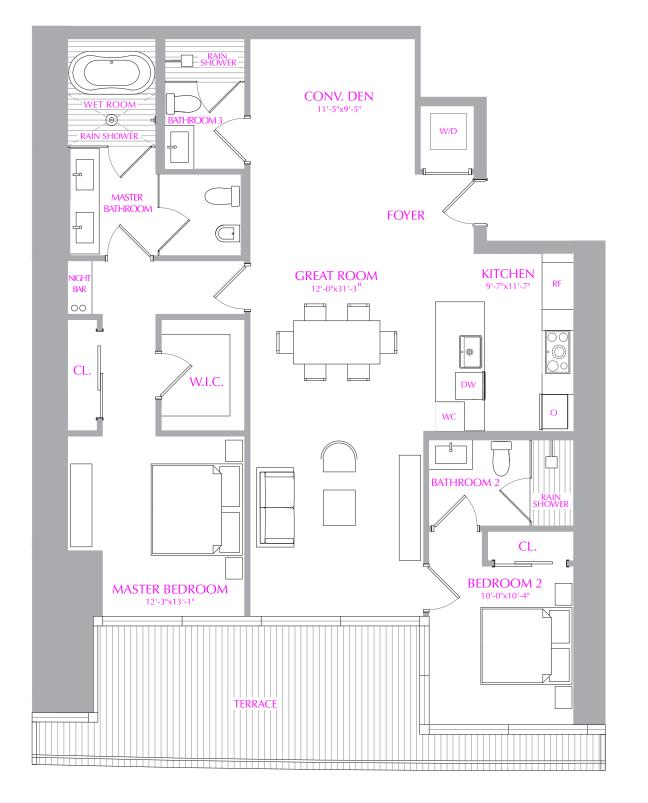
2 BEDROOMS 3 BATHROOMS CONV. DEN

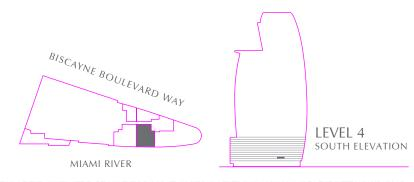
INTERIOR: 1,466 SQ. FT. 136 SQ. M. **EXTERIOR:** 288 SQ. FT. 27 SQ. M. TOTAL: 1,754 SQ. FT. 163 SQ. M.



RESIDENCES







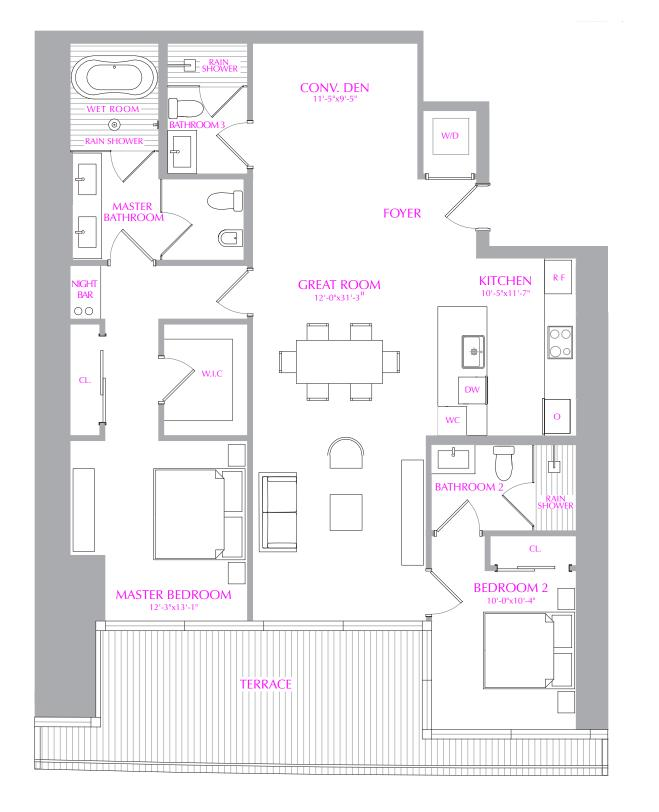
2 BEDROOMS 3 BATHROOMS CONV. DEN

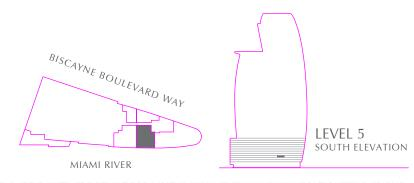
INTERIOR: 1,474 SQ. FT. 137 SQ. M. **EXTERIOR:** 299 SQ. FT. 28 SQ. M. TOTAL: 1,773 SQ. FT. 165 SQ. M.



RESIDENCES







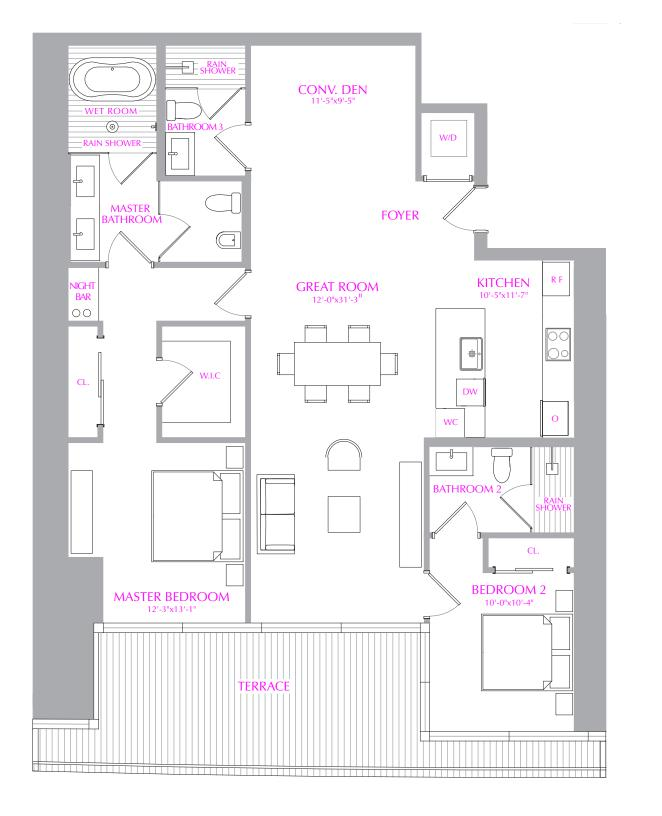
2 BEDROOMS 3 BATHROOMS CONV. DEN

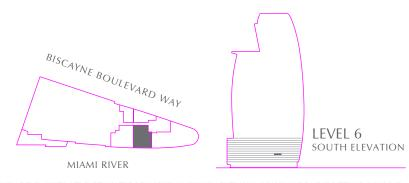
INTERIOR: 1,474 SQ. FT. 137 SQ. M. **EXTERIOR:** 299 SQ. FT. 28 SQ. M. TOTAL: 1,773 SQ. FT. 165 SQ. M.



RESIDENCES







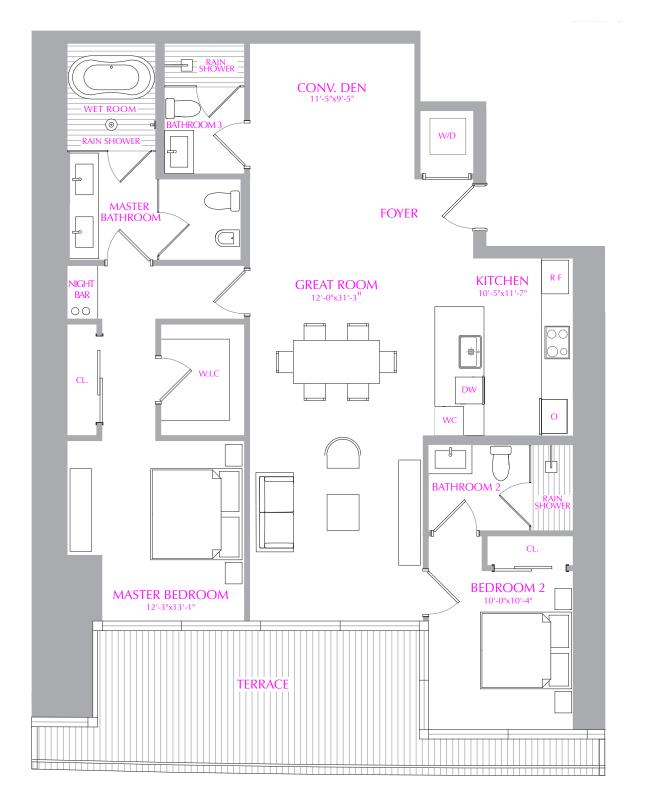
2 BEDROOMS 3 BATHROOMS CONV. DEN

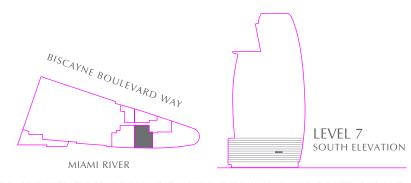
INTERIOR: 1,474 SQ. FT. 137 SQ. M. **EXTERIOR:** 299 SQ. FT. 28 SQ. M. TOTAL: 1,773 SQ. FT. 165 SQ. M.



RESIDENCES







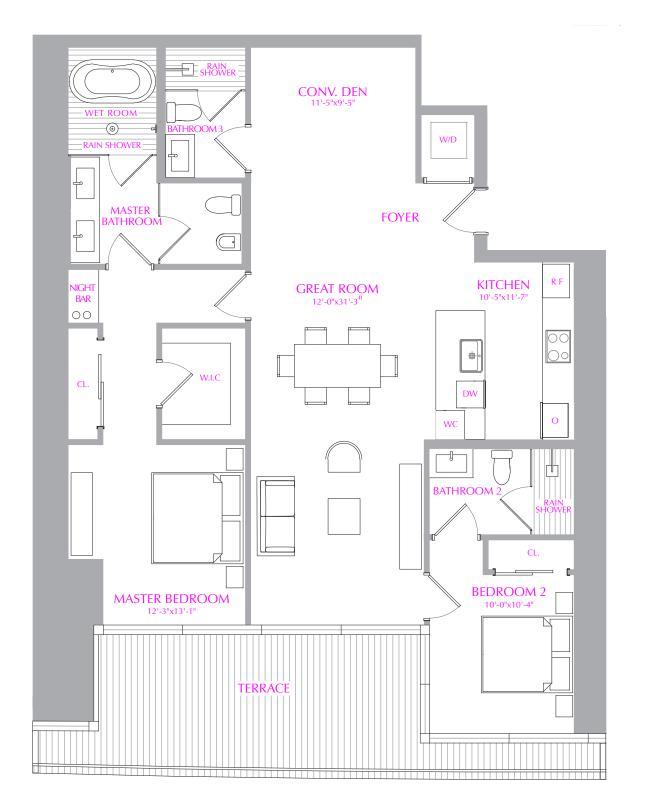
2 BEDROOMS 3 BATHROOMS CONV. DEN

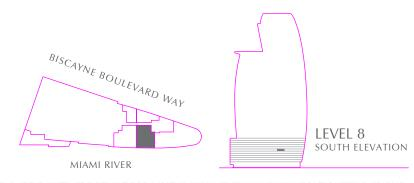
INTERIOR: 1,474 SQ. FT. 137 SQ. M. **EXTERIOR:** 299 SQ. FT. 28 SQ. M. TOTAL: 1,773 SQ. FT. 165 SQ. M.



RESIDENCES








2 BEDROOMS 3 BATHROOMS CONV. DEN

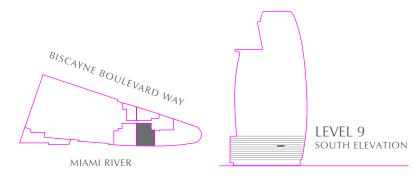
INTERIOR: 1,474 SQ. FT. 137 SQ. M. **EXTERIOR:** 299 SQ. FT. 28 SQ. M. TOTAL: 1,773 SQ. FT. 165 SQ. M.



RESIDENCES









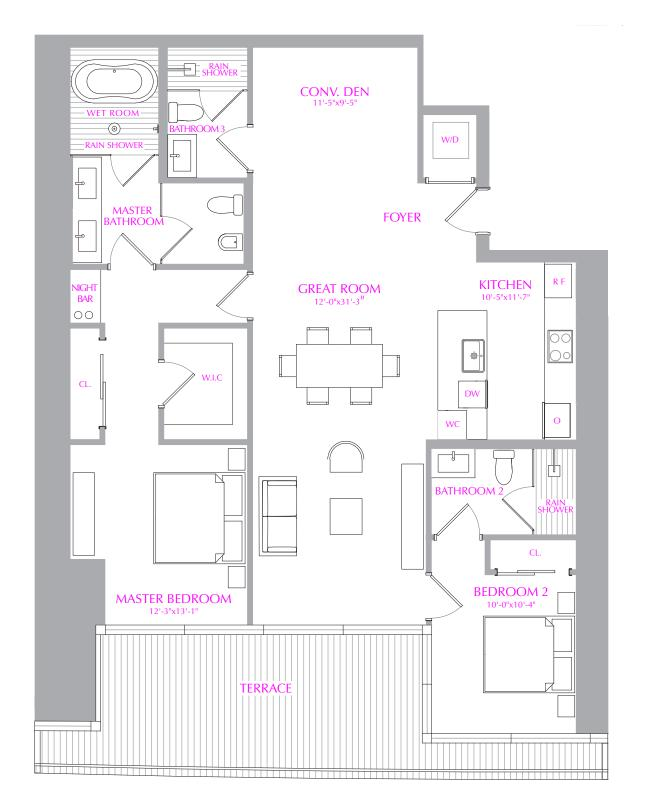
2 BEDROOMS 3 BATHROOMS CONV. DEN

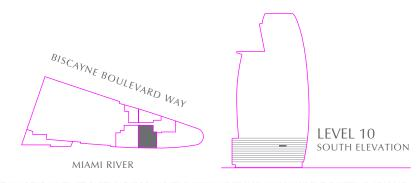
INTERIOR: 1,474 SQ. FT. 137 SQ. M. **EXTERIOR:** 299 SQ. FT. 28 SQ. M. TOTAL: 1,773 SQ. FT. 165 SQ. M.



RESIDENCES








2 BEDROOMS 3 BATHROOMS CONV. DEN

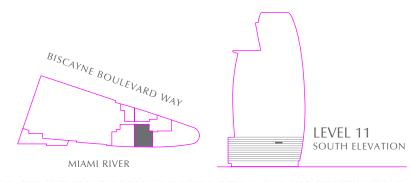
INTERIOR: 1,474 SQ. FT. 137 SQ. M. **EXTERIOR:** 299 SQ. FT. 28 SQ. M. TOTAL: 1,773 SQ. FT. 165 SQ. M.



RESIDENCES









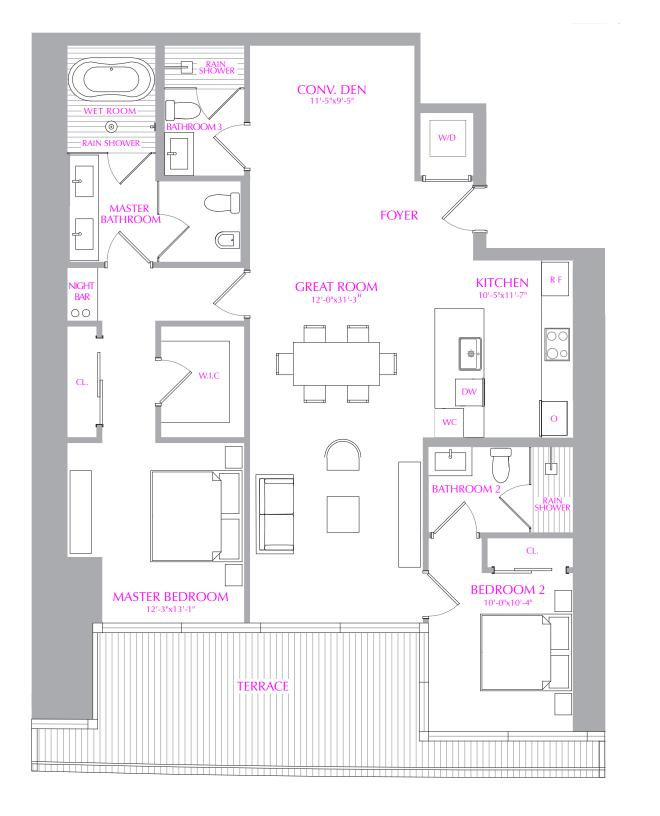
2 BEDROOMS 3 BATHROOMS CONV. DEN

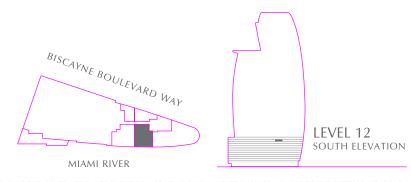
INTERIOR: 1,474 SQ. FT. 137 SQ. M. **EXTERIOR:** 299 SQ. FT. 28 SQ. M. TOTAL: 1,773 SQ. FT. 165 SQ. M.



RESIDENCES





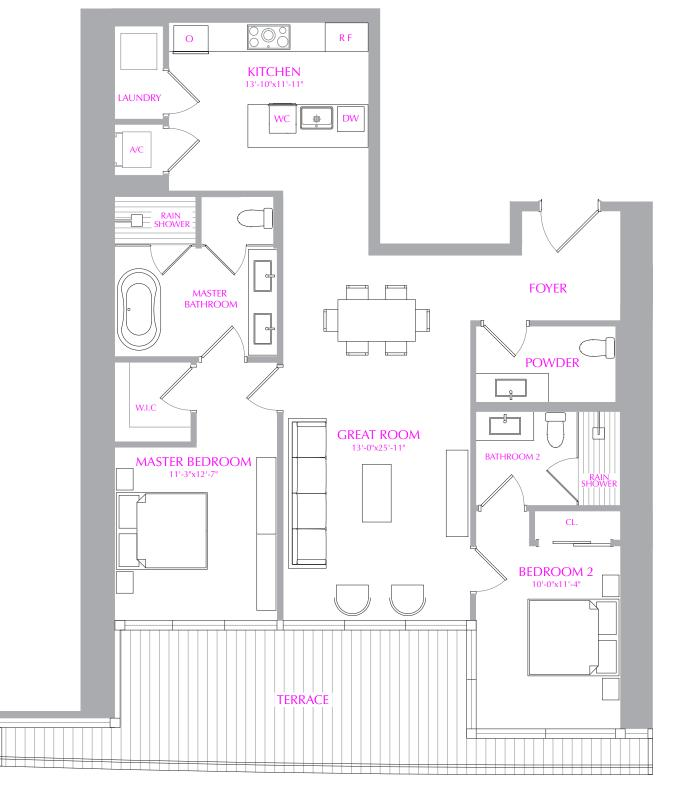


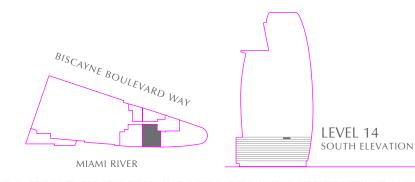
2 BEDROOMS 2.5 BATHROOMS **INTERIOR:** 1,374 SQ. FT. 128 SQ. M. **EXTERIOR:** 299 SQ. FT. 28 SQ. M. TOTAL: 1,673 SQ. FT. 156 SQ. M.



RESIDENCES





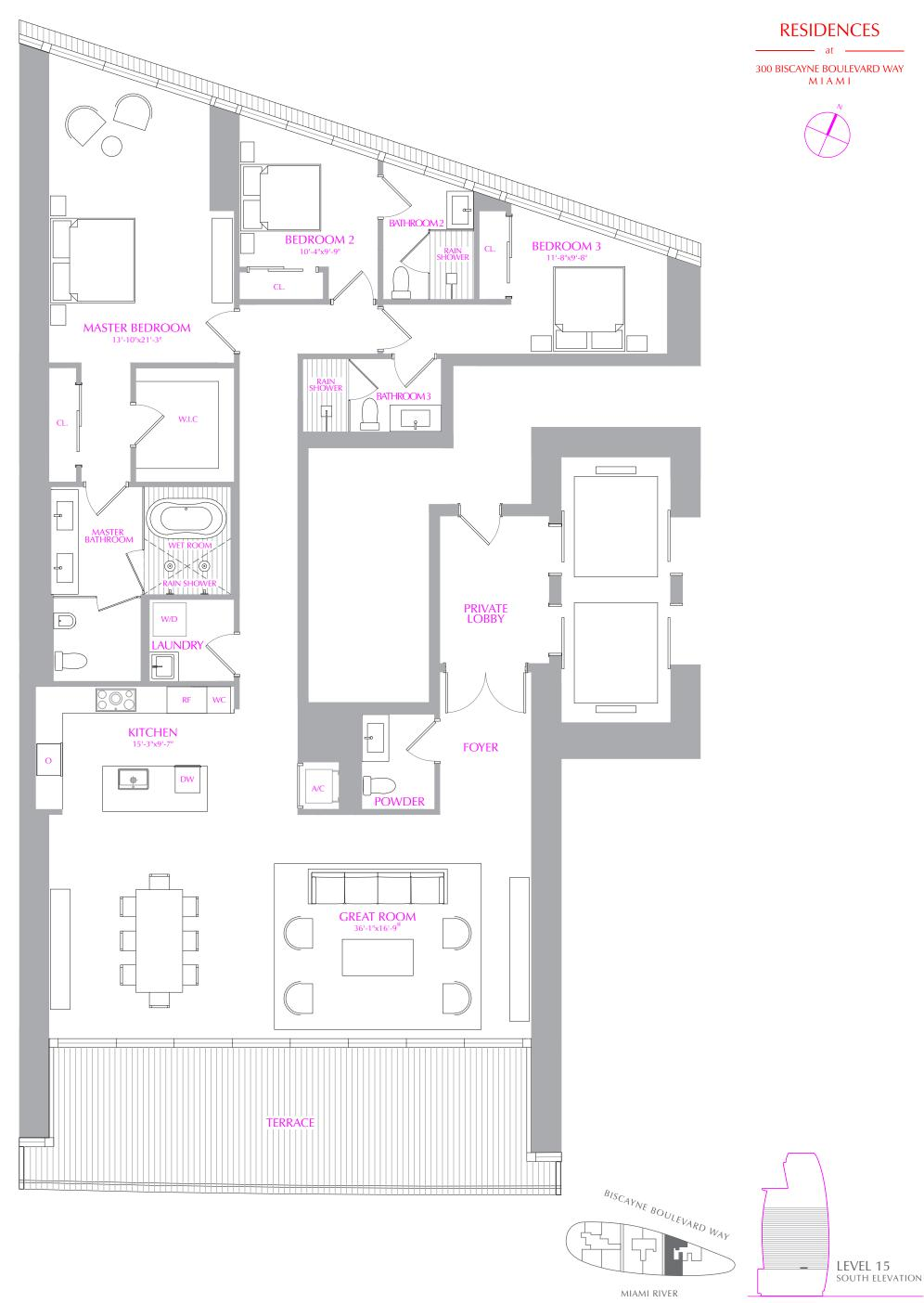


PANORAMIC RESIDENCES RESIDENCES 02 LEVEL 15

3 BEDROOMS 3.5 BATHROOMS

INTERIOR: 2,422 SQ. FT. 225 SQ. M. EXTERIOR: 420 SQ. FT. 39 SQ. M. TOTAL: 2,842 SQ. FT. 264 SQ. M.







STATED SQUARE FOOTAGES AND DIMENSIONS ARE MEASURED TO THE EXTERIOR BOUNDARIES OF THE EXTERIOR WALLS AND THE CENTERLINE OF INTERIOR DEMISING WALLS AND IN FACT VARY FROM THE SQUARE FOOTAGE AND DIMENSIONS THAT WOULD BE DETERMINED BY USING THE DESCRIPTION AND DEFINITION OF THE "UNIT" SET FORTH IN THE DECLARATION (WHICH GENERALLY ONLY INCLUDES THE INTERIOR AIRSPACE BETWEEN THE PERIMETER WALLS AND EXCLUDES ALL INTERIOR STRUCTURAL COMPONENTS AND OTHER COMMON ELEMENTS). THIS METHOD IS GENERALLY USED IN SALES MATERIALS AND IS PROVIDED TO ALLOW A PROSPECTIVE BUYER TO COMPARE THE UNITS WITH UNITS IN OTHER CONDOMINIUM PROJECTS THAT UTILIZE THE SAME METHOD. FOR YOUR REFERENCE, THE AREA OF THE UNIT, DETERMINED IN ACCORDANCE WITH THESE DEFINED UNIT BOUNDARIES, IS 4,369 SQ. FT. MEASUREMENTS OF ROOMS SET FORTH ON THIS FLOOR PLAN ARE GENERALLY TAKEN AT THE FARTHEST POINTS OF EACH GIVEN ROOM (AS IT THE ROOM WERE A PERFECT RECTANGLE), WITHOUT REGARD FOR ANY CUTOUTS OR VARIATIONS. ACCORDINGLY, THE AREA OF THE ACTUAL ROOM WILL TYPICALLY BE SMALLER THAN THE PRODUCT OBTAINED BY MULTIPLYING THE STATED LENGTH AND WIDTH. ALL DIMENSIONS ARE ESTIMATES WHICH WILL VARY WITH ACTUAL CONSTRUCTION, AND ALL FLOOR PLANS, SPECIFICATIONS AND OTHER DEVELOPMENT PLANS ARE SUBJECT TO CHANGE AND WILL NOT NECESSARILY ACCURATELY REFLECT THE FINAL PLANS AND SPECIFICATIONS FOR THE DEVELOPMENT.

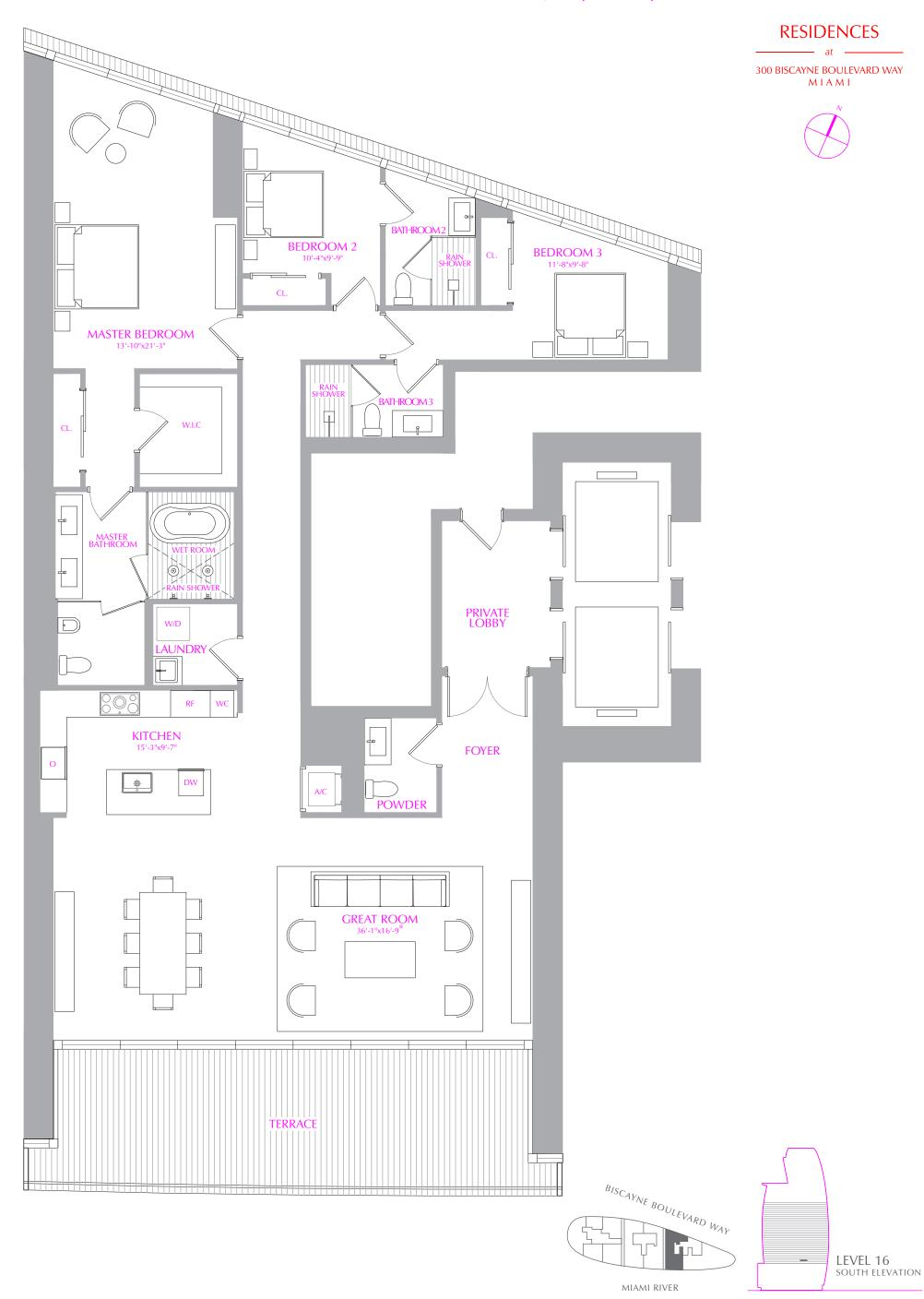
ALL DEPUTIONS OF APPLIANCES. COLUMERS, SOFFITS, ELOOR COVERINGS AND OTHER MATTERS OF DETAIL INCIDINING WITHOUT LIMITATION. ITEMS OF FINISH AND DECORATION. ARE CONCEPTIVAL ONLY AND ARE NOT

PANORAMIC RESIDENCES RESIDENCES 02 LEVEL 16

3 BEDROOMS 3.5 BATHROOMS

INTERIOR: 2,422 SQ. FT. 225 SQ. M. EXTERIOR: 420 SQ. FT. 39 SQ. M. TOTAL: 2,842 SQ. FT. 264 SQ. M.







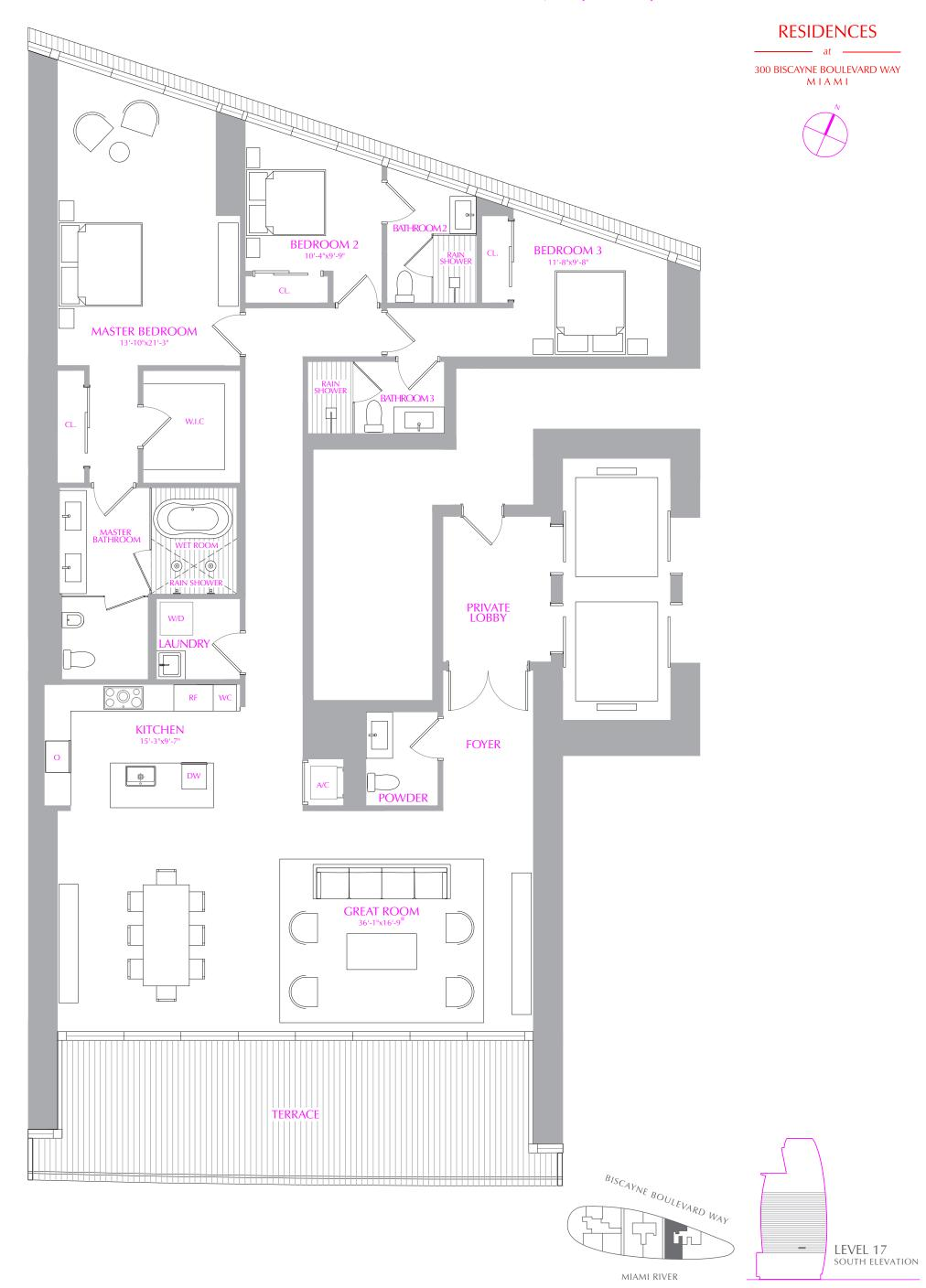
STATED SQUARE FOOTAGES AND DIMENSIONS ARE MEASURED TO THE EXTERIOR BOUNDARIES OF THE EXTERIOR WALLS AND THE CENTERLINE OF INTERIOR DEMISING WALLS AND IN FACT VARY FROM THE SQUARE FOOTAGE AND DIMENSIONS THAT WOULD BE DETERMINED BY USING THE DESCRIPTION AND DEFINITION OF THE "UNIT" SET FORTH IN THE DECLARATION (WHICH GENERALLY ONLY INCLUDES THE INTERIOR AIRSPACE BETWEEN THE PERIMETER WALLS AND EXCLUDES ALL INTERIOR STRUCTURAL COMPONENTS AND OTHER COMMON ELEMENTS). THIS METHOD IS GENERALLY USED IN SALES MATERIALS AND IS PROVIDED TO ALLOW A PROSPECTIVE BUYER TO COMPARE THE UNITS WITH UNITS IN OTHER CONDOMINIUM PROJECTS THAT UTILIZE THE SAME METHOD. FOR YOUR REFERENCE, THE AREA OF THE UNIT, DETERMINED IN ACCORDANCE WITH THESE DEFINED UNIT BOUNDARIES, IS 4,369 SQ. FT. MEASUREMENTS OF ROOMS SET FORTH ON THIS FLOOR PLAN ARE GENERALLY TAKEN AT THE FARTHEST POINTS OF EACH GIVEN ROOM (AS IT THE ROOM WERE A PERFECT RECTANGLE), WITHOUT REGARD FOR ANY CUTOUTS OR VARIATIONS. ACCORDINGLY, THE AREA OF THE ACTUAL ROOM WILL TYPICALLY BE SMALLER THAN THE PRODUCT OBTAINED BY MULTIPLYING THE STATED LENGTH AND WIDTH. ALL DIMENSIONS ARE ESTIMATES WHICH WILL VARY WITH ACTUAL CONSTRUCTION, AND ALL FLOOR PLANS, SPECIFICATIONS AND OTHER DEVELOPMENT PLANS ARE SUBJECT TO CHANGE AND WILL NOT NECESSARILY ACCURATELY REFLECT THE FINAL PLANS AND SPECIFICATIONS FOR THE DEVELOPMENT.

ALL DEPUTIONS OF APPLIANCES. COLUMERS, SOFFITS, ELOOR COVERINGS AND OTHER MATTERS OF DETAIL INCIDINING WITHOUT LIMITATION. ITEMS OF FINISH AND DECORATION. ARE CONCEPTIVAL ONLY AND ARE NOT

3 BEDROOMS 3.5 BATHROOMS

INTERIOR: 2,422 SQ. FT. 225 SQ. M. EXTERIOR: 420 SQ. FT. 39 SQ. M. TOTAL: 2,842 SQ. FT. 264 SQ. M.

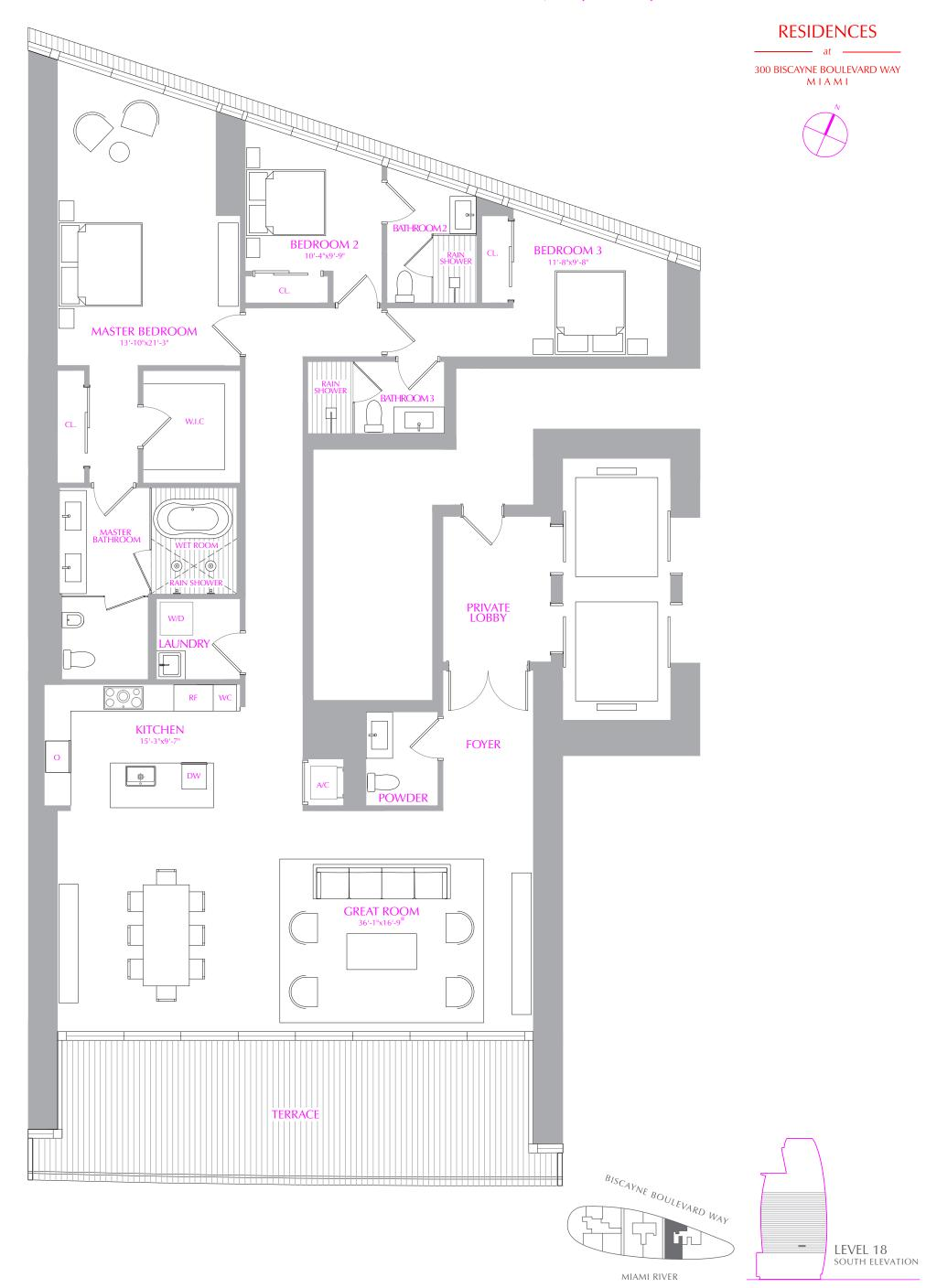






3 BEDROOMS 3.5 BATHROOMS INTERIOR: 2,422 SQ. FT. 225 SQ. M. EXTERIOR: 420 SQ. FT. 39 SQ. M. TOTAL: 2,842 SQ. FT. 264 SQ. M.



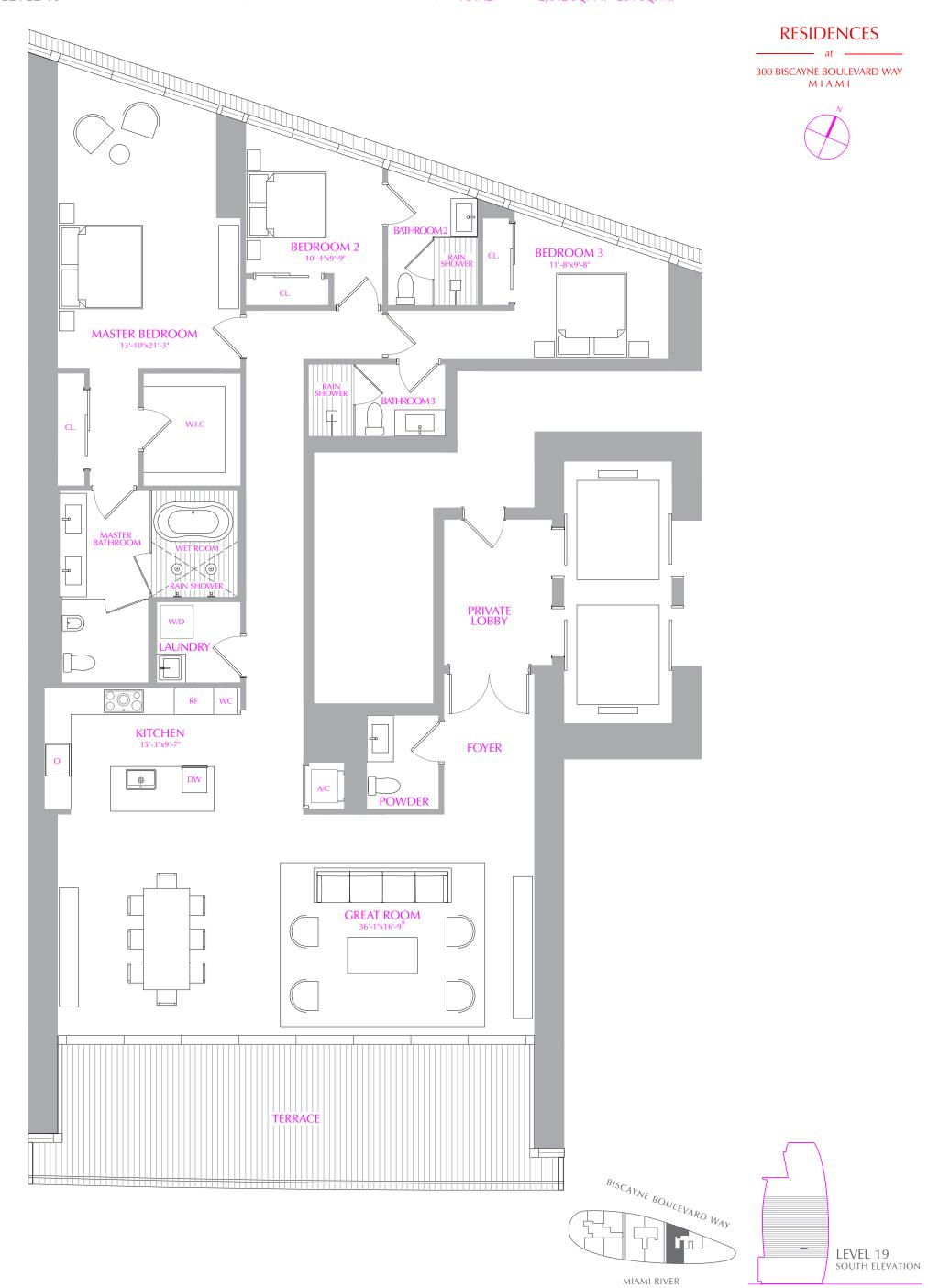




3 BEDROOMS 3.5 BATHROOMS

INTERIOR: 2,422 SQ. FT. 225 SQ. M. EXTERIOR: 420 SQ. FT. 39 SQ. M. TOTAL: 2,842 SQ. FT. 264 SQ. M.



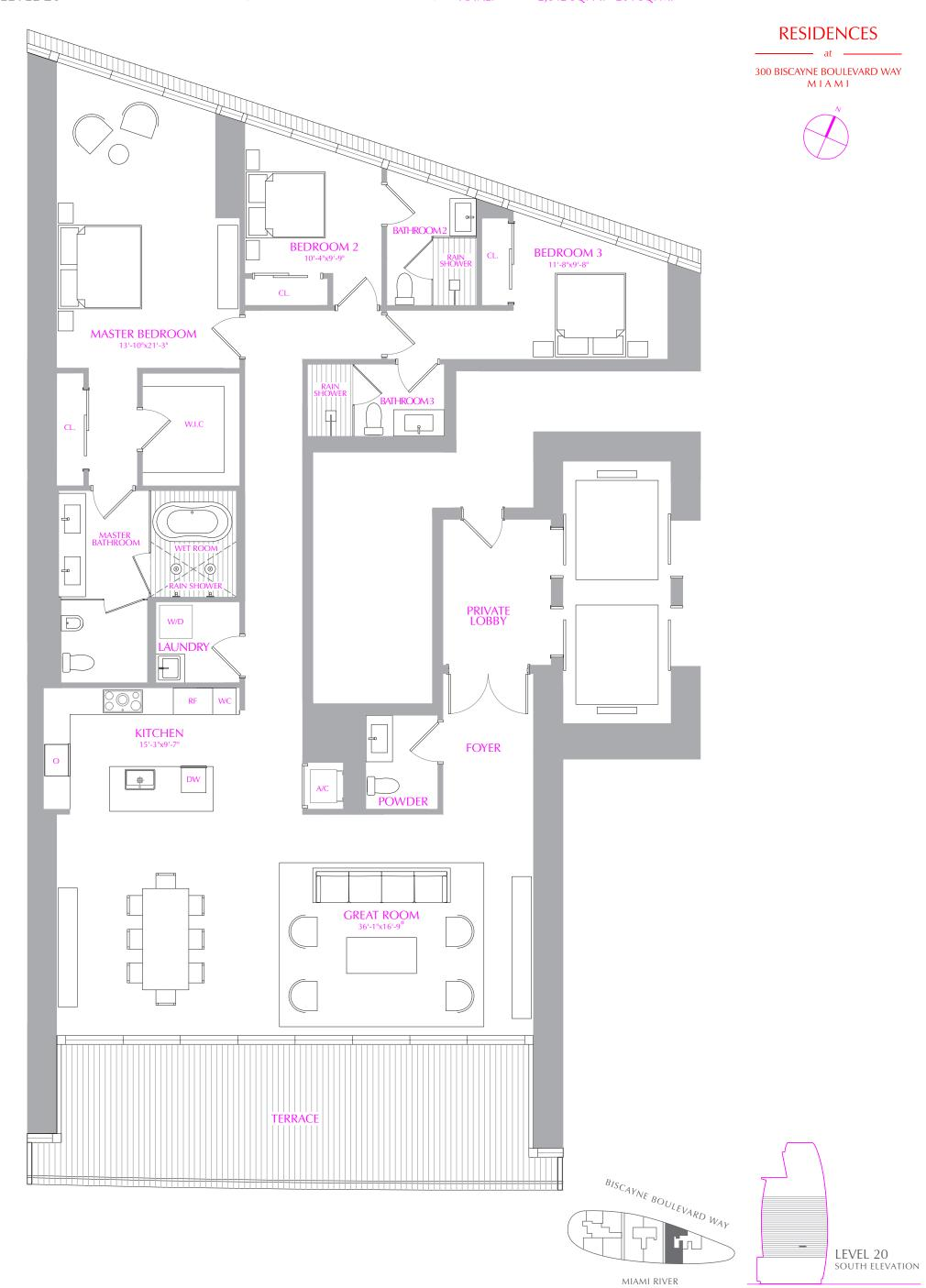




3 BEDROOMS 3.5 BATHROOMS

INTERIOR: 2,422 SQ. FT. 225 SQ. M. EXTERIOR: 420 SQ. FT. 39 SQ. M. TOTAL: 2,842 SQ. FT. 264 SQ. M.



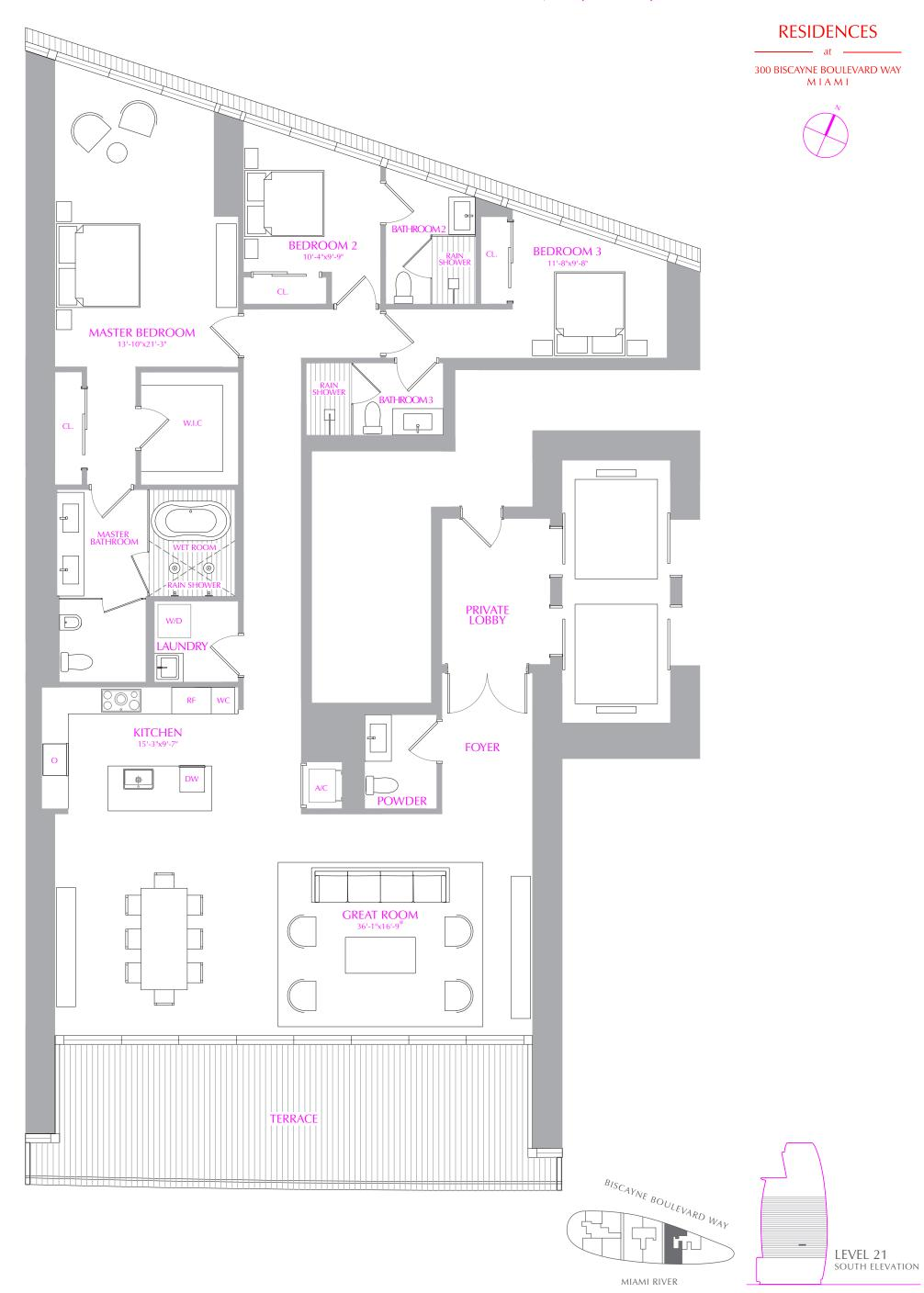




3 BEDROOMS 3.5 BATHROOMS

INTERIOR: 2,422 SQ. FT. 225 SQ. M. EXTERIOR: 420 SQ. FT. 39 SQ. M. TOTAL: 2,842 SQ. FT. 264 SQ. M.

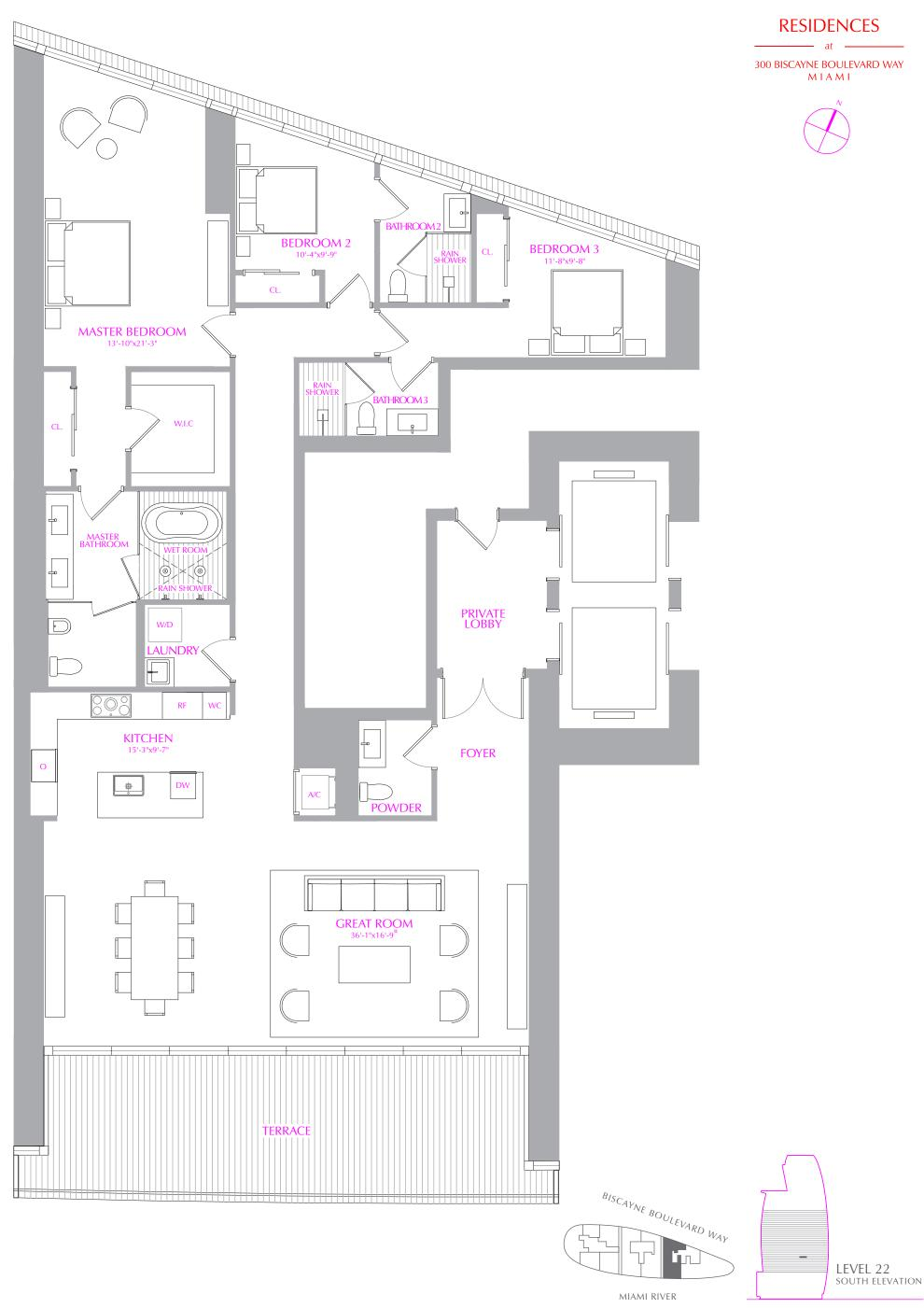






3 BEDROOMS 3.5 BATHROOMS INTERIOR: 2,422 SQ. FT. 225 SQ. M. EXTERIOR: 420 SQ. FT. 39 SQ. M. TOTAL: 2,842 SQ. FT. 264 SQ. M.



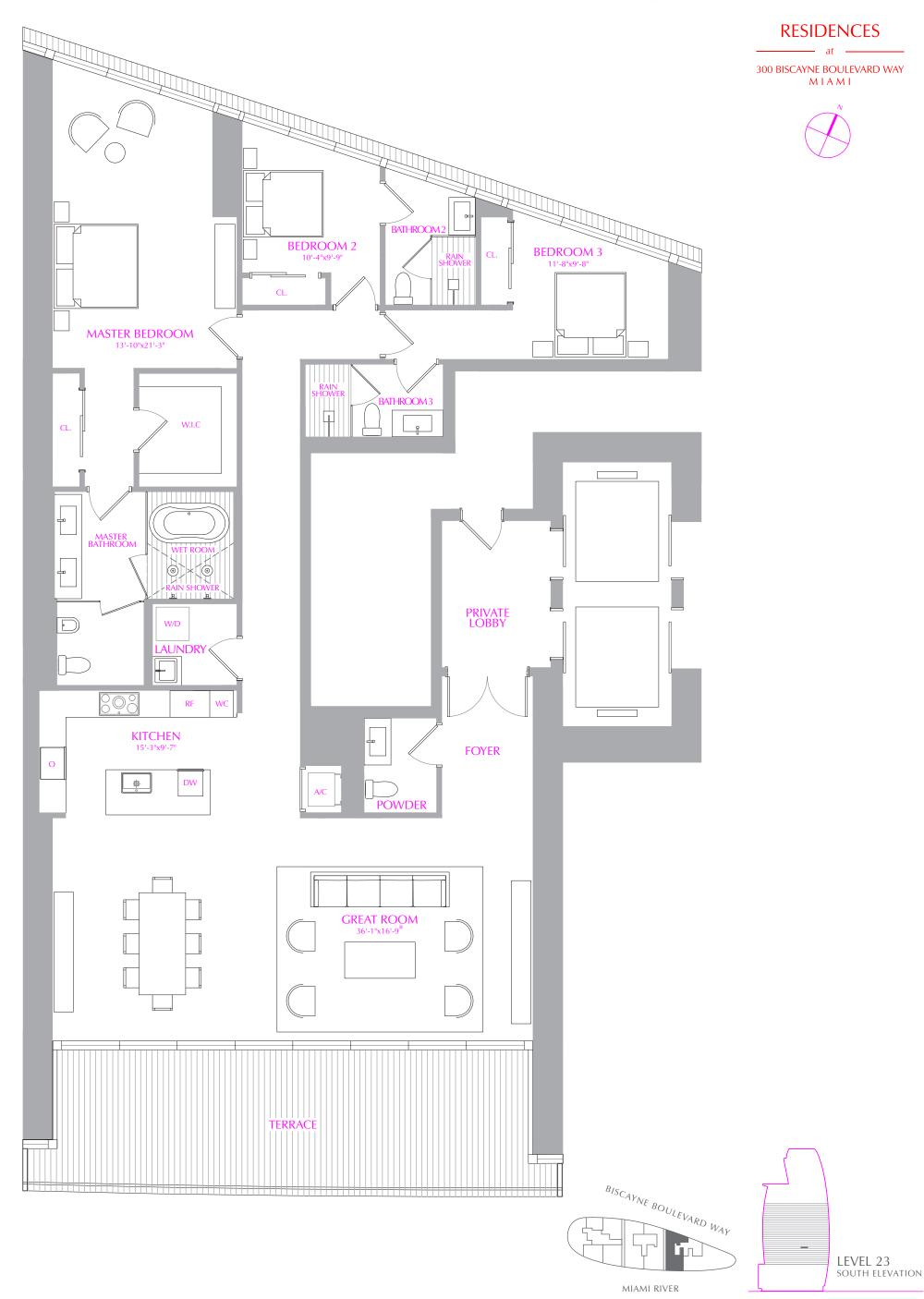




3 BEDROOMS 3.5 BATHROOMS

INTERIOR: 2,422 SQ. FT. 225 SQ. M. EXTERIOR: 420 SQ. FT. 39 SQ. M. TOTAL: 2,842 SQ. FT. 264 SQ. M.



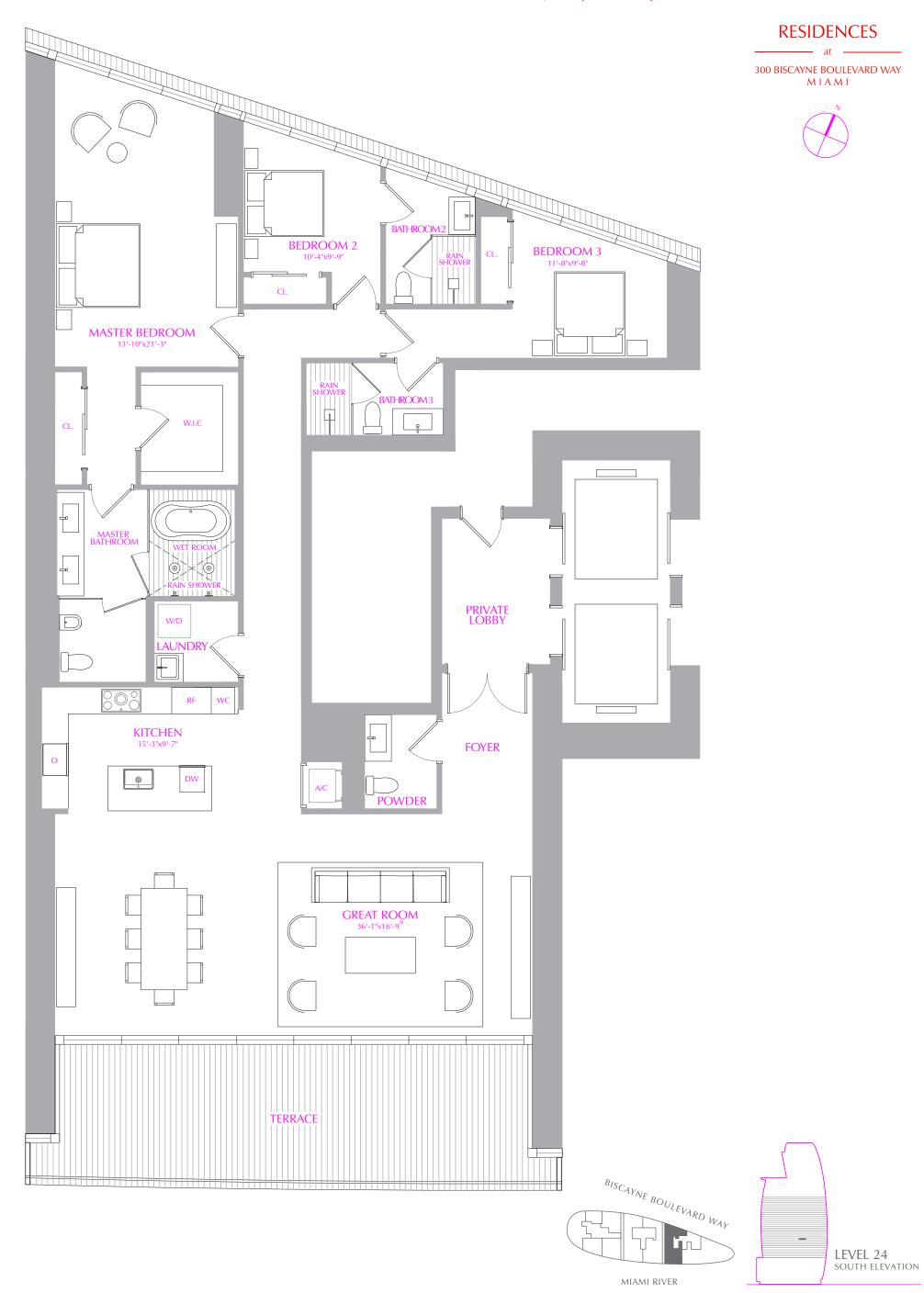




3 BEDROOMS 3.5 BATHROOMS

INTERIOR: 2,422 SQ. FT. 225 SQ. M. EXTERIOR: 420 SQ. FT. 39 SQ. M. TOTAL: 2,842 SQ. FT. 264 SQ. M.



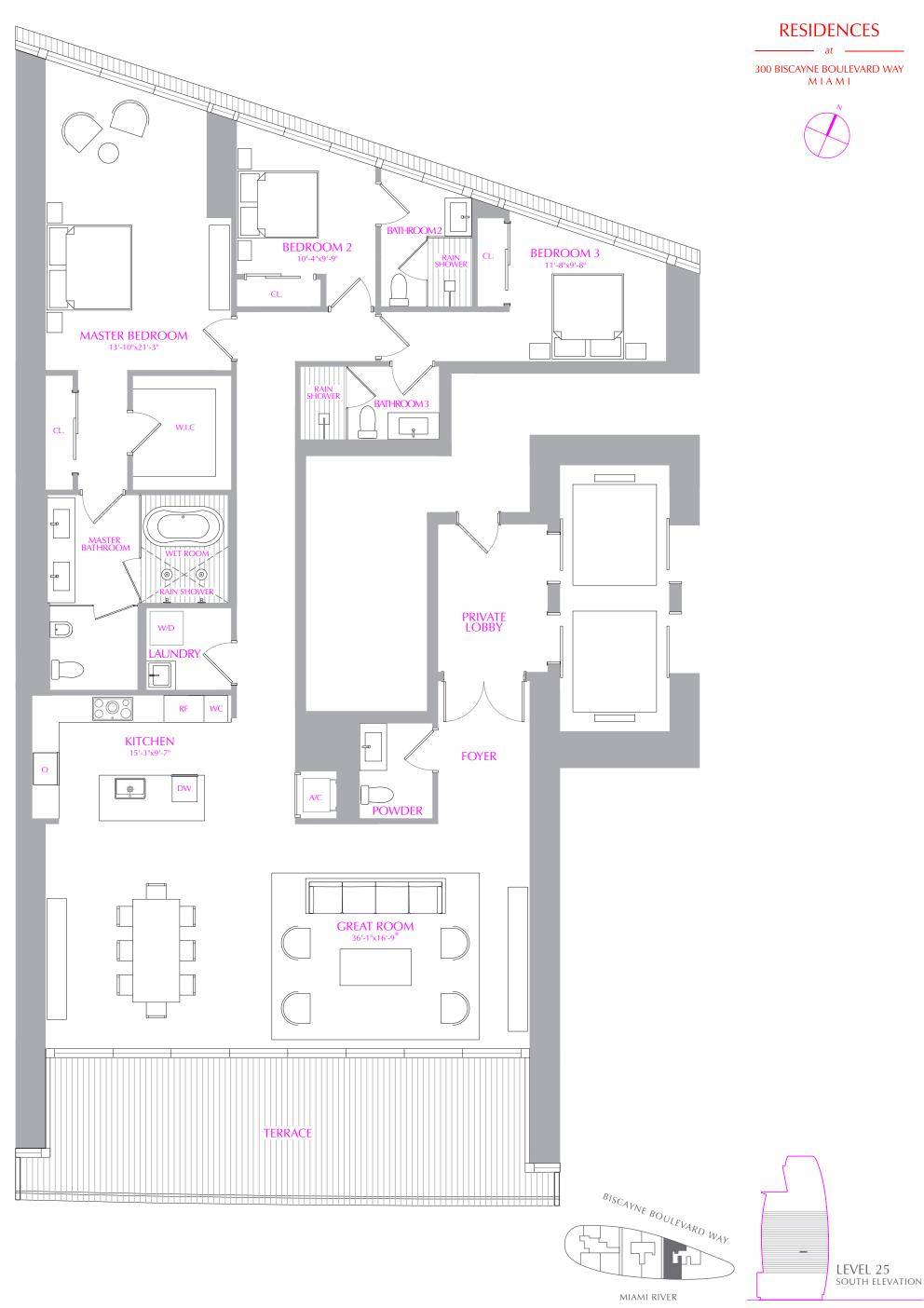




3 BEDROOMS 3.5 BATHROOMS

INTERIOR: 2,422 SQ. FT. 225 SQ. M. EXTERIOR: 420 SQ. FT. 39 SQ. M. TOTAL: 2,842 SQ. FT. 264 SQ. M.



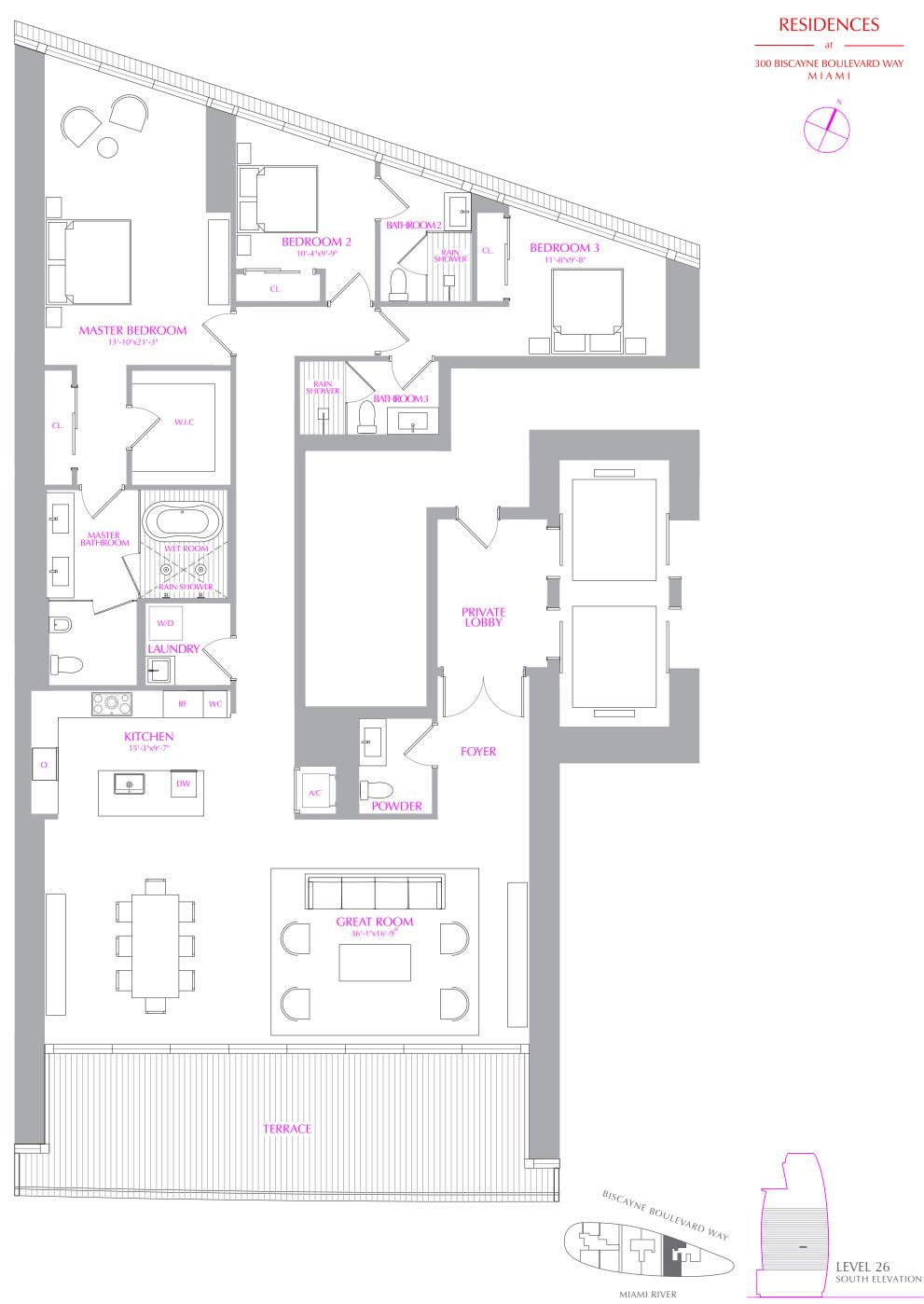




3 BEDROOMS 3.5 BATHROOMS

INTERIOR: 2,422 SQ. FT. 225 SQ. M. EXTERIOR: 420 SQ. FT. 39 SQ. M. TOTAL: 2,842 SQ. FT. 264 SQ. M.

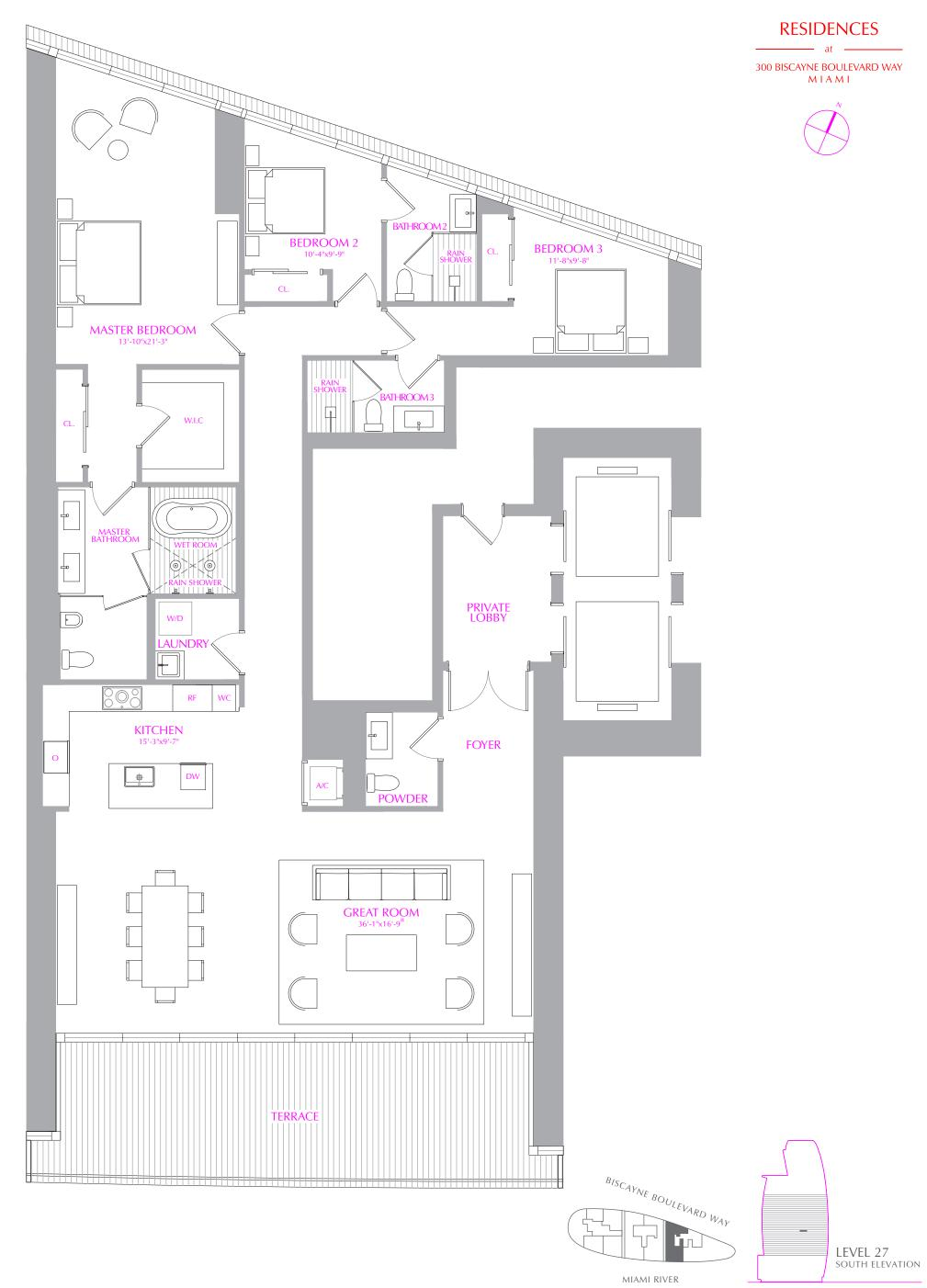






3 BEDROOMS 3.5 BATHROOMS INTERIOR: 2,422 SQ. FT. 225 SQ. M. EXTERIOR: 420 SQ. FT. 39 SQ. M. TOTAL: 2,842 SQ. FT. 264 SQ. M.



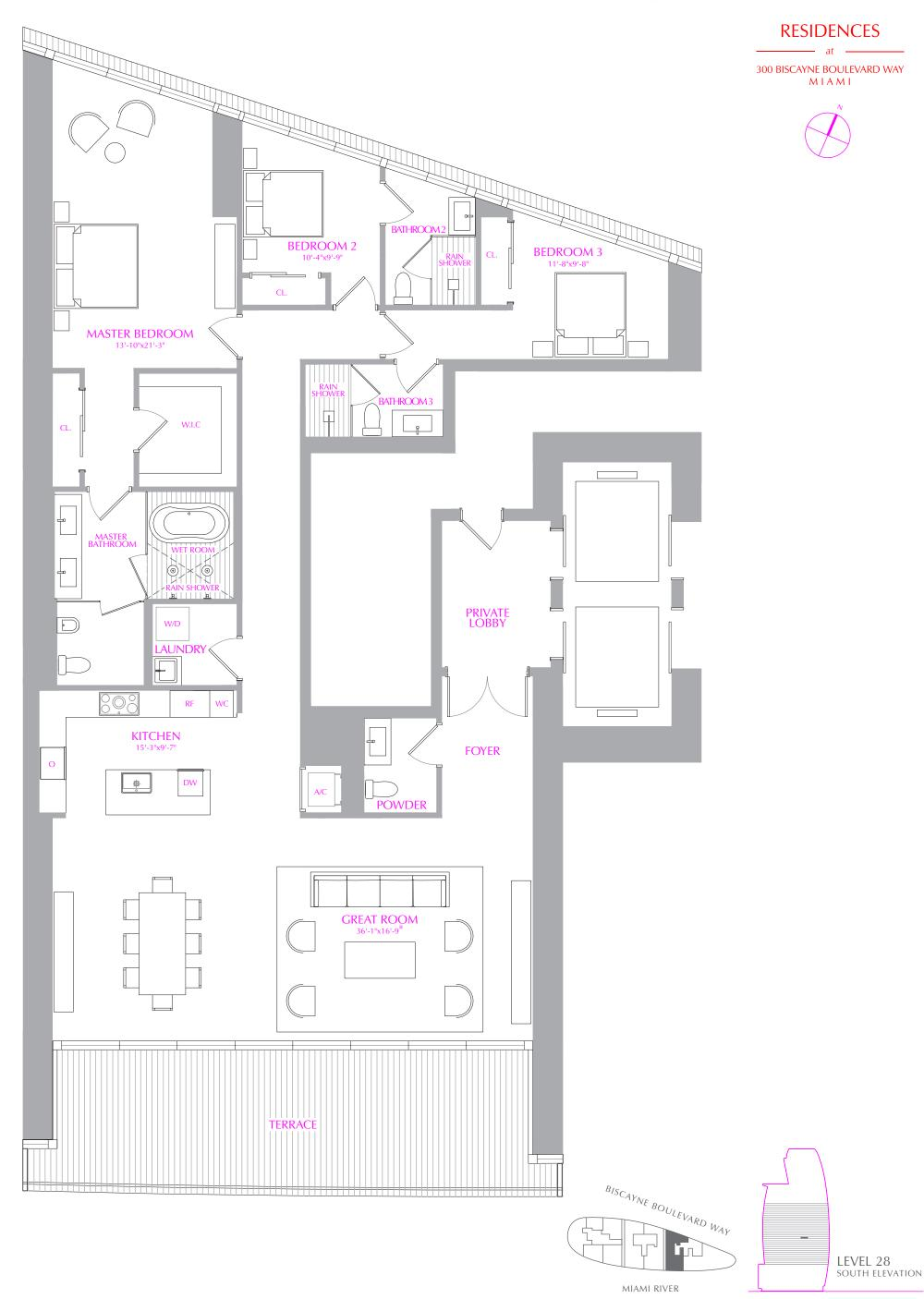




3 BEDROOMS 3.5 BATHROOMS

INTERIOR: 2,422 SQ. FT. 225 SQ. M. EXTERIOR: 420 SQ. FT. 39 SQ. M. TOTAL: 2,842 SQ. FT. 264 SQ. M.



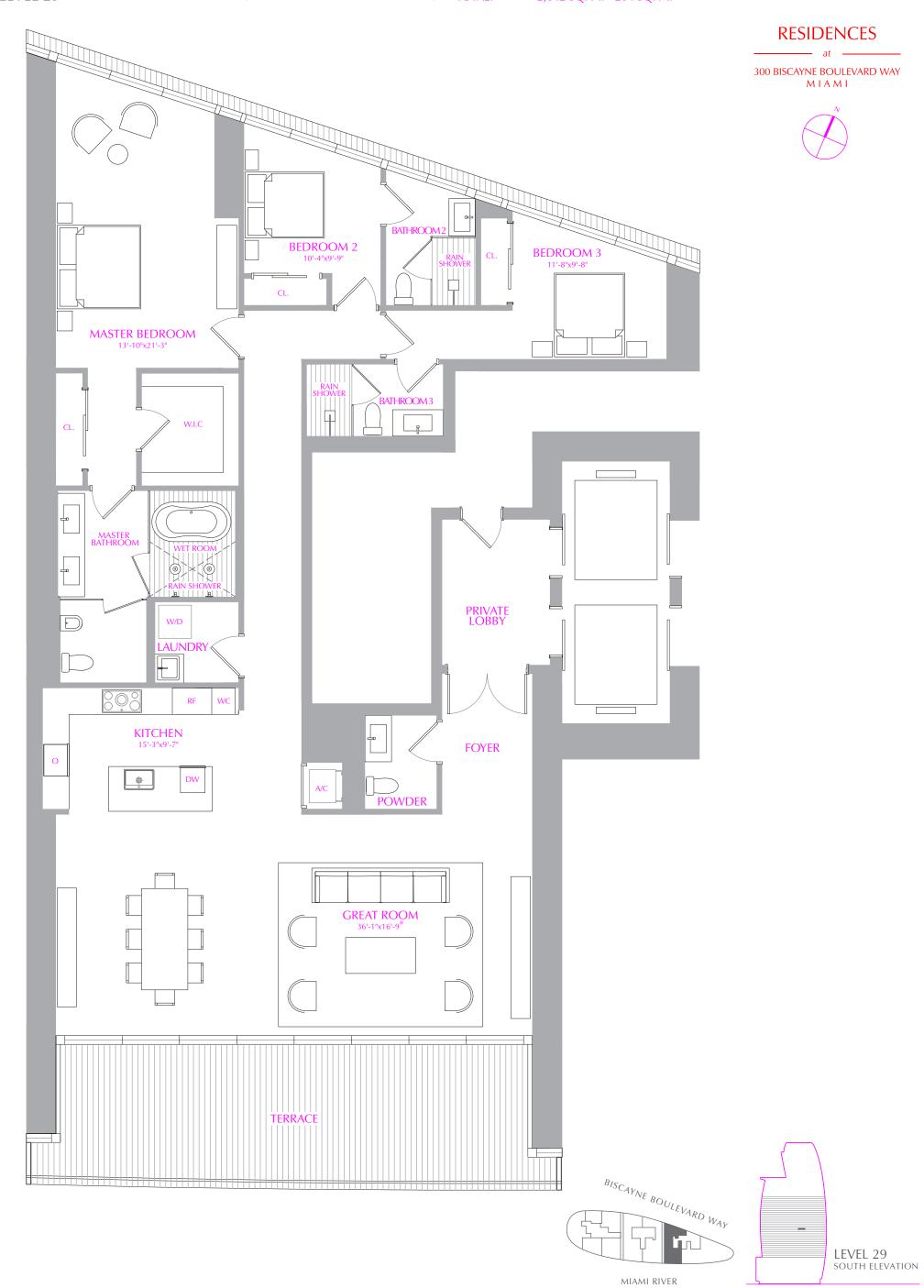




3 BEDROOMS 3.5 BATHROOMS

INTERIOR: 2,422 SQ. FT. 225 SQ. M. EXTERIOR: 420 SQ. FT. 39 SQ. M. TOTAL: 2,842 SQ. FT. 264 SQ. M.

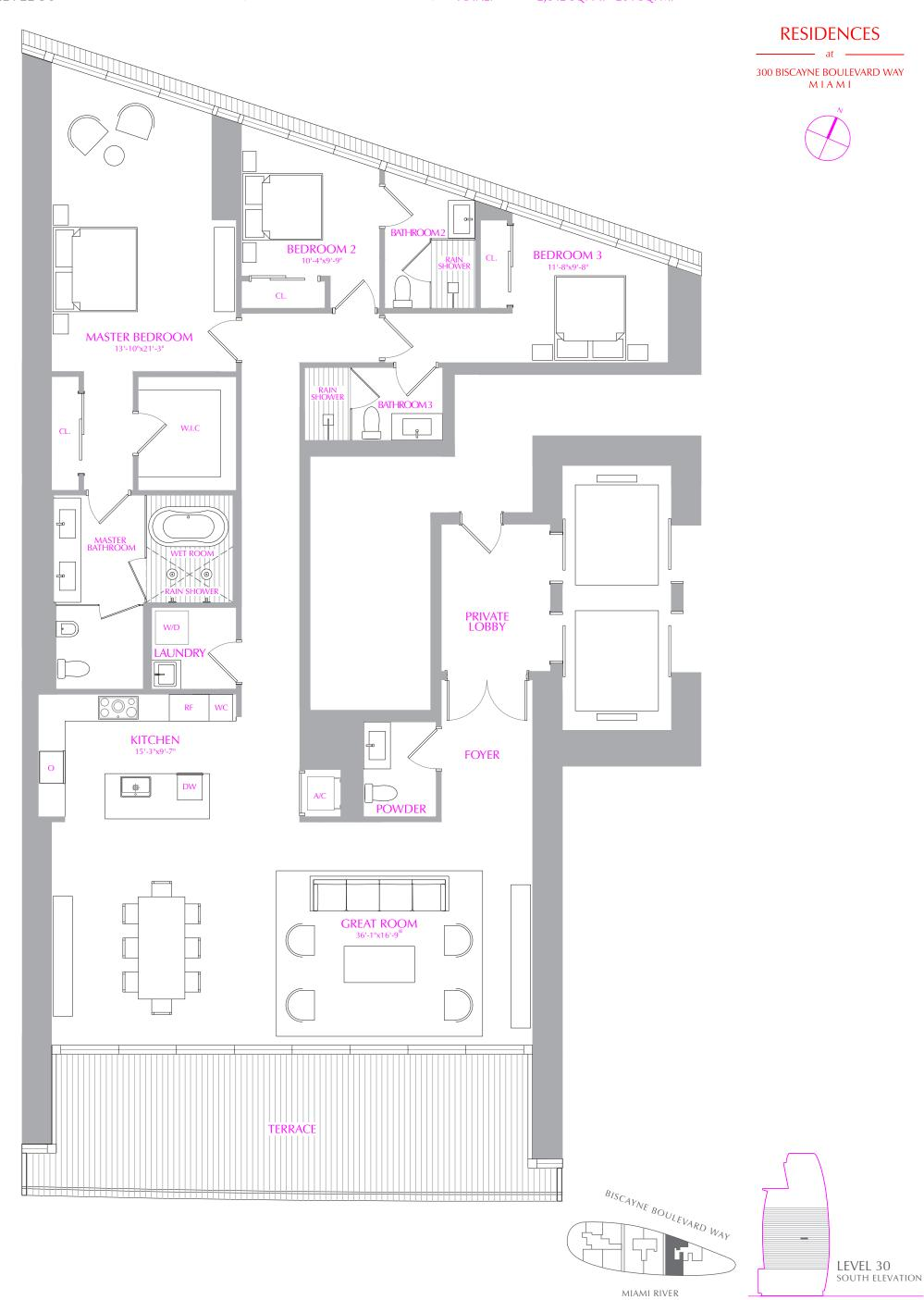






3 BEDROOMS 3.5 BATHROOMS INTERIOR: 2,422 SQ. FT. 225 SQ. M. EXTERIOR: 420 SQ. FT. 39 SQ. M. TOTAL: 2,842 SQ. FT. 264 SQ. M.



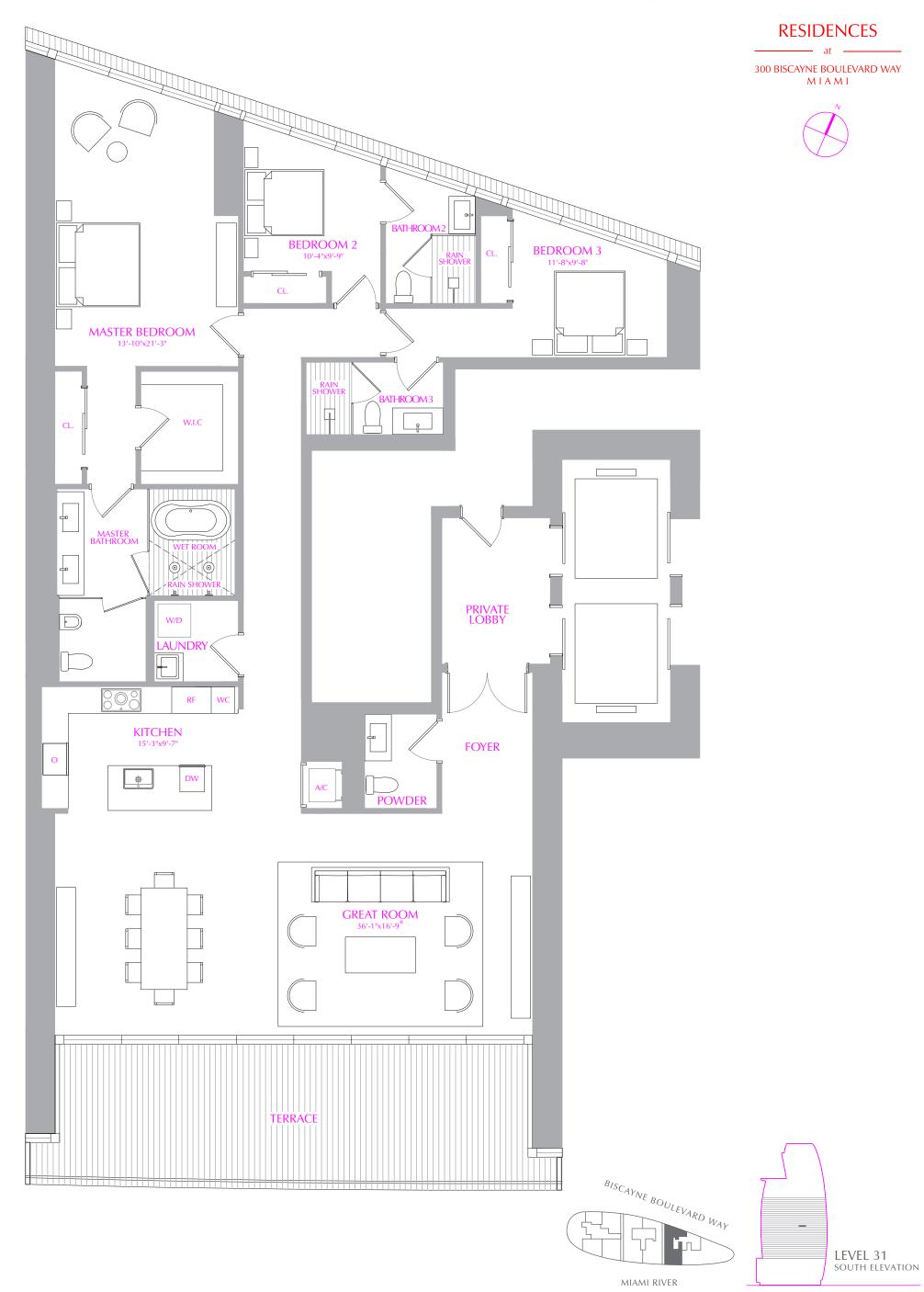




3 BEDROOMS 3.5 BATHROOMS

INTERIOR: 2,422 SQ. FT. 225 SQ. M. EXTERIOR: 420 SQ. FT. 39 SQ. M. TOTAL: 2,842 SQ. FT. 264 SQ. M.

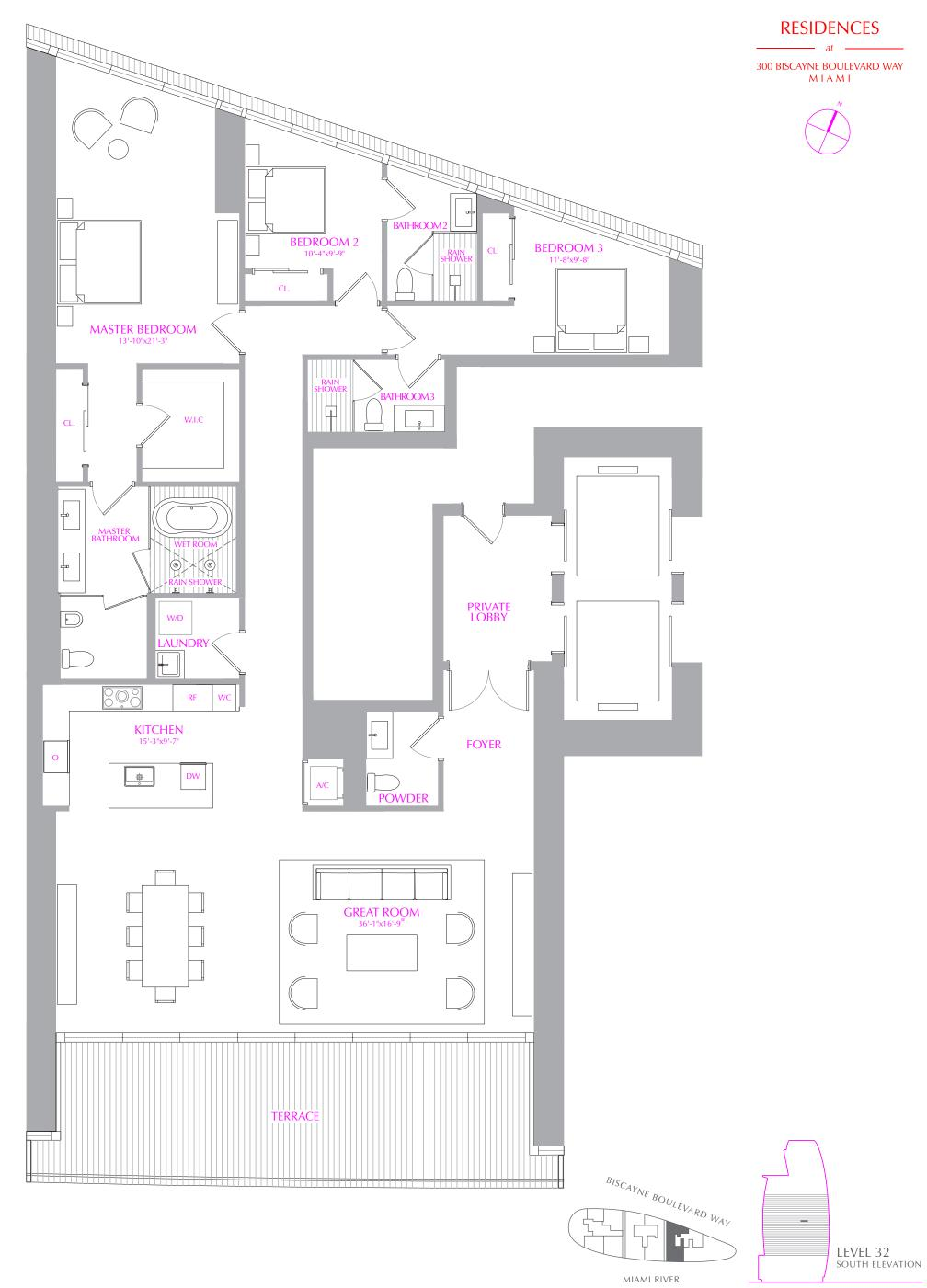






3 BEDROOMS 3.5 BATHROOMS INTERIOR: 2,422 SQ. FT. 225 SQ. M. EXTERIOR: 420 SQ. FT. 39 SQ. M. TOTAL: 2,842 SQ. FT. 264 SQ. M.

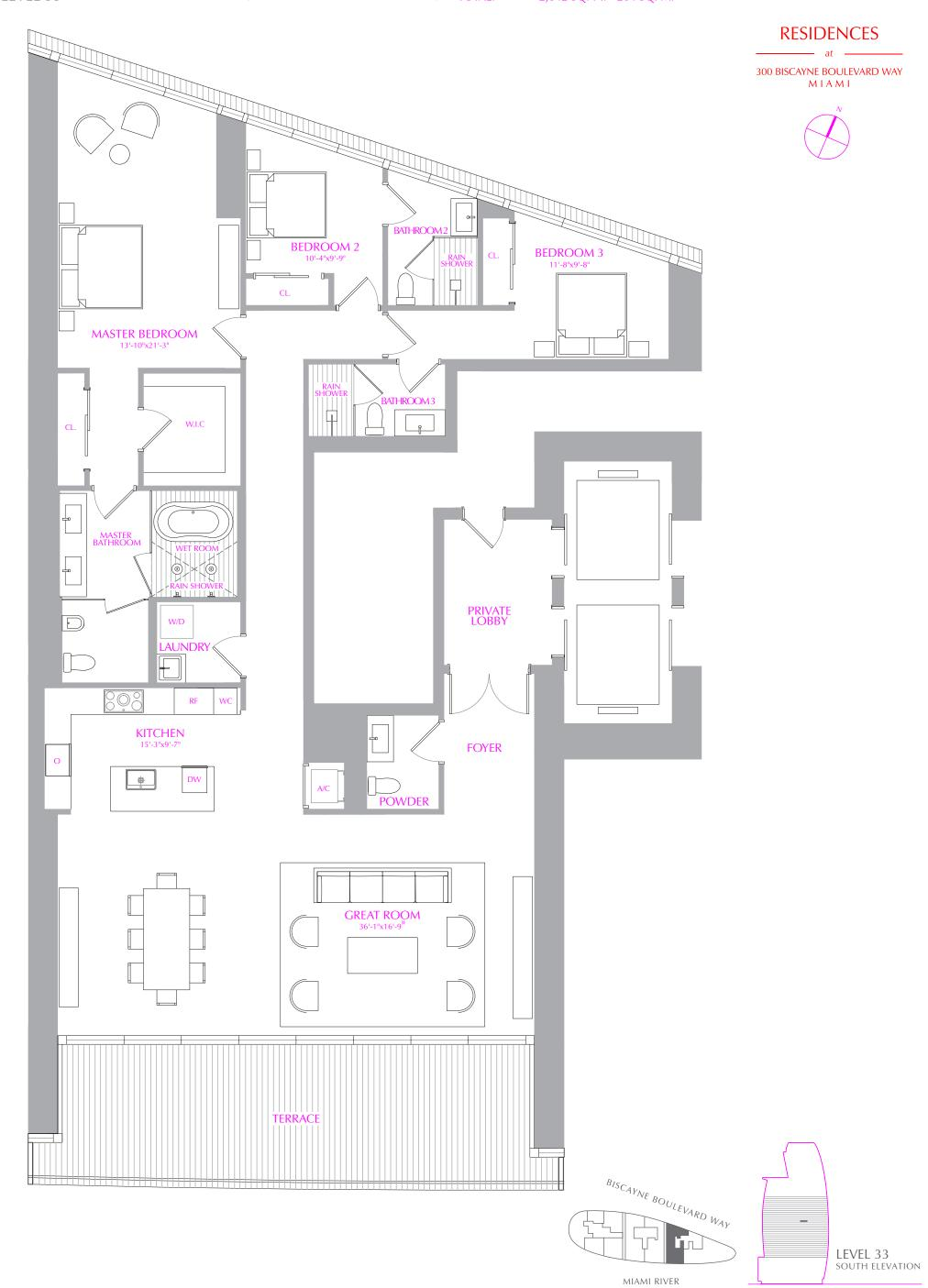






3 BEDROOMS 3.5 BATHROOMS INTERIOR: 2,422 SQ. FT. 225 SQ. M. EXTERIOR: 420 SQ. FT. 39 SQ. M. TOTAL: 2,842 SQ. FT. 264 SQ. M.



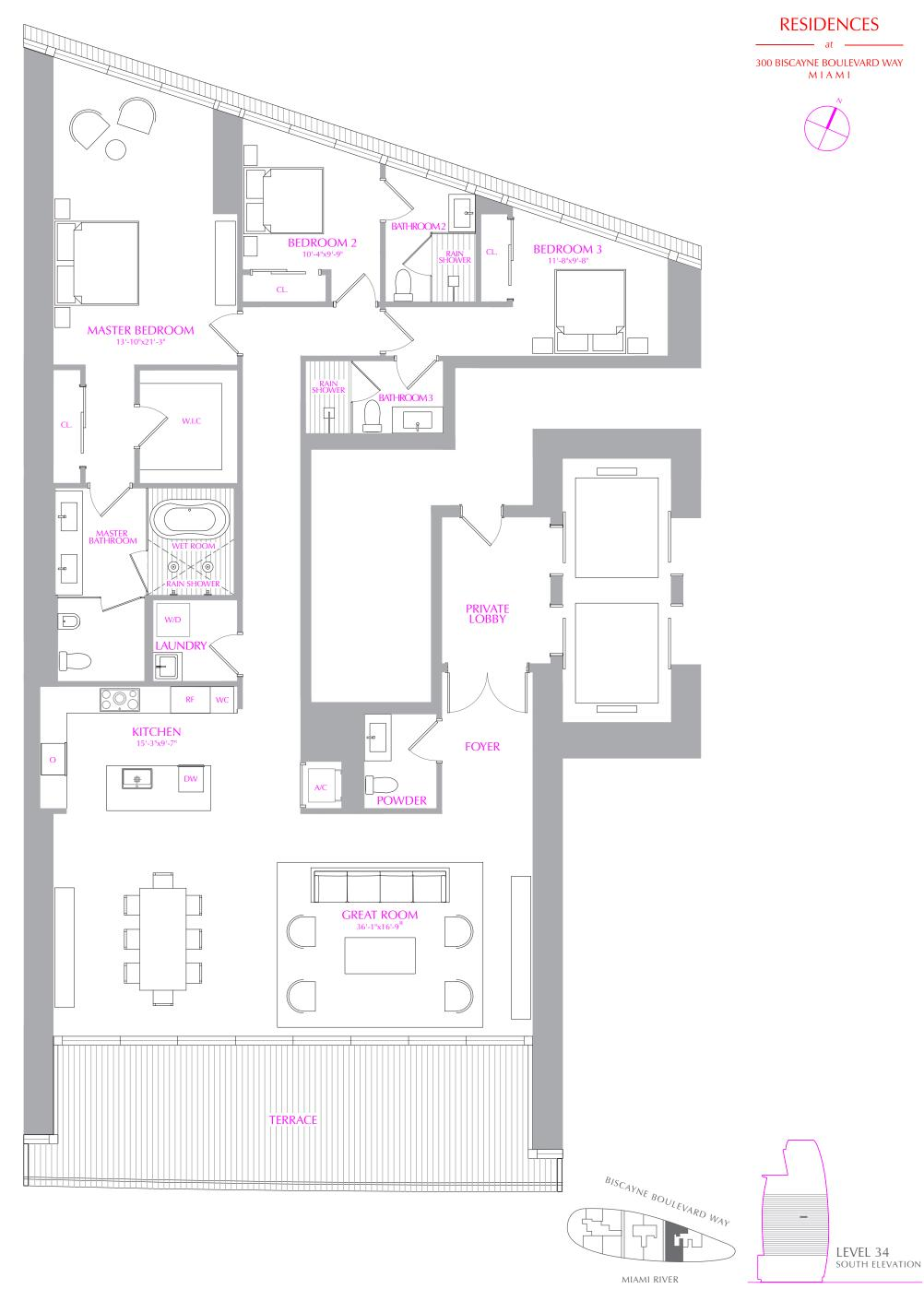




3 BEDROOMS 3.5 BATHROOMS

INTERIOR: 2,422 SQ. FT. 225 SQ. M. 420 SQ. FT. 39 SQ. M. **EXTERIOR:** 2,842 SQ. FT. 264 SQ. M. TOTAL:



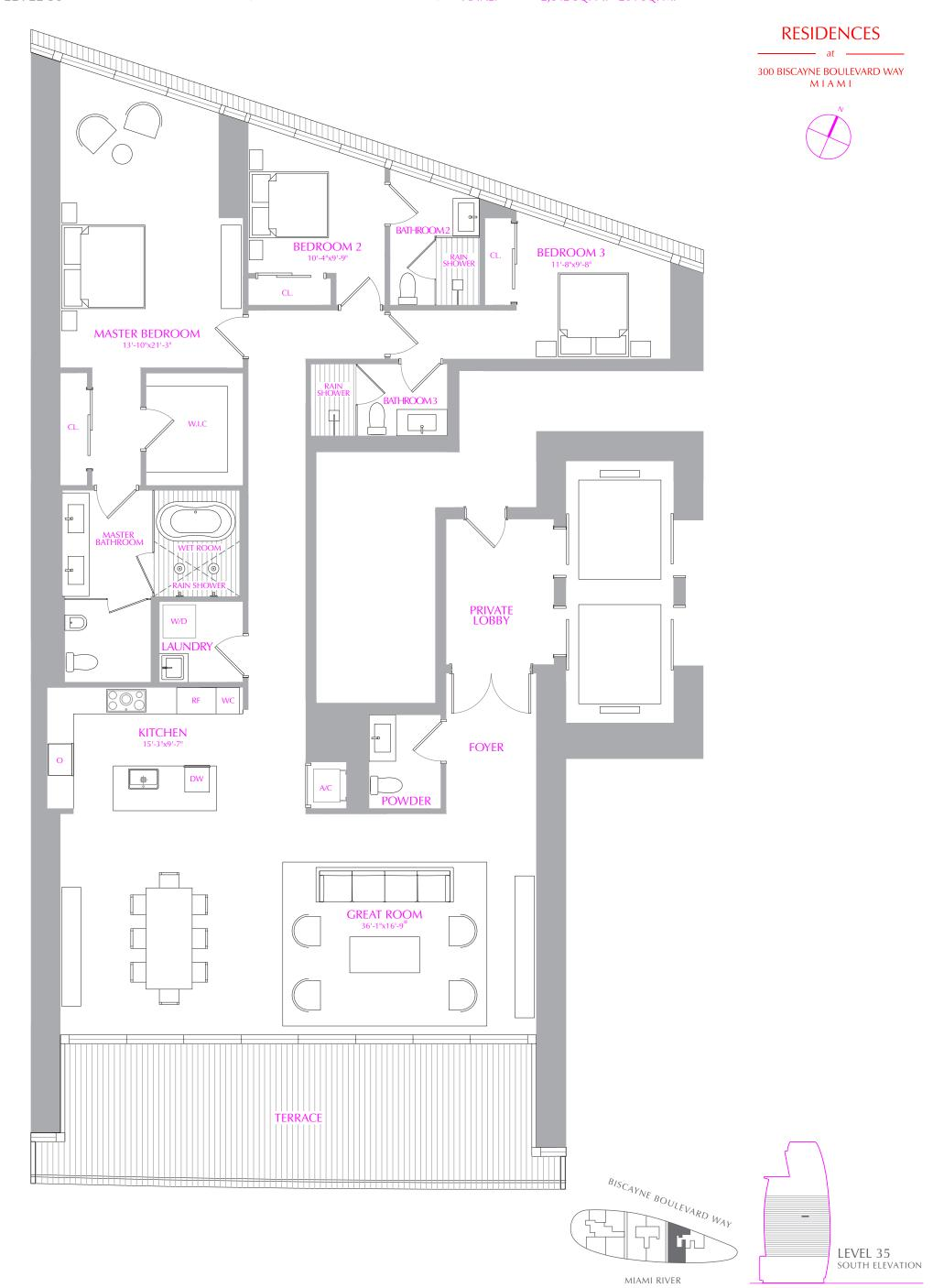




3 BEDROOMS 3.5 BATHROOMS

INTERIOR: 2,422 SQ. FT. 225 SQ. M. EXTERIOR: 420 SQ. FT. 39 SQ. M. TOTAL: 2,842 SQ. FT. 264 SQ. M.



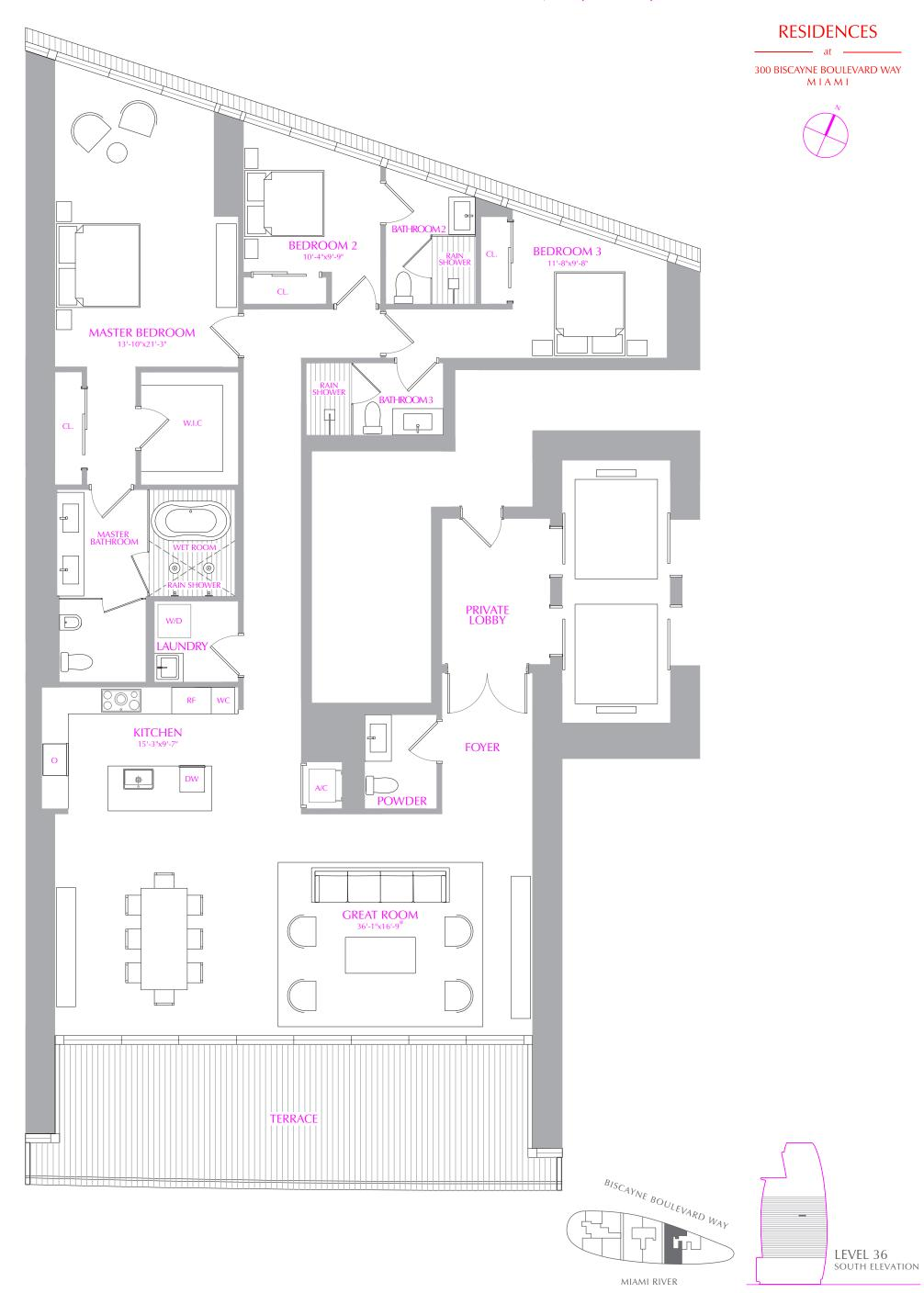




3 BEDROOMS 3.5 BATHROOMS

INTERIOR: 2,422 SQ. FT. 225 SQ. M. EXTERIOR: 420 SQ. FT. 39 SQ. M. TOTAL: 2,842 SQ. FT. 264 SQ. M.



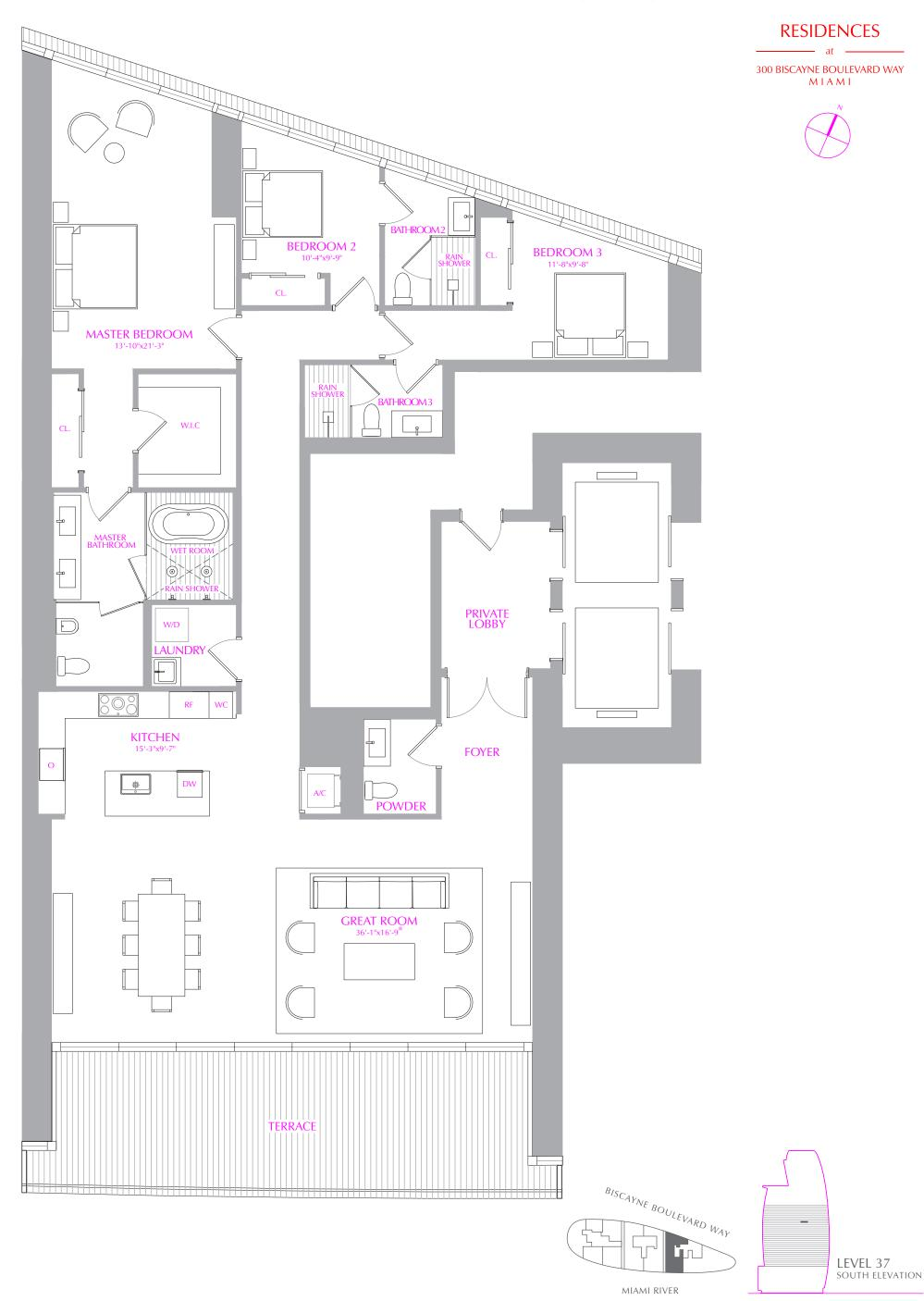




3 BEDROOMS 3.5 BATHROOMS

INTERIOR: 2,422 SQ. FT. 225 SQ. M. 420 SQ. FT. 39 SQ. M. **EXTERIOR:** 2,842 SQ. FT. 264 SQ. M. TOTAL:

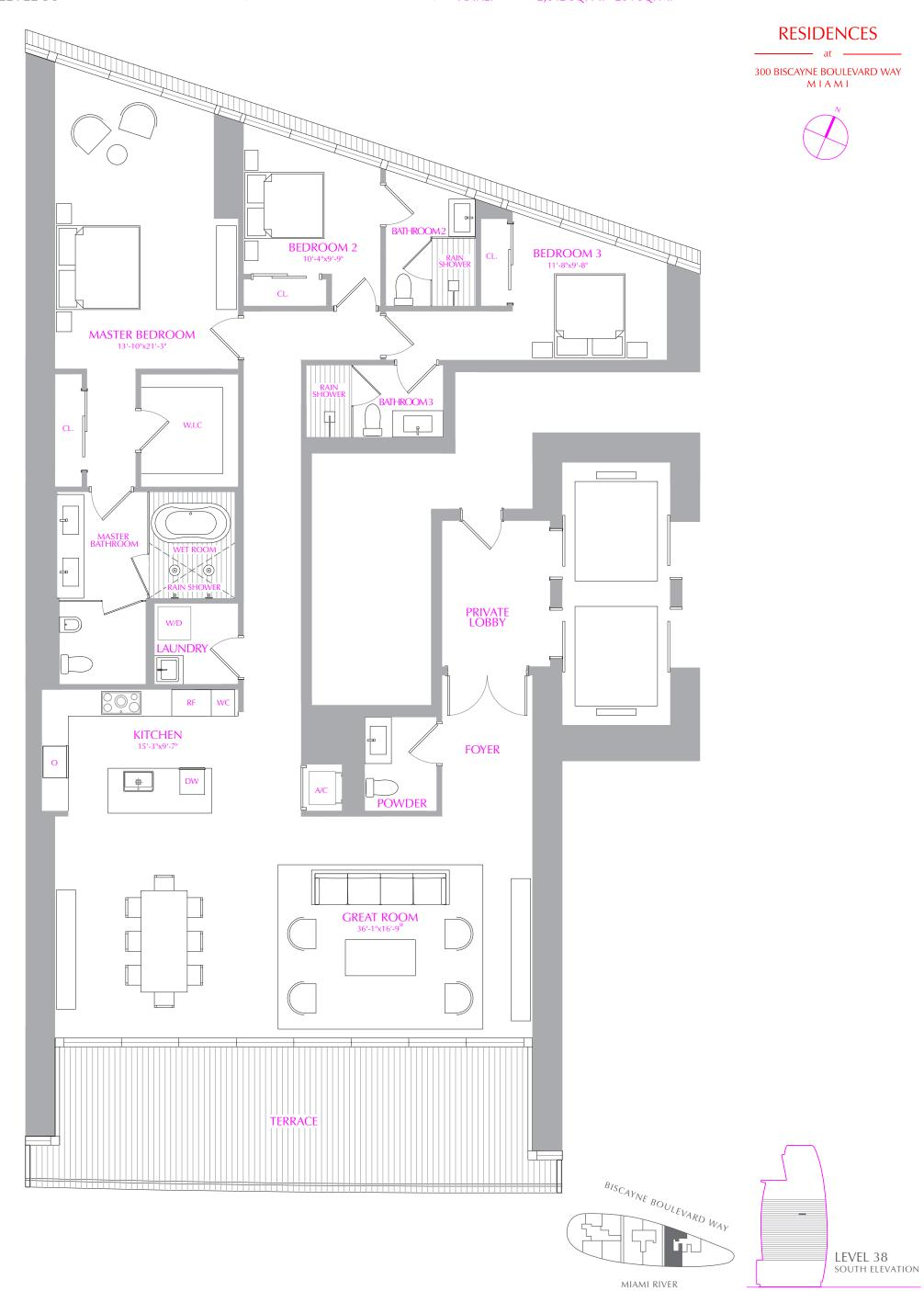






3 BEDROOMS 3.5 BATHROOMS INTERIOR: 2,422 SQ. FT. 225 SQ. M. EXTERIOR: 420 SQ. FT. 39 SQ. M. TOTAL: 2,842 SQ. FT. 264 SQ. M.

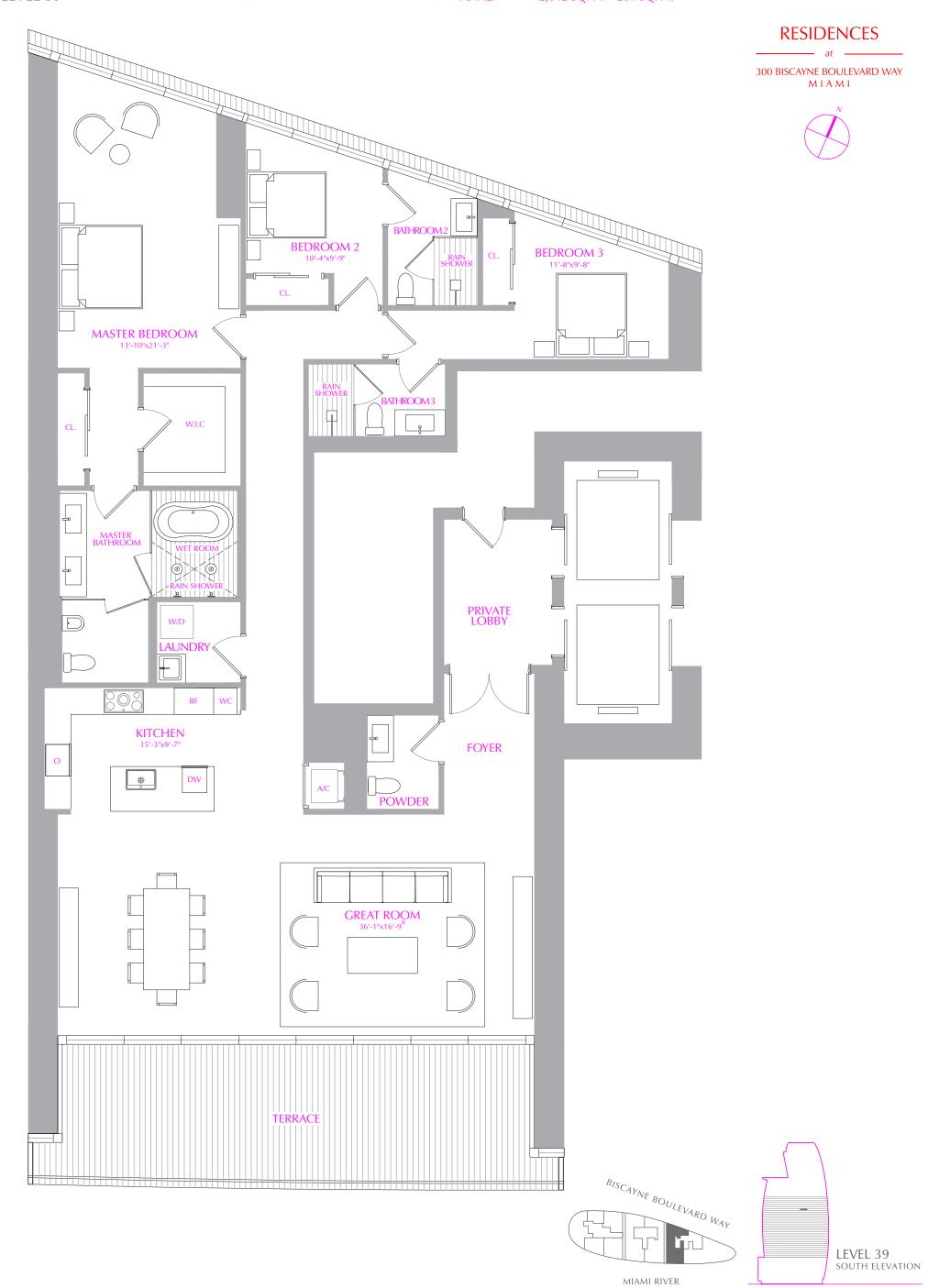






3 BEDROOMS 3.5 BATHROOMS **INTERIOR:** 2,422 SQ. FT. 225 SQ. M. 420 SQ. FT. 39 SQ. M. **EXTERIOR:** 2,842 SQ. FT. 264 SQ. M. TOTAL:

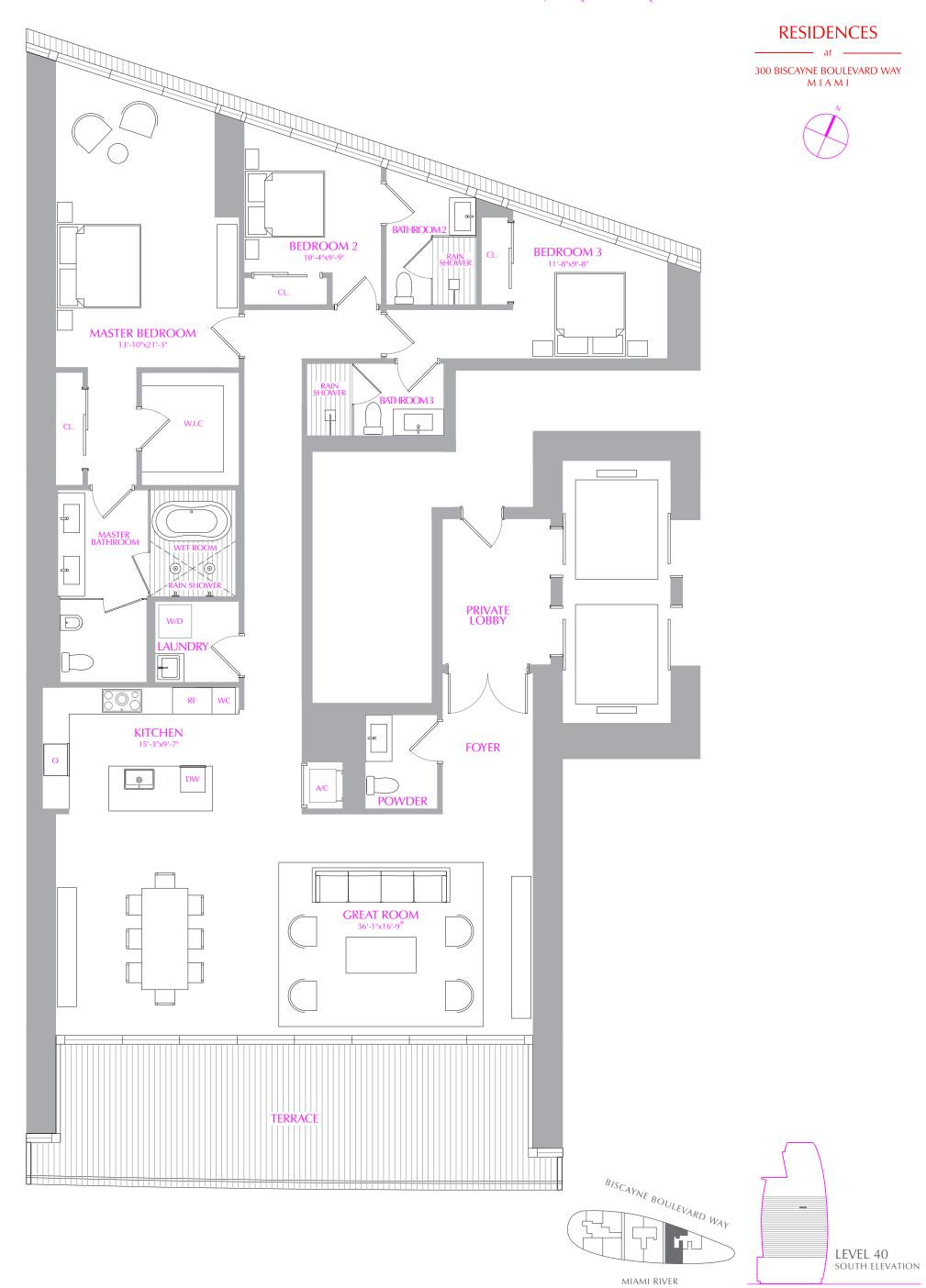






3 BEDROOMS 3.5 BATHROOMS INTERIOR: 2,422 SQ. FT. 225 SQ. M. EXTERIOR: 420 SQ. FT. 39 SQ. M. TOTAL: 2,842 SQ. FT. 264 SQ. M.



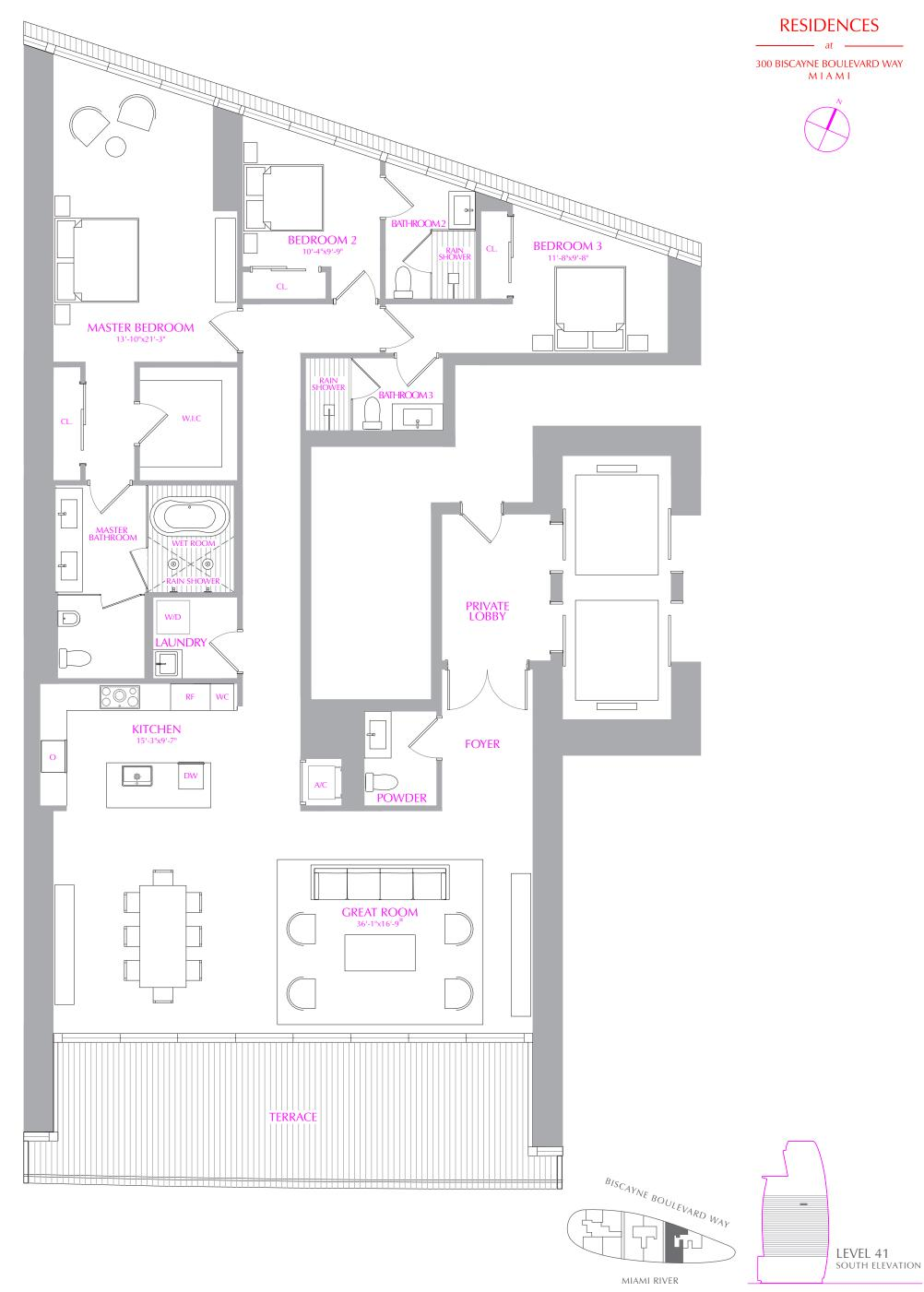




3 BEDROOMS 3.5 BATHROOMS

INTERIOR: 2,422 SQ. FT. 225 SQ. M. 420 SQ. FT. 39 SQ. M. **EXTERIOR:** 2,842 SQ. FT. 264 SQ. M. TOTAL:



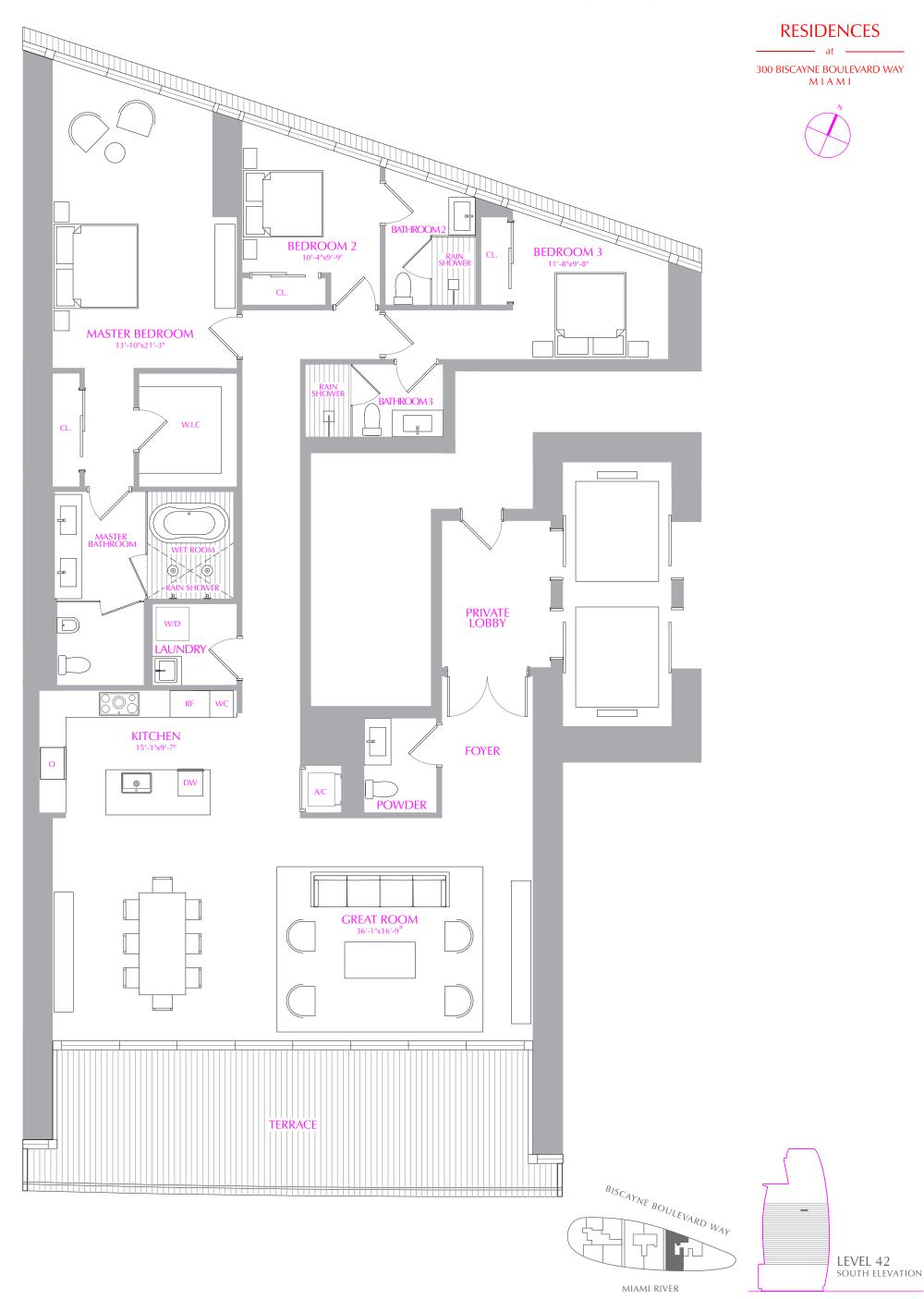




3 BEDROOMS 3.5 BATHROOMS

2,422 SQ. FT. 225 SQ. M. **INTERIOR:** 420 SQ. FT. 39 SQ. M. **EXTERIOR:** TOTAL: 2,842 SQ. FT. 264 SQ. M.



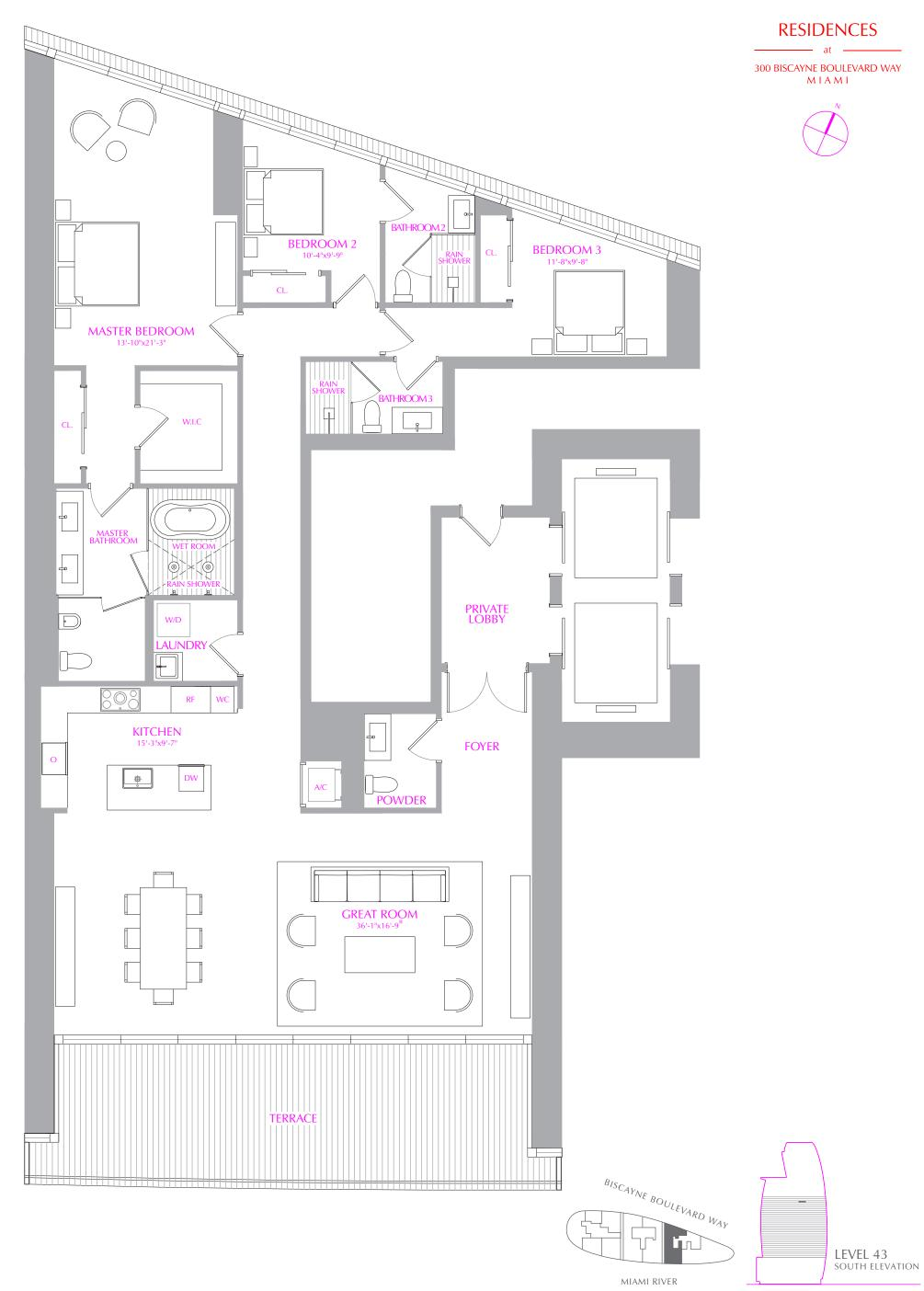




3 BEDROOMS 3.5 BATHROOMS

INTERIOR: 2,422 SQ. FT. 225 SQ. M. EXTERIOR: 420 SQ. FT. 39 SQ. M. TOTAL: 2,842 SQ. FT. 264 SQ. M.

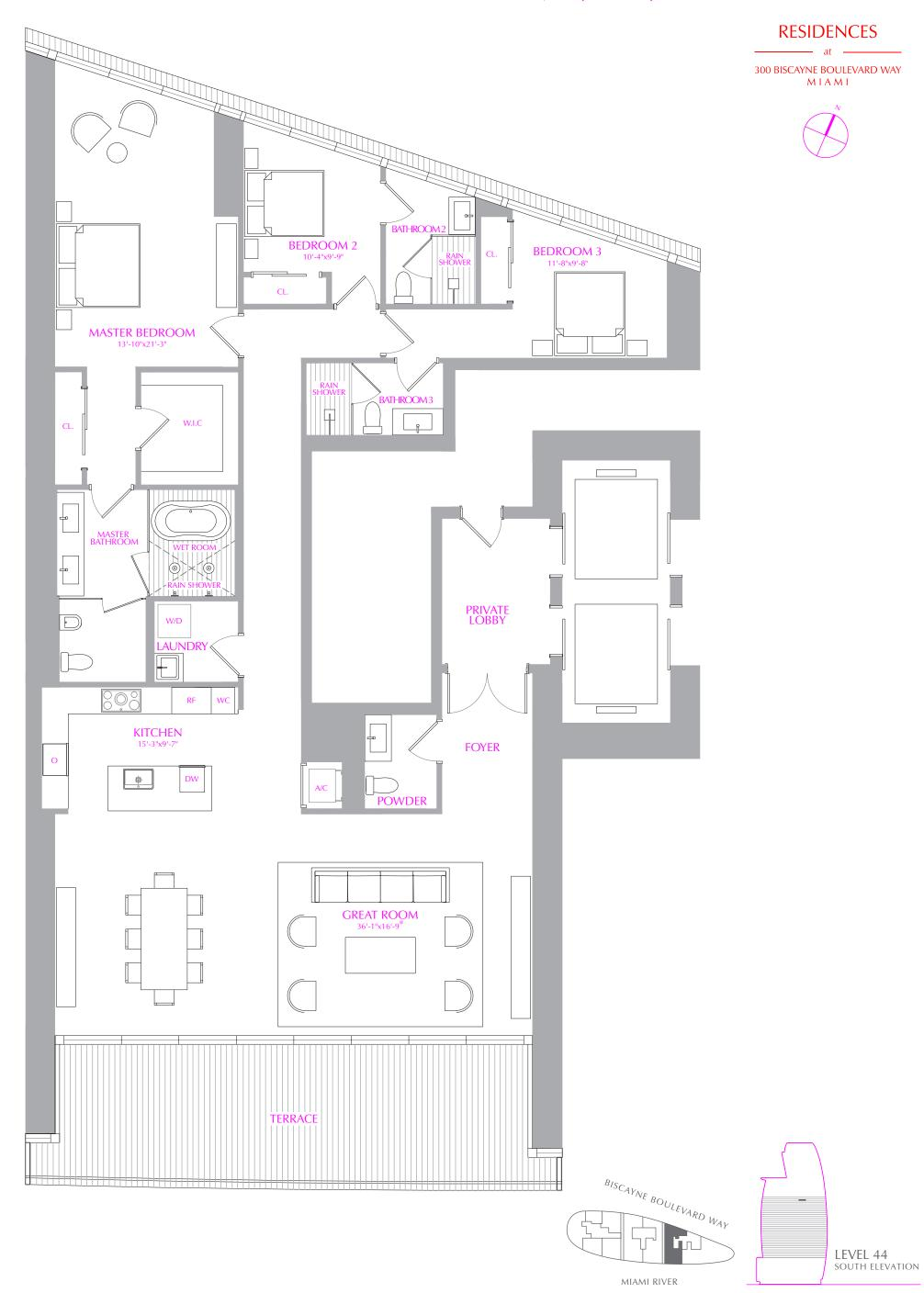






3 BEDROOMS 3.5 BATHROOMS **INTERIOR:** 2,422 SQ. FT. 225 SQ. M. 420 SQ. FT. 39 SQ. M. **EXTERIOR:** 2,842 SQ. FT. 264 SQ. M. TOTAL:

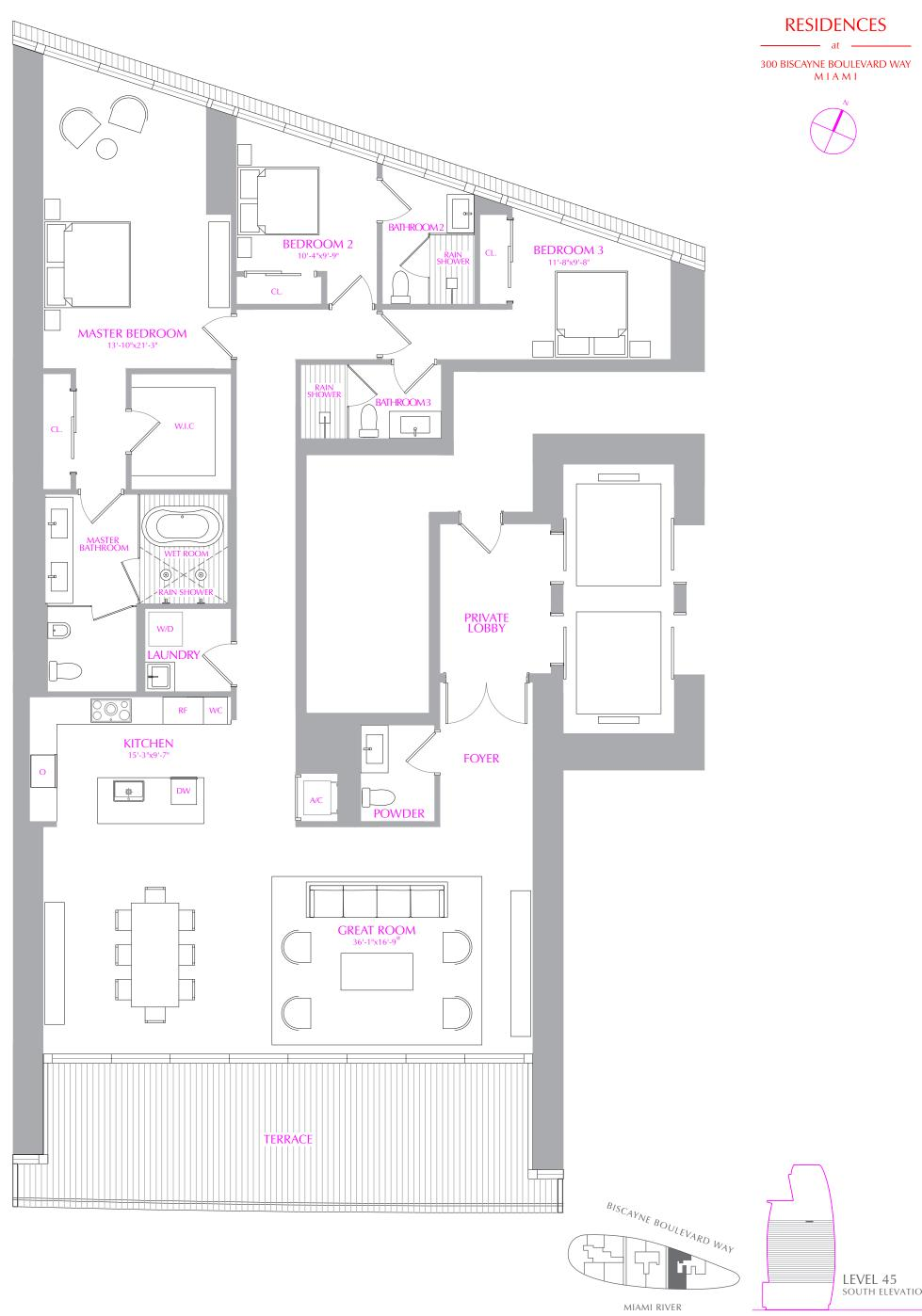






3 BEDROOMS 3.5 BATHROOMS INTERIOR: 2,422 SQ. FT. 225 SQ. M. EXTERIOR: 420 SQ. FT. 39 SQ. M. TOTAL: 2,842 SQ. FT. 264 SQ. M.







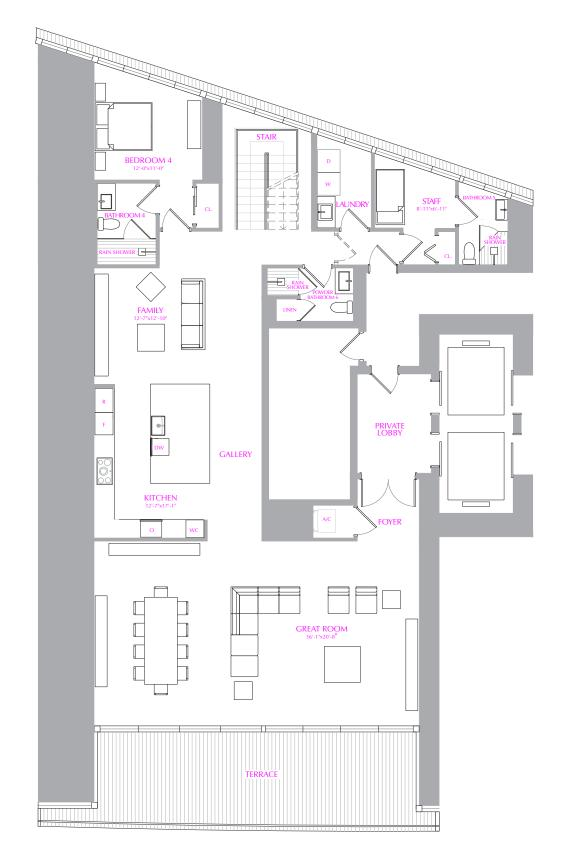
SKY RESIDENCES RESIDENCES 02

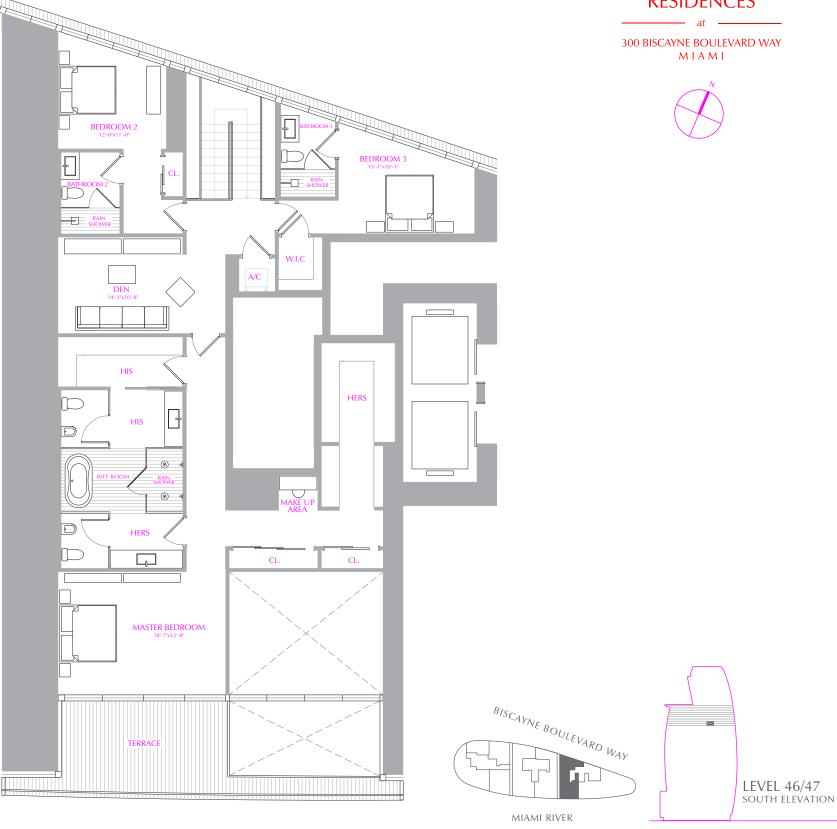
LEVEL 46/47 DUPLEX

4 BEDROOMS 6 BATHROOMS FAMILY + DEN + STAFF **INTERIOR:** 4,434 SQ. FT. 412 SQ. M. **EXTERIOR:** 645 SQ. FT. 60 SQ. M. TOTAL: 5,079 SQ. FT. 472 SQ. M.









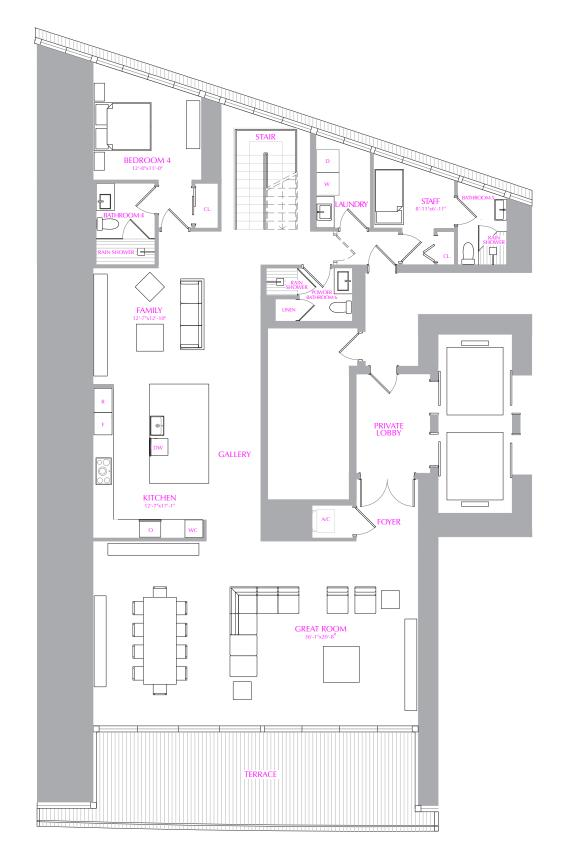
SKY RESIDENCES RESIDENCES 02

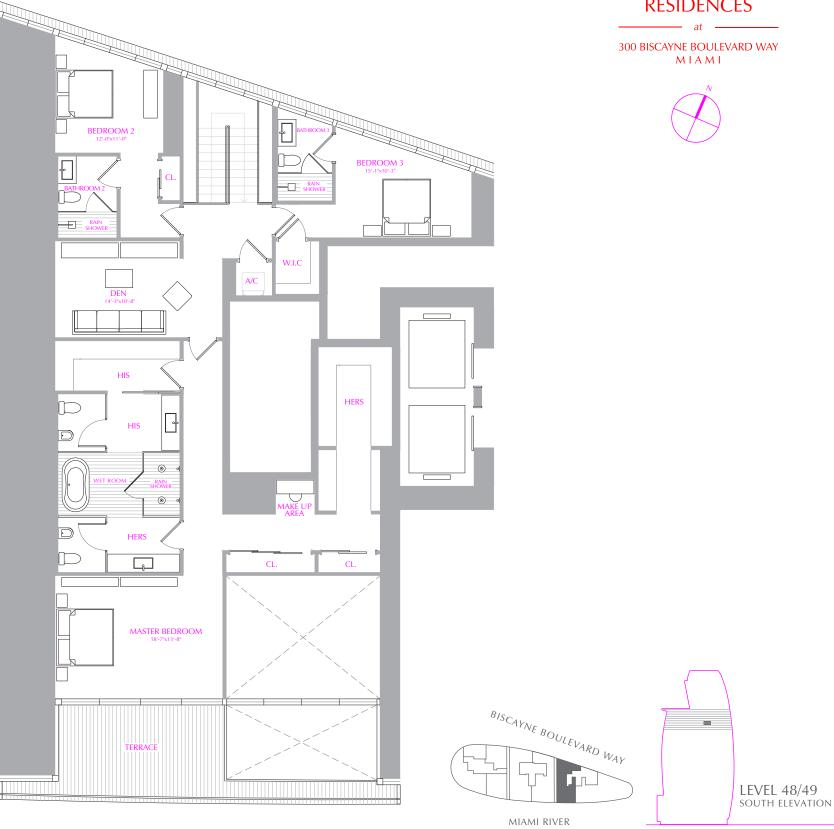
LEVEL 48/49 DUPLEX

4 BEDROOMS 6 BATHROOMS FAMILY + DEN + STAFF **INTERIOR:** 4,434 SQ. FT. 412 SQ. M. **EXTERIOR:** 645 SQ. FT. 60 SQ. M. TOTAL: 5,079 SQ. FT. 472 SQ. M.









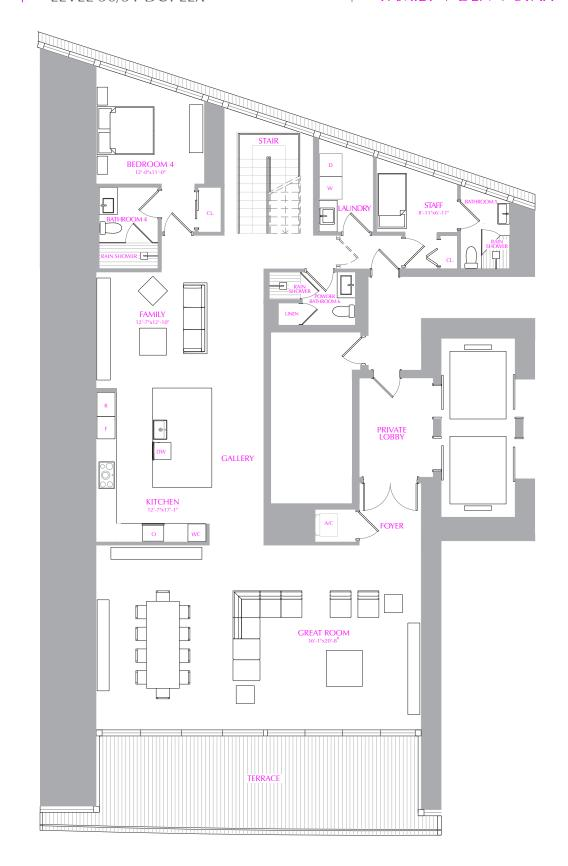


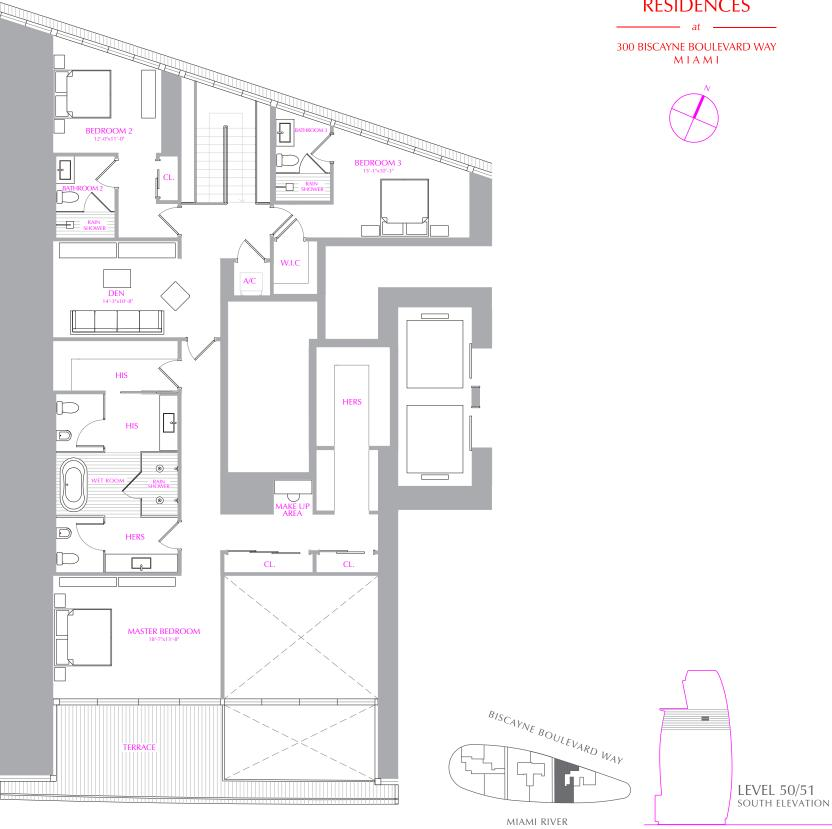
SKY RESIDENCES RESIDENCES 02 LEVEL 50/51 DUPLEX

4 BEDROOMS 6 BATHROOMS FAMILY + DEN + STAFF **INTERIOR:** 4,283 SQ. FT. 398 SQ. M. **EXTERIOR:** 645 SQ. FT. 60 SQ. M. TOTAL: 4,928 SQ. FT. 458 SQ. M.









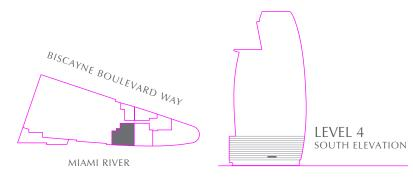
INTERIOR: 1,817 SQ. FT. 169 SQ. M. **EXTERIOR:** 278 SQ. FT. 26 SQ. M. TOTAL: 2,095 SQ. FT. 195 SQ. M.



RESIDENCES







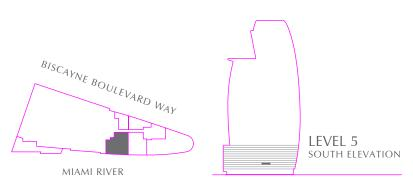
INTERIOR: 1,829 SQ. FT. 170 SQ. M. **EXTERIOR:** 278 SQ. FT. 26 SQ. M. TOTAL: 2,107 SQ. FT. 196 SQ. M.



RESIDENCES









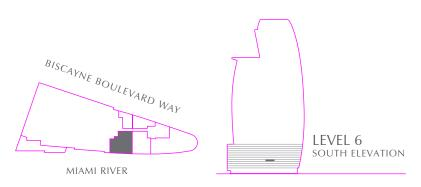
INTERIOR: 1,829 SQ. FT. 170 SQ. M. **EXTERIOR:** 278 SQ. FT. 26 SQ. M. TOTAL: 2,107 SQ. FT. 196 SQ. M.



RESIDENCES







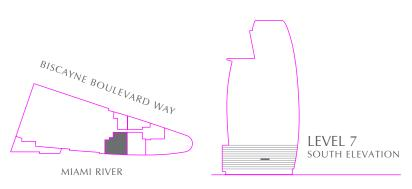
INTERIOR: 1,829 SQ. FT. 170 SQ. M. **EXTERIOR:** 278 SQ. FT. 26 SQ. M. TOTAL: 2,107 SQ. FT. 196 SQ. M.



RESIDENCES









2 BEDROOMS 3 BATHROOMS CONV. DEN

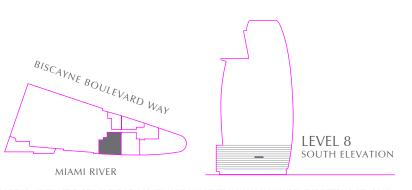
INTERIOR: 1,829 SQ. FT. 170 SQ. M. **EXTERIOR:** 278 SQ. FT. 26 SQ. M. TOTAL: 2,107 SQ. FT. 196 SQ. M.



RESIDENCES







2 BEDROOMS 3 BATHROOMS CONV. DEN

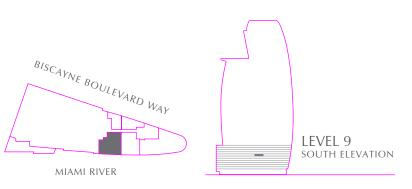
INTERIOR: 1,829 SQ. FT. 170 SQ. M. **EXTERIOR:** 278 SQ. FT. 26 SQ. M. TOTAL: 2,107 SQ. FT. 196 SQ. M.



RESIDENCES







RIVER RESIDENCES RESIDENCES 03

2 BEDROOMS 3 BATHROOMS CONV. DEN

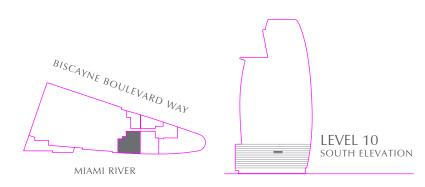
INTERIOR: 1,829 SQ. FT. 170 SQ. M. **EXTERIOR:** 278 SQ. FT. 26 SQ. M. TOTAL: 2,107 SQ. FT. 196 SQ. M.



RESIDENCES







RIVER RESIDENCES RESIDENCES 03

2 BEDROOMS 3 BATHROOMS CONV. DEN

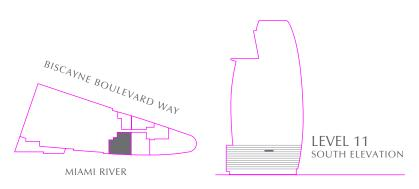
INTERIOR: 1,829 SQ. FT. 170 SQ. M. **EXTERIOR:** 278 SQ. FT. 26 SQ. M. TOTAL: 2,107 SQ. FT. 196 SQ. M.



RESIDENCES







2 BEDROOMS 3 BATHROOMS CONV. DEN

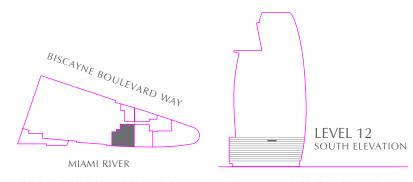
INTERIOR: 1,829 SQ. FT. 170 SQ. M. **EXTERIOR:** 278 SQ. FT. 26 SQ. M. TOTAL: 2,107 SQ. FT. 196 SQ. M.



RESIDENCES







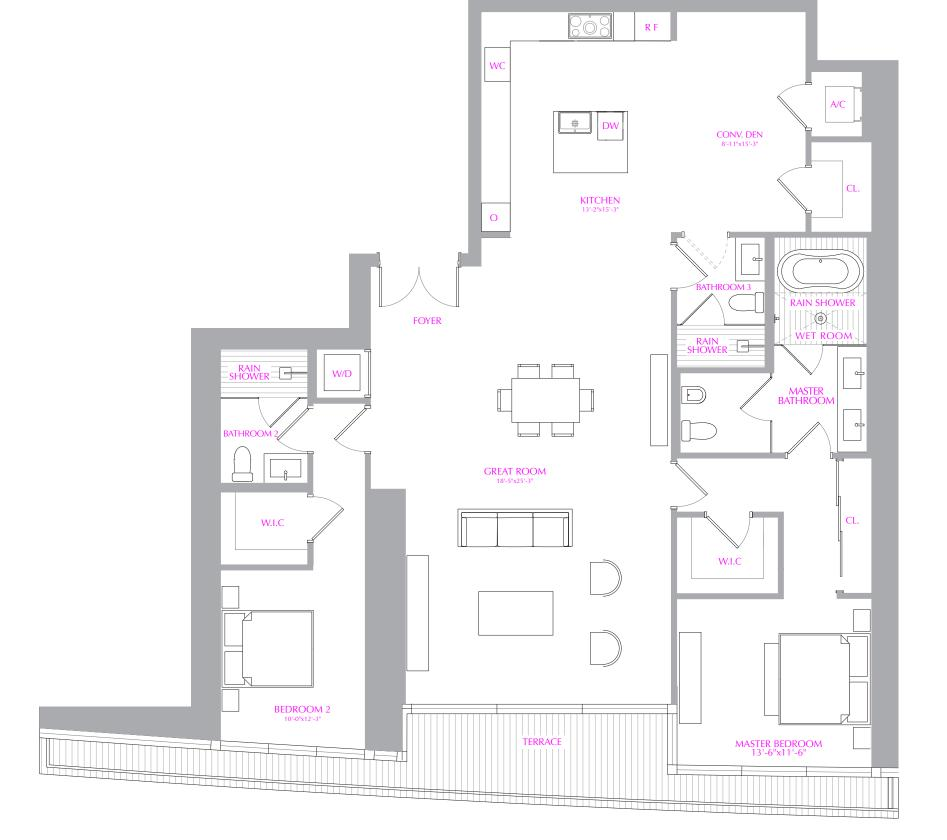
2 BEDROOMS 3 BATHROOMS CONV. DEN

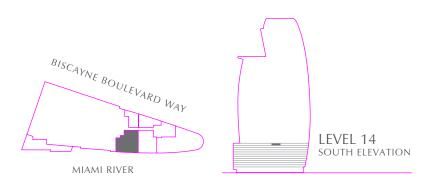
INTERIOR: 1,973 SQ. FT. 183 SQ. M. **EXTERIOR:** 278 SQ. FT. 26 SQ. M. TOTAL: 2,251 SQ. FT. 209 SQ. M.



RESIDENCES









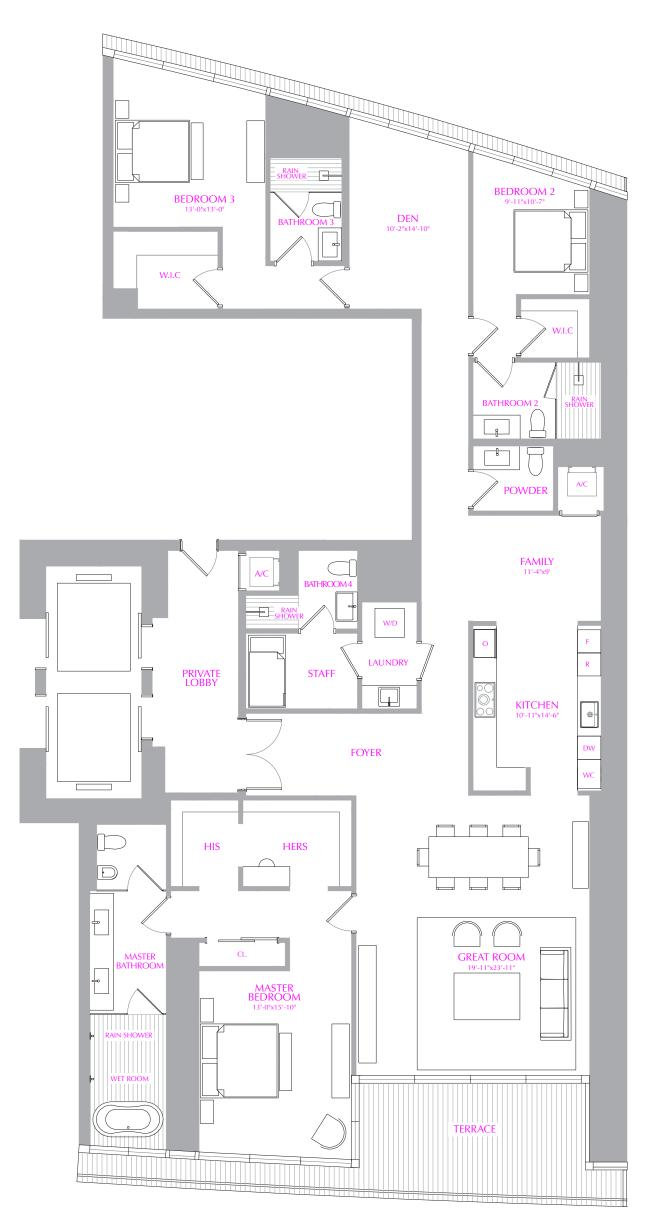
INTERIOR: 3,078 SQ. FT. 286 SQ. M. EXTERIOR: 295 SQ. FT. 27 SQ. M. TOTAL: 3,373 SQ. FT. 313 SQ. M.



RESIDENCES

300 BISCAYNE BOULEVARD WAY M I A M I









LEVEL 15 SOUTH ELEVATION

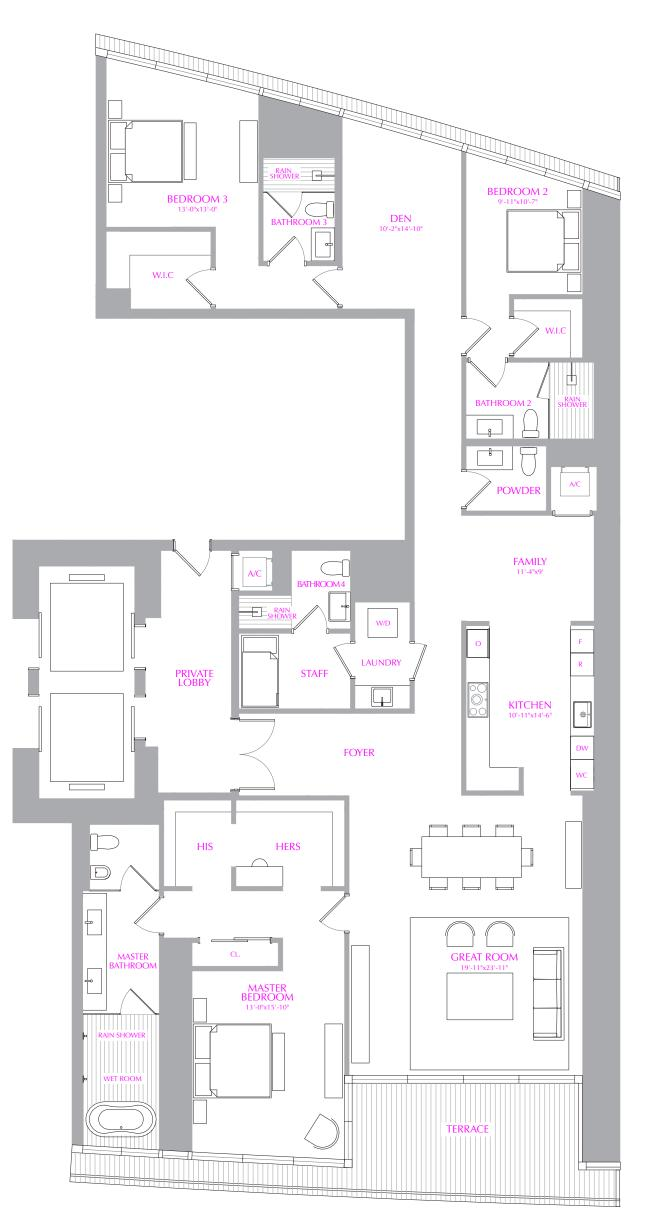


INTERIOR: 3,078 SQ. FT. 286 SQ. M. EXTERIOR: 295 SQ. FT. 27 SQ. M. TOTAL: 3,373 SQ. FT. 313 SQ. M.



RESIDENCES











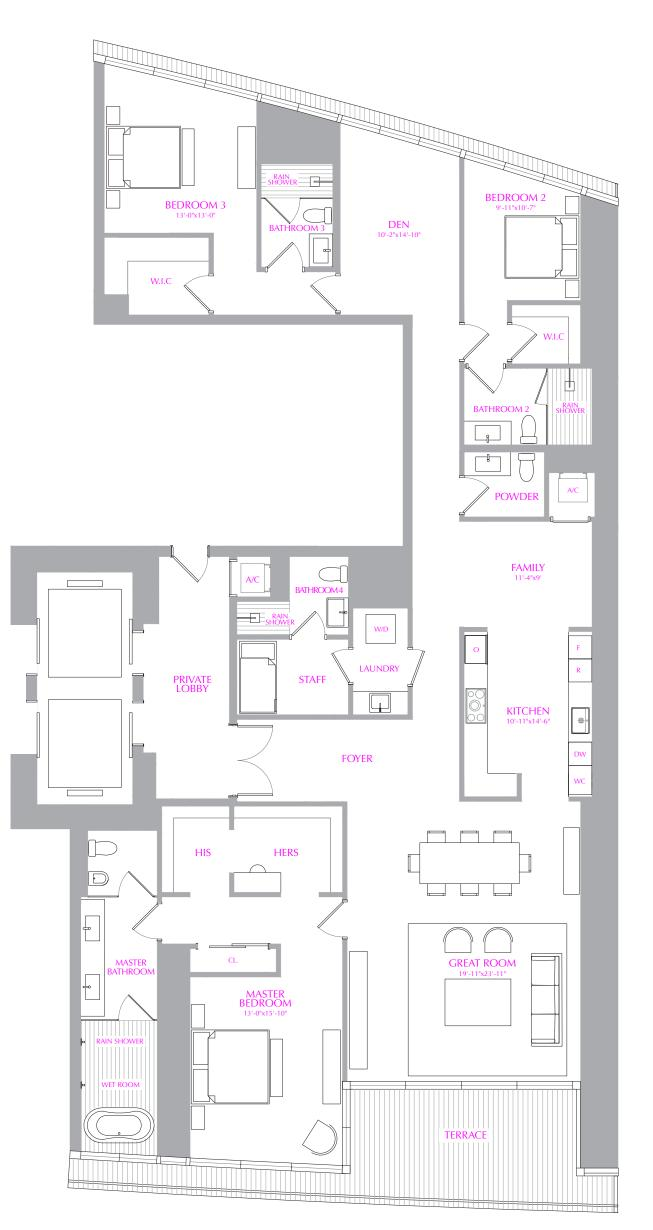
INTERIOR: 3,078 SQ. FT. 286 SQ. M. EXTERIOR: 295 SQ. FT. 27 SQ. M. TOTAL: 3,373 SQ. FT. 313 SQ. M.



RESIDENCES

300 BISCAYNE BOULEVARD WAY M I A M I









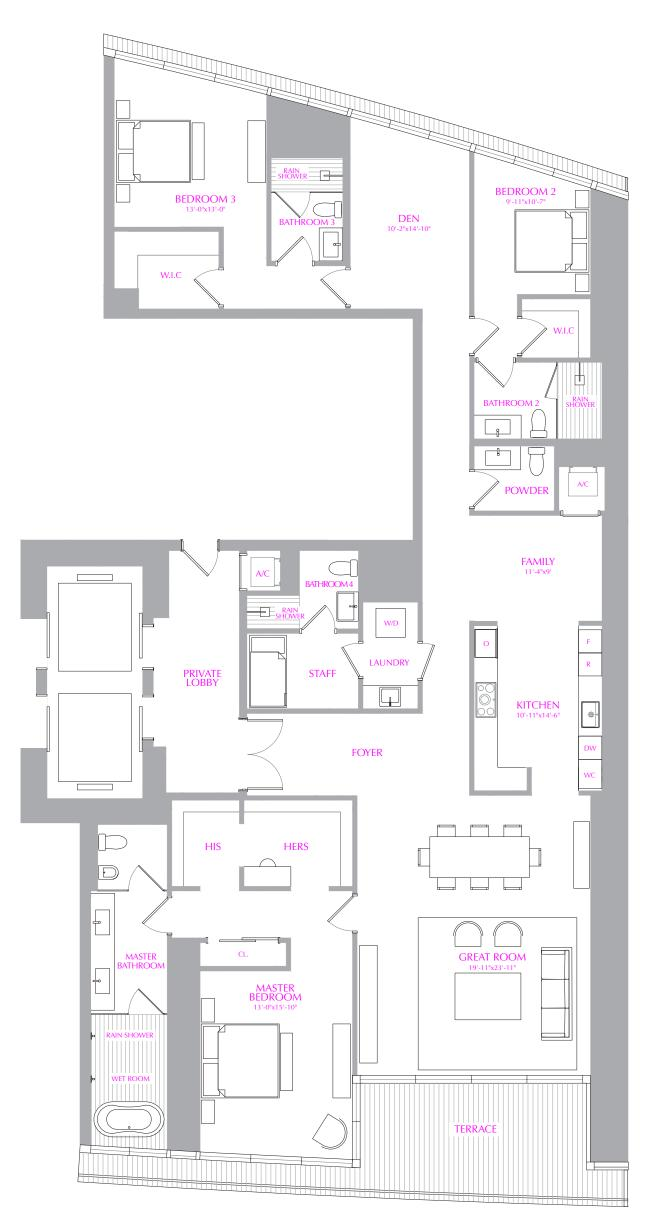
LEVEL 17 SOUTH ELEVATION

INTERIOR: 3,078 SQ. FT. 286 SQ. M. EXTERIOR: 295 SQ. FT. 27 SQ. M. TOTAL: 3,373 SQ. FT. 313 SQ. M.



RESIDENCES











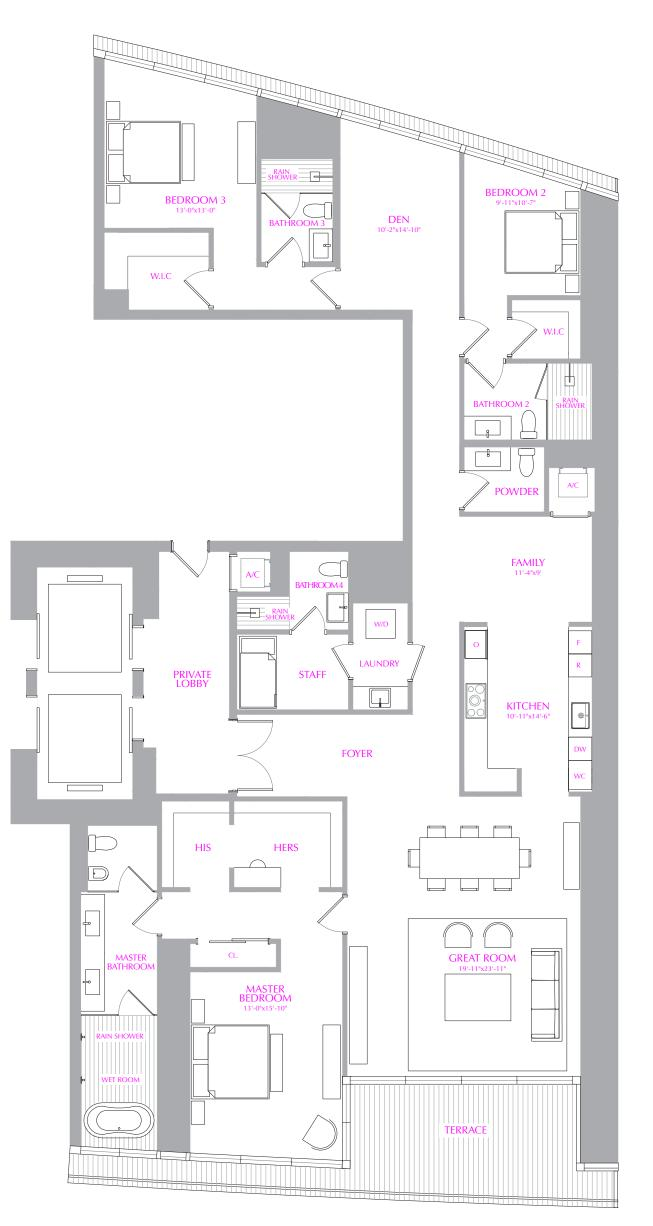
INTERIOR: 3,078 SQ. FT. 286 SQ. M. EXTERIOR: 295 SQ. FT. 27 SQ. M. TOTAL: 3,373 SQ. FT. 313 SQ. M.



RESIDENCES

300 BISCAYNE BOULEVARD WAY M I A M I









LEVEL 19 SOUTH ELEVATION



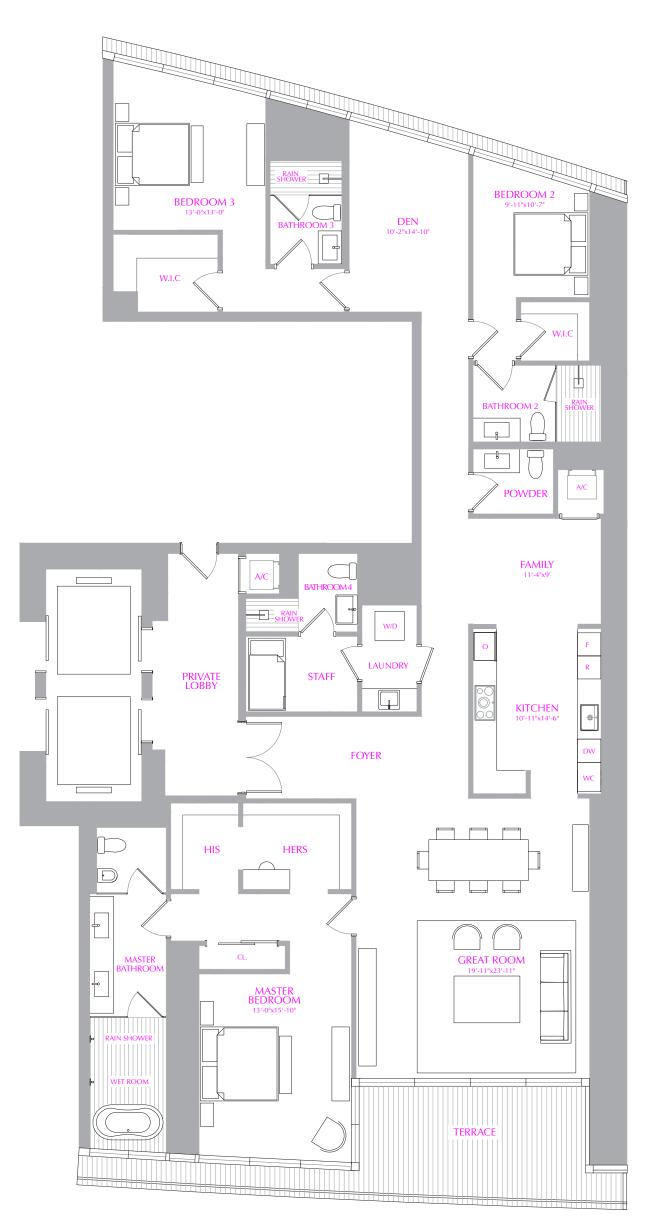
INTERIOR: 3,078 SQ. FT. 286 SQ. M. EXTERIOR: 295 SQ. FT. 27 SQ. M. TOTAL: 3,373 SQ. FT. 313 SQ. M.




RESIDENCES

300 BISCAYNE BOULEVARD WAY M I A M I









LEVEL 20 SOUTH ELEVATION



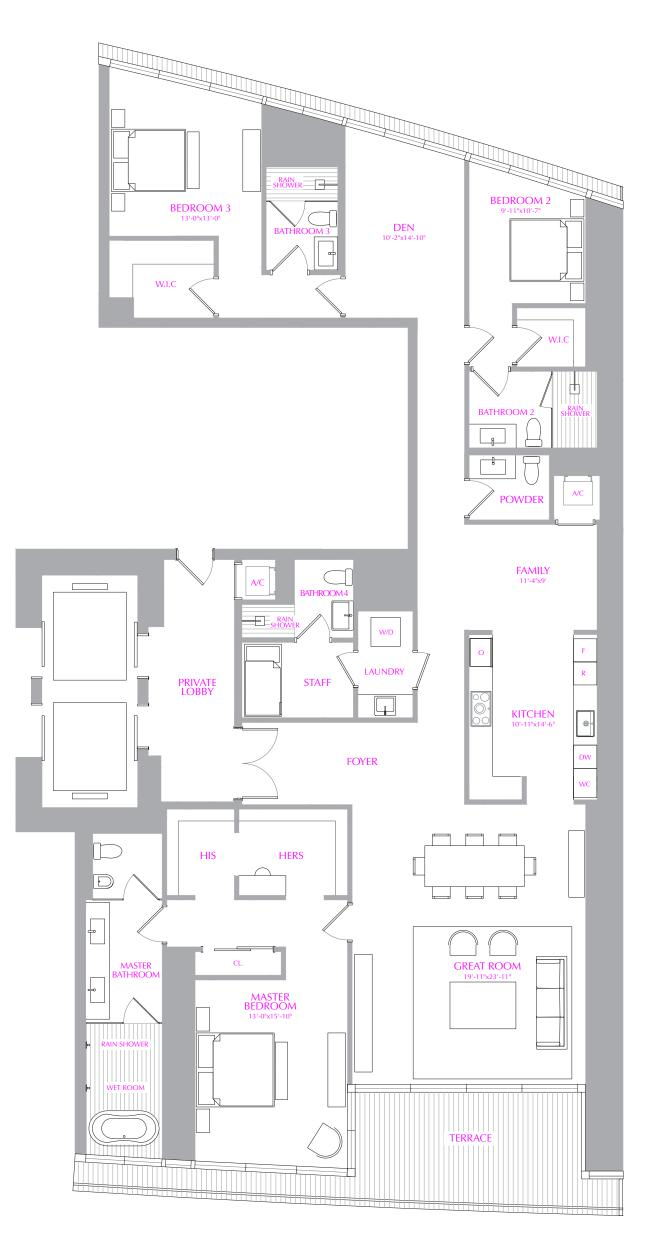
INTERIOR: 3,078 SQ. FT. 286 SQ. M. EXTERIOR: 295 SQ. FT. 27 SQ. M. TOTAL: 3,373 SQ. FT. 313 SQ. M.



RESIDENCES

300 BISCAYNE BOULEVARD WAY M I A M I









LEVEL 21 SOUTH ELEVATION



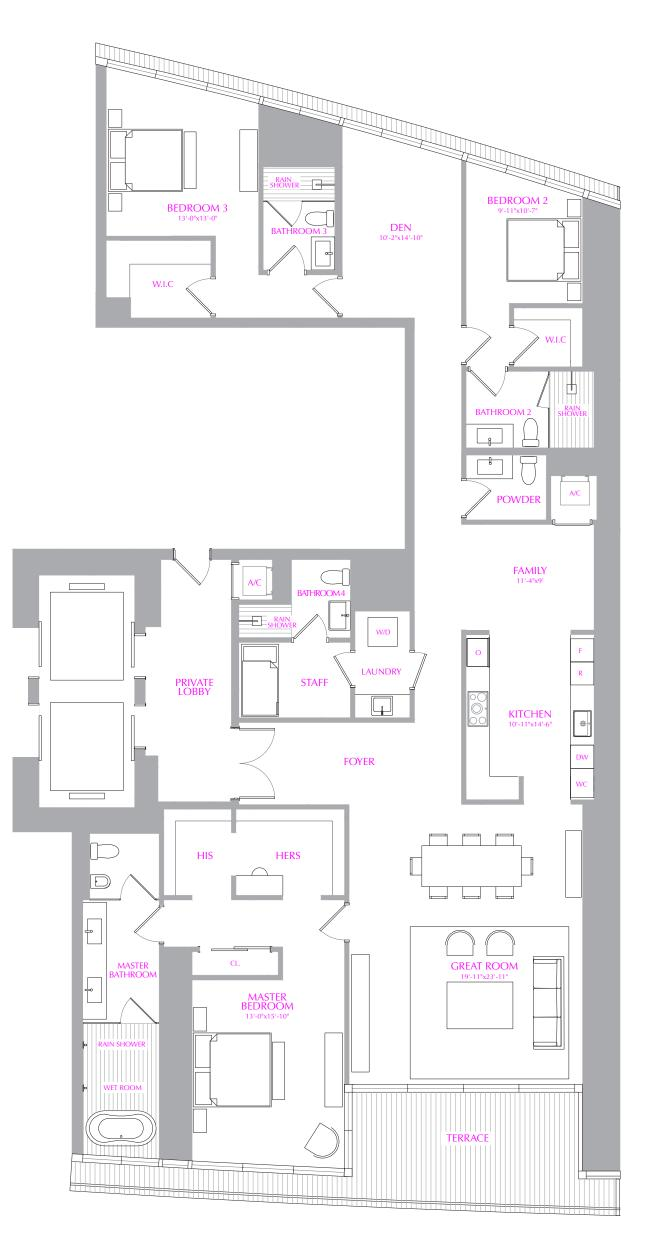
INTERIOR: 3,078 SQ. FT. 286 SQ. M. EXTERIOR: 295 SQ. FT. 27 SQ. M. TOTAL: 3,373 SQ. FT. 313 SQ. M.



RESIDENCES

300 BISCAYNE BOULEVARD WAY M I A M I









LEVEL 22 SOUTH ELEVATION



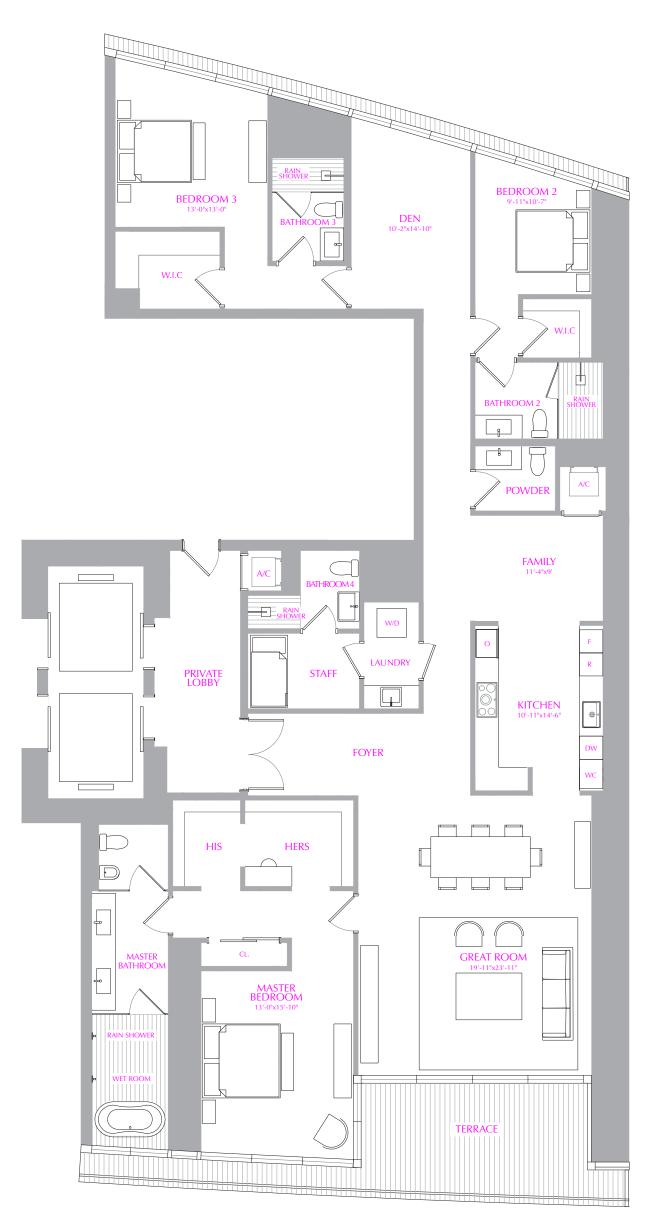
INTERIOR: 3,078 SQ. FT. 286 SQ. M. EXTERIOR: 295 SQ. FT. 27 SQ. M. TOTAL: 3,373 SQ. FT. 313 SQ. M.



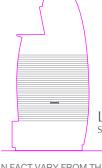
RESIDENCES

300 BISCAYNE BOULEVARD WAY M I A M I









LEVEL 23 SOUTH ELEVATION



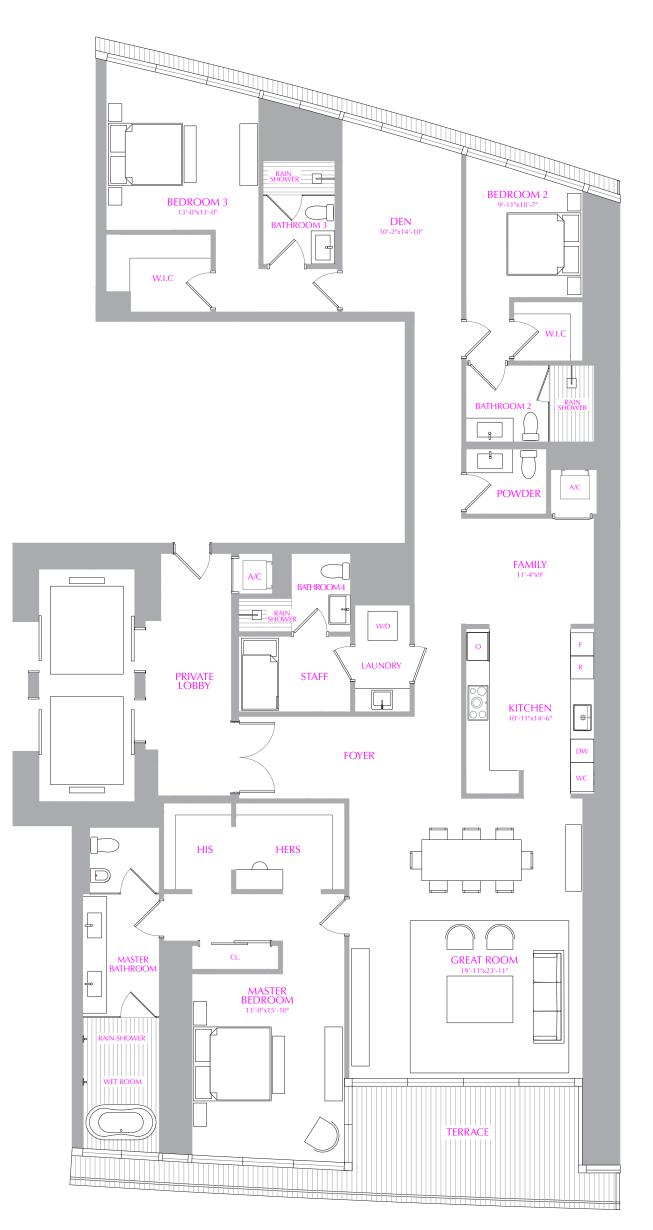
INTERIOR: 3,078 SQ. FT. 286 SQ. M. EXTERIOR: 295 SQ. FT. 27 SQ. M. TOTAL: 3,373 SQ. FT. 313 SQ. M.



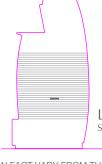
RESIDENCES

300 BISCAYNE BOULEVARD WAY M I A M I









LEVEL 24 SOUTH ELEVATION


INTERIOR: 3,078 SQ. FT. 286 SQ. M. EXTERIOR: 295 SQ. FT. 27 SQ. M. TOTAL: 3,373 SQ. FT. 313 SQ. M.



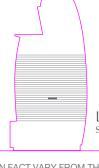
RESIDENCES

300 BISCAYNE BOULEVARD WAY M I A M I









LEVEL 25 SOUTH ELEVATION


INTERIOR: 3,078 SQ. FT. 286 SQ. M. EXTERIOR: 295 SQ. FT. 27 SQ. M. TOTAL: 3,373 SQ. FT. 313 SQ. M.



RESIDENCES

300 BISCAYNE BOULEVARD WAY M I A M I









LEVEL 26 SOUTH ELEVATION

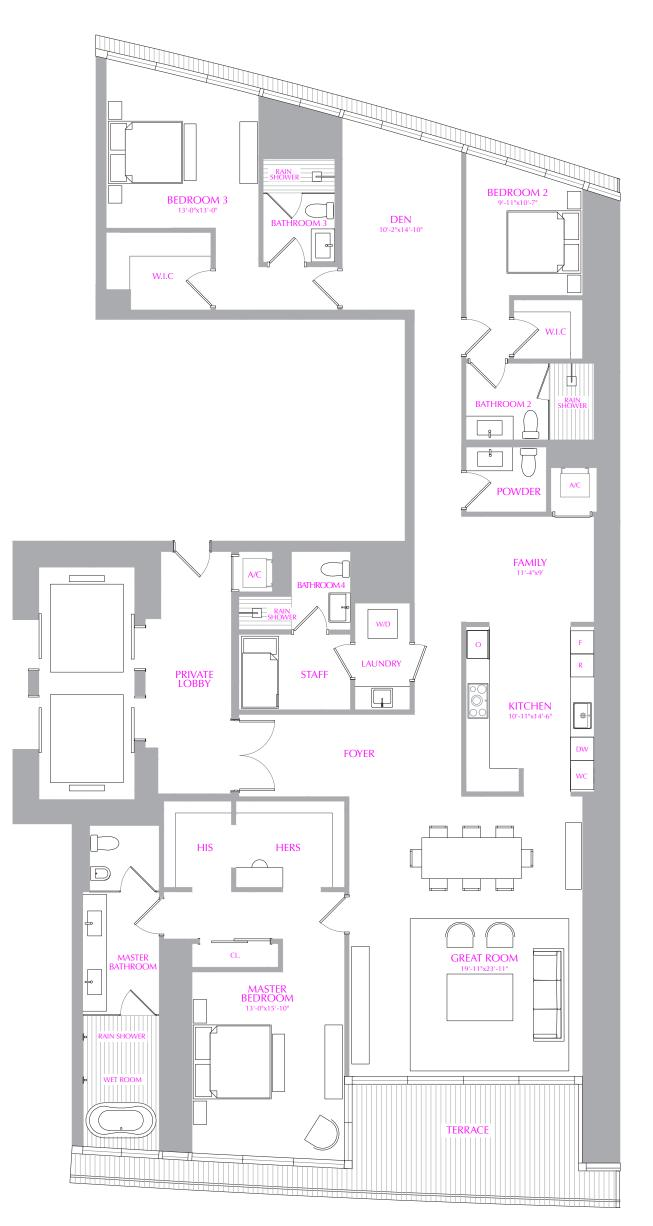


INTERIOR: 3,078 SQ. FT. 286 SQ. M. EXTERIOR: 295 SQ. FT. 27 SQ. M. TOTAL: 3,373 SQ. FT. 313 SQ. M.



RESIDENCES












INTERIOR: 3,078 SQ. FT. 286 SQ. M. EXTERIOR: 295 SQ. FT. 27 SQ. M. TOTAL: 3,373 SQ. FT. 313 SQ. M.



RESIDENCES

300 BISCAYNE BOULEVARD WAY M I A M I









LEVEL 28 SOUTH ELEVATION

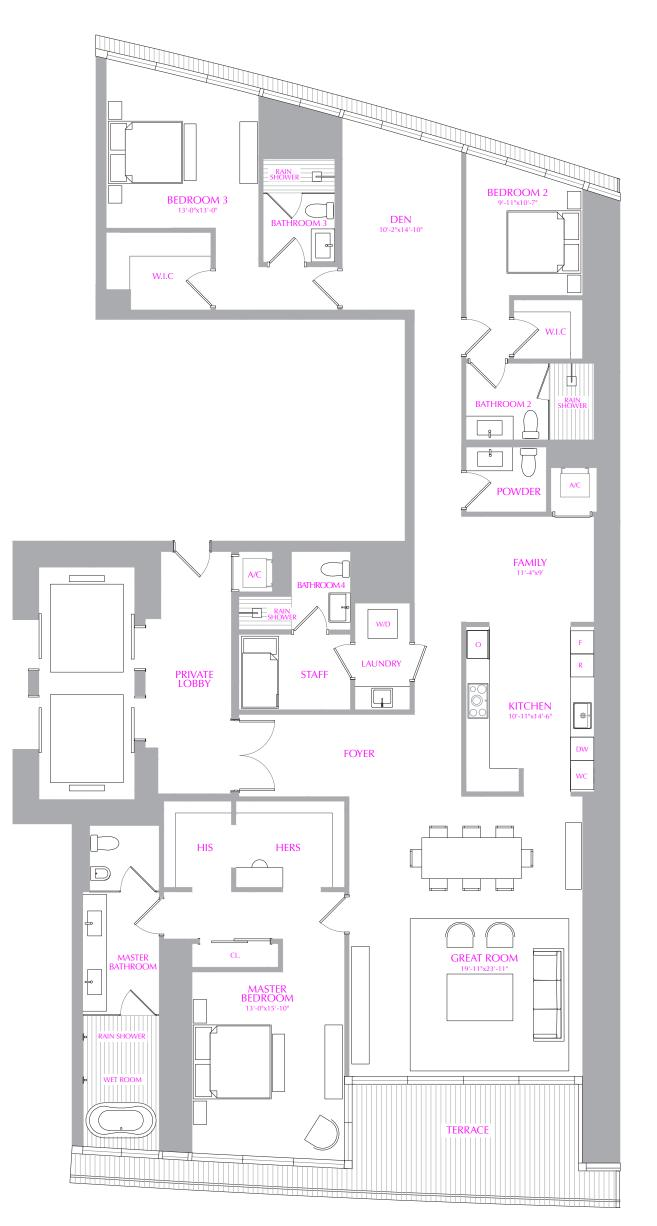


INTERIOR: 3,078 SQ. FT. 286 SQ. M. EXTERIOR: 295 SQ. FT. 27 SQ. M. TOTAL: 3,373 SQ. FT. 313 SQ. M.

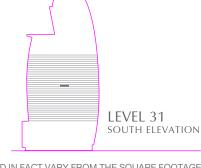


RESIDENCES











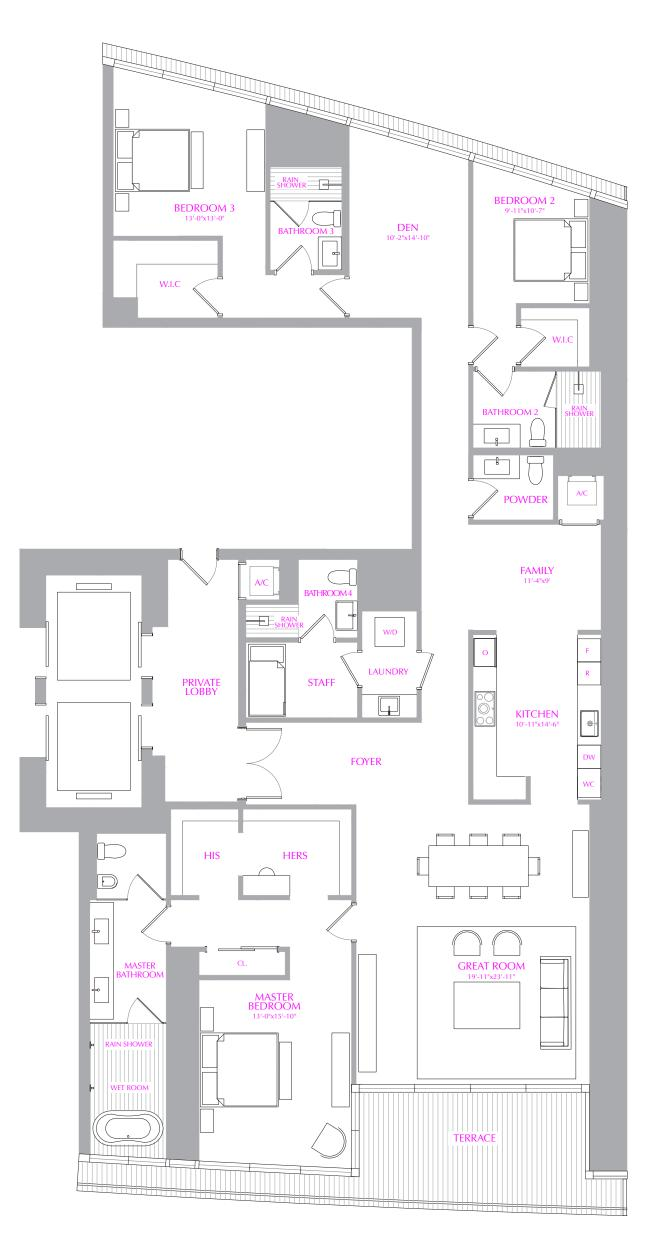
INTERIOR: 3,078 SQ. FT. 286 SQ. M. EXTERIOR: 295 SQ. FT. 27 SQ. M. TOTAL: 3,373 SQ. FT. 313 SQ. M.



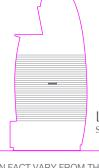
RESIDENCES

300 BISCAYNE BOULEVARD WAY M I A M I









LEVEL 32 SOUTH ELEVATION




INTERIOR: 3,078 SQ. FT. 286 SQ. M. EXTERIOR: 295 SQ. FT. 27 SQ. M. TOTAL: 3,373 SQ. FT. 313 SQ. M.



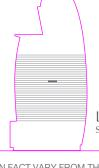
RESIDENCES

300 BISCAYNE BOULEVARD WAY M I A M I









LEVEL 33 SOUTH ELEVATION

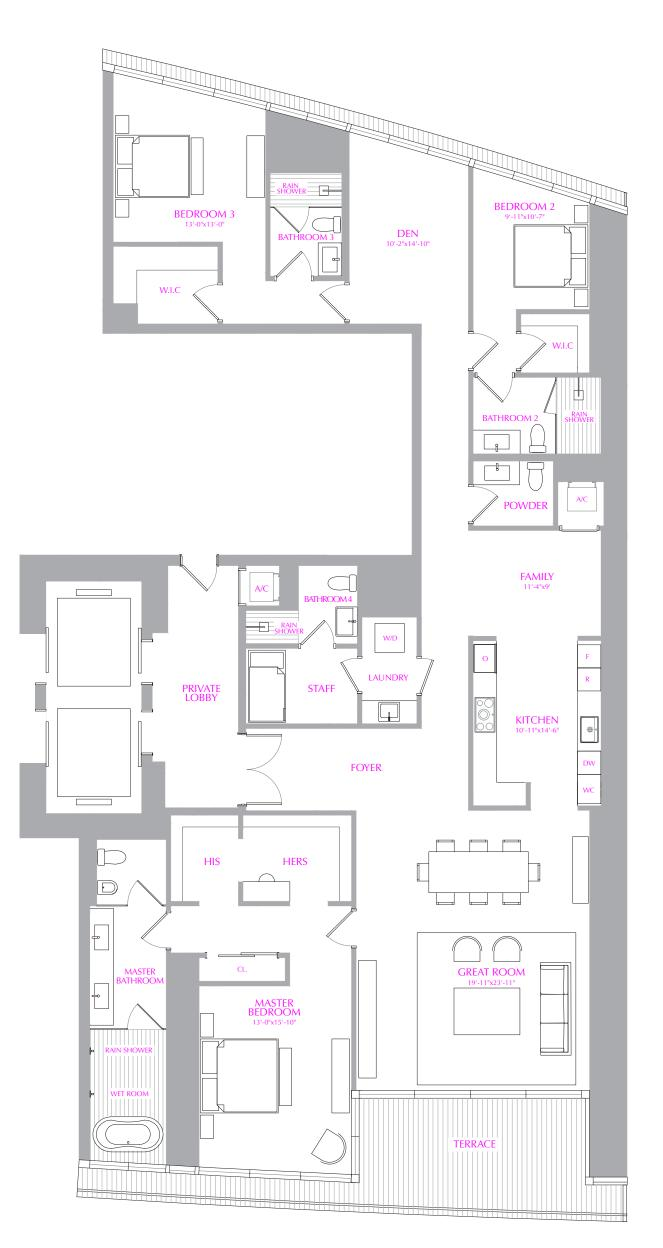


INTERIOR: 3,078 SQ. FT. 286 SQ. M. 295 SQ. FT. 27 SQ. M. **EXTERIOR:** 3,373 SQ. FT. 313 SQ. M. TOTAL:



RESIDENCES












INTERIOR: 3,078 SQ. FT. 286 SQ. M. EXTERIOR: 295 SQ. FT. 27 SQ. M. TOTAL: 3,373 SQ. FT. 313 SQ. M.



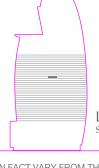
RESIDENCES

300 BISCAYNE BOULEVARD WAY M I A M I









LEVEL 35 SOUTH ELEVATION

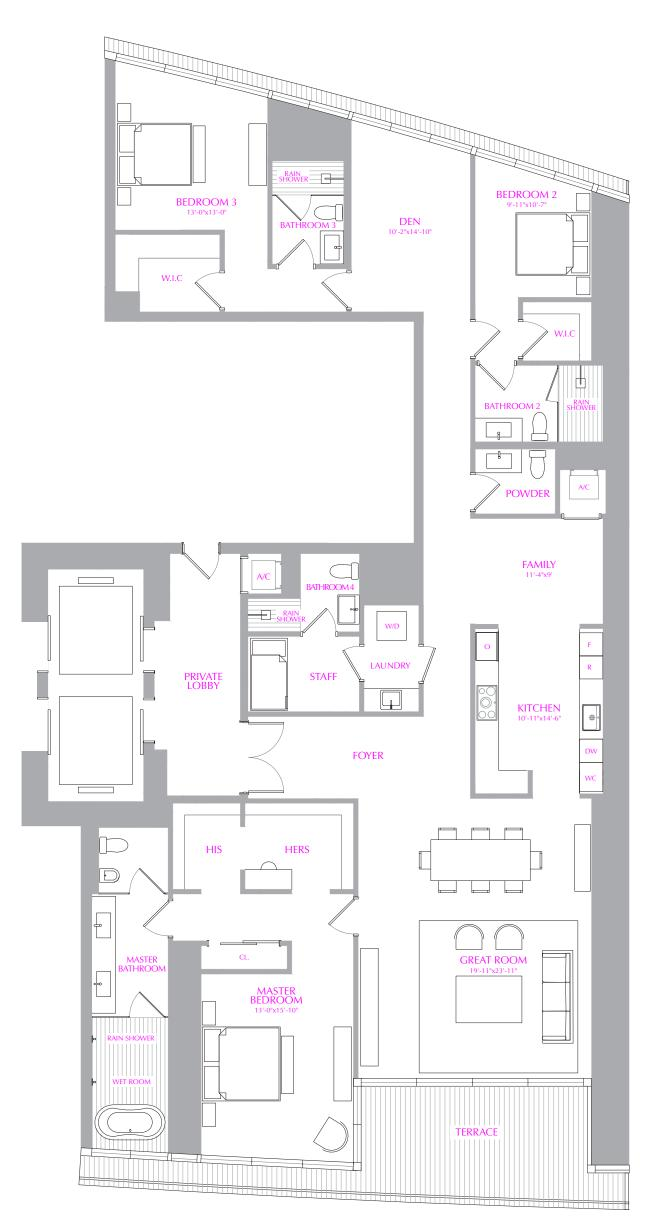
INTERIOR: 3,078 SQ. FT. 286 SQ. M. EXTERIOR: 295 SQ. FT. 27 SQ. M. TOTAL: 3,373 SQ. FT. 313 SQ. M.




RESIDENCES

300 BISCAYNE BOULEVARD WAY M I A M I









LEVEL 36 SOUTH ELEVATION




INTERIOR: 3,078 SQ. FT. 286 SQ. M. EXTERIOR: 295 SQ. FT. 27 SQ. M. TOTAL: 3,373 SQ. FT. 313 SQ. M.

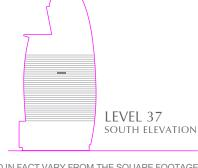


RESIDENCES











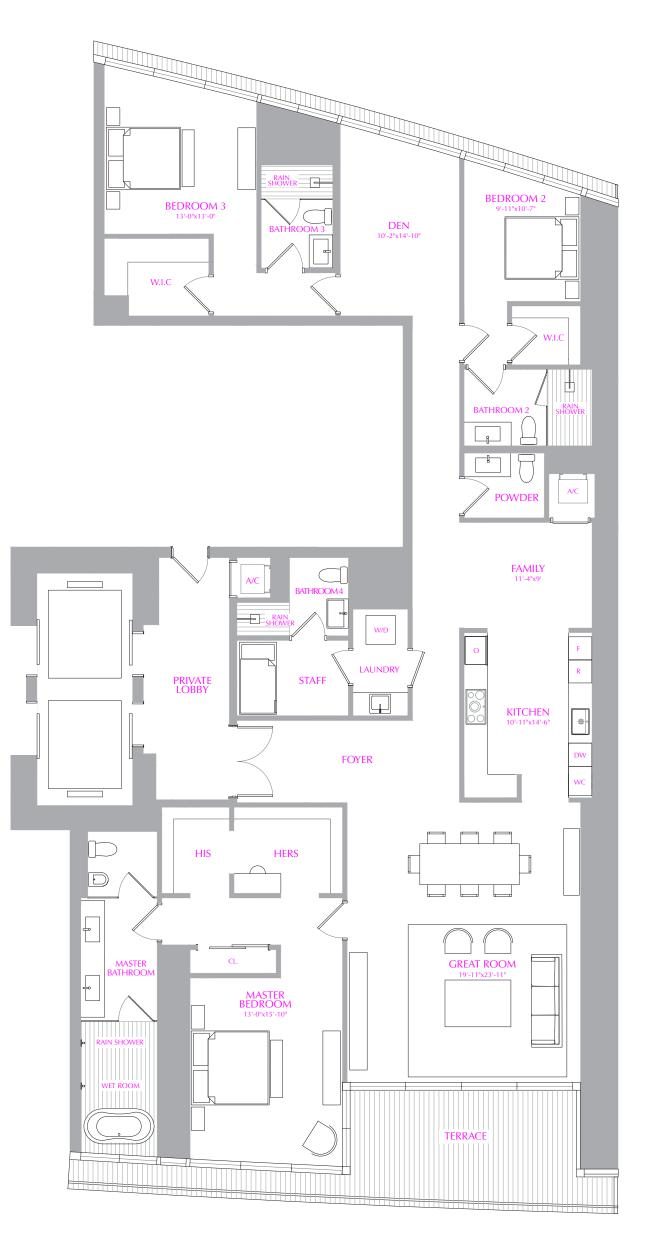
INTERIOR: 3,078 SQ. FT. 286 SQ. M. EXTERIOR: 295 SQ. FT. 27 SQ. M. TOTAL: 3,373 SQ. FT. 313 SQ. M.



RESIDENCES

300 BISCAYNE BOULEVARD WAY M I A M I









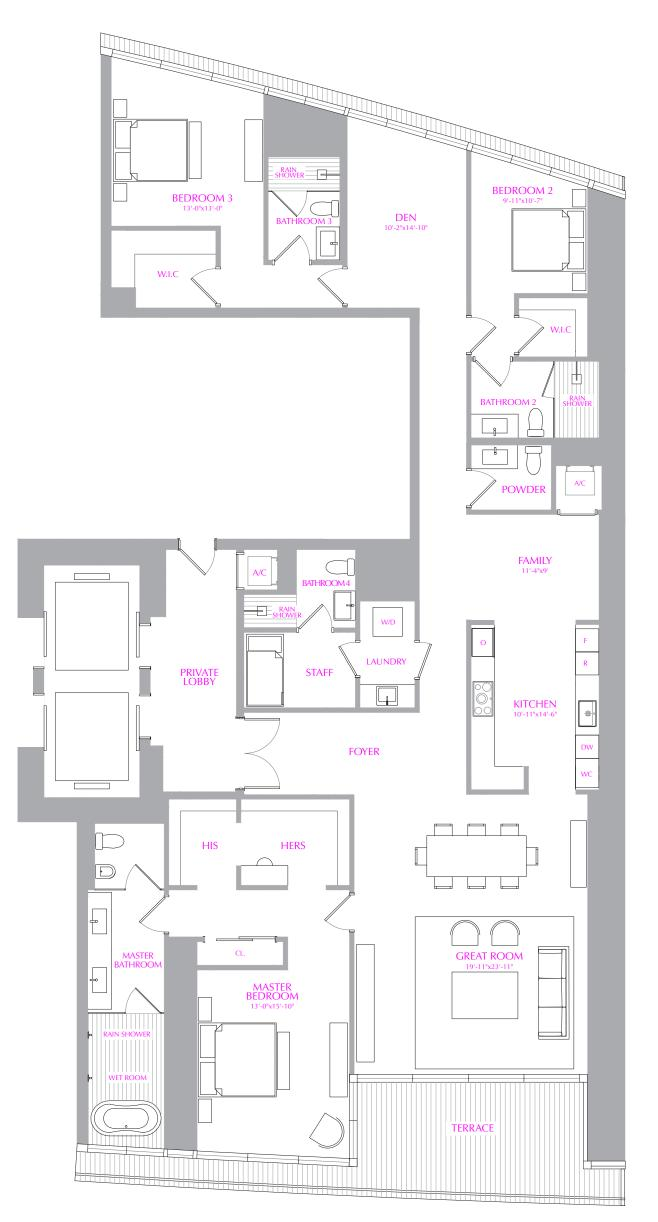
LEVEL 38 SOUTH ELEVATION

INTERIOR: 3,078 SQ. FT. 286 SQ. M. EXTERIOR: 295 SQ. FT. 27 SQ. M. TOTAL: 3,373 SQ. FT. 313 SQ. M.



RESIDENCES









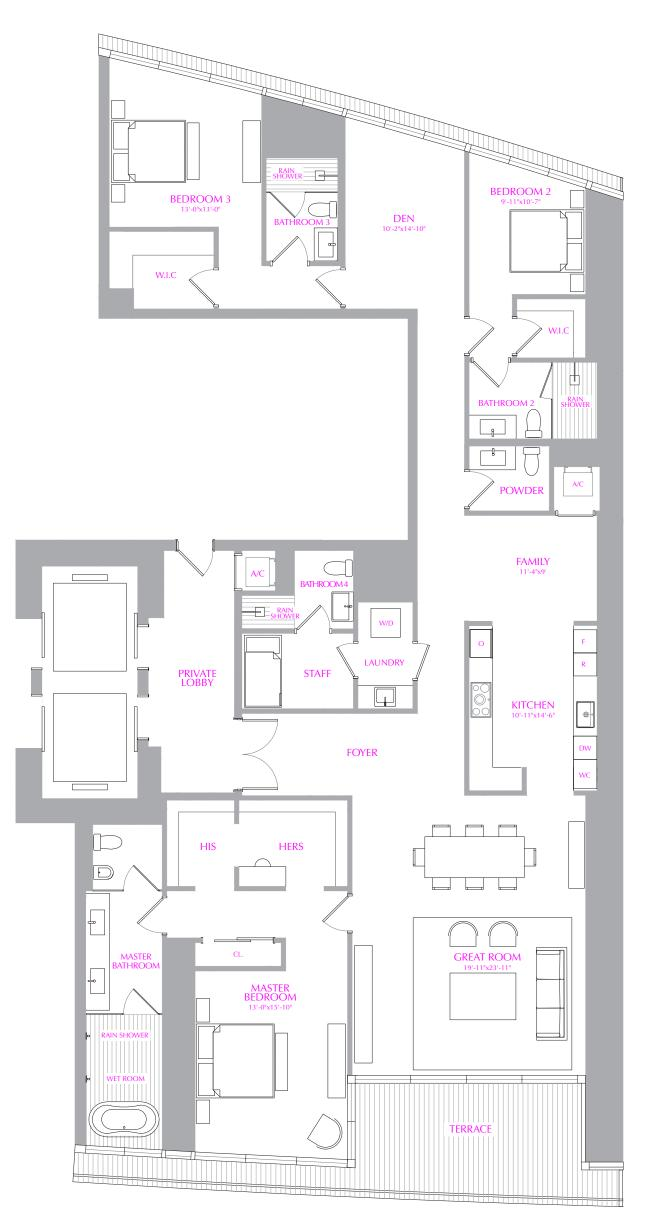


INTERIOR: 3,078 SQ. FT. 286 SQ. M. EXTERIOR: 295 SQ. FT. 27 SQ. M. TOTAL: 3,373 SQ. FT. 313 SQ. M.



RESIDENCES












INTERIOR: 3,078 SQ. FT. 286 SQ. M. EXTERIOR: 295 SQ. FT. 27 SQ. M. TOTAL: 3,373 SQ. FT. 313 SQ. M.



RESIDENCES

300 BISCAYNE BOULEVARD WAY M I A M I









LEVEL 41 SOUTH ELEVATION




INTERIOR: 3,078 SQ. FT. 286 SQ. M. EXTERIOR: 295 SQ. FT. 27 SQ. M. TOTAL: 3,373 SQ. FT. 313 SQ. M.



RESIDENCES

300 BISCAYNE BOULEVARD WAY M I A M I









LEVEL 42 SOUTH ELEVATION




INTERIOR: 3,078 SQ. FT. 286 SQ. M. EXTERIOR: 295 SQ. FT. 27 SQ. M. TOTAL: 3,373 SQ. FT. 313 SQ. M.



RESIDENCES











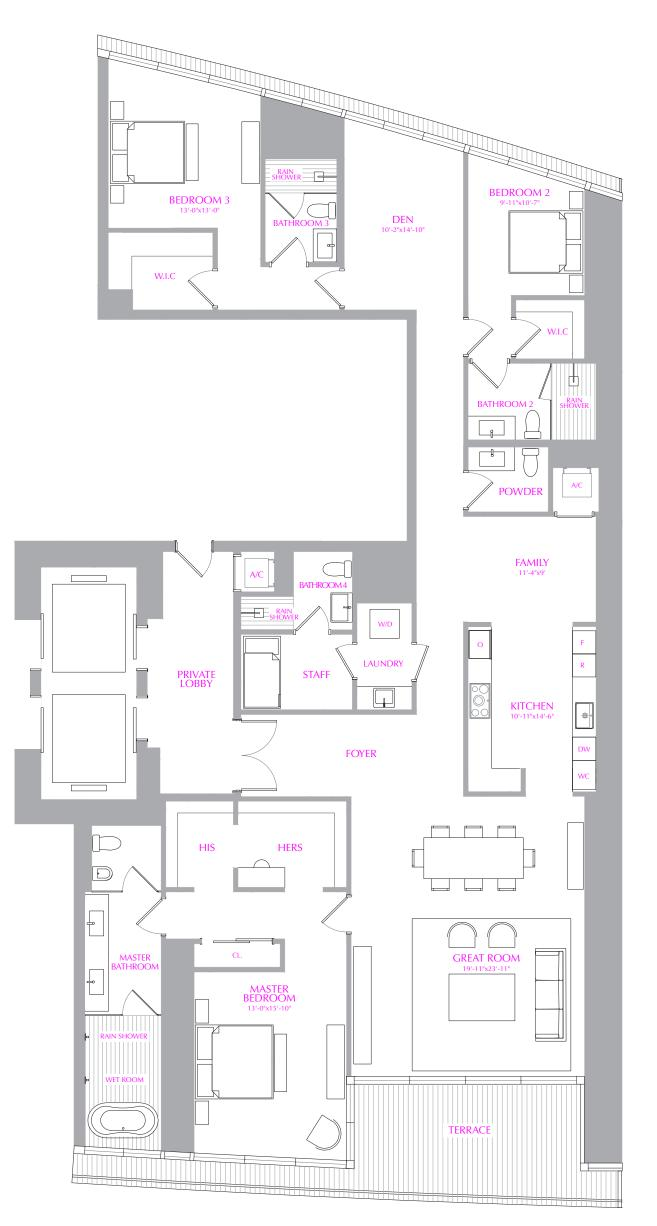
INTERIOR: 3,078 SQ. FT. 286 SQ. M. EXTERIOR: 295 SQ. FT. 27 SQ. M. TOTAL: 3,373 SQ. FT. 313 SQ. M.



RESIDENCES

300 BISCAYNE BOULEVARD WAY M I A M I









LEVEL 44 SOUTH ELEVATION

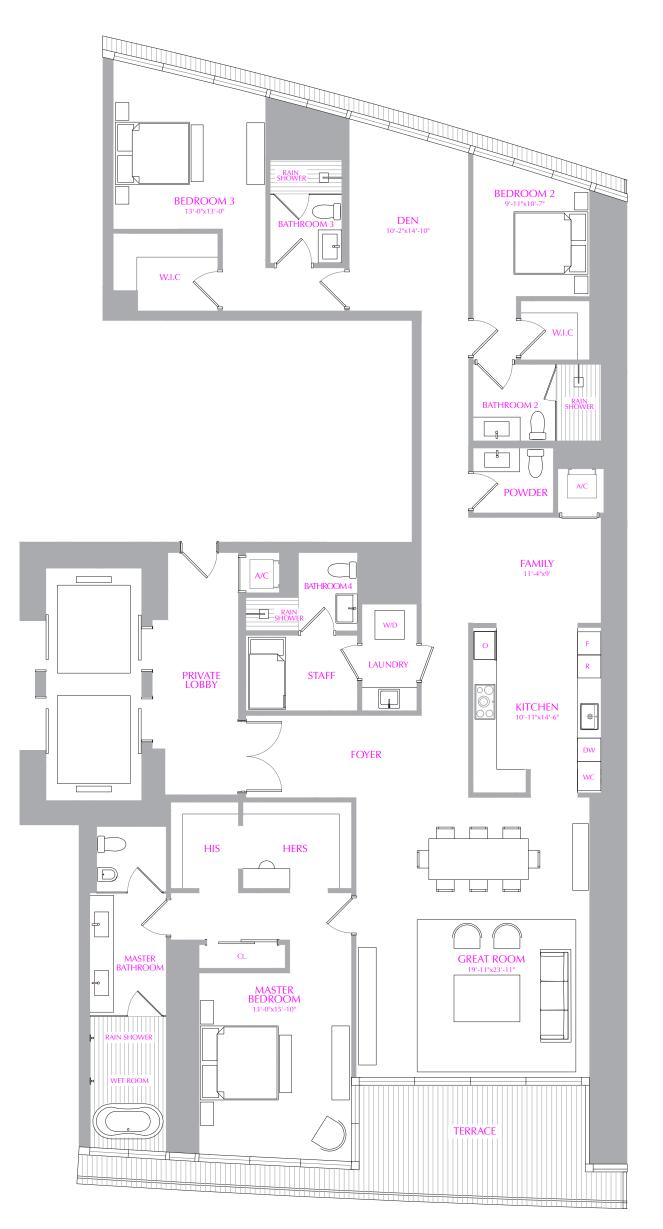
INTERIOR: 3,078 SQ. FT. 286 SQ. M. EXTERIOR: 295 SQ. FT. 27 SQ. M. TOTAL: 3,373 SQ. FT. 313 SQ. M.



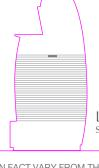
RESIDENCES

300 BISCAYNE BOULEVARD WAY M I A M I









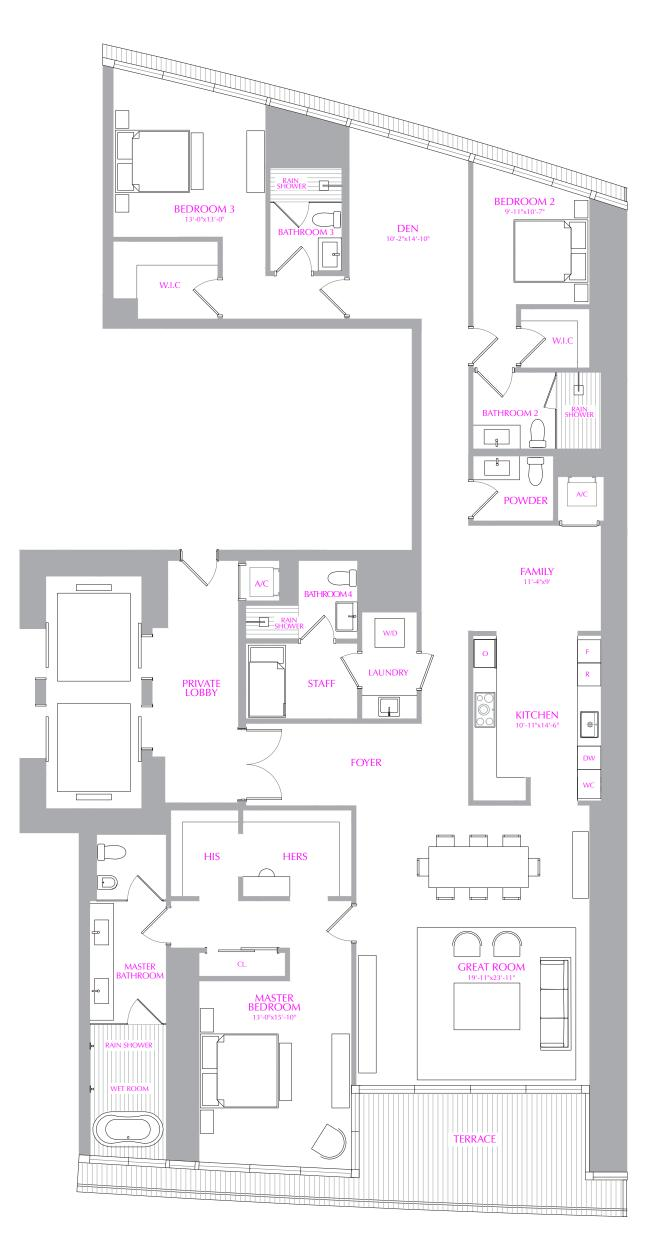
LEVEL 45 SOUTH ELEVATION

INTERIOR: 3,078 SQ. FT. 286 SQ. M. EXTERIOR: 295 SQ. FT. 27 SQ. M. TOTAL: 3,373 SQ. FT. 313 SQ. M.



RESIDENCES











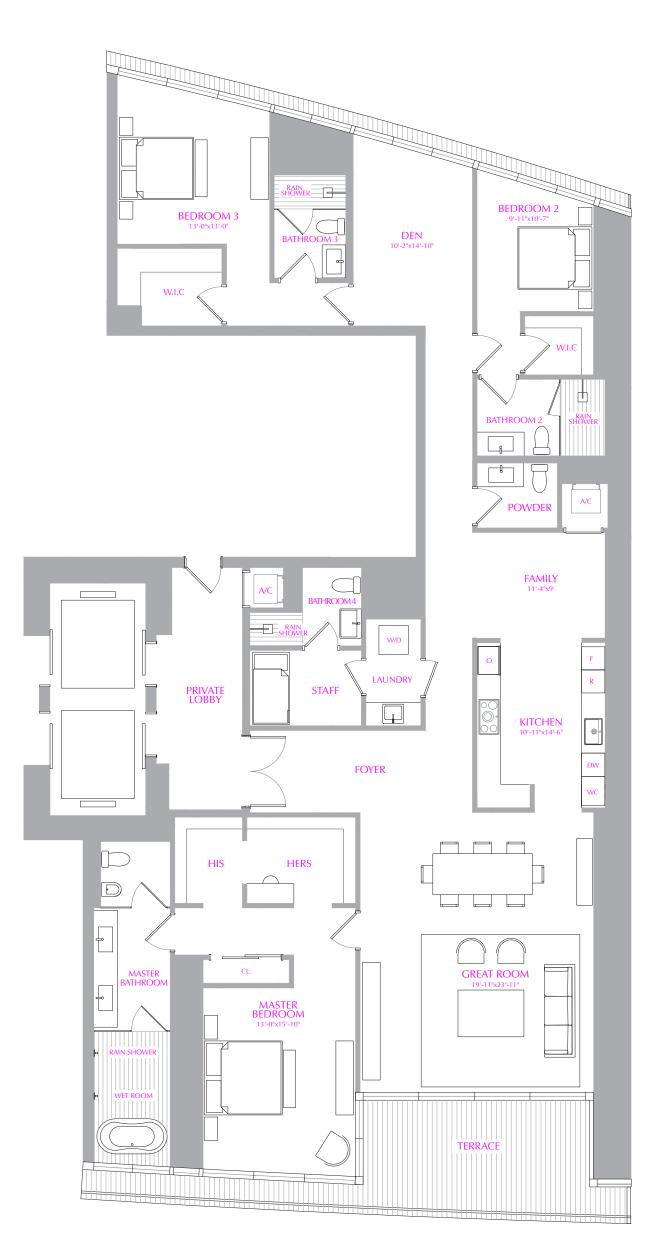
INTERIOR: 3,078 SQ. FT. 286 SQ. M. EXTERIOR: 295 SQ. FT. 27 SQ. M. TOTAL: 3,373 SQ. FT. 313 SQ. M.



RESIDENCES

300 BISCAYNE BOULEVARD WAY M I A M I











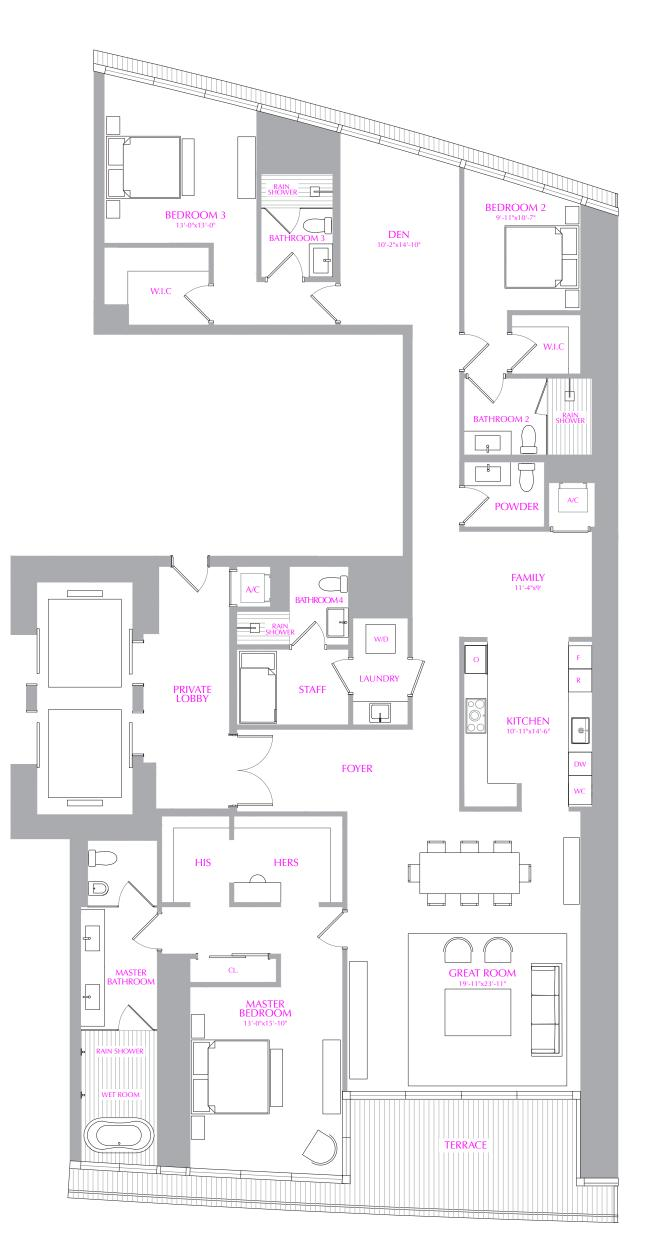
INTERIOR: 3,078 SQ. FT. 286 SQ. M. EXTERIOR: 295 SQ. FT. 27 SQ. M. TOTAL: 3,373 SQ. FT. 313 SQ. M.




RESIDENCES

300 BISCAYNE BOULEVARD WAY M I A M I









LEVEL 48 SOUTH ELEVATION



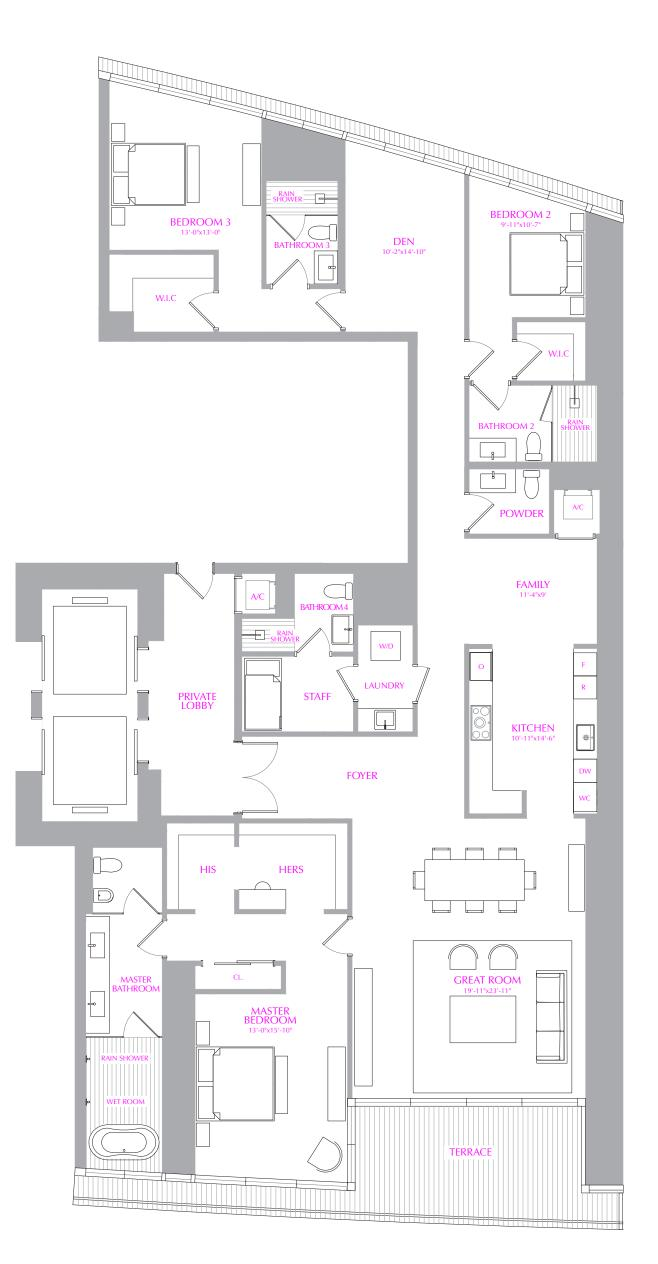
INTERIOR: 3,078 SQ. FT. 286 SQ. M. EXTERIOR: 295 SQ. FT. 27 SQ. M. TOTAL: 3,373 SQ. FT. 313 SQ. M.



RESIDENCES

300 BISCAYNE BOULEVARD WAY M I A M I











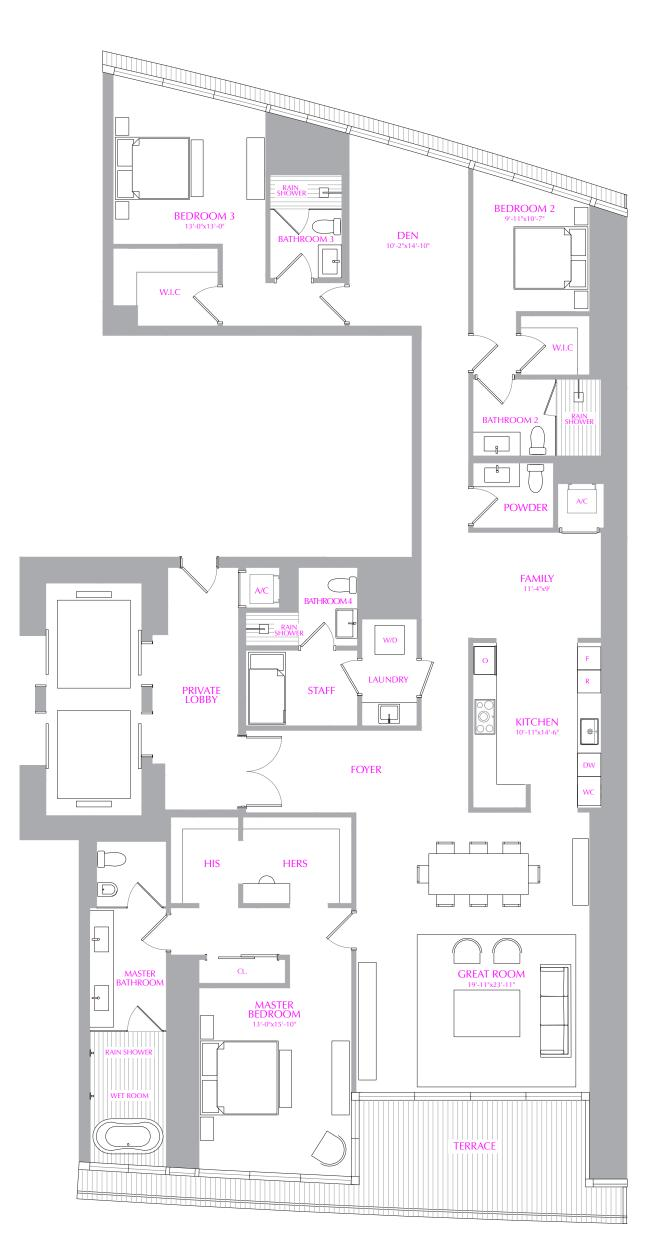
INTERIOR: 3,078 SQ. FT. 286 SQ. M. EXTERIOR: 295 SQ. FT. 27 SQ. M. TOTAL: 3,373 SQ. FT. 313 SQ. M.



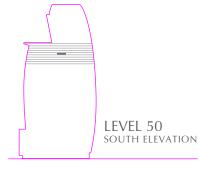
RESIDENCES

300 BISCAYNE BOULEVARD WAY M I A M I











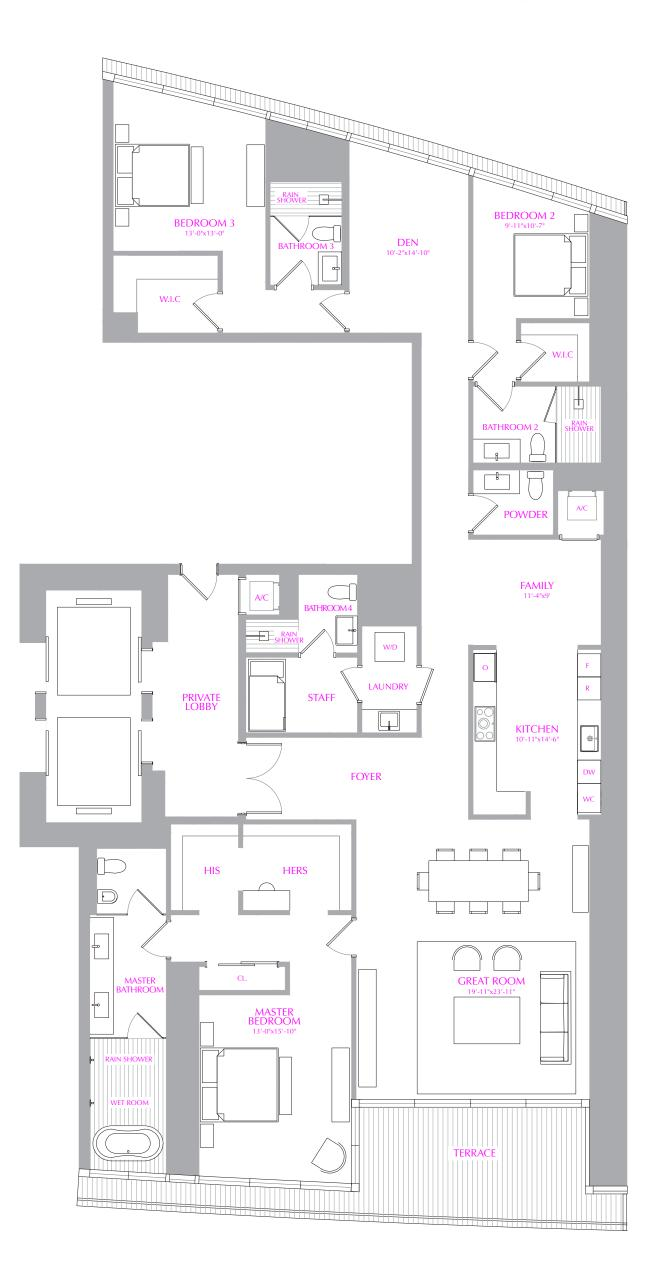
INTERIOR: 3,078 SQ. FT. 286 SQ. M. EXTERIOR: 295 SQ. FT. 27 SQ. M. TOTAL: 3,373 SQ. FT. 313 SQ. M.



RESIDENCES

300 BISCAYNE BOULEVARD WAY M I A M I











2 BEDROOMS 2.5 BATHROOMS

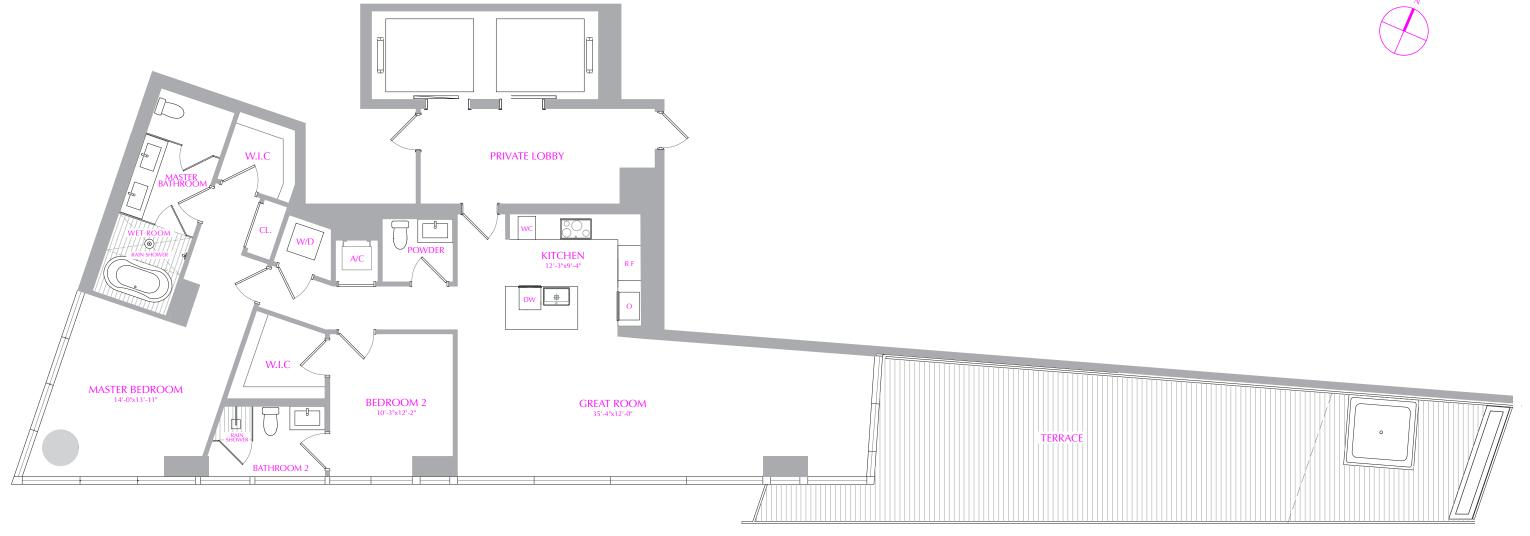
1,582 SQ. FT. 147 SQ. M. **INTERIOR: EXTERIOR:** 667 SQ. FT. 62 SQ. M. TOTAL: 2,249 SQ. FT. 209 SQ. M.

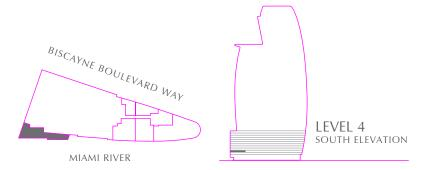


RESIDENCES

300 BISCAYNE BOULEVARD WAY MIAMI







RESIDENCES 04

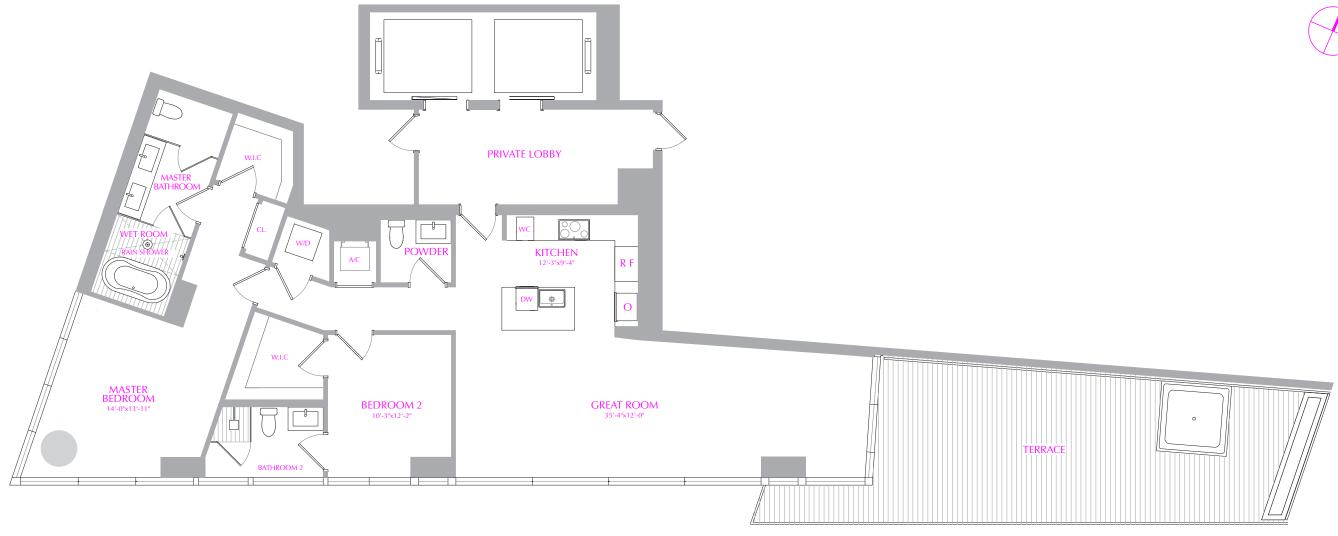
2 BEDROOMS 2.5 BATHROOMS INTERIOR: 1,582 SQ. FT. 147 SQ. M. EXTERIOR: 500 SQ. FT. 46 SQ. M. TOTAL: 2,082 SQ. FT. 193 SQ. M.

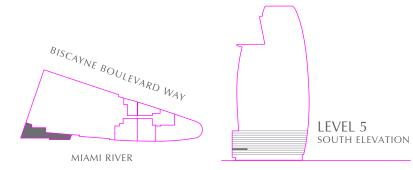


RESIDENCES

300 BISCAYNE BOULEVARD WAY









2 BEDROOMS 2.5 BATHROOMS

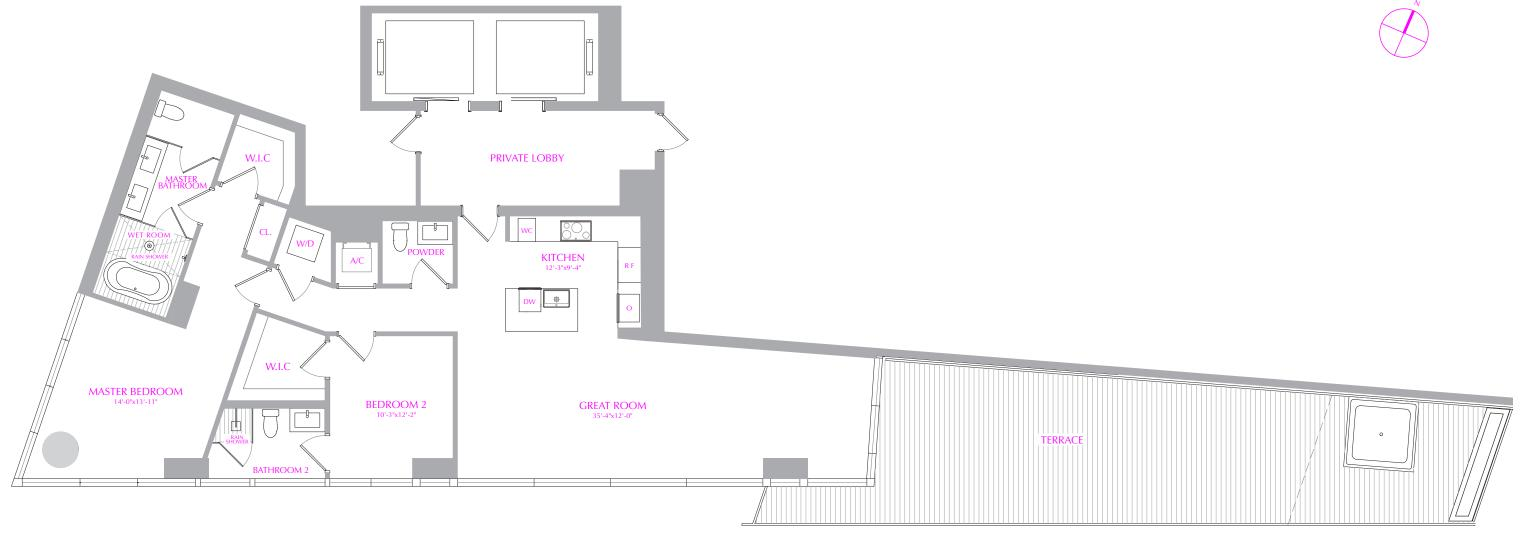
1,582 SQ. FT. 147 SQ. M. **INTERIOR: EXTERIOR:** 667 SQ. FT. 62 SQ. M. TOTAL: 2,249 SQ. FT. 209 SQ. M.

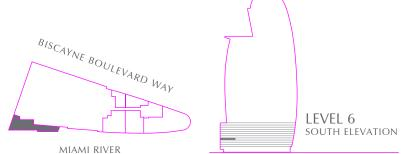


RESIDENCES

300 BISCAYNE BOULEVARD WAY MIAMI







RESIDENCES 04

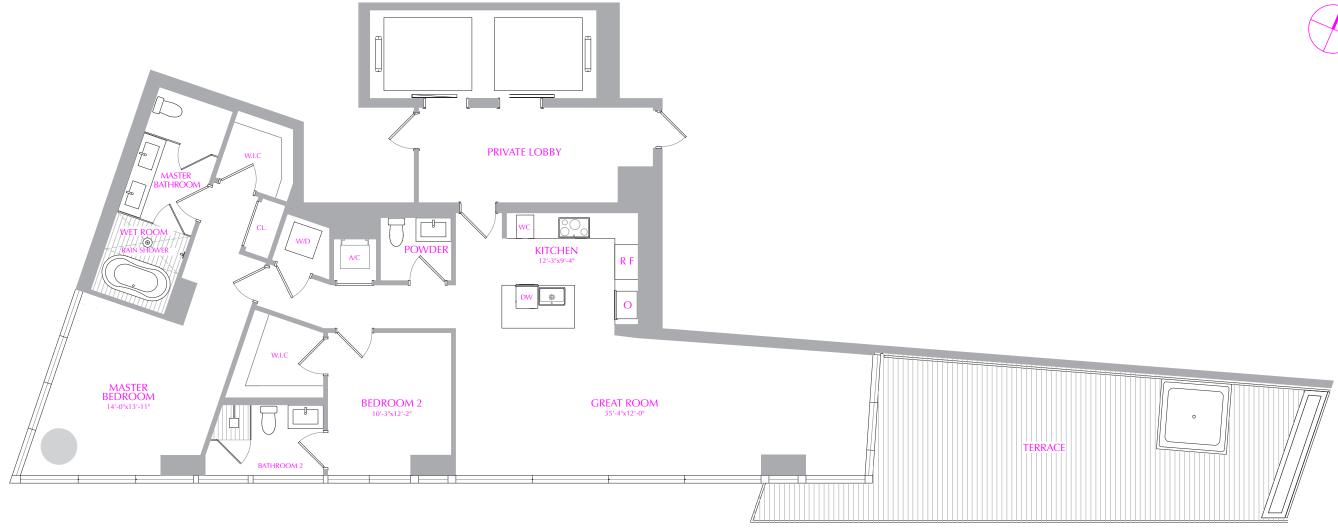
2 BEDROOMS 2.5 BATHROOMS INTERIOR: 1,582 SQ. FT. 147 SQ. M. EXTERIOR: 500 SQ. FT. 46 SQ. M. TOTAL: 2,082 SQ. FT. 193 SQ. M.

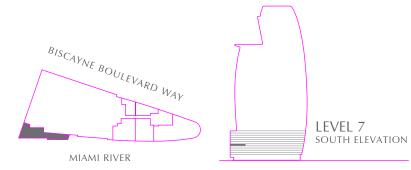


RESIDENCES

300 BISCAYNE BOULEVARD WAY









2 BEDROOMS 2.5 BATHROOMS

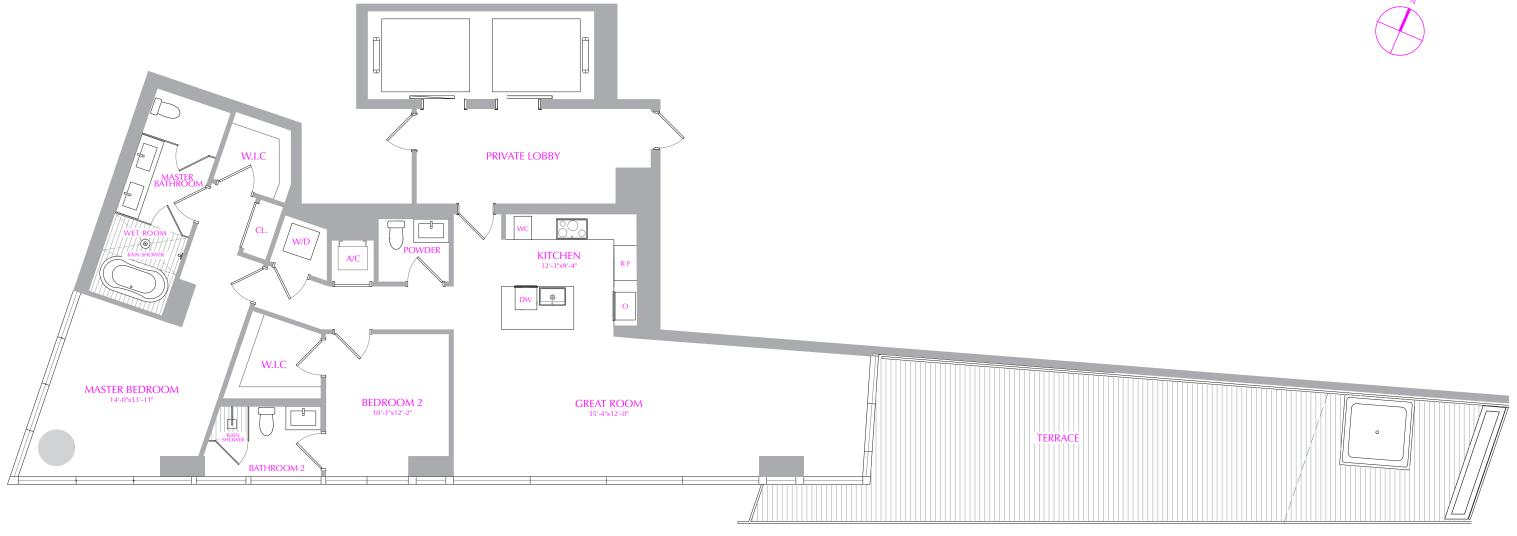
1,582 SQ. FT. 147 SQ. M. **INTERIOR: EXTERIOR:** 667 SQ. FT. 62 SQ. M. TOTAL: 2,249 SQ. FT. 209 SQ. M.

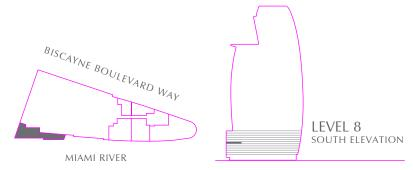


RESIDENCES

300 BISCAYNE BOULEVARD WAY MIAMI









2 BEDROOMS 2.5 BATHROOMS

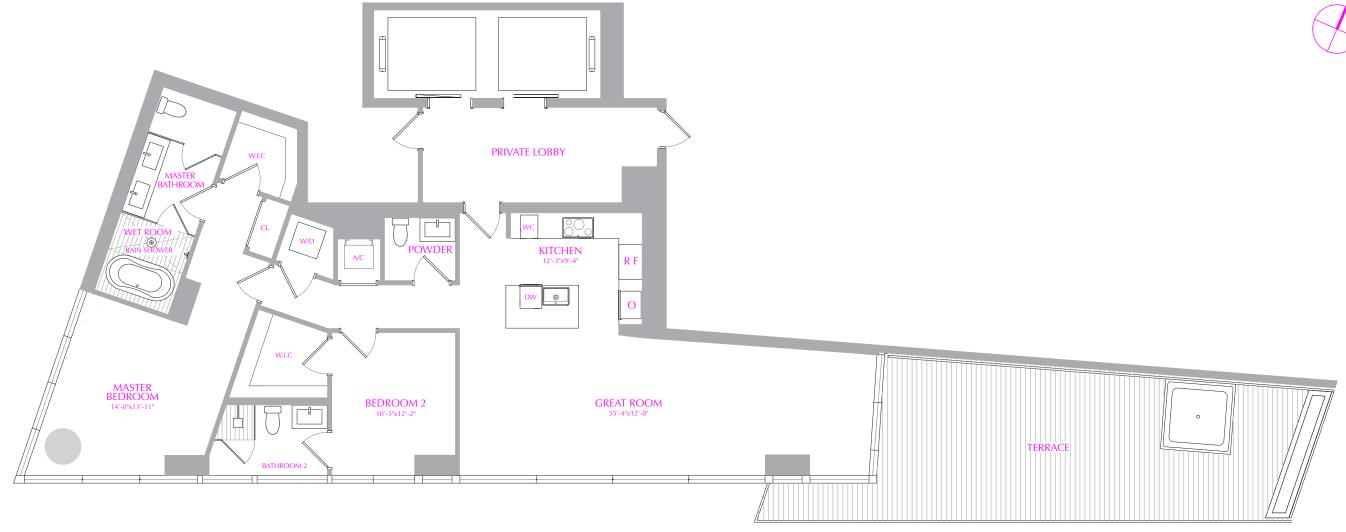
1,582 SQ. FT. 147 SQ. M. **INTERIOR: EXTERIOR:** 500 SQ. FT. 46 SQ. M. TOTAL: 2,082 SQ. FT. 193 SQ. M.

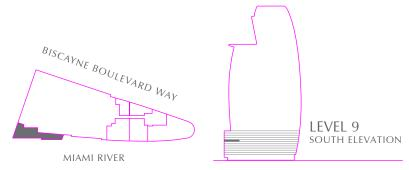


RESIDENCES

300 BISCAYNE BOULEVARD WAY MIAMI









2 BEDROOMS 2.5 BATHROOMS

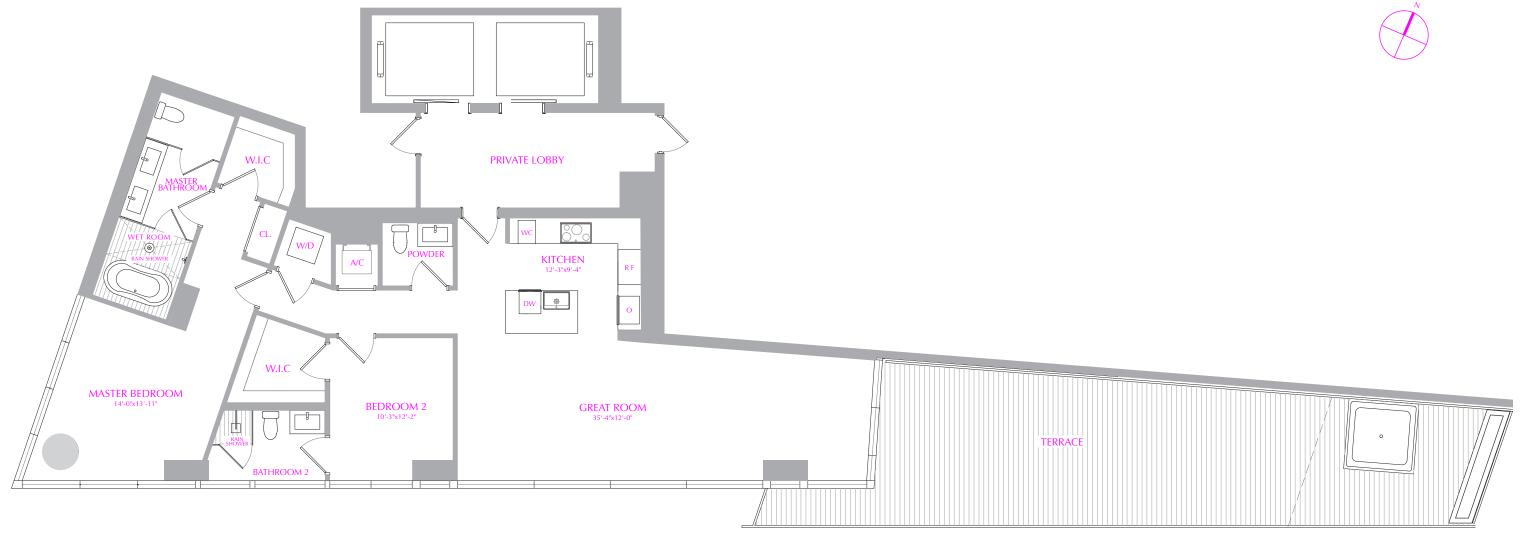
1,582 SQ. FT. 147 SQ. M. **INTERIOR: EXTERIOR:** 667 SQ. FT. 62 SQ. M. TOTAL: 2,249 SQ. FT. 209 SQ. M.

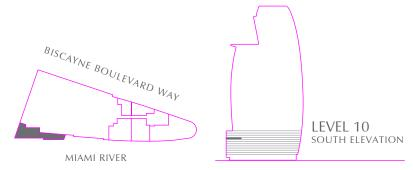


RESIDENCES

300 BISCAYNE BOULEVARD WAY MIAMI









2 BEDROOMS 2.5 BATHROOMS

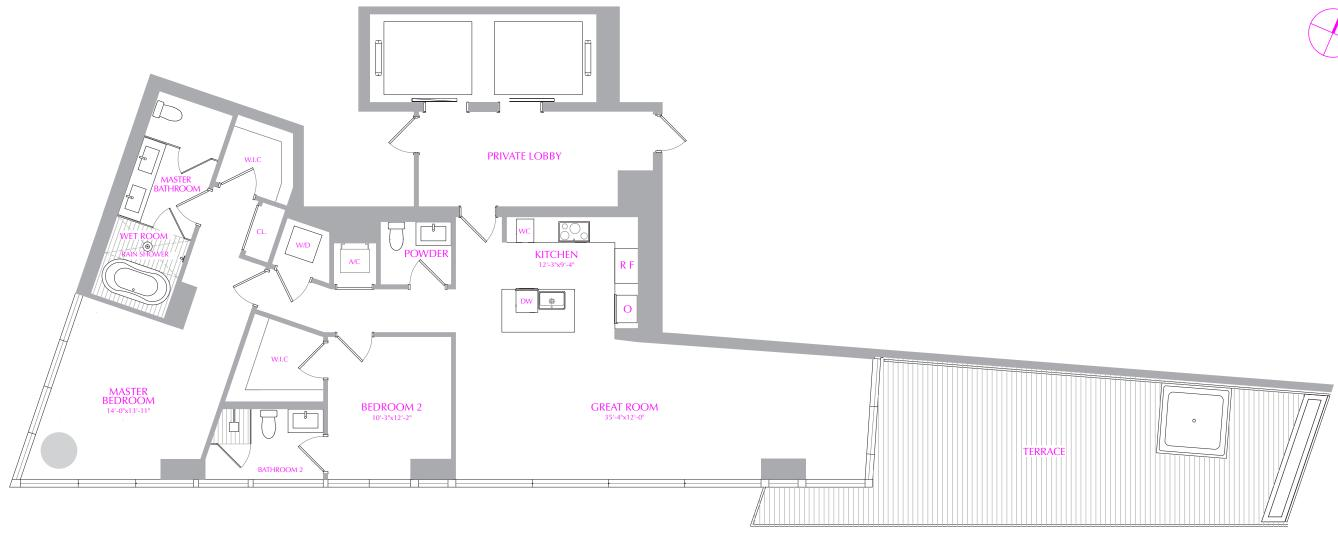
1,582 SQ. FT. 147 SQ. M. **INTERIOR: EXTERIOR:** 500 SQ. FT. 46 SQ. M. TOTAL: 2,082 SQ. FT. 193 SQ. M.

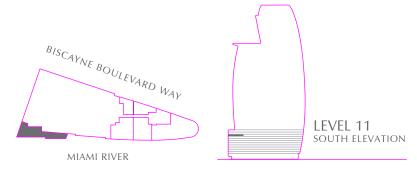


RESIDENCES

300 BISCAYNE BOULEVARD WAY MIAMI









2 BEDROOMS 2.5 BATHROOMS


1,582 SQ. FT. 147 SQ. M. **INTERIOR: EXTERIOR:** 667 SQ. FT. 62 SQ. M. TOTAL: 2,249 SQ. FT. 209 SQ. M.

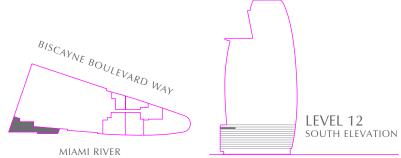


RESIDENCES

300 BISCAYNE BOULEVARD WAY MIAMI









RESIDENCES 04

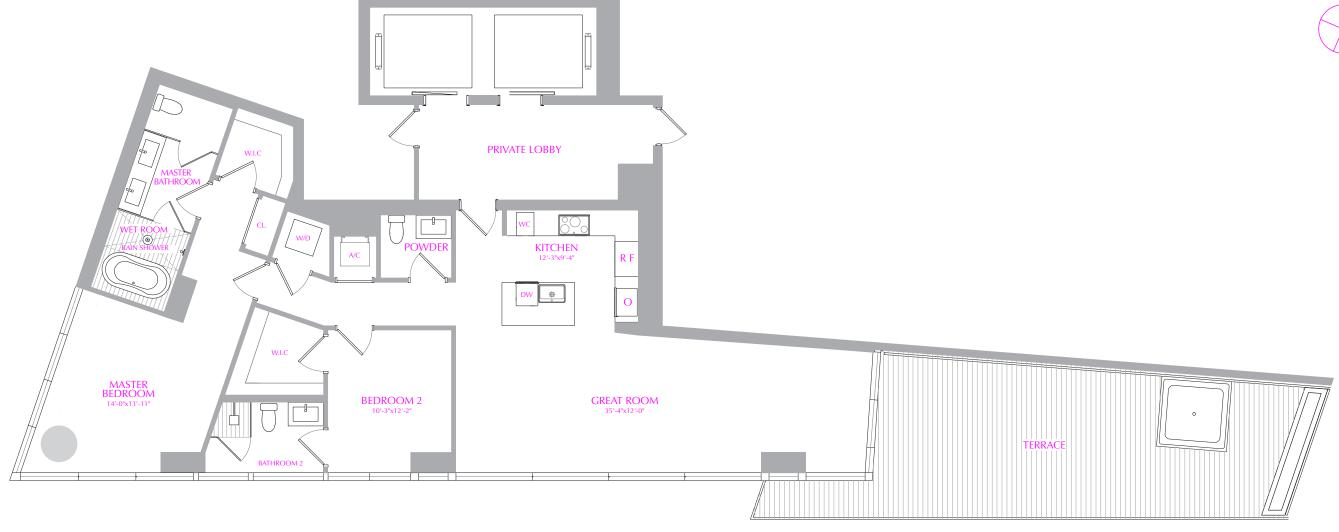
2 BEDROOMS 2.5 BATHROOMS INTERIOR: 1,582 SQ. FT. 147 SQ. M. EXTERIOR: 500 SQ. FT. 46 SQ. M. TOTAL: 2,082 SQ. FT. 193 SQ. M.

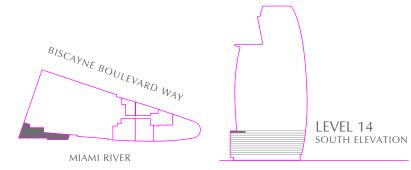


RESIDENCES

300 BISCAYNE BOULEVARD WAY









4 BEDROOMS 5.5 BATHROOMS STAFF + FAMILY

INTERIOR: EXTERIOR: TOTAL: 3,470 SQ. FT. 322 SQ. M. 696 SQ. FT. 65 SQ. M. 4,166 SQ. FT. 387 SQ. M.



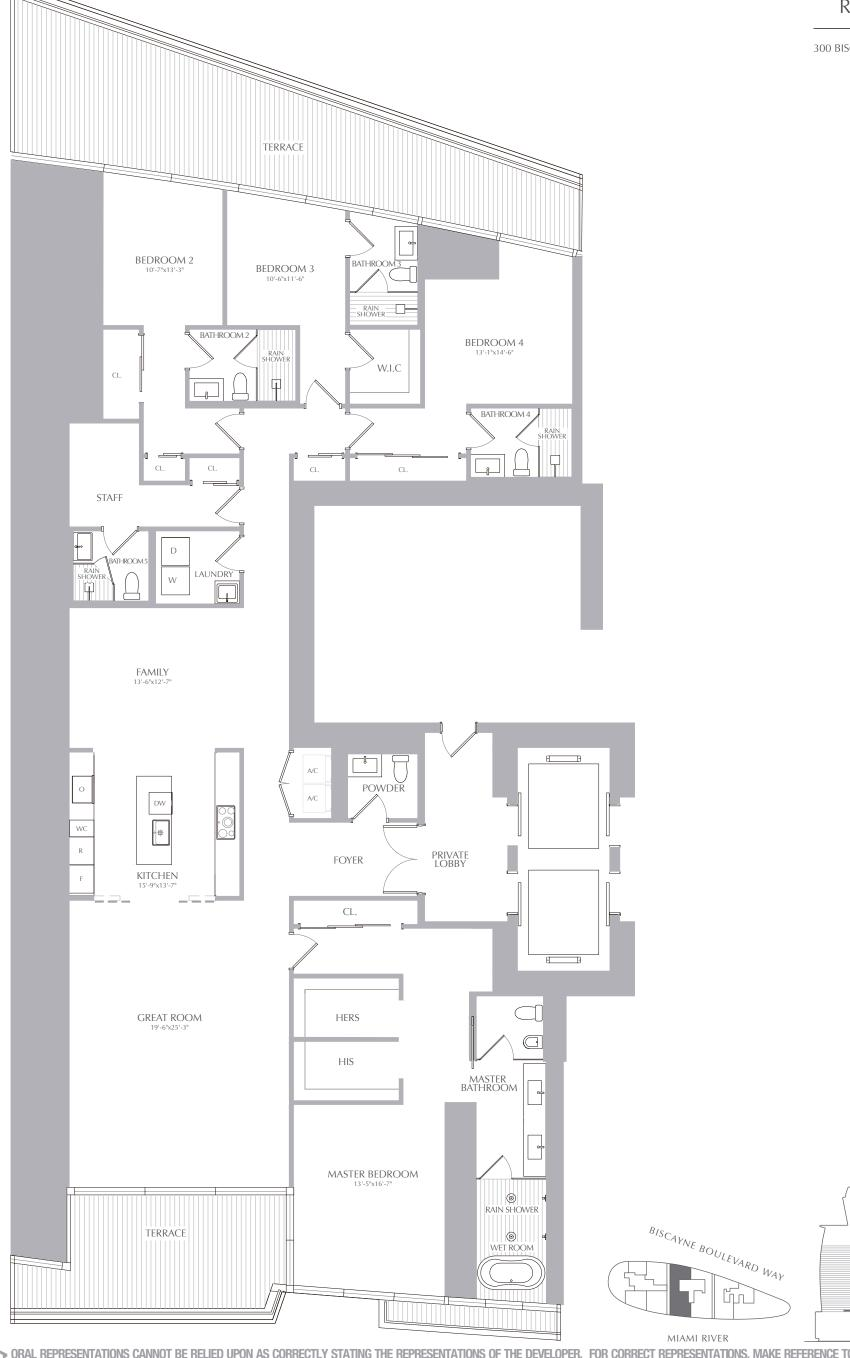
RESIDENCES

at —

LEVEL 15 SOUTH ELEVATION

300 BISCAYNE BOULEVARD WAY
M I A M I





ORAL REPRESENTATIONS CANNOT BE RELIED UPON AS CORRECTLY STATING THE REPRESENTATIONS OF THE DEVELOPER. FOR CORRECT REPRESENTATIONS, MAKE REFERENCE TO THIS BROCHURE AND TO THE DOCUMENTS REQUIRED BY SECTION 718.503, FLORIDA STATUTES, TO BE FURNISHED BY A DEVELOPER TO A BUYER OR LESSEE. THESE MATERIALS ARE NOT INTENDED TO BE AN OFFER TO SELL, OR SOLICITATION TO BUY A UNIT IN THE CONDOMINIUM. SUCH AN OFFERING SHALL ONLY BE MADE PURSUANT TO THE PROSPECTUS (OFFERING CIRCULAR) FOR THE CONDOMINIUM AND NO STATEMENTS SHOULD BE RELIED UPON UNLESS MADE IN THE PROSPECTUS OR IN THE APPLICABLE PURCHASE AGREEMENT. IN NO EVENT SHALL ANY SOLICITATION, OFFER OR SALE OF A UNIT IN THE CONDOMINIUM BE MADE IN, OR TO RESIDENTS OF, ANY STATE OR

COUNTRY IN WHICH SUCH ACTIVITY WOULD BE UNLAWFUL. Stated square footages and dimensions are measured to the exterior boundaries of the exterior walls and the centerline of interior demising walls and in fact vary from the square footage and dimensions that would be determined by using the description and definition of the" Unit" set forth in the declaration (which generally only includes the interior airspace between the perimeter walls and excludes all interior structural components and other common elements). This method is generally used in sales materials and is provided to allow a prospective buyer to compare the units with units in other condominium projects that utilize the same method. For your reference, the area of the unit, determined in accordance with these defined unit boundaries, is set forth in exhibit "3" to the declaration. Measurements of rooms set forth on this floor plan are generally taken at the farthest points of each given room (as if the room were a perfect rectangle), without regard for any cutouts or variations. Accordingly, the area of the actual room will typically be smaller than the product obtained by multiplying the stated length and width. All dimensions are estimates which will vary with actual construction, and all floor plans, specifications and other development plans are subject to change and will not necessarily accurately reflect the final plans and specifications for the development. All depictions of appliances, counters, soffits, floor coverings and other matters of detail, including, without limitation, items of finish and decoration, are conceptual only and are not necessarily included in each unit.

4 BEDROOMS 5.5 BATHROOMS STAFF + FAMILY

INTERIOR: 3,536 SQ. FT. 328 SQ. M. EXTERIOR: 296 SQ. FT. 28 SQ. M. TOTAL: 3,832 SQ. FT. 356 SQ. M.



RESIDENCES _____ at _____

300 BISCAYNE BOULEVARD WAY
M I A M I







LEVEL 16 SOUTH ELEVATION

4 BEDROOMS 5.5 BATHROOMS STAFF + FAMILY

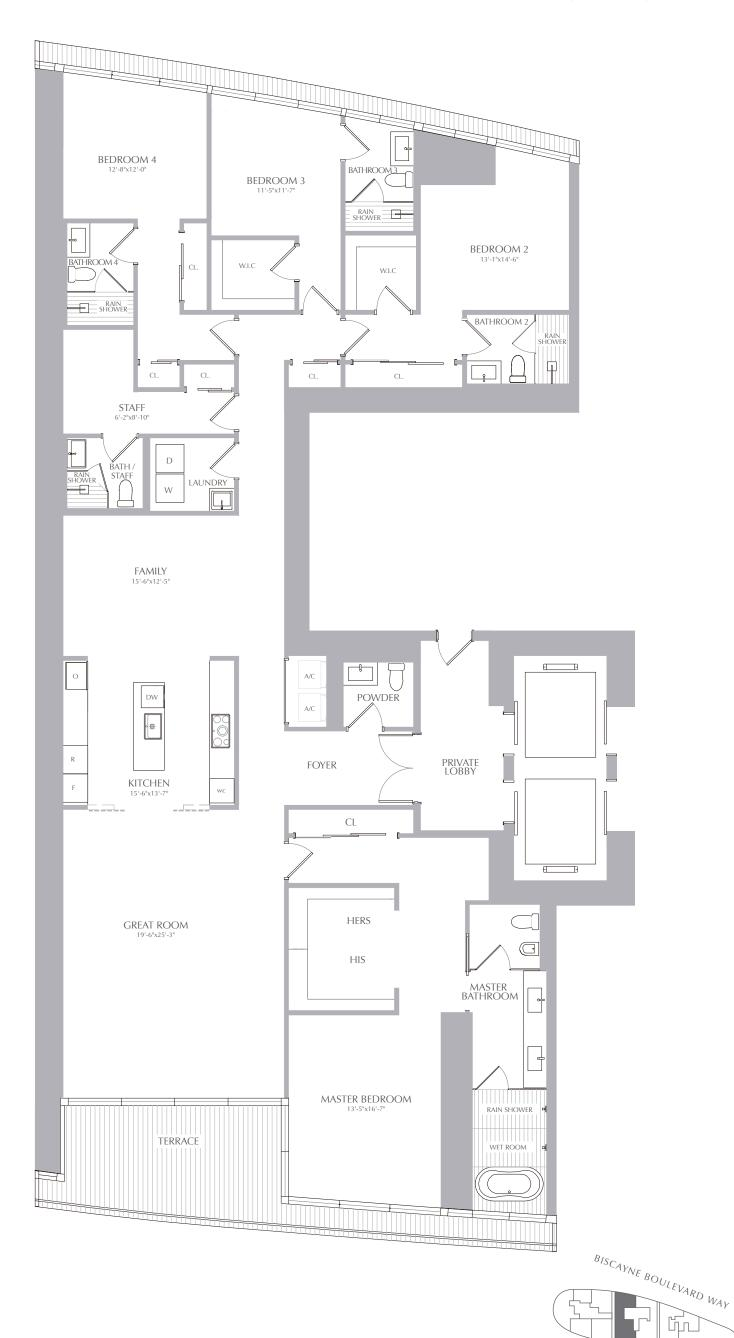
INTERIOR: 3,536 SQ. FT. 328 SQ. M. EXTERIOR: 296 SQ. FT. 28 SQ. M. TOTAL: 3,832 SQ. FT. 356 SQ. M.



RESIDENCES _____ at _____

300 BISCAYNE BOULEVARD WAY
M I A M I







MIAMI RIVER

LEVEL 17 SOUTH ELEVATION

4 BEDROOMS 5.5 BATHROOMS STAFF + FAMILY

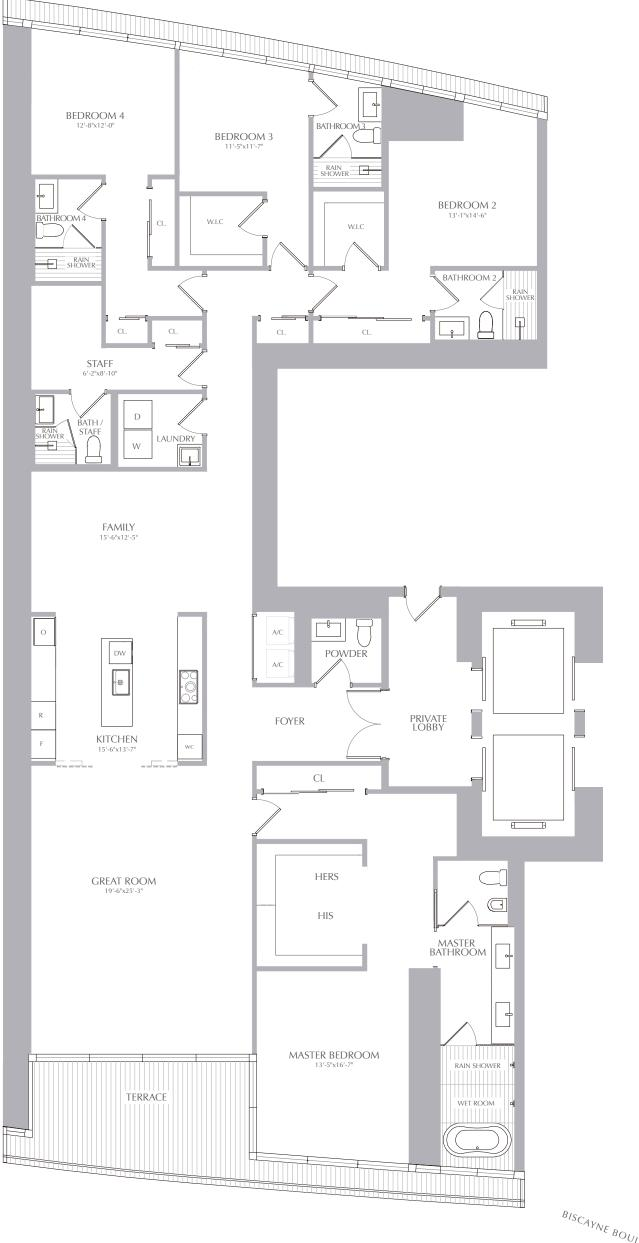
INTERIOR: 3,536 SQ. FT. 328 SQ. M. EXTERIOR: 296 SQ. FT. 28 SQ. M. TOTAL: 3,832 SQ. FT. 356 SQ. M.



RESIDENCES ____ at ____

300 BISCAYNE BOULEVARD WAY







LEVEL 18 SOUTH ELEVATION

4 BEDROOMS 5.5 BATHROOMS STAFF + FAMILY

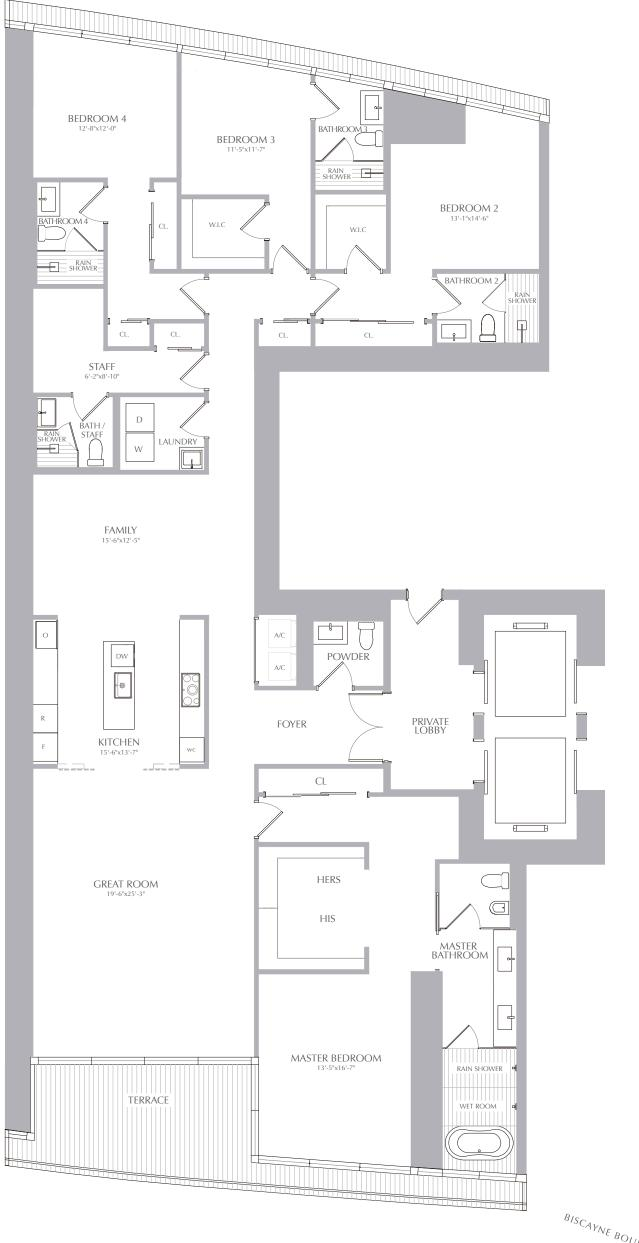
INTERIOR: 3,536 SQ. FT. 328 SQ. M. EXTERIOR: 296 SQ. FT. 28 SQ. M. TOTAL: 3,832 SQ. FT. 356 SQ. M.



RESIDENCES ____ at ____

300 BISCAYNE BOULEVARD WAY







LEVEL 19 SOUTH ELEVATION

4 BEDROOMS 5.5 BATHROOMS STAFF + FAMILY

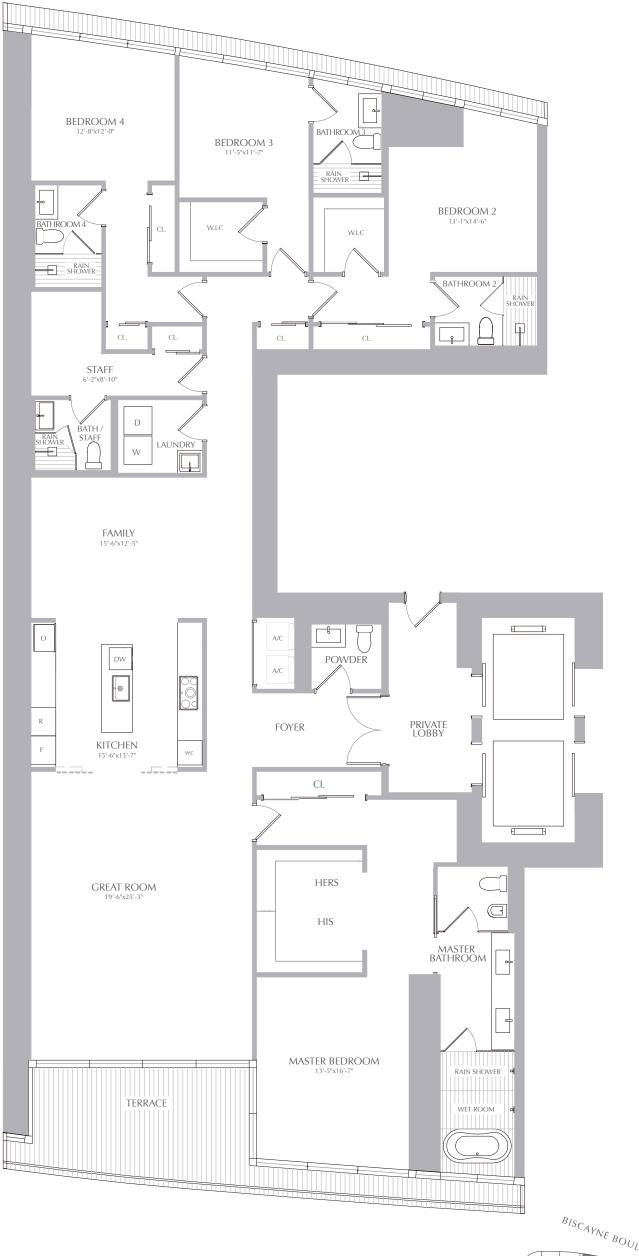
INTERIOR: 3,536 SQ. FT. 328 SQ. M. EXTERIOR: 296 SQ. FT. 28 SQ. M. TOTAL: 3,832 SQ. FT. 356 SQ. M.



RESIDENCES _____ at _____

300 BISCAYNE BOULEVARD WAY M I A M I







LEVEL 20 SOUTH ELEVATION

4 BEDROOMS 5.5 BATHROOMS STAFF + FAMILY

INTERIOR: 3,536 SQ. FT. 328 SQ. M. EXTERIOR: 296 SQ. FT. 28 SQ. M. TOTAL: 3,832 SQ. FT. 356 SQ. M.



RESIDENCES _____ at _____

300 BISCAYNE BOULEVARD WAY







LEVEL 21 SOUTH ELEVATION

4 BEDROOMS 5.5 BATHROOMS STAFF + FAMILY

INTERIOR: 3,536 SQ. FT. 328 SQ. M. EXTERIOR: 296 SQ. FT. 28 SQ. M. TOTAL: 3,832 SQ. FT. 356 SQ. M.



RESIDENCES _____ at ____

300 BISCAYNE BOULEVARD WAY







LEVEL 22 SOUTH ELEVATION

4 BEDROOMS 5.5 BATHROOMS STAFF + FAMILY

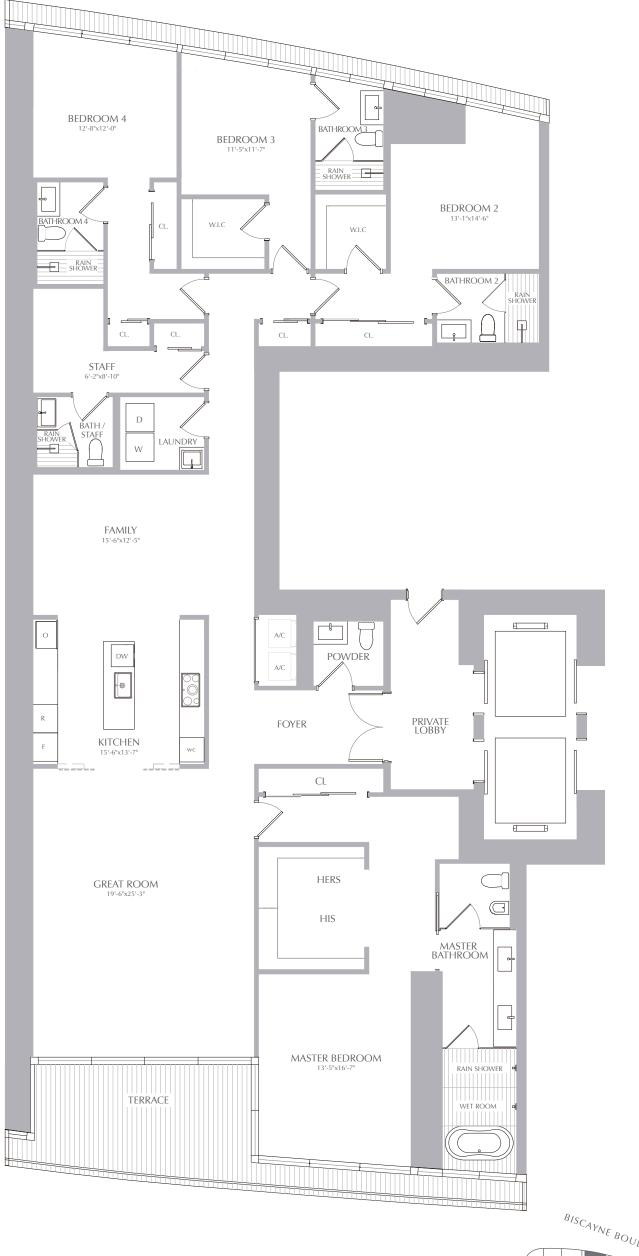
INTERIOR: 3,536 SQ. FT. 328 SQ. M. EXTERIOR: 296 SQ. FT. 28 SQ. M. TOTAL: 3,832 SQ. FT. 356 SQ. M.

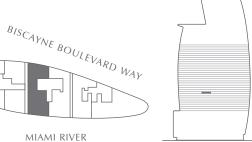


RESIDENCES _____ at ____

300 BISCAYNE BOULEVARD WAY
M I A M I







LEVEL 23 SOUTH ELEVATION

4 BEDROOMS 5.5 BATHROOMS STAFF + FAMILY

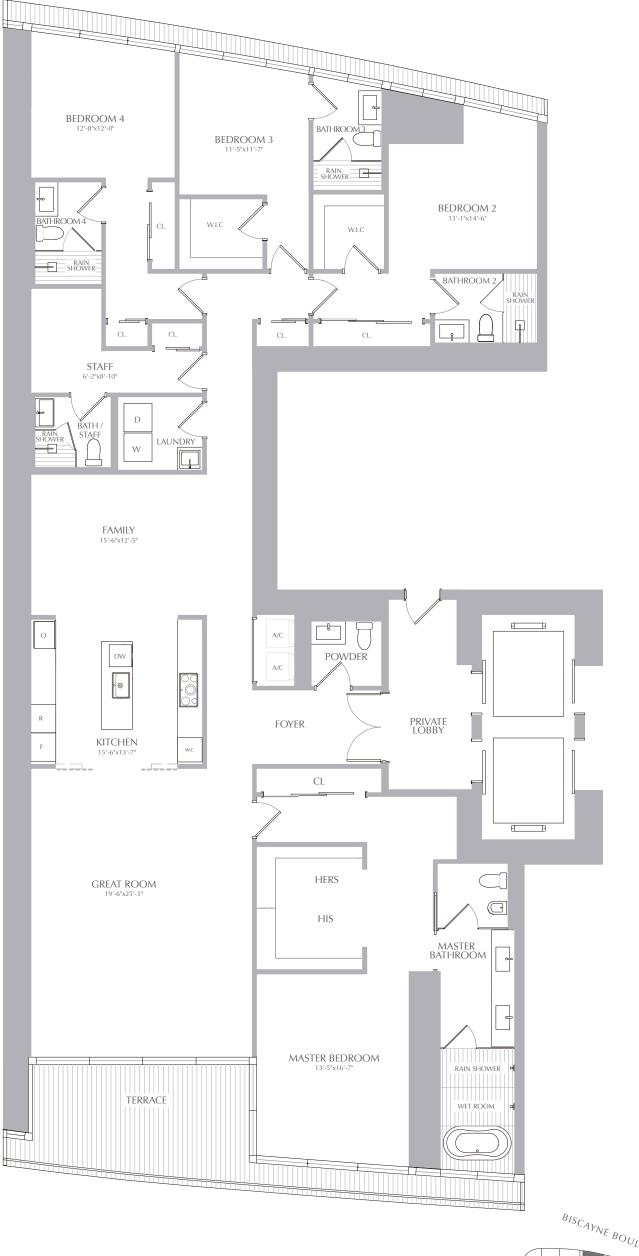
INTERIOR: 3,536 SQ. FT. 328 SQ. M. EXTERIOR: 296 SQ. FT. 28 SQ. M. TOTAL: 3,832 SQ. FT. 356 SQ. M.



RESIDENCES _____ at _____

300 BISCAYNE BOULEVARD WAY







LEVEL 24 SOUTH ELEVATION

4 BEDROOMS 5.5 BATHROOMS STAFF + FAMILY INTERIOR: 3,536 SQ. FT. 328 SQ. M. EXTERIOR: 296 SQ. FT. 28 SQ. M. TOTAL: 3,832 SQ. FT. 356 SQ. M.



RESIDENCES _____ at _____

300 BISCAYNE BOULEVARD WAY
M I A M I







So

LEVEL 25 SOUTH ELEVATION

4 BEDROOMS 5.5 BATHROOMS STAFF + FAMILY

INTERIOR: 3,536 SQ. FT. 328 SQ. M. EXTERIOR: 296 SQ. FT. 28 SQ. M. TOTAL: 3,832 SQ. FT. 356 SQ. M.



RESIDENCES _____ at _____

300 BISCAYNE BOULEVARD WAY







LEVEL 26
SOUTH ELEVATION

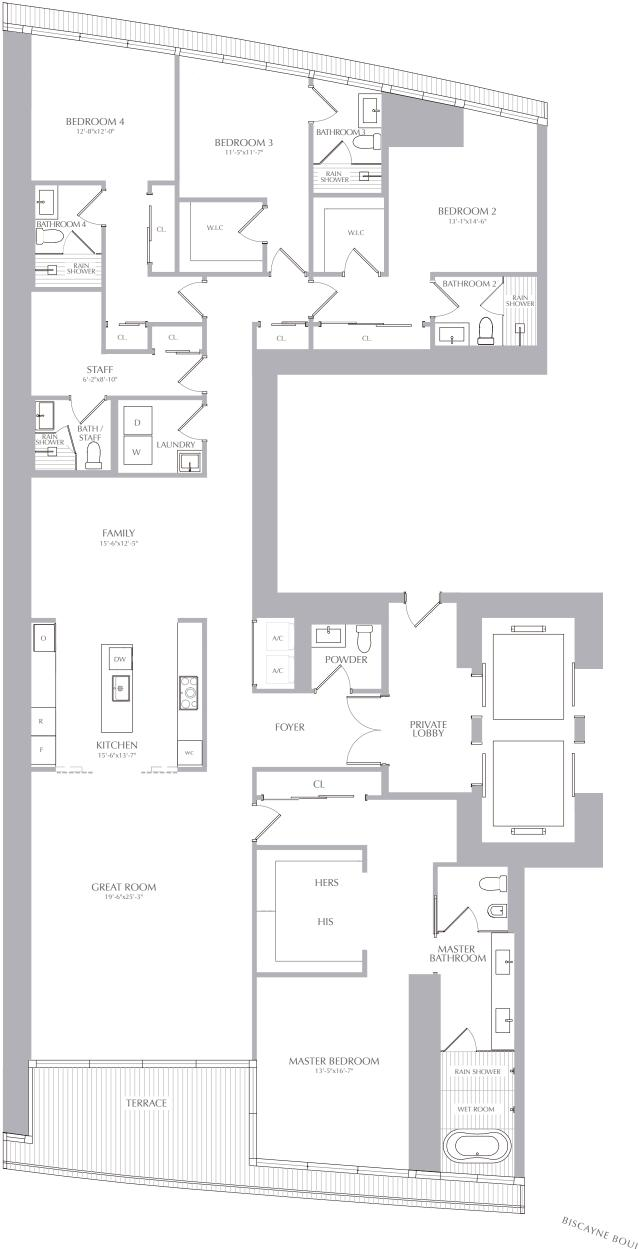
4 BEDROOMS 5.5 BATHROOMS STAFF + FAMILY INTERIOR: 3,536 SQ. FT. 328 SQ. M. EXTERIOR: 296 SQ. FT. 28 SQ. M. TOTAL: 3,832 SQ. FT. 356 SQ. M.



RESIDENCES _____ at _____

300 BISCAYNE BOULEVARD WAY
M I A M I







LEVEL 27 SOUTH ELEVATION

4 BEDROOMS 5.5 BATHROOMS STAFF + FAMILY

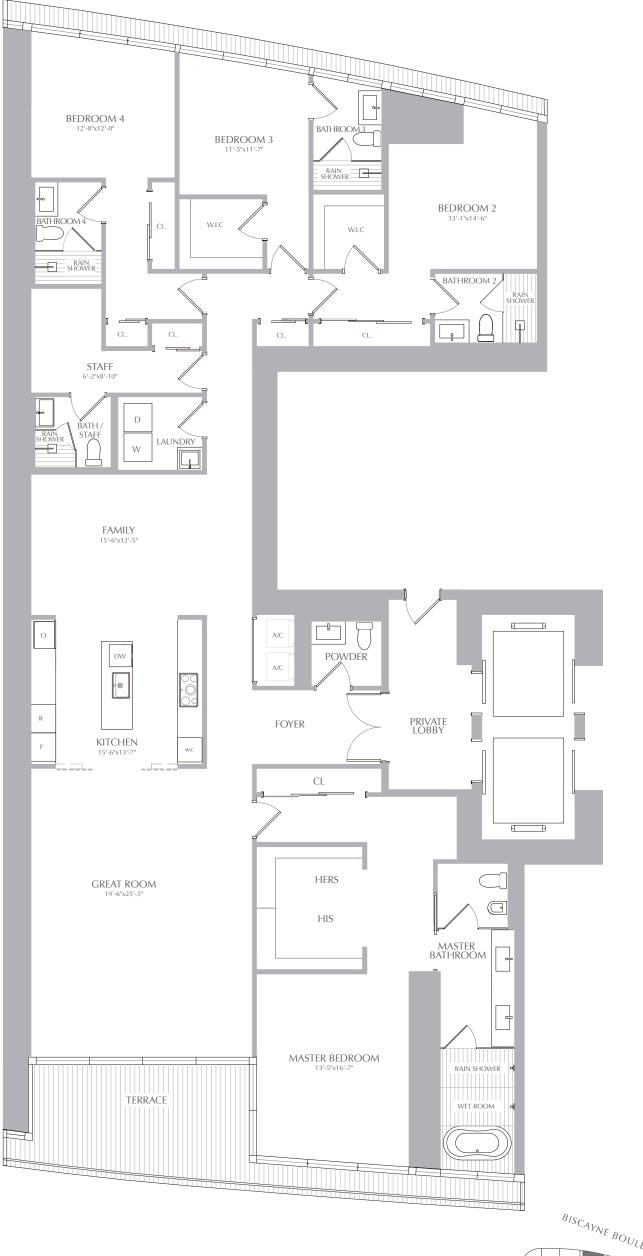
INTERIOR: 3,536 SQ. FT. 328 SQ. M. EXTERIOR: 296 SQ. FT. 28 SQ. M. TOTAL: 3,832 SQ. FT. 356 SQ. M.



RESIDENCES _____ at _____

300 BISCAYNE BOULEVARD WAY
M I A M I







LEVEL 28 SOUTH ELEVATION

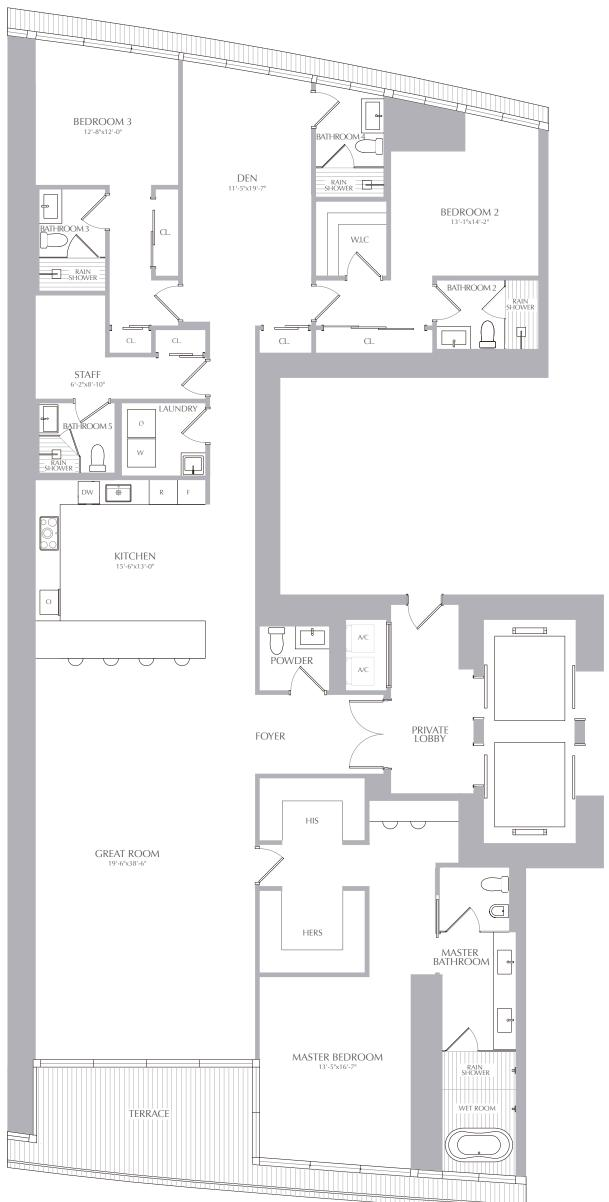
INTERIOR: 3,536 SQ. FT. 328 SQ. M. EXTERIOR: 296 SQ. FT. 28 SQ. M. TOTAL: 3,832 SQ. FT. 356 SQ. M.



RESIDENCES _____ at _____

300 BISCAYNE BOULEVARD WAY









LEVEL 31 SOUTH ELEVATION

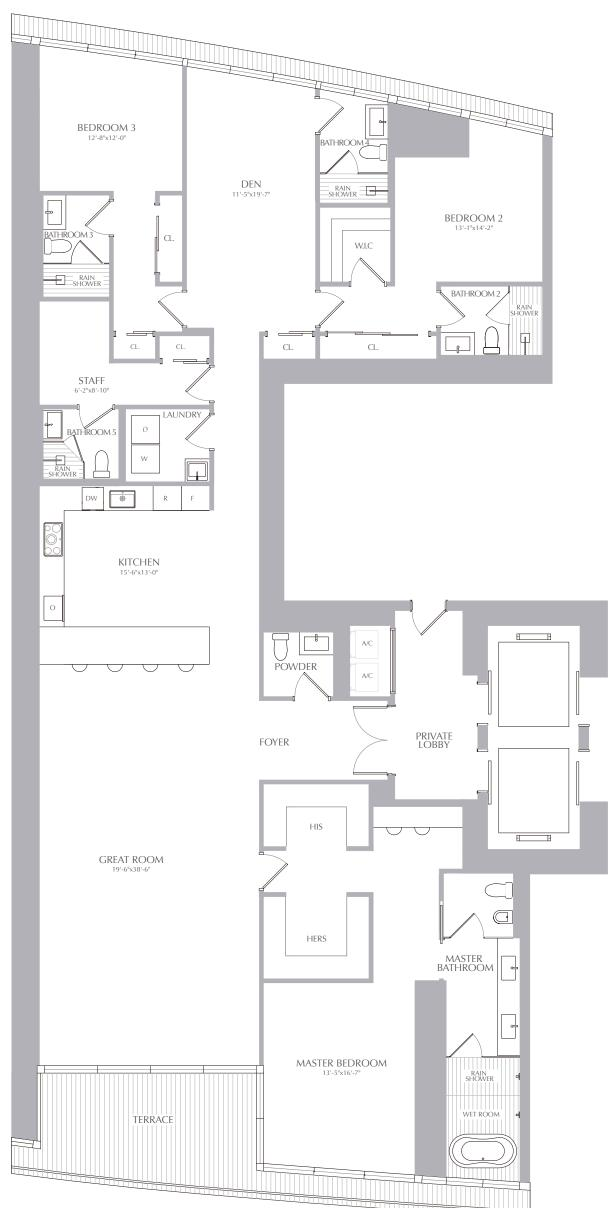
INTERIOR: 3,536 SQ. FT. 328 SQ. M. EXTERIOR: 296 SQ. FT. 28 SQ. M. TOTAL: 3,832 SQ. FT. 356 SQ. M.



RESIDENCES _____ at _____

300 BISCAYNE BOULEVARD WAY







LEVEL 32 SOUTH ELEVATION



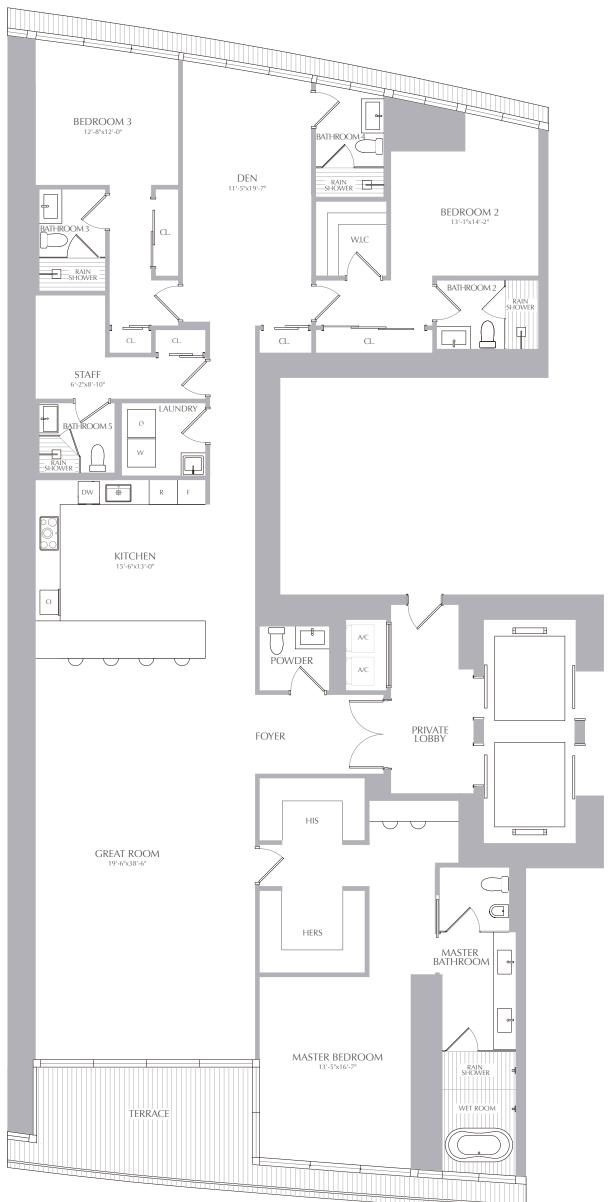
INTERIOR: 3,536 SQ. FT. 328 SQ. M. EXTERIOR: 296 SQ. FT. 28 SQ. M. TOTAL: 3,832 SQ. FT. 356 SQ. M.



RESIDENCES _____ at _____

300 BISCAYNE BOULEVARD WAY









LEVEL 33 SOUTH ELEVATION

EQUAL HOUSING OPPORTUNITY

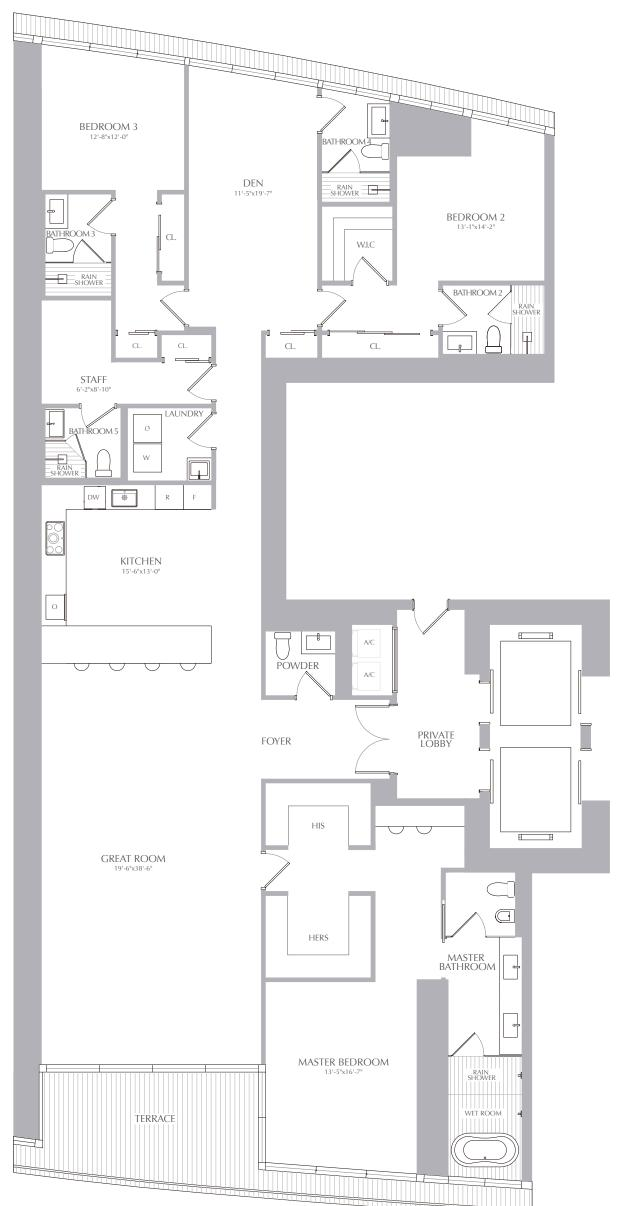
3 BEDROOMS 5.5 BATHROOMS STAFF + DEN INTERIOR: 3,536 SQ. FT. 328 SQ. M. EXTERIOR: 296 SQ. FT. 28 SQ. M. TOTAL: 3,832 SQ. FT. 356 SQ. M.



RESIDENCES

at ______ at _____ 300 BISCAYNE BOULEVARD WAY







LEVEL 34
SOUTH ELEVATION



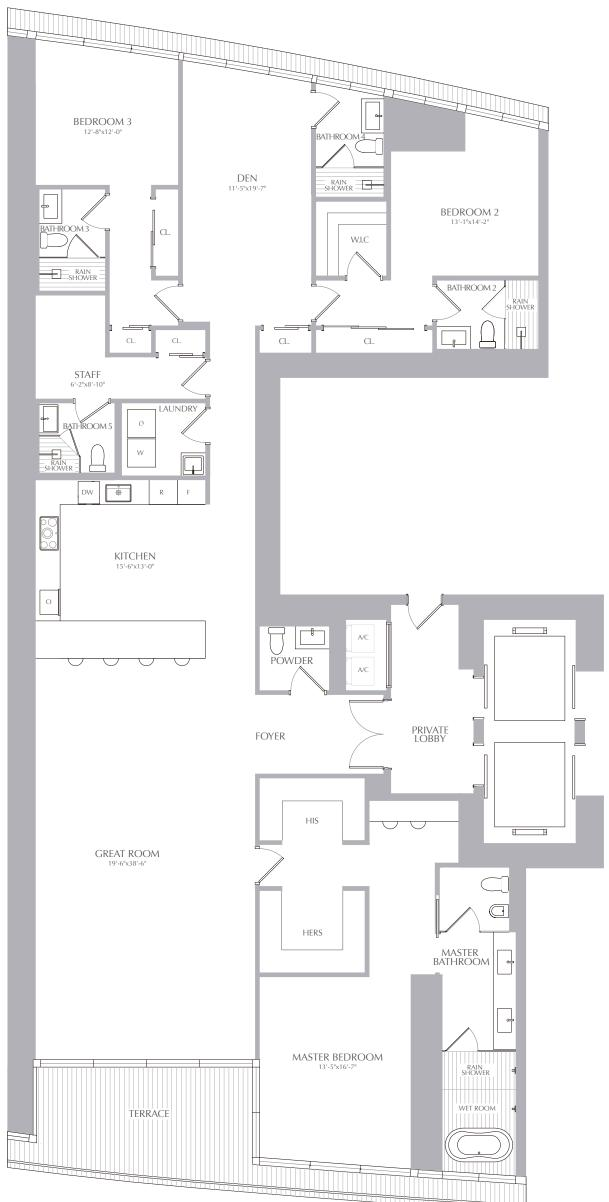
INTERIOR: 3,536 SQ. FT. 328 SQ. M. 296 SQ. FT. 28 SQ. M. **EXTERIOR:** TOTAL: 3,832 SQ. FT. 356 SQ. M.



RESIDENCES at

300 BISCAYNE BOULEVARD WAY MIAMI









LEVEL 35 SOUTH ELEVATION

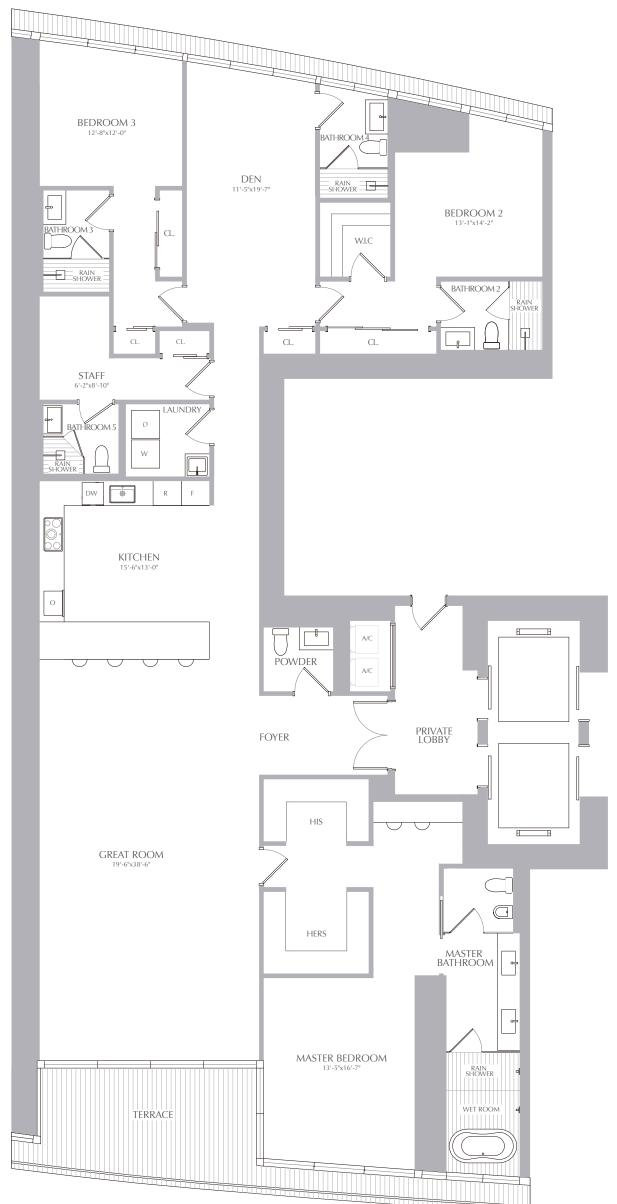
INTERIOR: 3,536 SQ. FT. 328 SQ. M. EXTERIOR: 296 SQ. FT. 28 SQ. M. TOTAL: 3,832 SQ. FT. 356 SQ. M.



RESIDENCES

at ______ at _____ 300 BISCAYNE BOULEVARD WAY









LEVEL 36 SOUTH ELEVATION

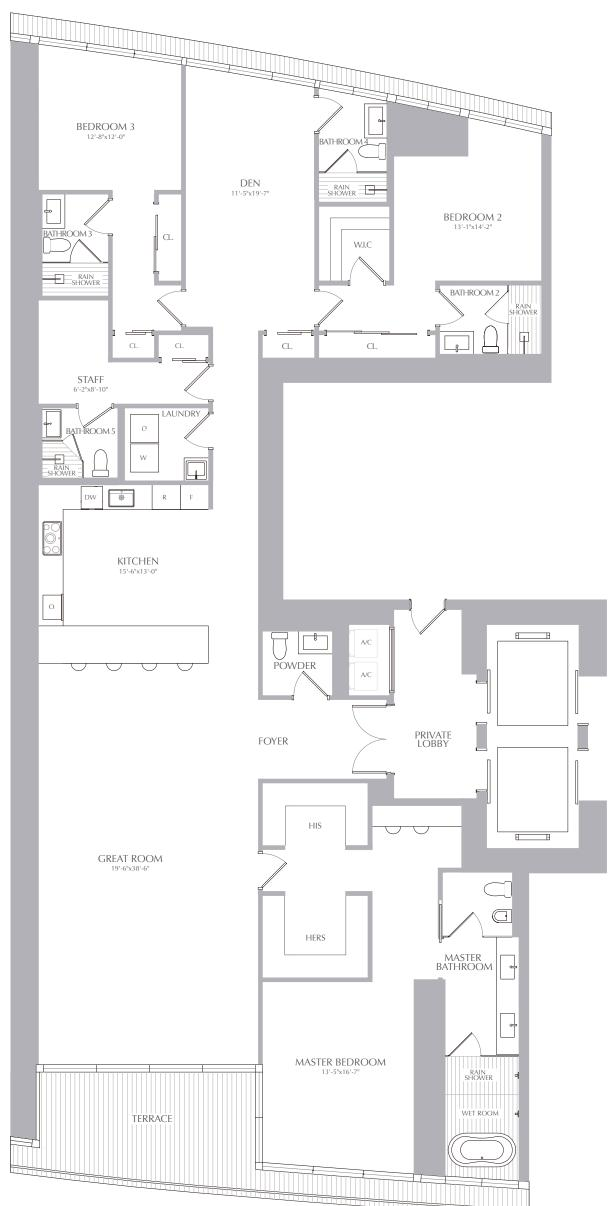
INTERIOR: 3,536 SQ. FT. 328 SQ. M. EXTERIOR: 296 SQ. FT. 28 SQ. M. TOTAL: 3,832 SQ. FT. 356 SQ. M.



RESIDENCES _____ at _____

300 BISCAYNE BOULEVARD WAY









LEVEL 37 SOUTH ELEVATION

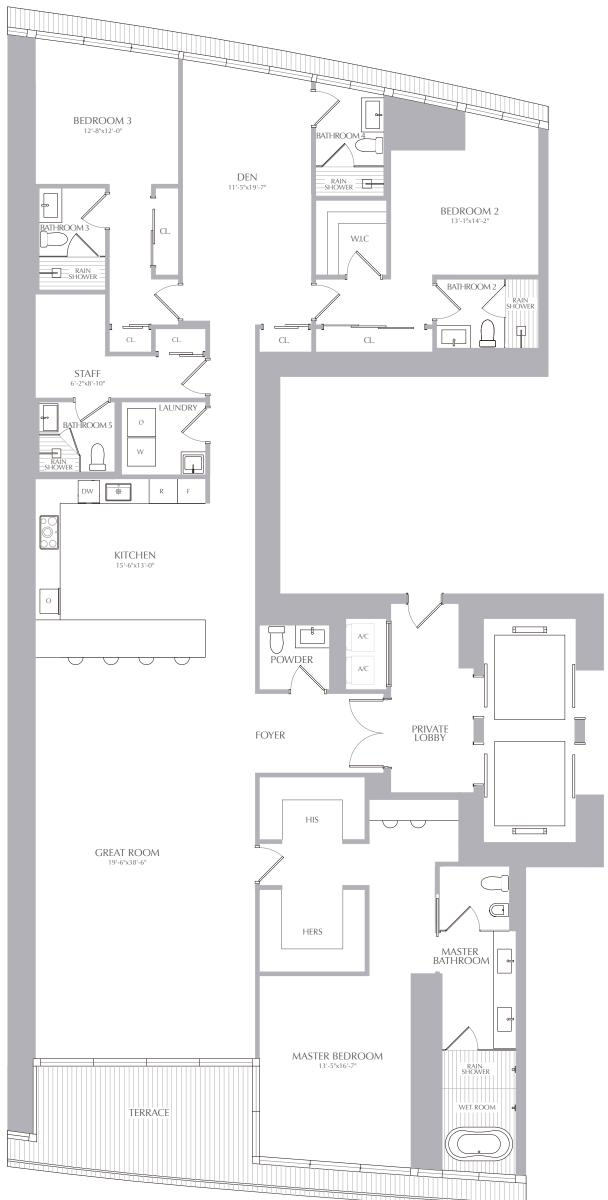
INTERIOR: 3,536 SQ. FT. 328 SQ. M. EXTERIOR: 296 SQ. FT. 28 SQ. M. TOTAL: 3,832 SQ. FT. 356 SQ. M.



RESIDENCES _____ at _____

300 BISCAYNE BOULEVARD WAY









LEVEL 38 SOUTH ELEVATION

EQUAL HOUSING DOPPORTUNITY

ORAL REPRESENTATIONS CANNOT BE RELIED UPON AS CORRECTLY STATING THE REPRESENTATIONS OF THE DEVELOPER. FOR CORRECT REPRESENTATIONS, MAKE REFERENCE TO THIS BROCHURE AND TO THE DOCUMENTS REQUIRED BY SECTION 718.503, FLORIDA STATUTES, TO BE FURNISHED BY A DEVELOPER TO A BUYER OR LESSEE. THESE MATERIALS ARE NOT INTENDED TO BE AN OFFER TO SELL, OR SOLICITATION TO BUY A UNIT IN THE CONDOMINIUM. SUCH AN OFFERING SHALL ONLY BE MADE PURSUANT TO THE PROSPECTUS (OFFERING CIRCULAR) FOR THE CONDOMINIUM AND NO STATEMENTS SHOULD BE RELIED UPON UNLESS MADE IN THE PROSPECTUS OR IN THE APPLICABLE PURCHASE AGREEMENT. IN NO EVENT SHALL ANY SOLICITATION, OFFER OR SALE OF A UNIT IN THE CONDOMINIUM BE MADE IN, OR TO RESIDENTS OF, ANY STATE OR

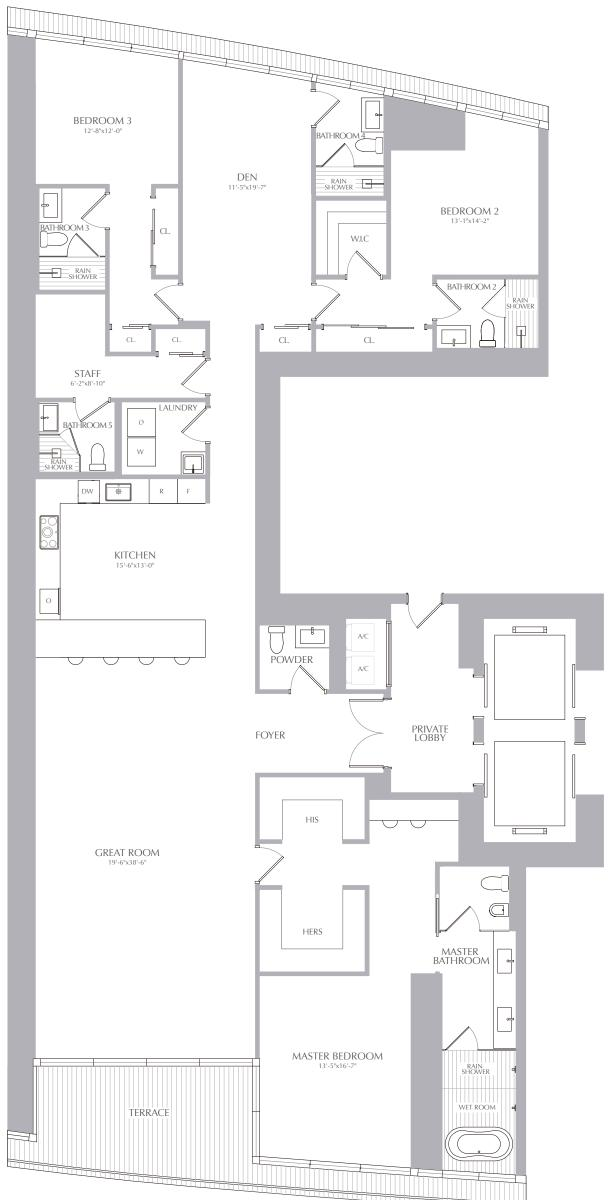
INTERIOR: 3,536 SQ. FT. 328 SQ. M. EXTERIOR: 296 SQ. FT. 28 SQ. M. TOTAL: 3,832 SQ. FT. 356 SQ. M.



RESIDENCES _____ at _____

300 BISCAYNE BOULEVARD WAY







LEVEL 39
SOUTH ELEVATION



ORAL REPRESENTATIONS CANNOT BE RELIED UPON AS CORRECTLY STATING THE REPRESENTATIONS OF THE DEVELOPER. FOR CORRECT REPRESENTATIONS, MAKE REFERENCE TO THIS BROCHURE AND TO THE DOCUMENTS REQUIRED BY SECTION 718.503, FLORIDA STATUTES, TO BE FURNISHED BY A DEVELOPER TO A BUYER OR LESSEE. THESE MATERIALS ARE NOT INTENDED TO BE AN OFFER TO SELL, OR SOLICITATION TO BUY A UNIT IN THE CONDOMINIUM. SUCH AN OFFER TO SHALL ONLY BE MADE PURSUANT TO THE PROSPECTUS (OFFERING CIRCULAR) FOR THE CONDOMINIUM AND NO STATEMENTS SHOULD BE RELIED UPON UNLESS MADE IN THE PROSPECTUS OR IN THE APPLICABLE PURCHASE AGREEMENT. IN NO EVENT SHALL ANY SOLICITATION, OFFER OR SALE OF A UNIT INTHE CONDOMINIUM BE MADE IN, OR TO RESIDENTS OF, ANY STATE OR

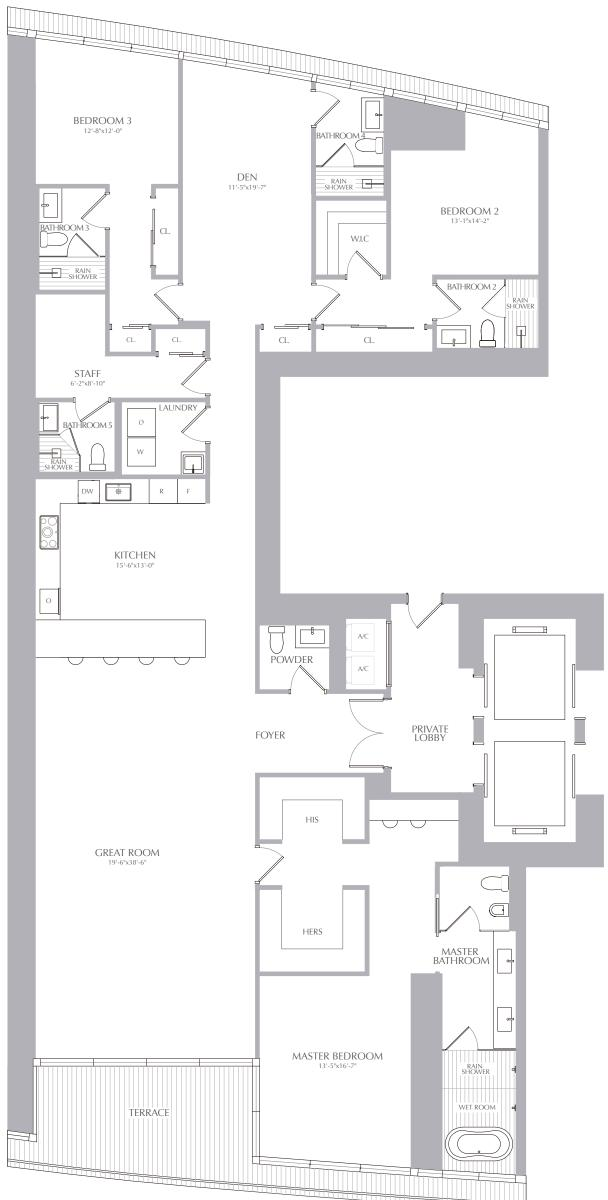
INTERIOR: 3,536 SQ. FT. 328 SQ. M. EXTERIOR: 296 SQ. FT. 28 SQ. M. TOTAL: 3,832 SQ. FT. 356 SQ. M.



RESIDENCES _____ at _____

300 BISCAYNE BOULEVARD WAY









LEVEL 40 SOUTH ELEVATION

ORAL REPRESENTATIONS CANNOT BE RELIED UPON AS CORRECTLY STATING THE REPRESENTATIONS OF THE DEVELOPER. FOR CORRECT REPRESENTATIONS, MAKE REFERENCE TO THIS BROCHURE AND TO THE DOCUMENTS REQUIRED BY SECTION 718.503, FLORIDA STATUTES, TO BE FURNISHED BY A DEVELOPER TO A BUYER OR LESSEE. THESE MATERIALS ARE NOT INTENDED TO BE AN OFFER TO SELL, OR SOLICITATION TO BUY A UNIT IN THE CONDOMINIUM. SUCH AN OFFERING SHALL ONLY BE MADE PURSUANT TO THE PROSPECTUS (OFFERING CIRCULAR) FOR THE CONDOMINIUM AND NO STATEMENTS SHOULD BE RELIED UPON UNLESS MADE IN THE PROSPECTUS OR IN THE APPLICABLE PURCHASE AGREEMENT. IN NO EVENT SHALL ANY SOLICITATION, OFFER OR SALE OF A UNIT IN THE CONDOMINIUM BE MADE IN, OR TO RESIDENTS OF, ANY STATE OR COUNTRY IN WHICH SUCH ACTIVITY WOULD BE UNLAWFUL. Stated square footages and dimensions are measured to the exterior boundaries of the exterior walls and the centerline of interior demising walls and in fact vary from the


INTERIOR: 3,536 SQ. FT. 328 SQ. M. EXTERIOR: 296 SQ. FT. 28 SQ. M. TOTAL: 3,832 SQ. FT. 356 SQ. M.



RESIDENCES _____ at _____

300 BISCAYNE BOULEVARD WAY









LEVEL 41 SOUTH ELEVATION

EQUAL HOUSING OPPORTUNITY

ORAL REPRESENTATIONS CANNOT BE RELIED UPON AS CORRECTLY STATING THE REPRESENTATIONS OF THE DEVELOPER. FOR CORRECT REPRESENTATIONS, MAKE REFERENCE TO THIS BROCHURE AND TO THE DOCUMENTS REQUIRED BY SECTION 718.503, FLORIDA STATUTES, TO BE FURNISHED BY A DEVELOPER TO A BUYER OR LESSEE. THESE MATERIALS ARE NOT INTENDED TO BE AN OFFER TO SELL, OR SOLICITATION TO BUY A UNIT IN THE CONDOMINIUM. SUCH AN OFFERING SHALL ONLY BE MADE PURSUANT TO THE PROSPECTUS (OFFERING CIRCULAR) FOR THE CONDOMINIUM AND NO STATEMENTS SHOULD BE RELIED UPON UNLESS MADE IN THE PROSPECTUS OR IN THE APPLICABLE PURCHASE AGREEMENT. IN NO EVENT SHALL ANY SOLICITATION, OFFER OR SALE OF A UNIT IN THE CONDOMINIUM BE MADE IN, OR TO RESIDENTS OF, ANY STATE OR

COUNTRY IN WHICH SUCH ACTIVITY WOULD BE UNLAWFUL. Stated square footages and dimensions are measured to the exterior boundaries of the exterior walls and the centerline of interior demising walls and in fact vary from the square footage and dimensions that would be determined by using the description and definition of the" Unit" set forth in the declaration (which generally only includes the interior airspace between the perimeter walls and excludes all interior structural components and other common elements). This method is generally used in sales materials and is provided to allow a prospective buyer to compare the units with units in other condominium projects that utilize the same method. For your reference, the area of the unit, determined in accordance with these defined unit boundaries, is set forth in exhibit "3" to the declaration. Measurements of rooms set forth on this floor plan are generally taken at the farthest points of each given room (as if the room were a perfect rectangle), without regard for any cutouts or variations. Accordingly, the area of the actual room will typically be smaller than the product obtained by multiplying the stated length and width. All dimensions are estimates which will vary with actual construction, and all floor plans, specifications and other development plans are subject to change and will not necessarily accurately reflect the final plans and specifications for the development. All depictions of appliances, counters, soffits, floor coverings and other matters of detail, including, without limitation, items of finish and decoration, are conceptual only and are not necessarily included in each unit.

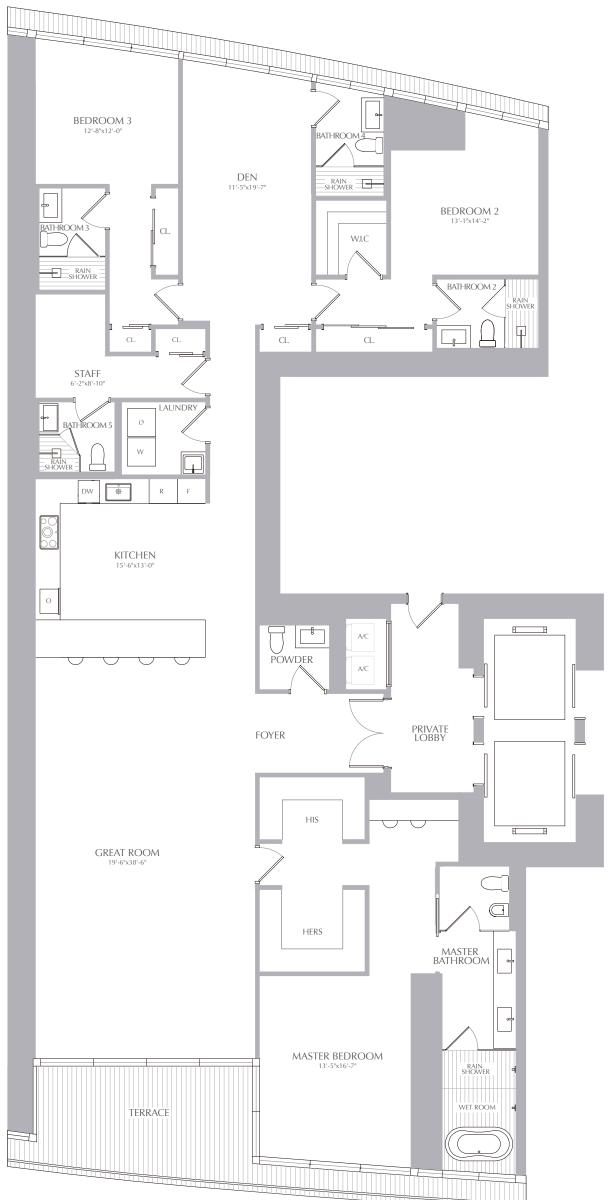
INTERIOR: 3,536 SQ. FT. 328 SQ. M. EXTERIOR: 296 SQ. FT. 28 SQ. M. TOTAL: 3,832 SQ. FT. 356 SQ. M.



RESIDENCES

at ______ at _____ 300 BISCAYNE BOULEVARD WAY







LEVEL 42 SOUTH ELEVATION

ORAL REPRESENTATIONS CANNOT BE RELIED UPON AS CORRECTLY STATING THE REPRESENTATIONS OF THE DEVELOPER. FOR CORRECT REPRESENTATIONS, MAKE REFERENCE TO THIS BROCHURE AND TO THE DOCUMENTS REQUIRED BY SECTION 718.503, FLORIDA STATUTES, TO BE FURNISHED BY A DEVELOPER TO A BUYER OR LESSEE. THESE MATERIALS ARE NOT INTENDED TO BE AN OFFER TO SELL, OR SOLICITATION TO BUY A UNIT IN THE CONDOMINIUM. SUCH AN OFFERING SHALL ONLY BE MADE PURSUANT TO THE PROSPECTUS (OFFERING CIRCULAR) FOR THE CONDOMINIUM AND NO STATEMENTS SHOULD BE RELIED UPON UNLESS MADE IN THE PROSPECTUS OF A UNIT IN THE CONDOMINIUM BE MADE IN, OR TO RESIDENTS OF, ANY STATE OR

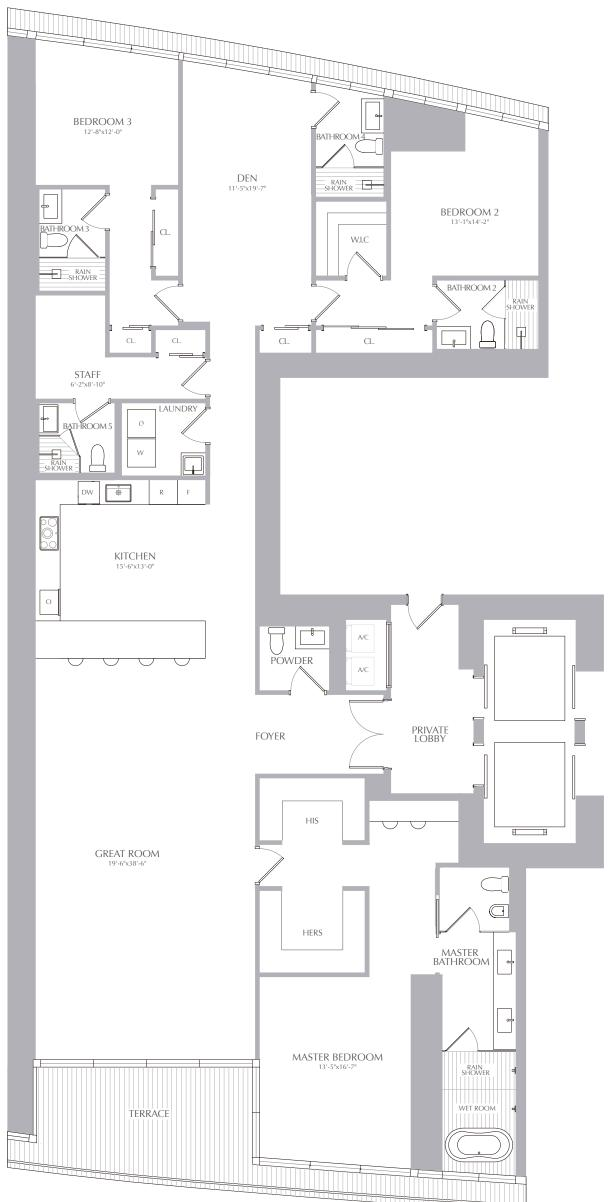
INTERIOR: 3,536 SQ. FT. 328 SQ. M. EXTERIOR: 296 SQ. FT. 28 SQ. M. TOTAL: 3,832 SQ. FT. 356 SQ. M.



RESIDENCES _____ at _____

300 BISCAYNE BOULEVARD WAY









LEVEL 43 SOUTH ELEVATION

ORAL REPRESENTATIONS CANNOT BE RELIED UPON AS CORRECTLY STATING THE REPRESENTATIONS OF THE DEVELOPER. FOR CORRECT REPRESENTATIONS, MAKE REFERENCE TO THIS BROCHURE AND TO THE DOCUMENTS REQUIRED BY SECTION 718.503, FLORIDA STATUTES, TO BE FURNISHED BY A DEVELOPER TO A BUYER OR LESSEE. THESE MATERIALS ARE NOT INTENDED TO BE AN OFFER TO SELL, OR SOLICITATION TO BUY A UNIT IN THE CONDOMINIUM. SUCH AN OFFERING SHALL ONLY BE MADE PURSUANT TO THE PROSPECTUS (OFFERING CIRCULAR) FOR THE CONDOMINIUM AND NO STATEMENTS SHOULD BE RELIED UPON UNLESS MADE IN THE PROSPECTUS OF A UNIT IN THE CONDOMINIUM BE MADE IN, OR TO RESIDENTS OF, ANY STATE OR


INTERIOR: 3,536 SQ. FT. 328 SQ. M. EXTERIOR: 296 SQ. FT. 28 SQ. M. TOTAL: 3,832 SQ. FT. 356 SQ. M.



RESIDENCES _____ at _____

300 BISCAYNE BOULEVARD WAY









LEVEL 44 SOUTH ELEVATION

ORAL REPRESENTATIONS CANNOT BE RELIED UPON AS CORRECTLY STATING THE REPRESENTATIONS OF THE DEVELOPER. FOR CORRECT REPRESENTATIONS, MAKE REFERENCE TO THIS BROCHURE AND TO THE DOCUMENTS REQUIRED BY SECTION 718.503, FLORIDA STATUTES, TO BE FURNISHED BY A DEVELOPER TO A BUYER OR LESSEE. THESE MATERIALS ARE NOT INTENDED TO BE AN OFFER TO SELL, OR SOLICITATION TO BUY A UNIT IN THE CONDOMINIUM. SUCH AN OFFERING SHALL ONLY BE MADE PURSUANT TO THE PROSPECTUS (OFFERING CIRCULAR) FOR THE CONDOMINIUM AND NO STATEMENTS SHOULD BE RELIED UPON UNLESS MADE IN THE PROSPECTUS OR IN THE APPLICABLE PURCHASE AGREEMENT. IN NO EVENT SHALL ANY SOLICITATION, OFFER OR SALE OF A UNIT IN THE CONDOMINIUM BE MADE IN, OR TO RESIDENTS OF, ANY STATE OR

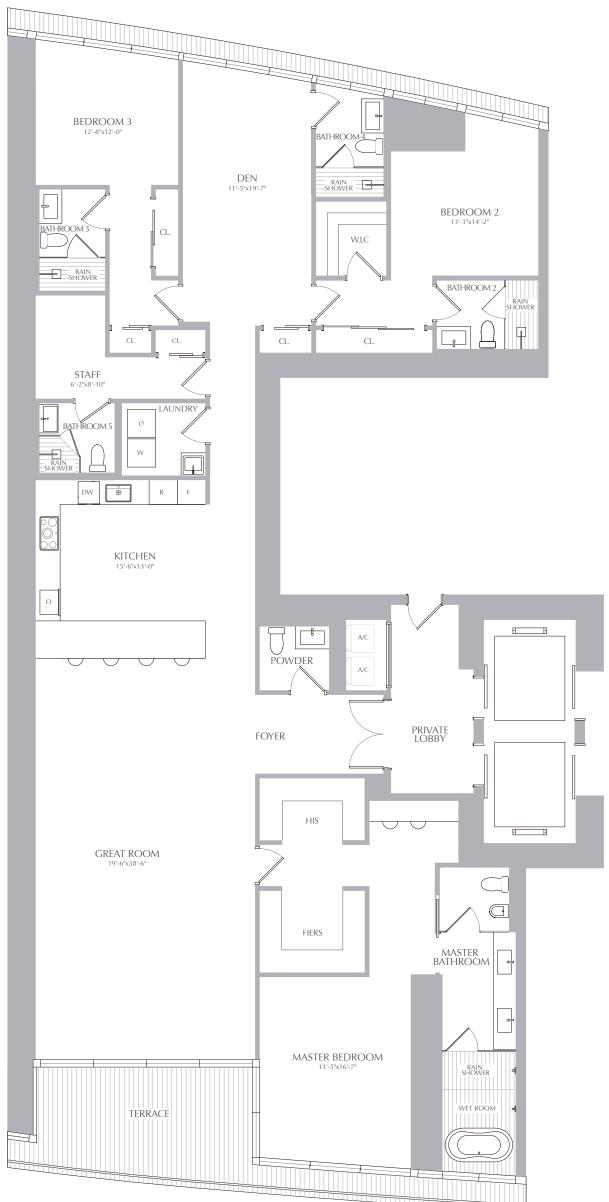
INTERIOR: 3,536 SQ. FT. 328 SQ. M. EXTERIOR: 296 SQ. FT. 28 SQ. M. TOTAL: 3,832 SQ. FT. 356 SQ. M.



RESIDENCES

at ______ at _____ 300 BISCAYNE BOULEVARD WAY









LEVEL 45 SOUTH ELEVATION

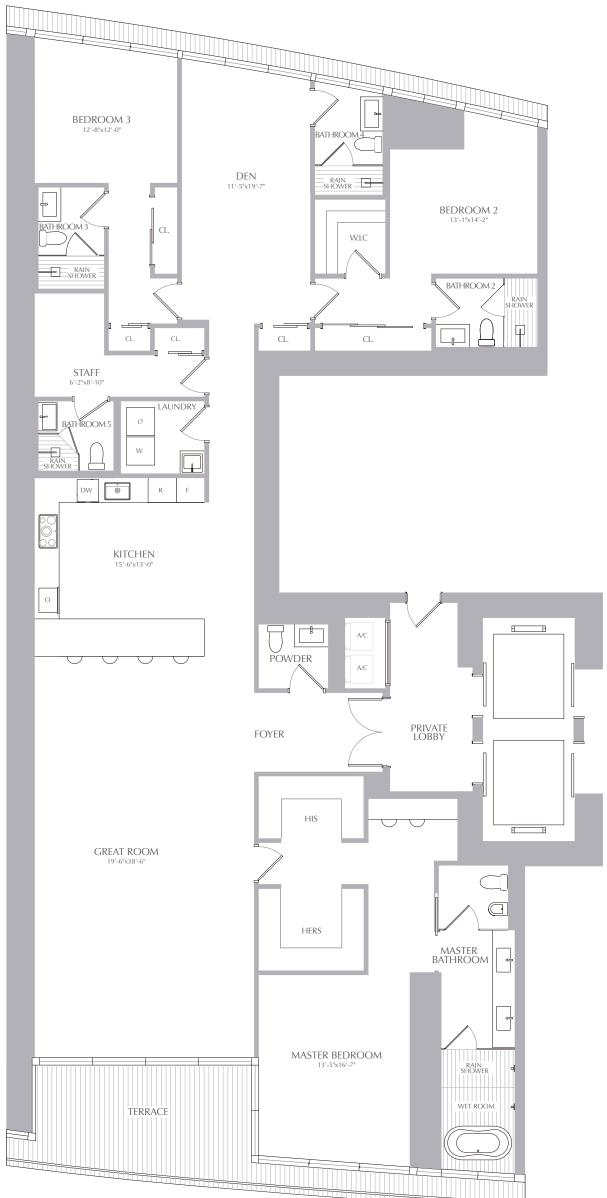
INTERIOR: 3,536 SQ. FT. 328 SQ. M. EXTERIOR: 296 SQ. FT. 28 SQ. M. TOTAL: 3,832 SQ. FT. 356 SQ. M.



RESIDENCES _____ at _____

300 BISCAYNE BOULEVARD WAY







LEVEL 46
SOUTH ELEVATION

ORAL REPRESENTATIONS CANNOT BE RELIED UPON AS CORRECTLY STATING THE REPRESENTATIONS OF THE DEVELOPER. FOR CORRECT REPRESENTATIONS, MAKE REFERENCE TO THIS BROCHURE AND TO THE DOCUMENTS REQUIRED BY SECTION 718.503, FLORIDA STATUTES, TO BE FURNISHED BY A DEVELOPER TO A BUYER OR LESSEE. THESE MATERIALS ARE NOT INTENDED TO BE AN OFFER TO SELL, OR SOLICITATION TO BUY A UNIT IN THE CONDOMINIUM. SUCH AN OFFERING SHALL ONLY BE MADE PURSUANT TO THE PROSPECTUS (OFFERING CIRCULAR) FOR THE CONDOMINIUM AND NO STATEMENTS SHOULD BE RELIED UPON UNLESS MADE IN THE PROSPECTUS OR IN THE APPLICABLE PURCHASE AGREEMENT. IN NO EVENT SHALL ANY SOLICITATION, OFFER OR SALE OF A UNIT INTHE CONDOMINIUM BE MADE IN, OR TO RESIDENTS OF, ANY STATE OR



INTERIOR: 3,536 SQ. FT. 328 SQ. M. EXTERIOR: 296 SQ. FT. 28 SQ. M. TOTAL: 3,832 SQ. FT. 356 SQ. M.

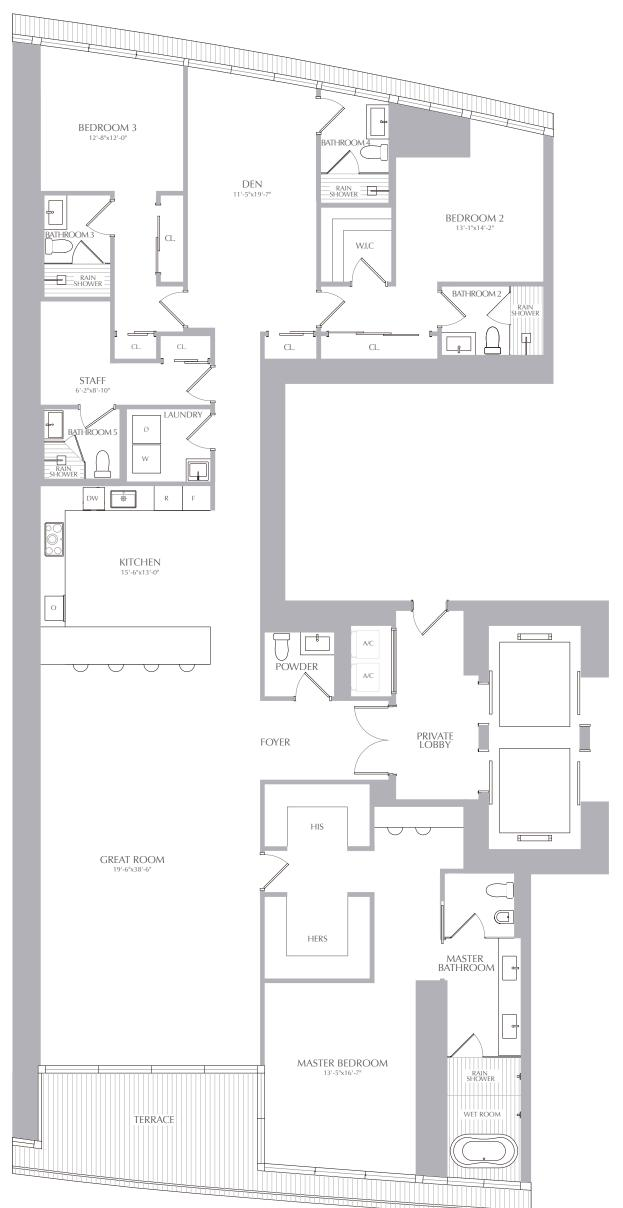


RESIDENCES

MIAMI

at ______ at _____









LEVEL 47 SOUTH ELEVATION

EDUAL HOUSING OPPORTUNITY

ORAL REPRESENTATIONS CANNOT BE RELIED UPON AS CORRECTLY STATING THE REPRESENTATIONS OF THE DEVELOPER. FOR CORRECT REPRESENTATIONS, MAKE REFERENCE TO THIS BROCHURE AND TO THE DOCUMENTS REQUIRED BY SECTION 718.503, FLORIDA STATUTES, TO BE FURNISHED BY A DEVELOPER TO A BUYER OR LESSEE. THESE MATERIALS ARE NOT INTENDED TO BE AN OFFER TO SELL, OR SOLICITATION TO BUY A UNIT IN THE CONDOMINIUM. SUCH AN OFFERING SHALL ONLY BE MADE PURSUANT TO THE PROSPECTUS (OFFERING CIRCULAR) FOR THE CONDOMINIUM AND NO STATEMENTS SHOULD BE RELIED UPON UNLESS MADE IN THE PROSPECTUS OR IN THE APPLICABLE PURCHASE AGREEMENT. IN NO EVENT SHALL ANY SOLICITATION, OFFER OR SALE OF A UNIT INTHE CONDOMINIUM BE MADE IN, OR TO RESIDENTS OF, ANY STATE OR



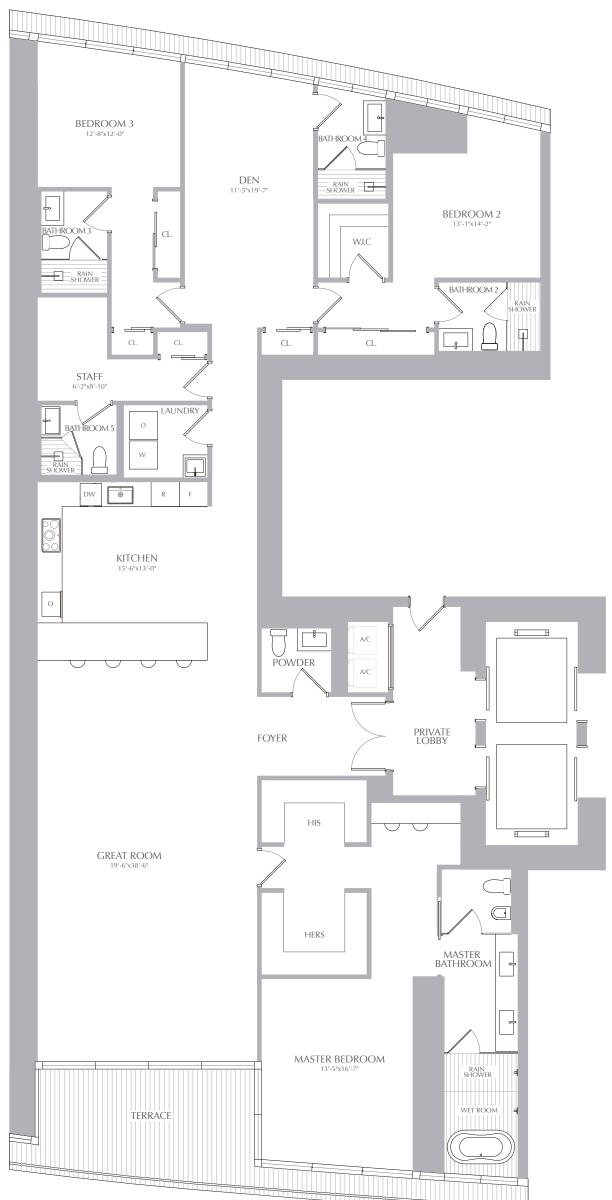
INTERIOR: 3,536 SQ. FT. 328 SQ. M. EXTERIOR: 296 SQ. FT. 28 SQ. M. TOTAL: 3,832 SQ. FT. 356 SQ. M.



RESIDENCES

at ______ at _____ 300 BISCAYNE BOULEVARD WAY







LEVEL 48 SOUTH ELEVATION

EQUAL HOUSING OPPORTUNITY

ORAL REPRESENTATIONS CANNOT BE RELIED UPON AS CORRECTLY STATING THE REPRESENTATIONS OF THE DEVELOPER. FOR CORRECT REPRESENTATIONS, MAKE REFERENCE TO THIS BROCHURE AND TO THE DOCUMENTS REQUIRED BY SECTION 718.503, FLORIDA STATUTES, TO BE FURNISHED BY A DEVELOPER TO A BUYER OR LESSEE. THESE MATERIALS ARE NOT INTENDED TO BE AN OFFER TO SELL, OR SOLICITATION TO BUY A UNIT IN THE CONDOMINIUM. SUCH AN OFFERING SHALL ONLY BE MADE PURSUANT TO THE PROSPECTUS (OFFERING CIRCULAR) FOR THE CONDOMINIUM AND NO STATEMENTS SHOULD BE RELIED UPON UNLESS MADE IN THE PROSPECTUS OR IN THE APPLICABLE PURCHASE AGREEMENT. IN NO EVENT SHALL ANY SOLICITATION, OFFER OR SALE OF A UNIT INTHE CONDOMINIUM BE MADE IN, OR TO RESIDENTS OF, ANY STATE OR

INTERIOR: 3,536 SQ. FT. 328 SQ. M. EXTERIOR: 296 SQ. FT. 28 SQ. M. TOTAL: 3,832 SQ. FT. 356 SQ. M.

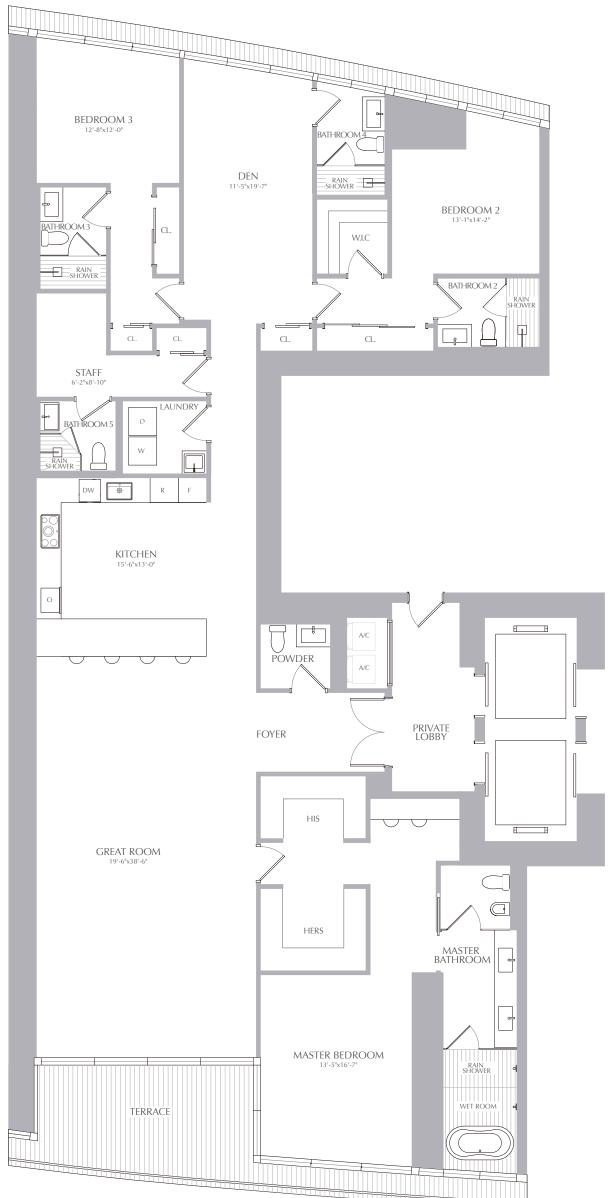


RESIDENCES _____ at ____

MIAMI

300 BISCAYNE BOULEVARD WAY







LEVEL 49 SOUTH ELEVATION

ORAL REPRESENTATIONS CANNOT BE RELIED UPON AS CORRECTLY STATING THE REPRESENTATIONS OF THE DEVELOPER. FOR CORRECT REPRESENTATIONS, MAKE REFERENCE TO THIS BROCHURE AND TO THE DOCUMENTS REQUIRED BY SECTION 718.503, FLORIDA STATUTES, TO BE FURNISHED BY A DEVELOPER TO A BUYER OR LESSEE. THESE MATERIALS ARE NOT INTENDED TO BE AN OFFER TO SELL, OR SOLICITATION TO BUY A UNIT IN THE CONDOMINIUM. SUCH AN OFFERING SHALL ONLY BE MADE PURSUANT TO THE PROSPECTUS (OFFERING CIRCULAR) FOR THE CONDOMINIUM AND NO STATEMENTS SHOULD BE RELIED UPON UNLESS MADE IN THE PROSPECTUS OR IN THE APPLICABLE PURCHASE AGREEMENT. IN NO EVENT SHALL ANY SOLICITATION, OFFER OR SALE OF A UNIT IN THE CONDOMINIUM BE MADE IN, OR TO RESIDENTS OF, ANY STATE OR

INTERIOR: 3,536 SQ. FT. 328 SQ. M. EXTERIOR: 296 SQ. FT. 28 SQ. M. TOTAL: 3,832 SQ. FT. 356 SQ. M.

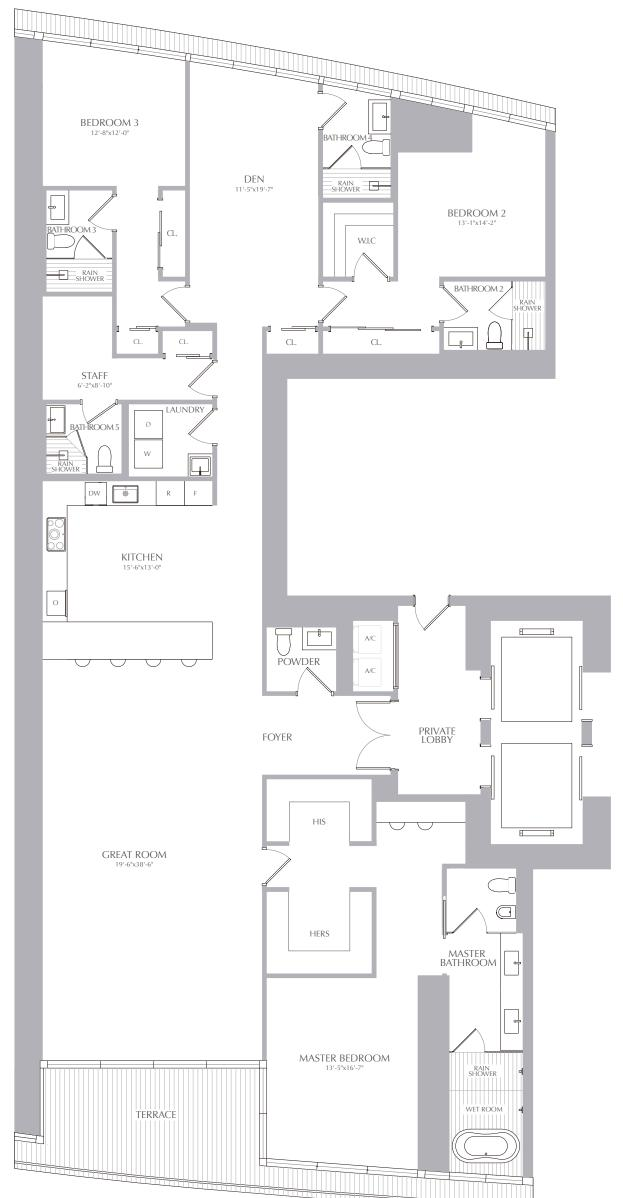


RESIDENCES

MIAMI

at ______ at _____







LEVEL 50 SOUTH ELEVATION



ORAL REPRESENTATIONS CANNOT BE RELIED UPON AS CORRECTLY STATING THE REPRESENTATIONS OF THE DEVELOPER. FOR CORRECT REPRESENTATIONS, MAKE REFERENCE TO THIS BROCHURE AND TO THE DOCUMENTS REQUIRED BY SECTION 718.503, FLORIDA STATUTES, TO BE FURNISHED BY A DEVELOPER TO A BUYER OR LESSEE. THESE MATERIALS ARE NOT INTENDED TO BE AN OFFER TO SELL, OR SOLICITATION TO BUY A UNIT IN THE CONDOMINIUM. SUCH AN OFFER TO SELL, OR SOLICITATION TO THE PROSPECTUS (OFFERING CIRCULAR) FOR THE CONDOMINIUM AND NO STATEMENTS SHOULD BE RELIED UPON UNLESS MADE IN THE PROSPECTUS OR IN THE APPLICABLE PURCHASE AGREEMENT. IN NO EVENT SHALL ANY SOLICITATION, OFFER OR SALE OF A UNIT INTHE CONDOMINIUM BE MADE IN, OR TO RESIDENTS OF, ANY STATE OR COUNTRY IN WHICH SLICH ACTIVITY WOULD BE FURLY AND FOR THE CONDOMINIUM AND ACTIVITY WOULD BE RELIED UPON UNLESS WADE IN THE APPLICABLE PURCHASE AGREEMENT. IN NO EVENT SHALL ANY SOLICITATION, OFFER OR SALE OF A UNIT INTHE CONDOMINIUM BE MADE IN, OR TO RESIDENTS OF, ANY STATE OR COUNTRY IN WHICH SLICH ACTIVITY WOULD BE RELIED UPON UNLESS WADE IN THE APPLICABLE PURCHASE AGREEMENT. IN A PROSPECTION OF THE APPLICABLE PURCHASE AGREEMENT. IN A PRO



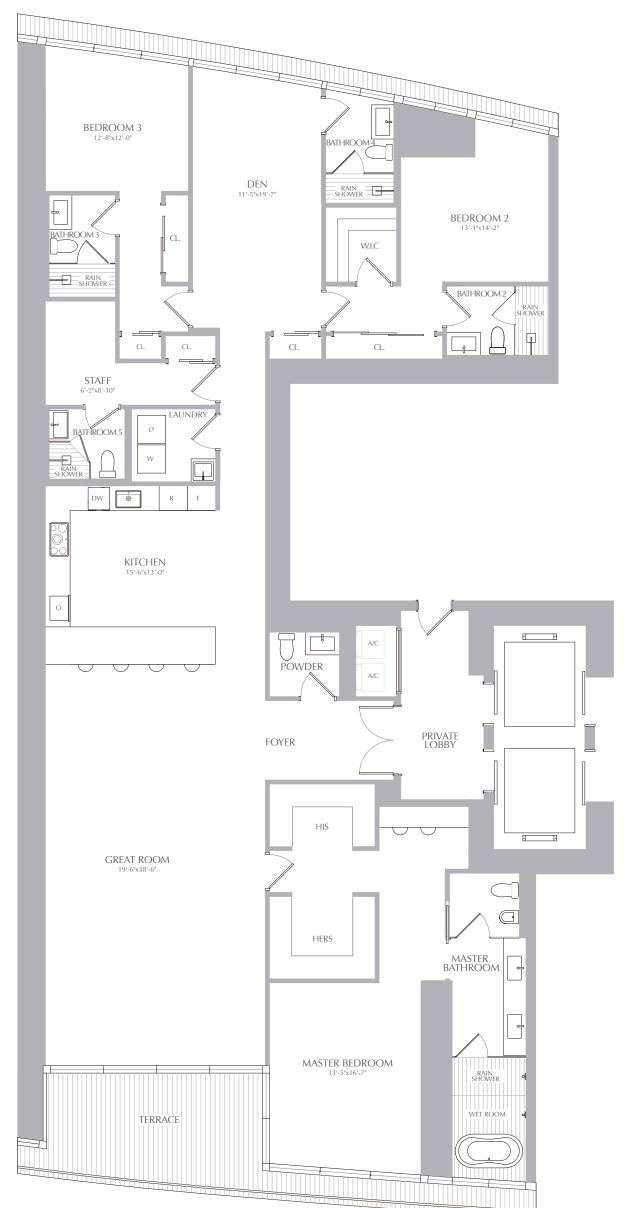
INTERIOR: 3,536 SQ. FT. 328 SQ. M. EXTERIOR: 296 SQ. FT. 28 SQ. M. TOTAL: 3,832 SQ. FT. 356 SQ. M.



RESIDENCES

at ______ at _____ 300 BISCAYNE BOULEVARD WAY







L

LEVEL 51 SOUTH ELEVATION

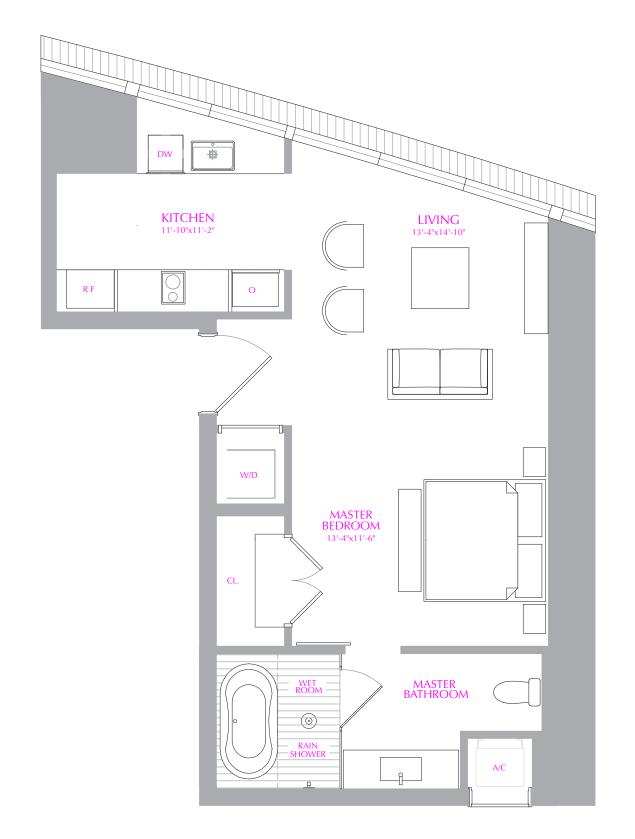
ORAL REPRESENTATIONS CANNOT BE RELIED UPON AS CORRECTLY STATING THE REPRESENTATIONS OF THE DEVELOPER. FOR CORRECT REPRESENTATIONS, MAKE REFERENCE TO THIS BROCHURE AND TO THE DOCUMENTS REQUIRED BY SECTION 718.503, FLORIDA STATUTES, TO BE FURNISHED BY A DEVELOPER TO A BUYER OR LESSEE. THESE MATERIALS ARE NOT INTENDED TO BE AN OFFER TO SELL, OR SOLICITATION TO BUY A UNIT IN THE CONDOMINIUM. SUCH AN OFFERING SHALL ONLY BE MADE PURSUANT TO THE PROSPECTUS (OFFERING CIRCULAR) FOR THE CONDOMINIUM AND NO STATEMENTS SHOULD BE RELIED UPON UNLESS MADE IN THE PROSPECTUS OF A UNIT IN THE CONDOMINIUM BE MADE IN, OR TO RESIDENTS OF, ANY STATE OR

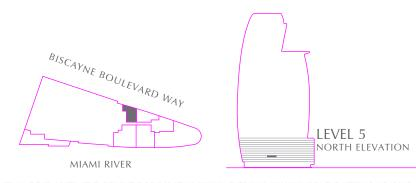
STUDIO 1 BATHROOM **INTERIOR:** 698 SQ. FT. 65 SQ. M. **EXTERIOR:** 0 SQ. FT. 0 SQ. M. TOTAL: 698 SQ. FT. 65 SQ. M.



RESIDENCES





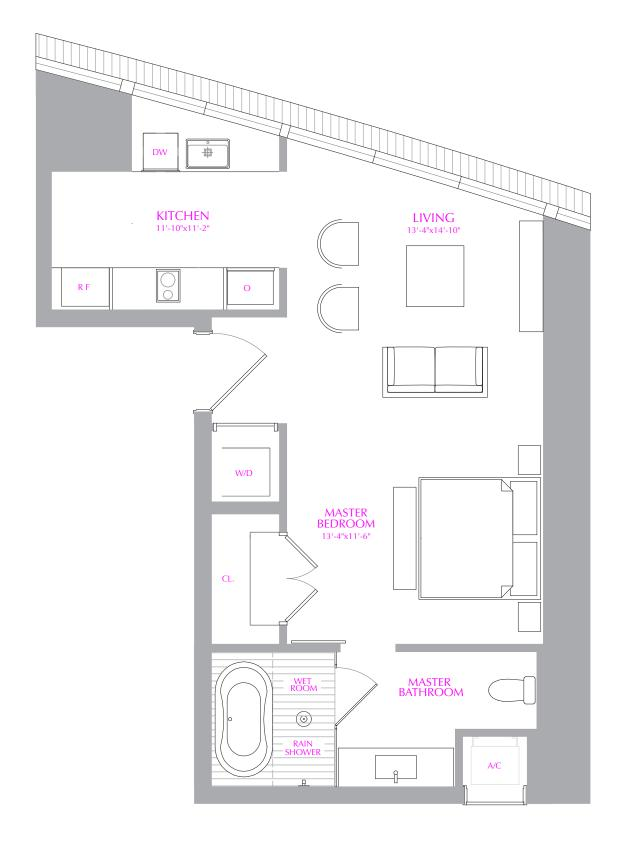


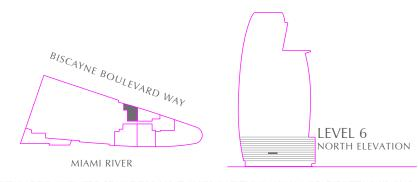
STUDIO 1 BATHROOM **INTERIOR:** 698 SQ. FT. 65 SQ. M. **EXTERIOR:** 0 SQ. FT. 0 SQ. M. TOTAL: 698 SQ. FT. 65 SQ. M.



RESIDENCES





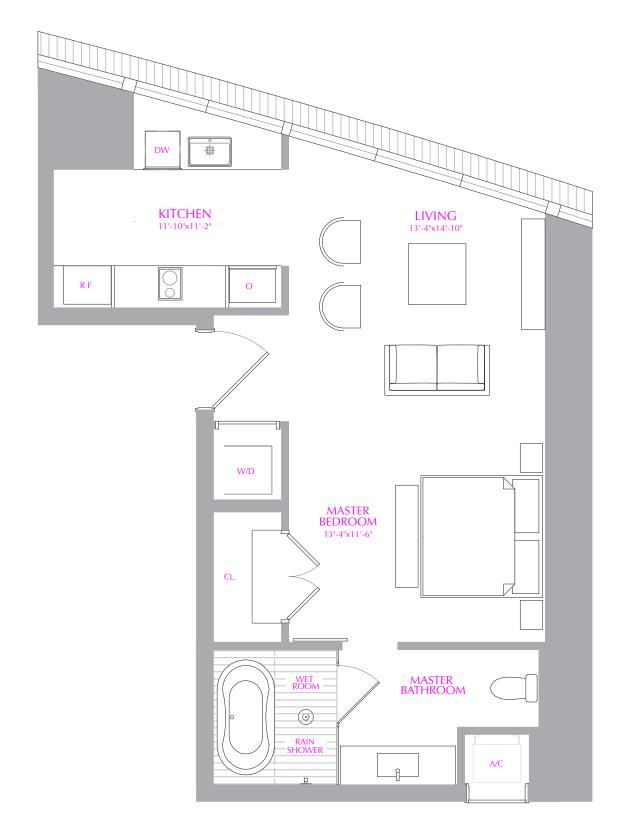


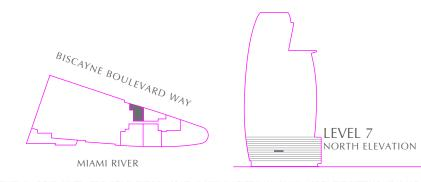
STUDIO 1 BATHROOM **INTERIOR:** 698 SQ. FT. 65 SQ. M. **EXTERIOR:** 0 SQ. FT. 0 SQ. M. TOTAL: 698 SQ. FT. 65 SQ. M.



RESIDENCES





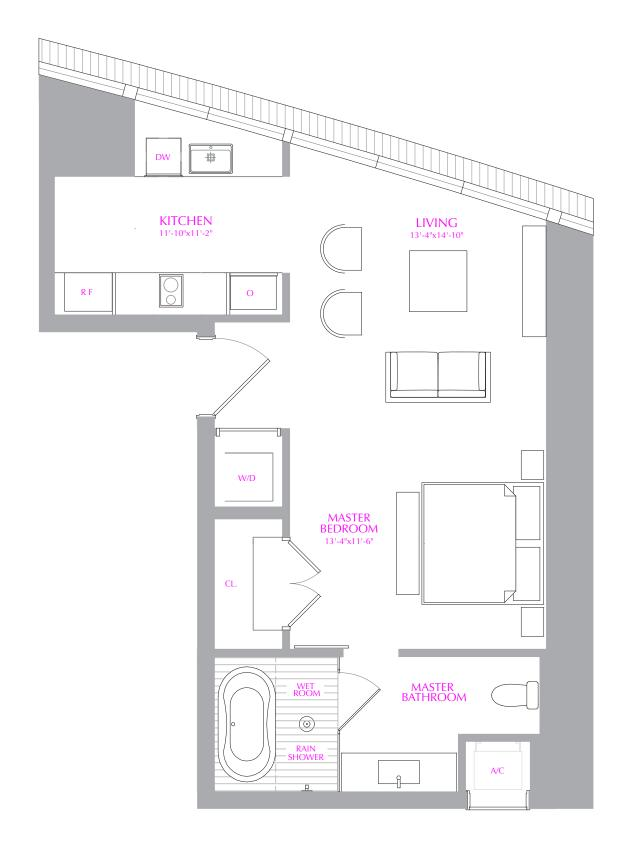


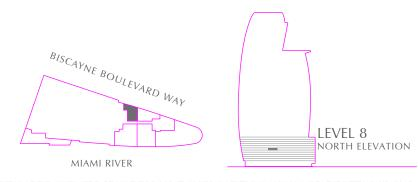
STUDIO 1 BATHROOM **INTERIOR:** 698 SQ. FT. 65 SQ. M. **EXTERIOR:** 0 SQ. FT. 0 SQ. M. TOTAL: 698 SQ. FT. 65 SQ. M.



RESIDENCES





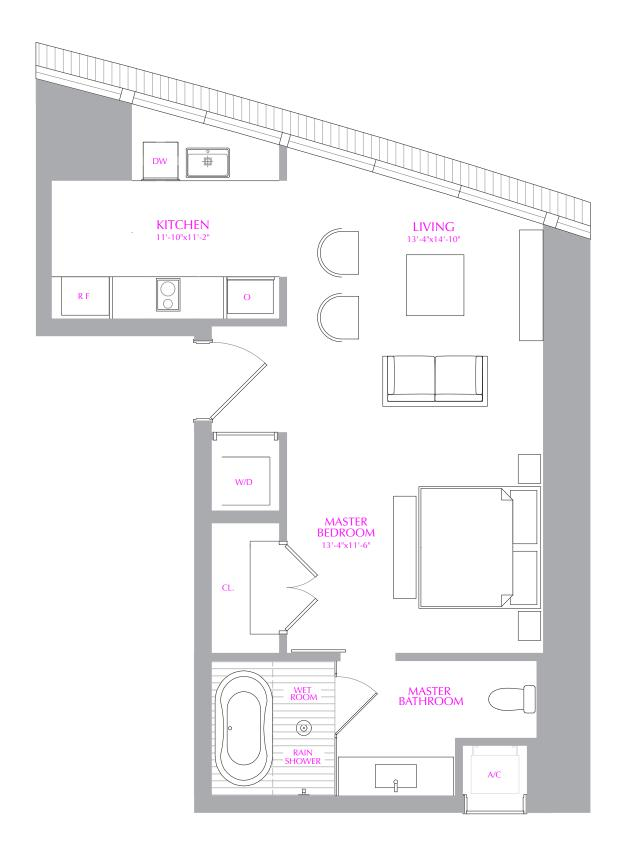


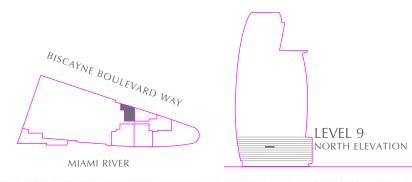
STUDIO 1 BATHROOM **INTERIOR:** 698 SQ. FT. 65 SQ. M. **EXTERIOR:** 0 SQ. FT. 0 SQ. M. TOTAL: 698 SQ. FT. 65 SQ. M.



RESIDENCES








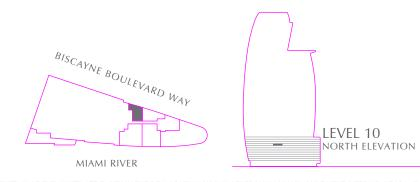
STUDIO 1 BATHROOM **INTERIOR:** 698 SQ. FT. 65 SQ. M. **EXTERIOR:** 0 SQ. FT. 0 SQ. M. TOTAL: 698 SQ. FT. 65 SQ. M.



RESIDENCES





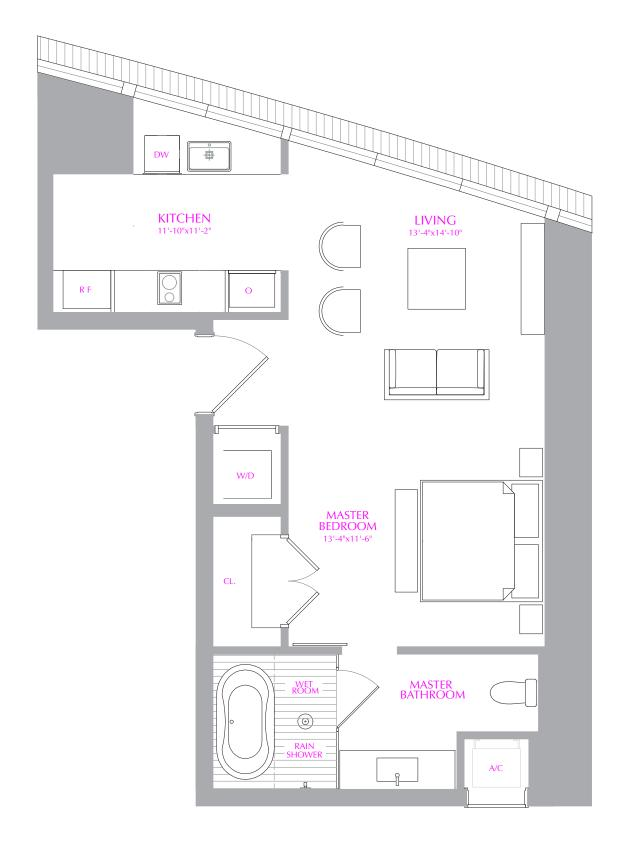


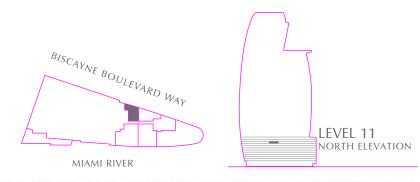
STUDIO 1 BATHROOM **INTERIOR:** 698 SQ. FT. 65 SQ. M. **EXTERIOR:** 0 SQ. FT. 0 SQ. M. TOTAL: 698 SQ. FT. 65 SQ. M.



RESIDENCES





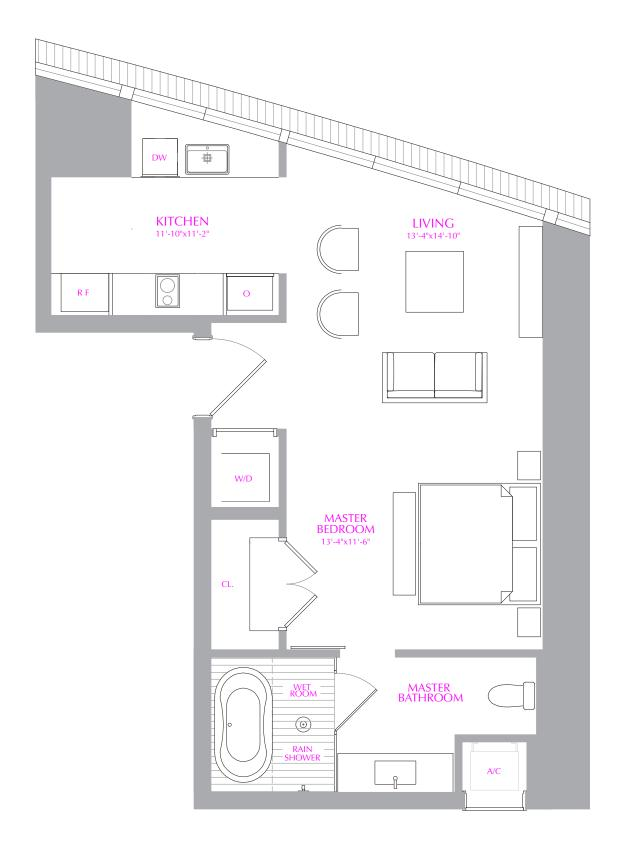


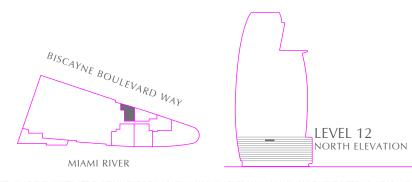
STUDIO 1 BATHROOM **INTERIOR:** 698 SQ. FT. 65 SQ. M. **EXTERIOR:** 0 SQ. FT. 0 SQ. M. TOTAL: 698 SQ. FT. 65 SQ. M.



RESIDENCES







2 BEDROOMS 3.5 BATHROOMS CONV. DEN

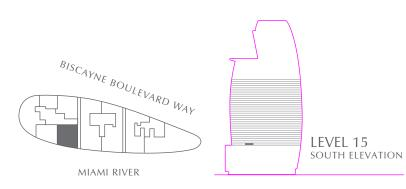
INTERIOR: 1,819 SQ. FT. 169 SQ. M. **EXTERIOR:** 328 SQ. FT. 30 SQ. M. TOTAL: 2,147 SQ. FT. 199 SQ. M.













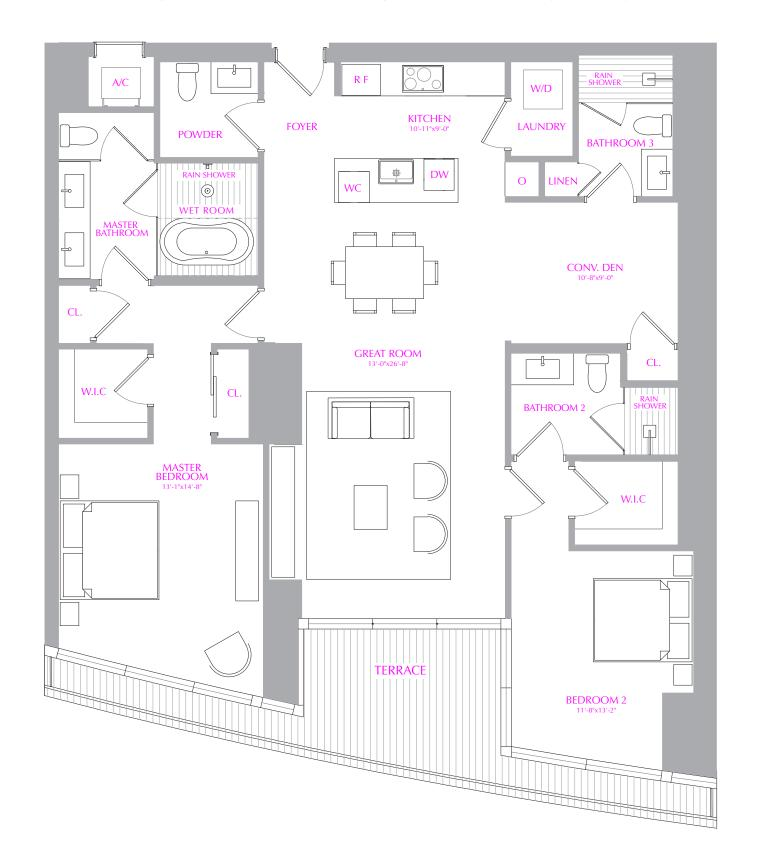
2 BEDROOMS 3.5 BATHROOMS CONV. DEN

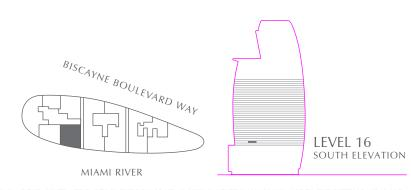
INTERIOR: 1,699 SQ. FT. 158 SQ. M. **EXTERIOR:** 222 SQ. FT. 20 SQ. M. TOTAL: 1,921 SQ. FT. 178 SQ. M.



RESIDENCES







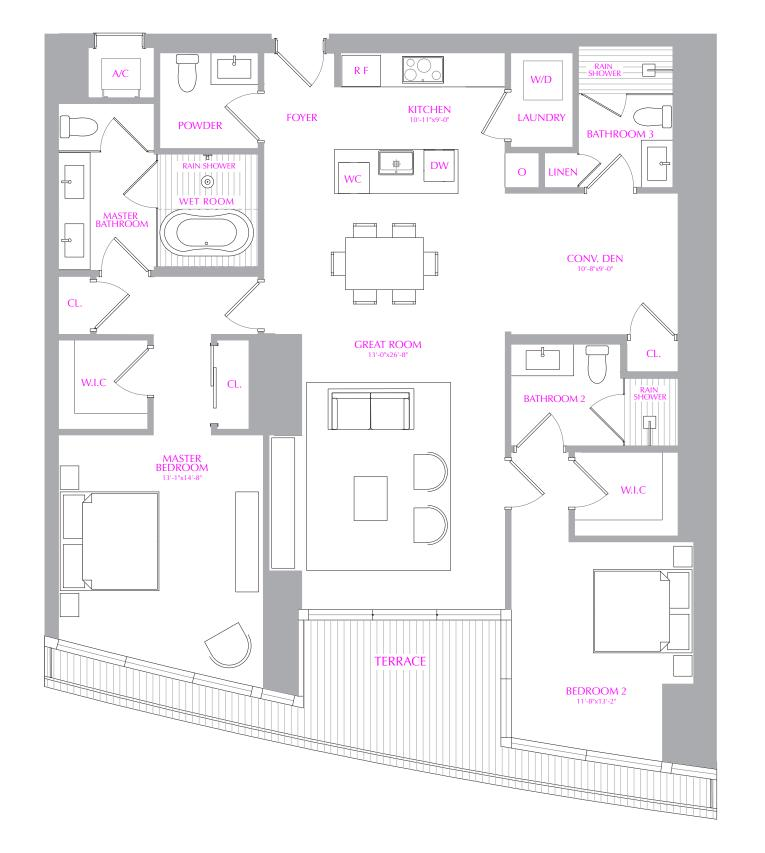
2 BEDROOMS 3.5 BATHROOMS CONV. DEN

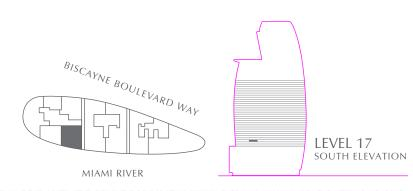
INTERIOR: 1,699 SQ. FT. 158 SQ. M. **EXTERIOR:** 222 SQ. FT. 20 SQ. M. TOTAL: 1,921 SQ. FT. 178 SQ. M.



RESIDENCES







2 BEDROOMS 3.5 BATHROOMS CONV. DEN

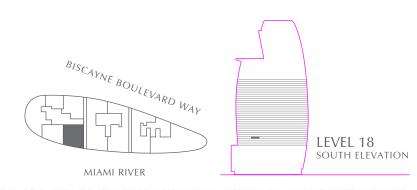
INTERIOR: 1,699 SQ. FT. 158 SQ. M. **EXTERIOR:** 222 SQ. FT. 20 SQ. M. TOTAL: 1,921 SQ. FT. 178 SQ. M.



RESIDENCES







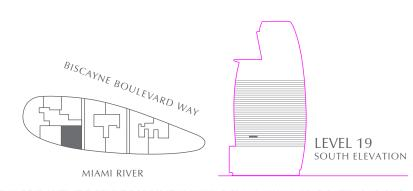
INTERIOR: 1,699 SQ. FT. 158 SQ. M. **EXTERIOR:** 222 SQ. FT. 20 SQ. M. TOTAL: 1,921 SQ. FT. 178 SQ. M.



RESIDENCES







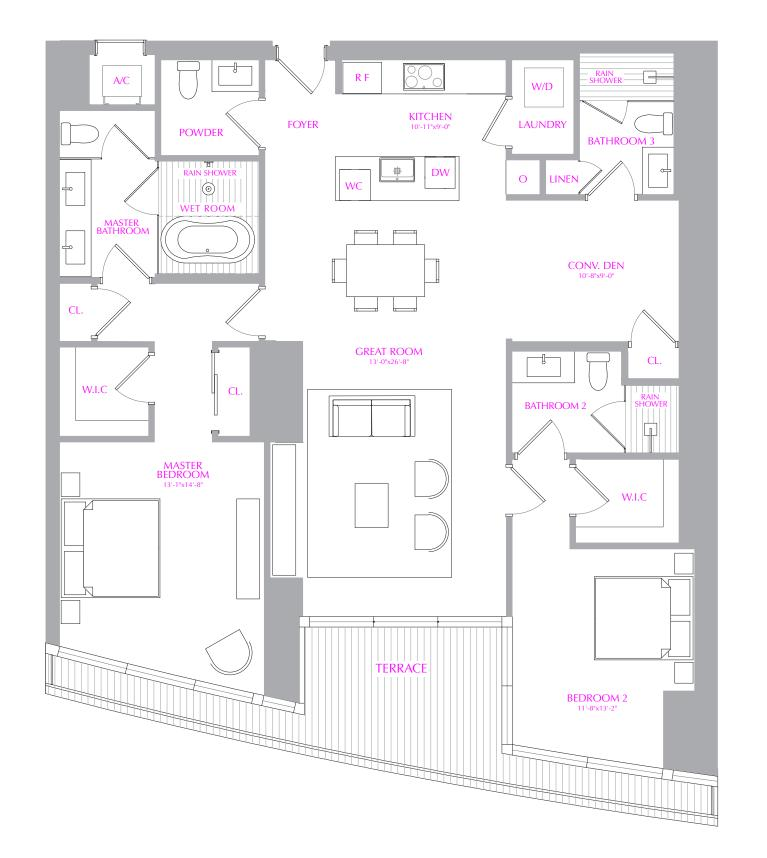
2 BEDROOMS 3.5 BATHROOMS CONV. DEN

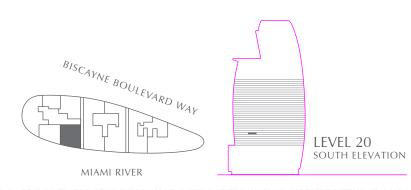
INTERIOR: 1,699 SQ. FT. 158 SQ. M. **EXTERIOR:** 222 SQ. FT. 20 SQ. M. TOTAL: 1,921 SQ. FT. 178 SQ. M.



RESIDENCES








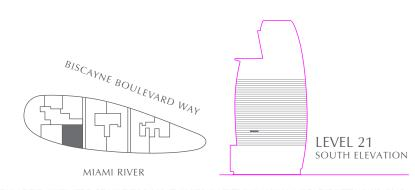
INTERIOR: 1,699 SQ. FT. 158 SQ. M. **EXTERIOR:** 222 SQ. FT. 20 SQ. M. TOTAL: 1,921 SQ. FT. 178 SQ. M.



RESIDENCES





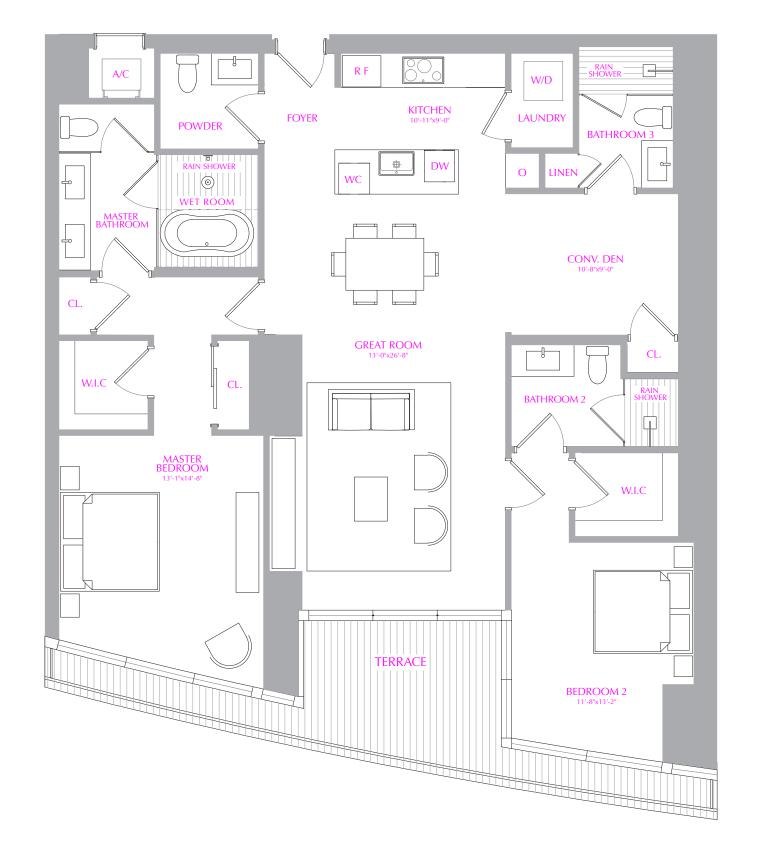


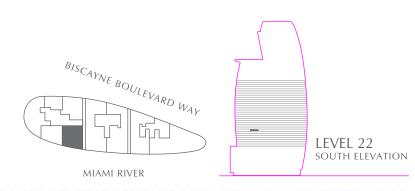
INTERIOR: 1,699 SQ. FT. 158 SQ. M. **EXTERIOR:** 222 SQ. FT. 20 SQ. M. TOTAL: 1,921 SQ. FT. 178 SQ. M.



RESIDENCES





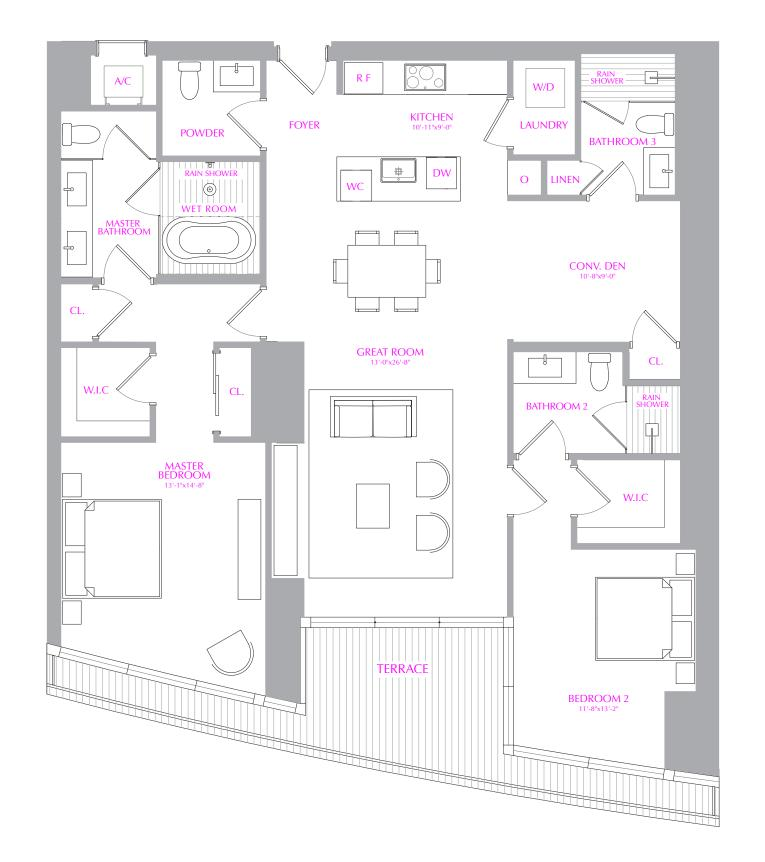


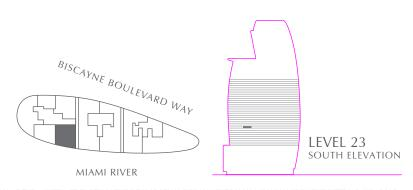
INTERIOR: 1,699 SQ. FT. 158 SQ. M. **EXTERIOR:** 222 SQ. FT. 20 SQ. M. TOTAL: 1,921 SQ. FT. 178 SQ. M.



RESIDENCES





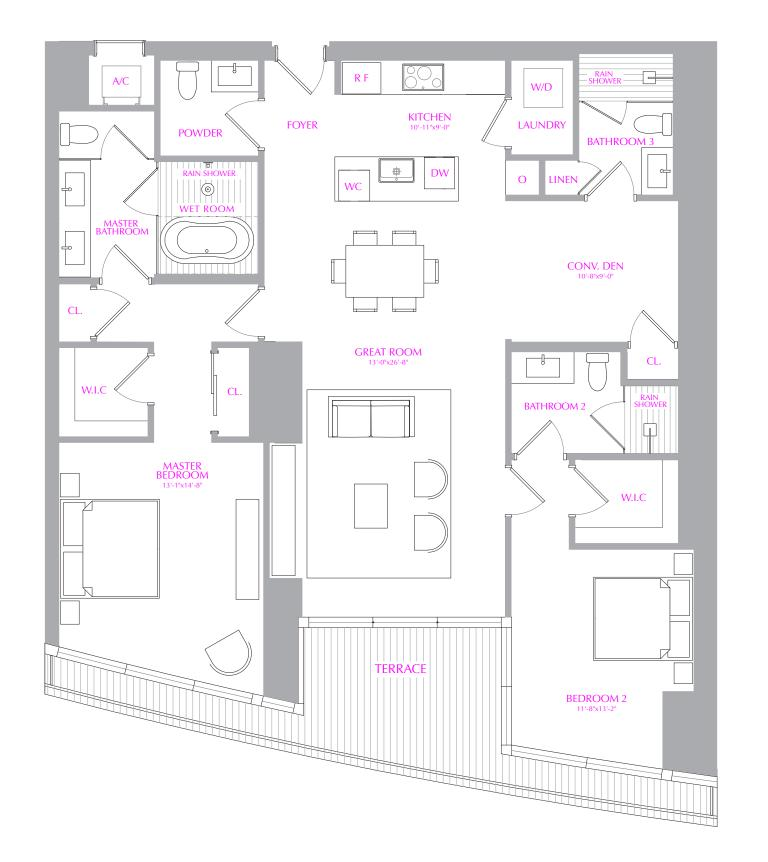


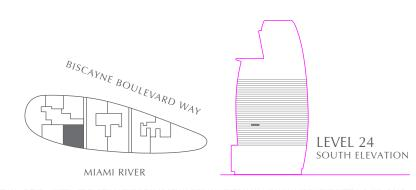
INTERIOR: 1,699 SQ. FT. 158 SQ. M. **EXTERIOR:** 222 SQ. FT. 20 SQ. M. TOTAL: 1,921 SQ. FT. 178 SQ. M.



RESIDENCES





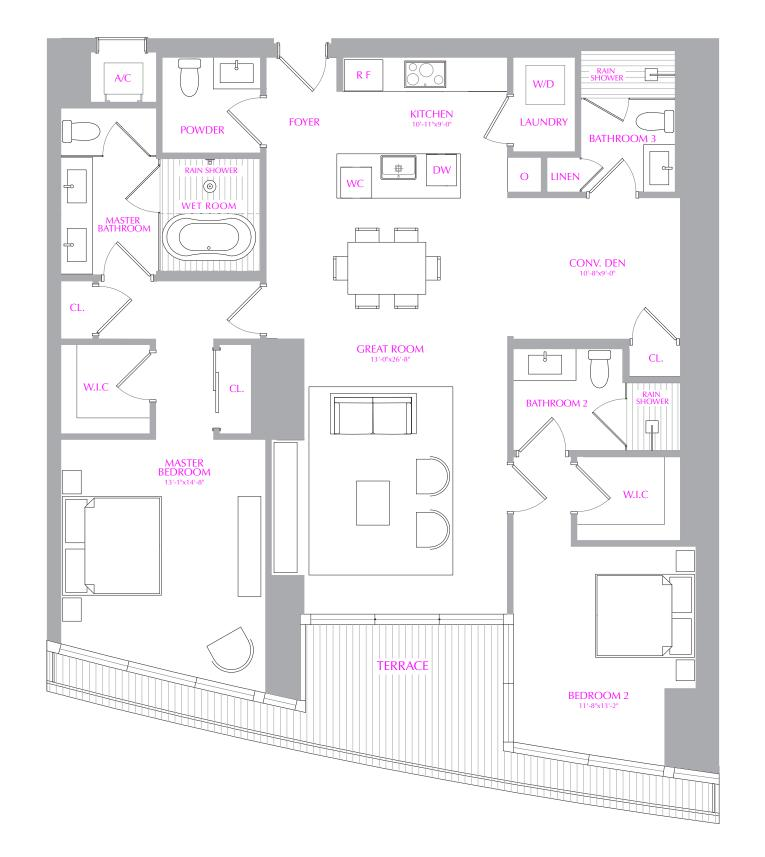


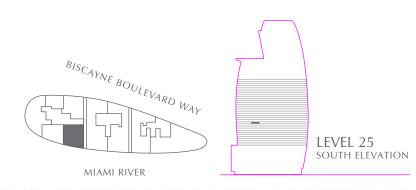
INTERIOR: 1,699 SQ. FT. 158 SQ. M. **EXTERIOR:** 222 SQ. FT. 20 SQ. M. TOTAL: 1,921 SQ. FT. 178 SQ. M.



RESIDENCES





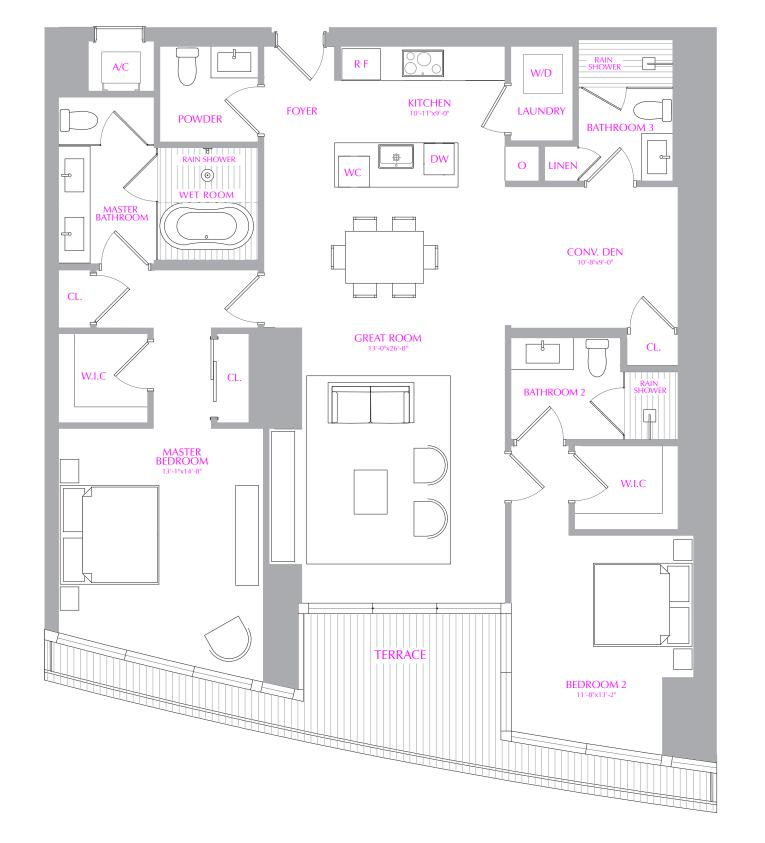


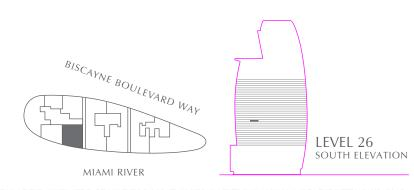
INTERIOR: 1,699 SQ. FT. 158 SQ. M. **EXTERIOR:** 222 SQ. FT. 20 SQ. M. TOTAL: 1,921 SQ. FT. 178 SQ. M.



RESIDENCES





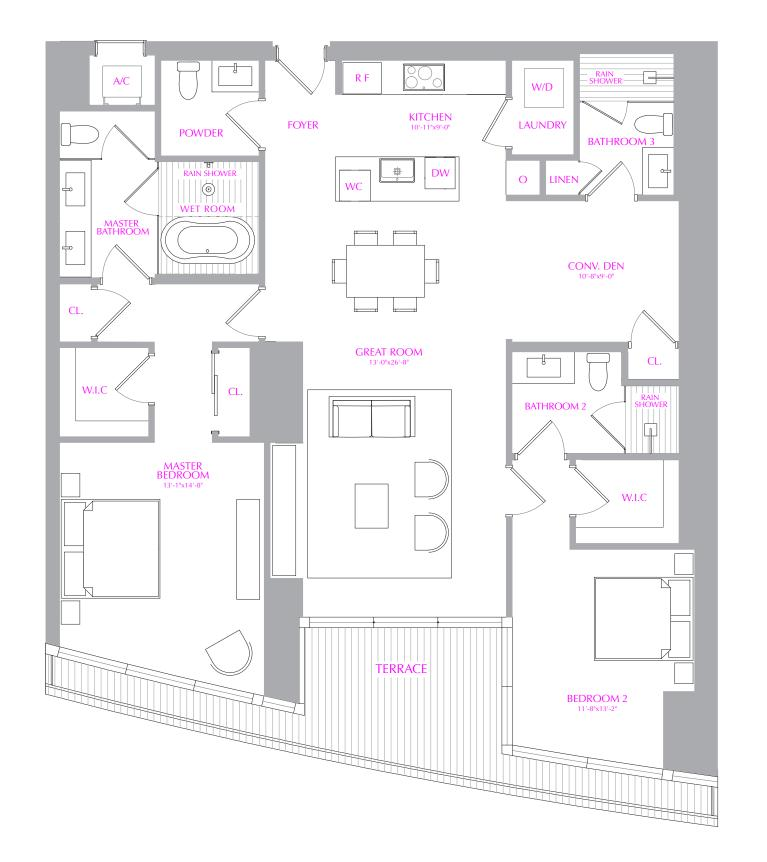


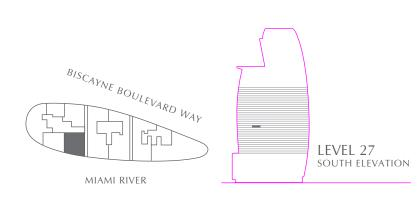
INTERIOR: 1,699 SQ. FT. 158 SQ. M. **EXTERIOR:** 222 SQ. FT. 20 SQ. M. TOTAL: 1,921 SQ. FT. 178 SQ. M.



RESIDENCES





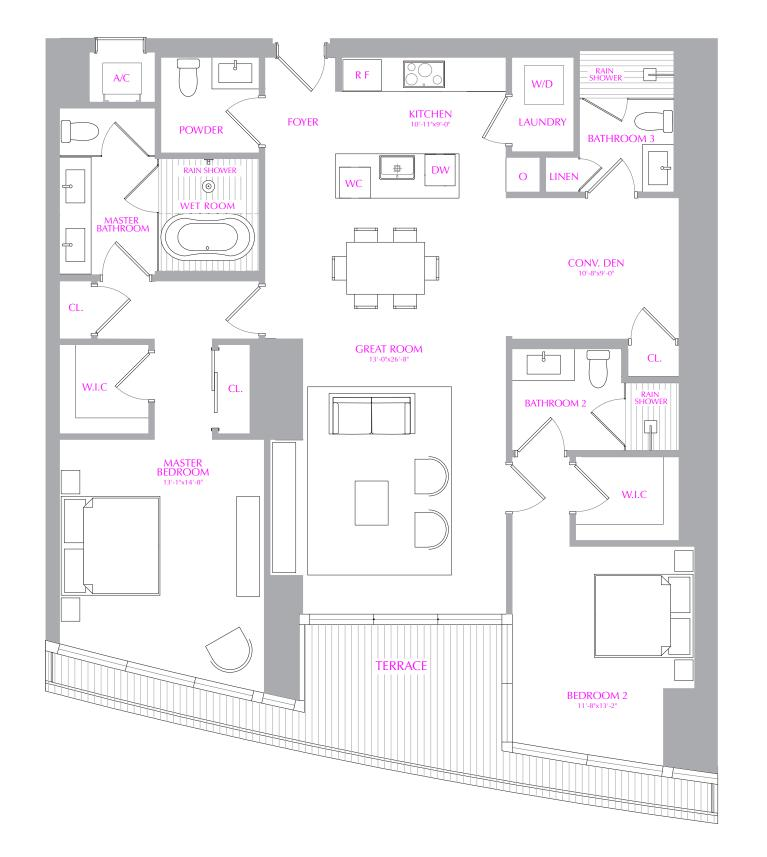


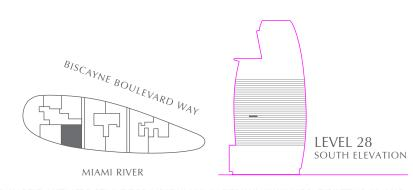
INTERIOR: 1,699 SQ. FT. 158 SQ. M. **EXTERIOR:** 222 SQ. FT. 20 SQ. M. TOTAL: 1,921 SQ. FT. 178 SQ. M.



RESIDENCES





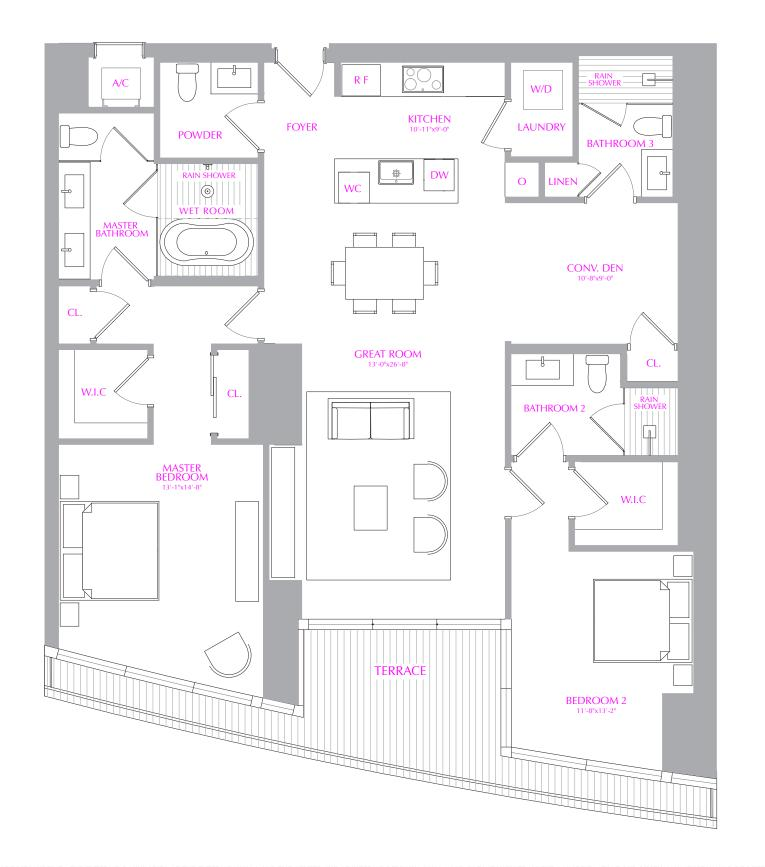


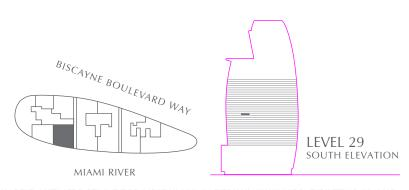
INTERIOR: 1,699 SQ. FT. 158 SQ. M. **EXTERIOR:** 222 SQ. FT. 20 SQ. M. TOTAL: 1,921 SQ. FT. 178 SQ. M.



RESIDENCES








2 BEDROOMS 3.5 BATHROOMS CONV. DEN

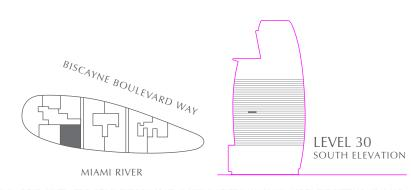
INTERIOR: 1,699 SQ. FT. 158 SQ. M. **EXTERIOR:** 222 SQ. FT. 20 SQ. M. TOTAL: 1,921 SQ. FT. 178 SQ. M.



RESIDENCES





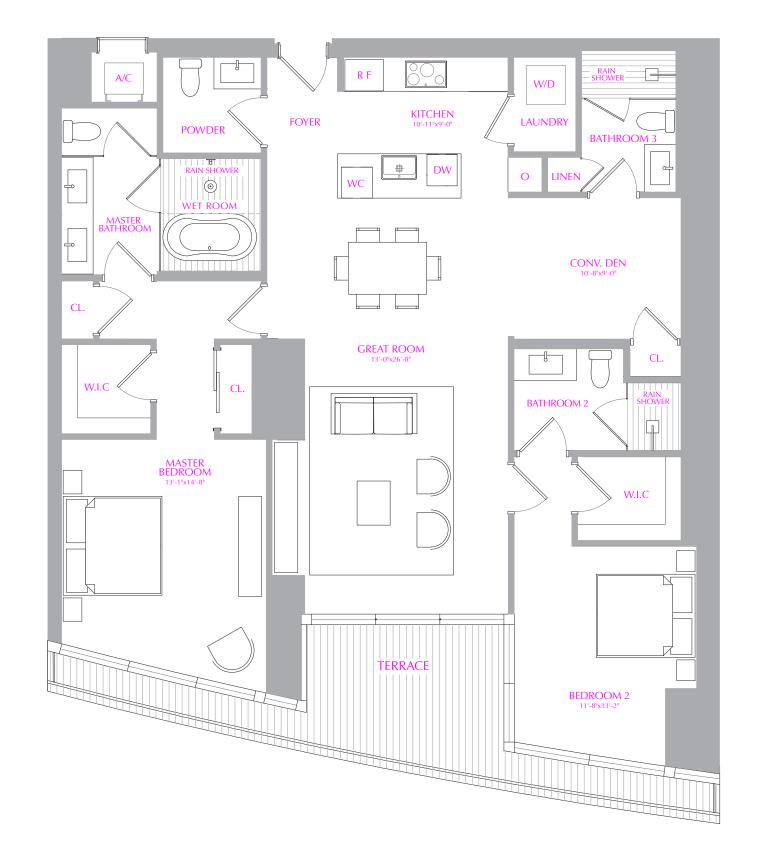


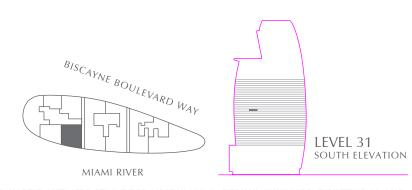
INTERIOR: 1,699 SQ. FT. 158 SQ. M. **EXTERIOR:** 222 SQ. FT. 20 SQ. M. TOTAL: 1,921 SQ. FT. 178 SQ. M.



RESIDENCES







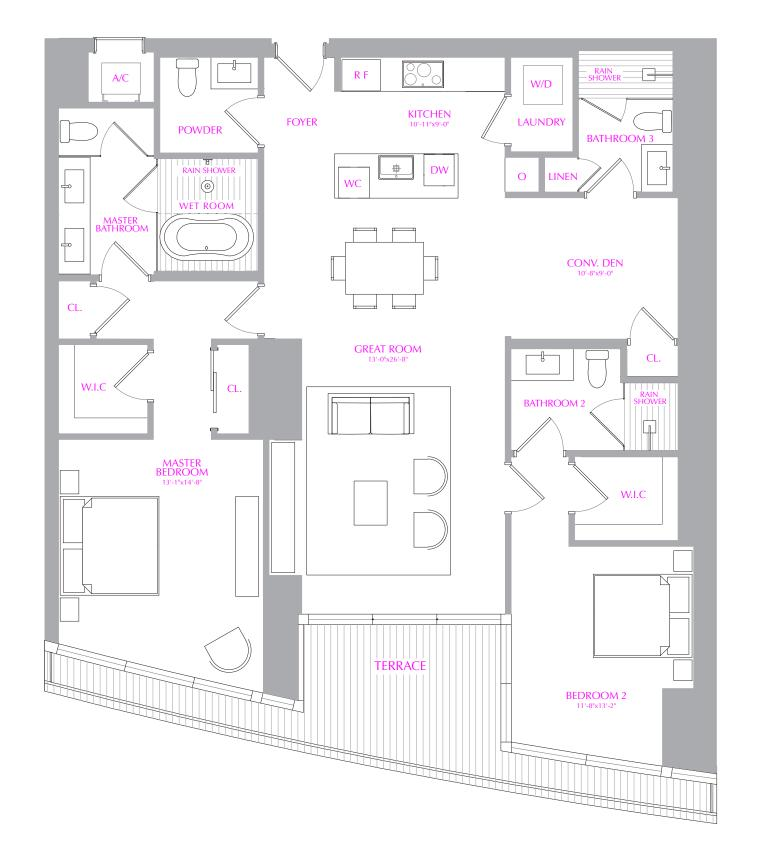
2 BEDROOMS 3.5 BATHROOMS CONV. DEN

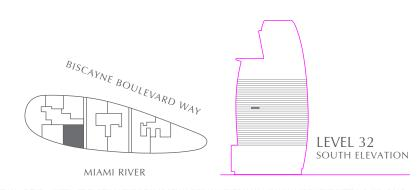
INTERIOR: 1,699 SQ. FT. 158 SQ. M. **EXTERIOR:** 222 SQ. FT. 20 SQ. M. TOTAL: 1,921 SQ. FT. 178 SQ. M.



RESIDENCES








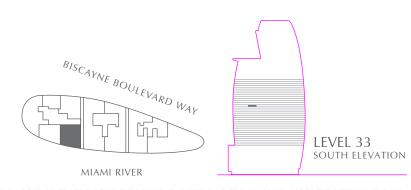
INTERIOR: 1,699 SQ. FT. 158 SQ. M. **EXTERIOR:** 222 SQ. FT. 20 SQ. M. TOTAL: 1,921 SQ. FT. 178 SQ. M.



RESIDENCES








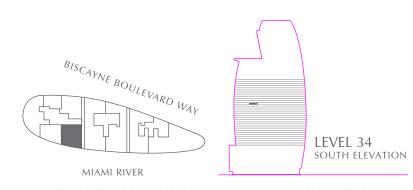
INTERIOR: 1,699 SQ. FT. 158 SQ. M. **EXTERIOR:** 222 SQ. FT. 20 SQ. M. TOTAL: 1,921 SQ. FT. 178 SQ. M.



RESIDENCES








2 BEDROOMS 3.5 BATHROOMS CONV. DEN

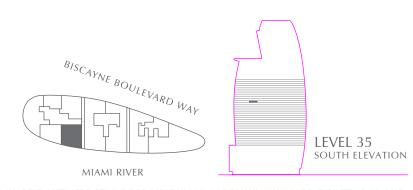
INTERIOR: 1,699 SQ. FT. 158 SQ. M. **EXTERIOR:** 222 SQ. FT. 20 SQ. M. TOTAL: 1,921 SQ. FT. 178 SQ. M.



RESIDENCES








2 BEDROOMS 3.5 BATHROOMS CONV. DEN

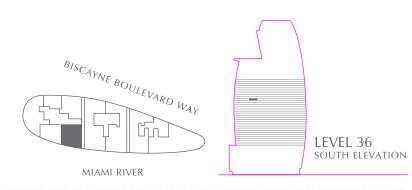
INTERIOR: 1,699 SQ. FT. 158 SQ. M. **EXTERIOR:** 222 SQ. FT. 20 SQ. M. TOTAL: 1,921 SQ. FT. 178 SQ. M.



RESIDENCES








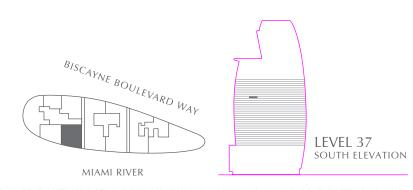
INTERIOR: 1,699 SQ. FT. 158 SQ. M. **EXTERIOR:** 222 SQ. FT. 20 SQ. M. TOTAL: 1,921 SQ. FT. 178 SQ. M.



RESIDENCES








2 BEDROOMS 3.5 BATHROOMS CONV. DEN

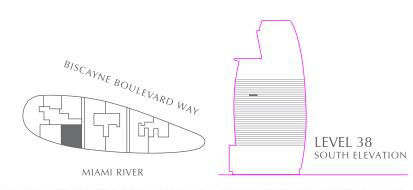
INTERIOR: 1,699 SQ. FT. 158 SQ. M. **EXTERIOR:** 222 SQ. FT. 20 SQ. M. TOTAL: 1,921 SQ. FT. 178 SQ. M.



RESIDENCES








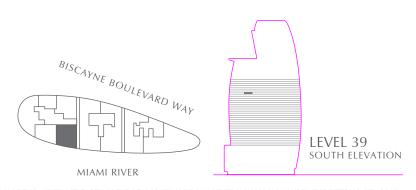
INTERIOR: 1,699 SQ. FT. 158 SQ. M. **EXTERIOR:** 222 SQ. FT. 20 SQ. M. TOTAL: 1,921 SQ. FT. 178 SQ. M.



RESIDENCES








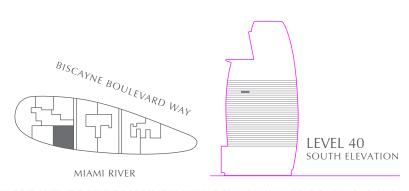
INTERIOR: 1,699 SQ. FT. 158 SQ. M. **EXTERIOR:** 222 SQ. FT. 20 SQ. M. TOTAL: 1,921 SQ. FT. 178 SQ. M.



RESIDENCES








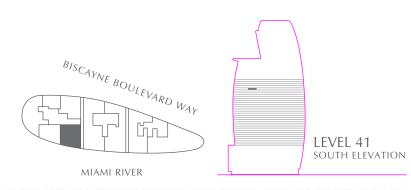
INTERIOR: 1,699 SQ. FT. 158 SQ. M. **EXTERIOR:** 222 SQ. FT. 20 SQ. M. TOTAL: 1,921 SQ. FT. 178 SQ. M.



RESIDENCES







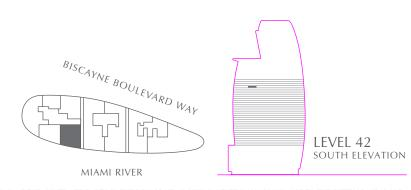
INTERIOR: 1,699 SQ. FT. 158 SQ. M. **EXTERIOR:** 222 SQ. FT. 20 SQ. M. TOTAL: 1,921 SQ. FT. 178 SQ. M.



RESIDENCES





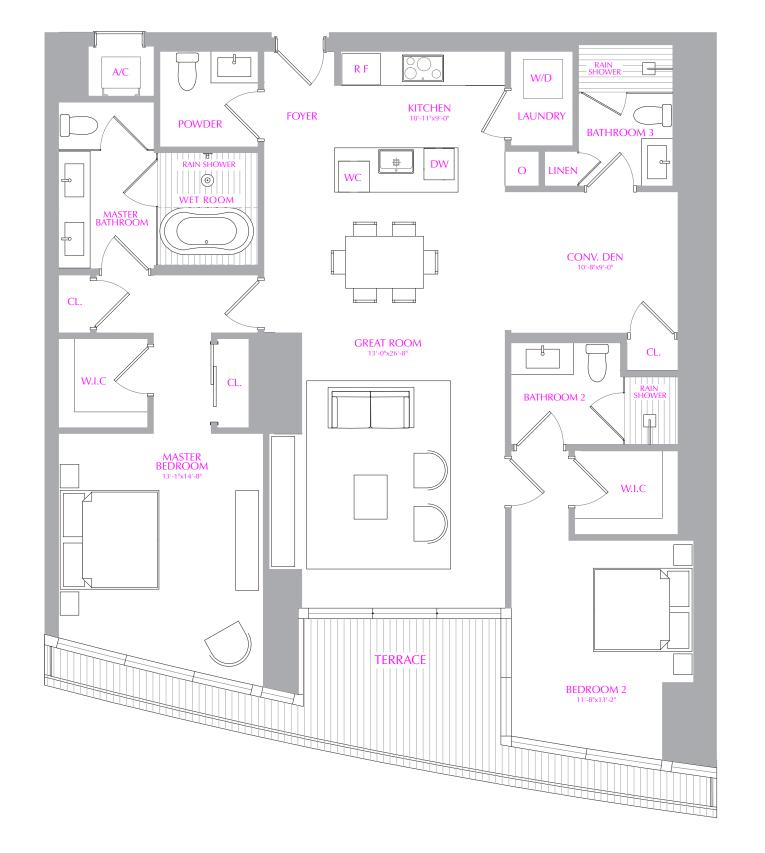


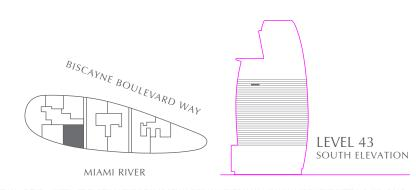
INTERIOR: 1,699 SQ. FT. 158 SQ. M. **EXTERIOR:** 222 SQ. FT. 20 SQ. M. TOTAL: 1,921 SQ. FT. 178 SQ. M.



RESIDENCES







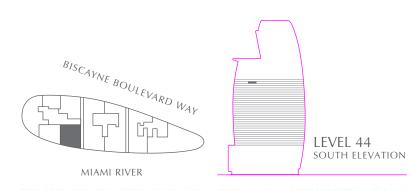
INTERIOR: 1,699 SQ. FT. 158 SQ. M. **EXTERIOR:** 222 SQ. FT. 20 SQ. M. TOTAL: 1,921 SQ. FT. 178 SQ. M.



RESIDENCES





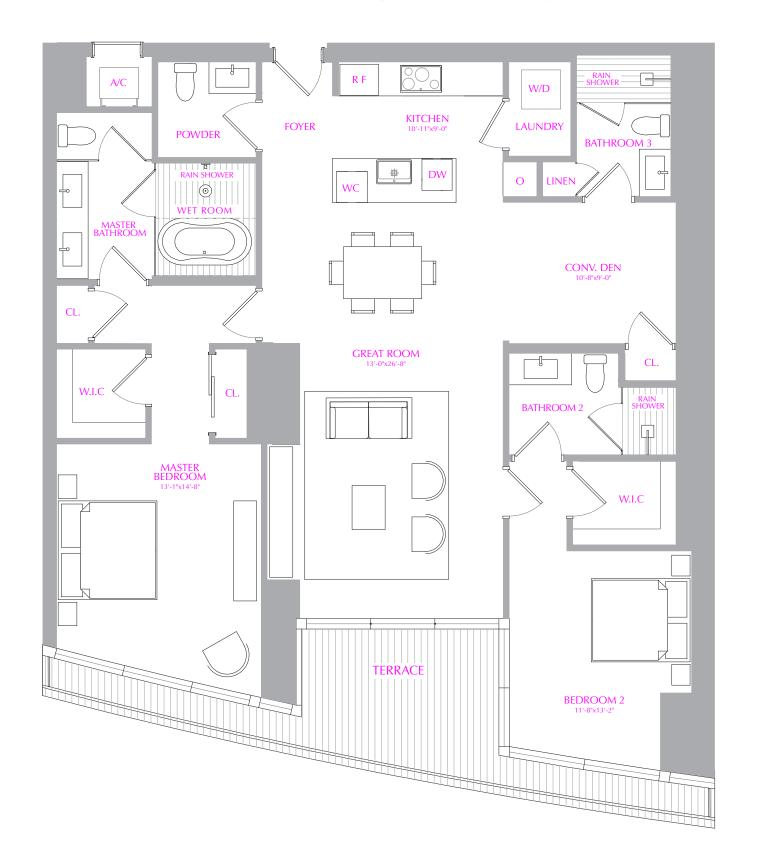


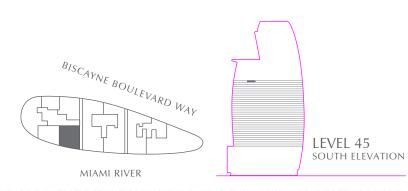
INTERIOR: 1,699 SQ. FT. 158 SQ. M. **EXTERIOR:** 222 SQ. FT. 20 SQ. M. TOTAL: 1,921 SQ. FT. 178 SQ. M.



RESIDENCES







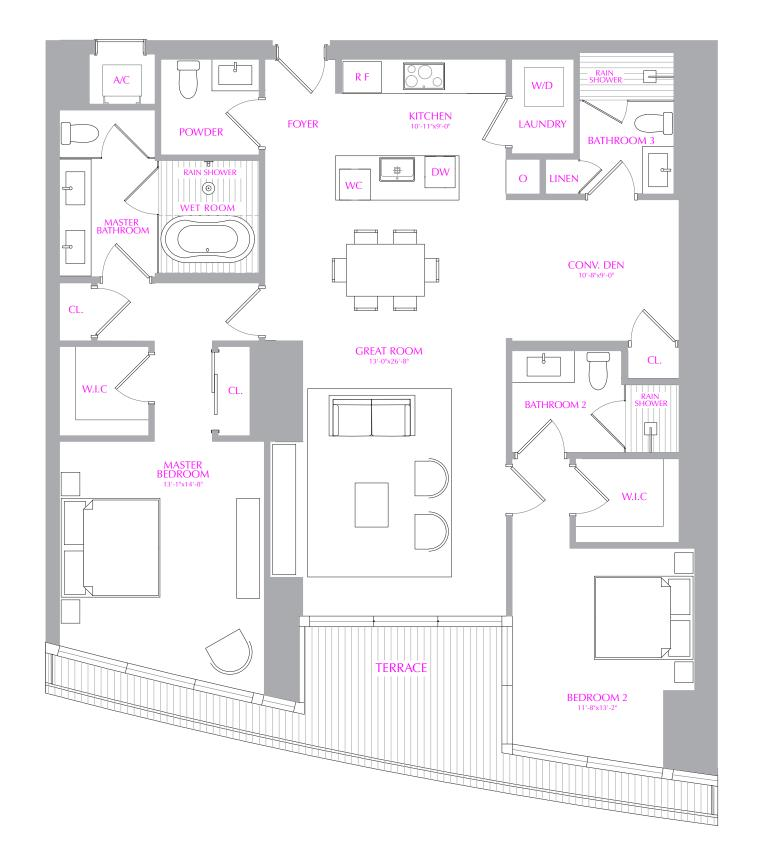
2 BEDROOMS 3.5 BATHROOMS CONV. DEN

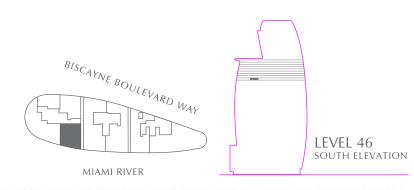
INTERIOR: 1,699 SQ. FT. 158 SQ. M. **EXTERIOR:** 222 SQ. FT. 20 SQ. M. TOTAL: 1,921 SQ. FT. 178 SQ. M.



RESIDENCES








2 BEDROOMS 3.5 BATHROOMS CONV. DEN

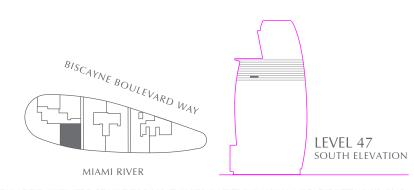
INTERIOR: 1,699 SQ. FT. 158 SQ. M. **EXTERIOR:** 222 SQ. FT. 20 SQ. M. TOTAL: 1,921 SQ. FT. 178 SQ. M.



RESIDENCES







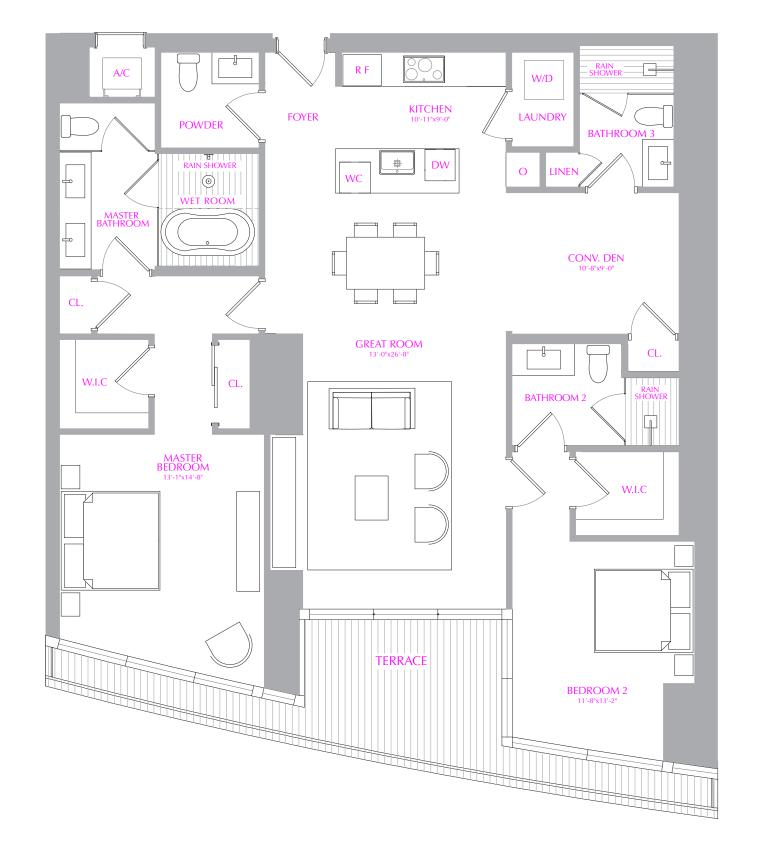
2 BEDROOMS 3.5 BATHROOMS CONV. DEN

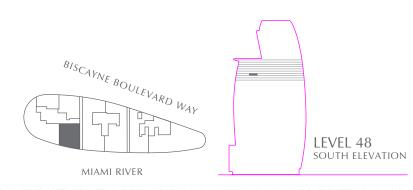
INTERIOR: 1,699 SQ. FT. 158 SQ. M. **EXTERIOR:** 222 SQ. FT. 20 SQ. M. TOTAL: 1,921 SQ. FT. 178 SQ. M.



RESIDENCES







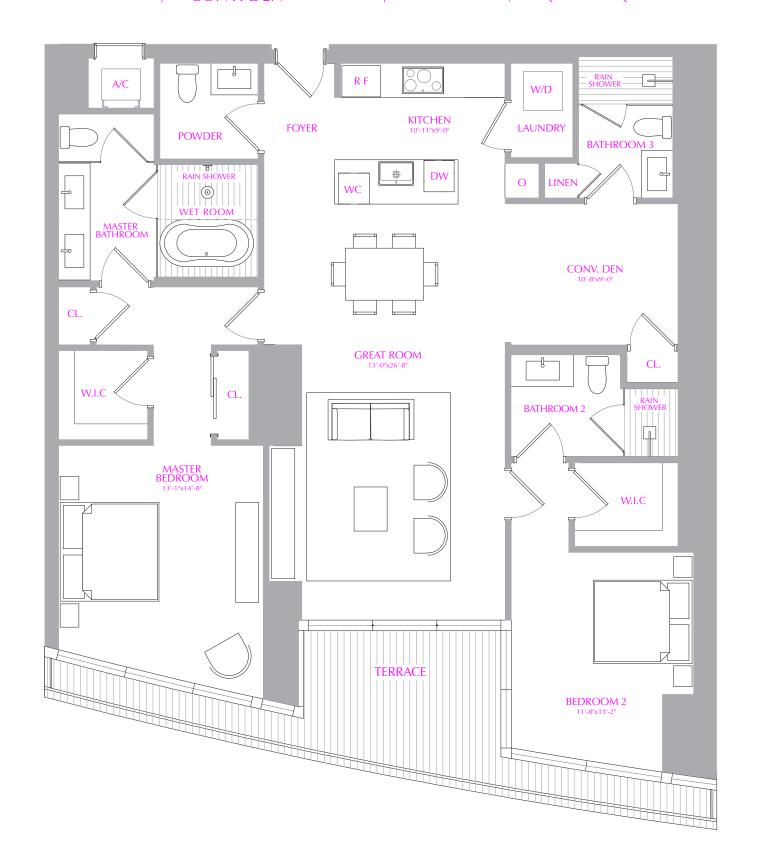
2 BEDROOMS 3.5 BATHROOMS CONV. DEN

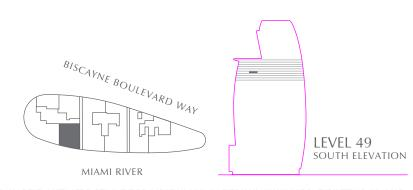
INTERIOR: 1,699 SQ. FT. 158 SQ. M. **EXTERIOR:** 222 SQ. FT. 20 SQ. M. TOTAL: 1,921 SQ. FT. 178 SQ. M.



RESIDENCES







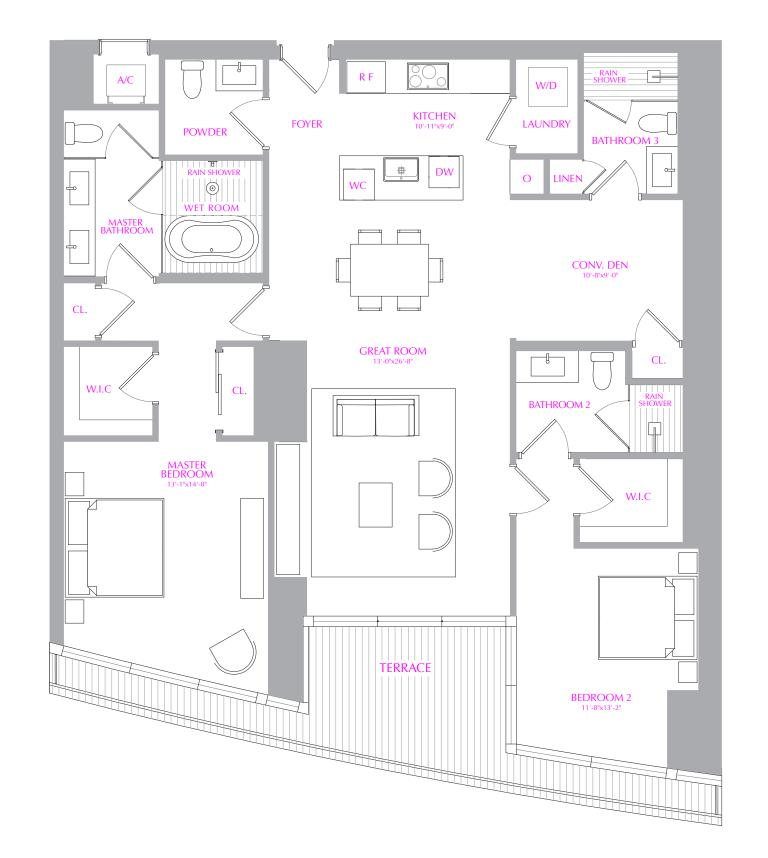
2 BEDROOMS 3.5 BATHROOMS CONV. DEN

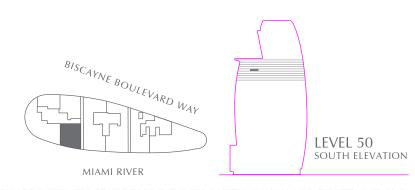
INTERIOR: 1,699 SQ. FT. 158 SQ. M. **EXTERIOR:** 222 SQ. FT. 20 SQ. M. TOTAL: 1,921 SQ. FT. 178 SQ. M.



RESIDENCES







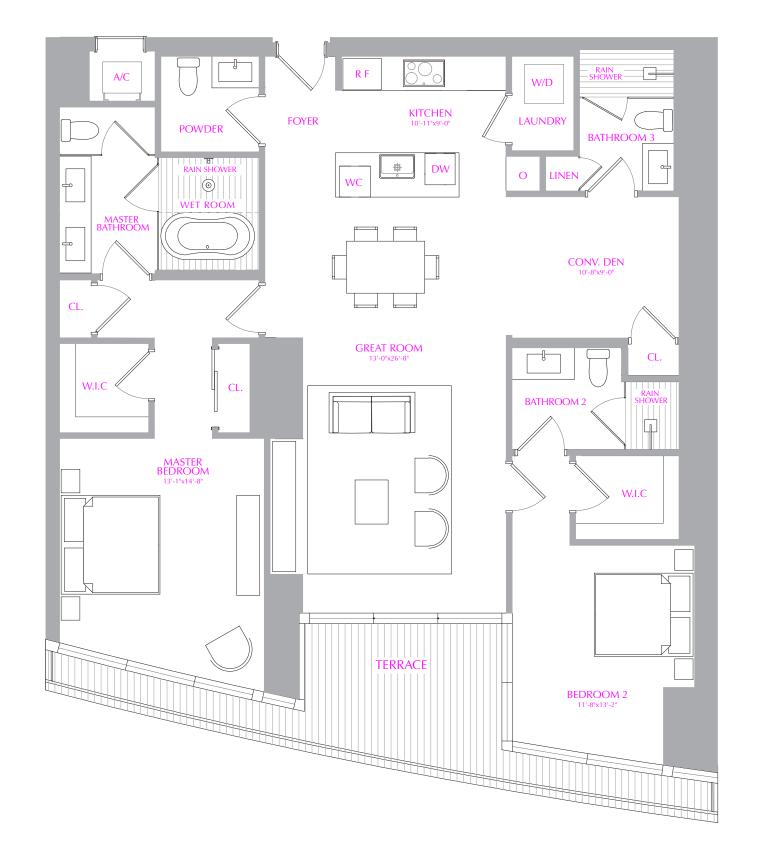
2 BEDROOMS 3.5 BATHROOMS CONV. DEN

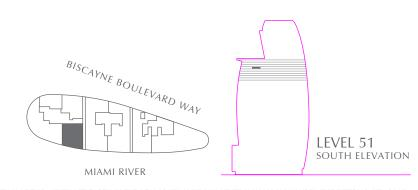
INTERIOR: 1,699 SQ. FT. 158 SQ. M. **EXTERIOR:** 222 SQ. FT. 20 SQ. M. TOTAL: 1,921 SQ. FT. 178 SQ. M.



RESIDENCES







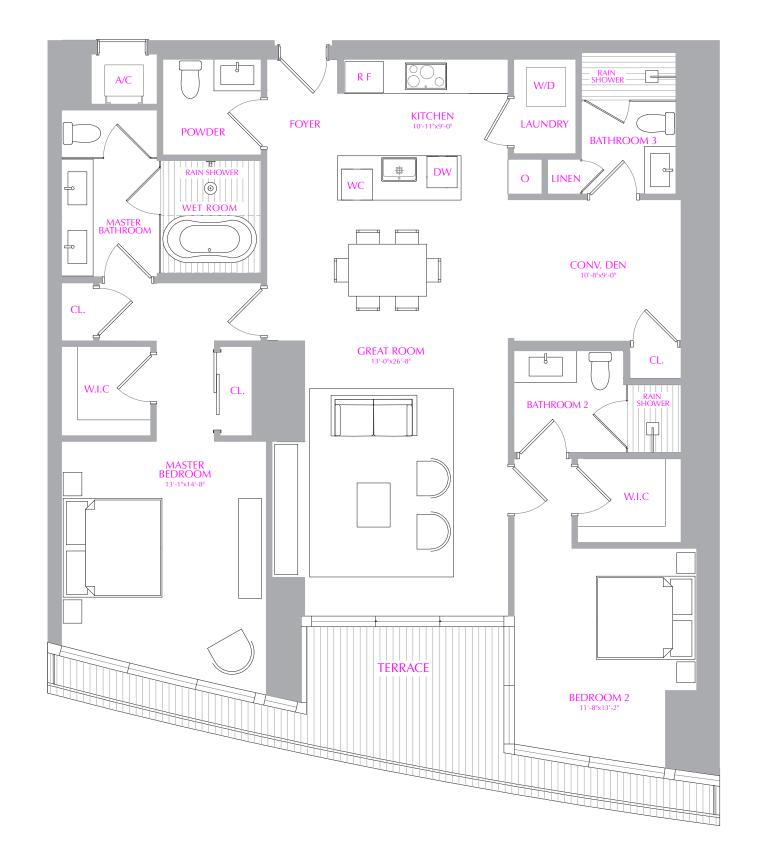
2 BEDROOMS 3.5 BATHROOMS CONV. DEN

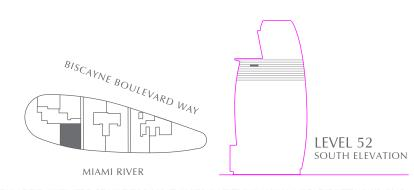
INTERIOR: 1,699 SQ. FT. 158 SQ. M. **EXTERIOR:** 222 SQ. FT. 20 SQ. M. TOTAL: 1,921 SQ. FT. 178 SQ. M.



RESIDENCES







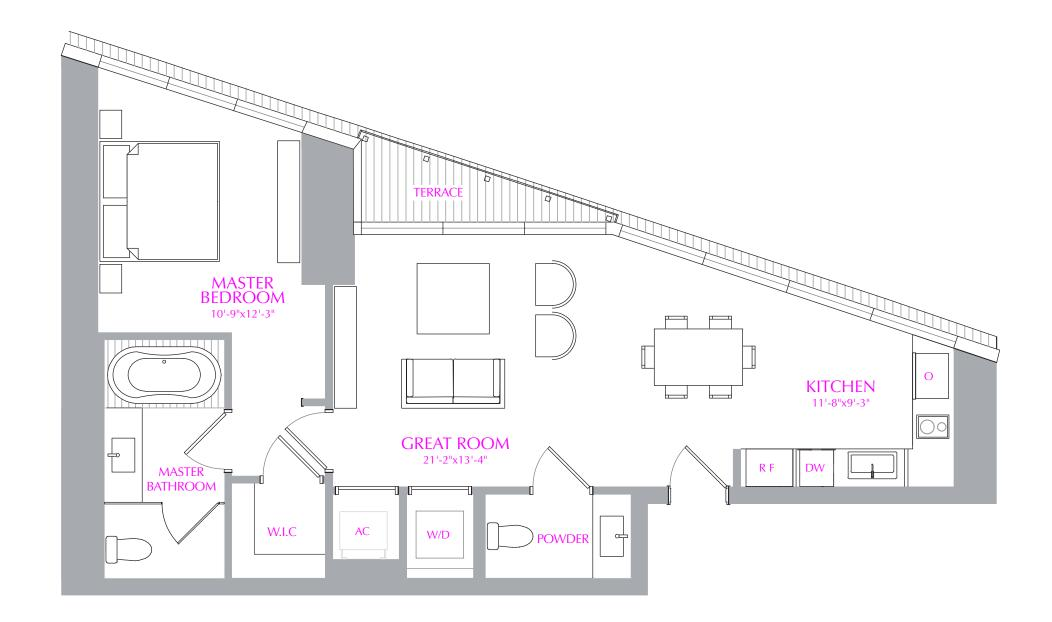
1 BEDROOM 1.5 BATHROOM

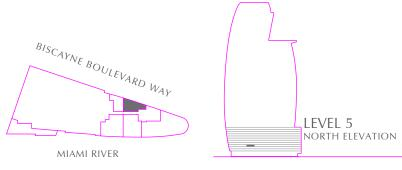
INTERIOR: 853 SQ. FT. 79 SQ. M. **EXTERIOR:** 36 SQ. FT. 4 SQ. M. TOTAL: 889 SQ. FT. 83 SQ. M.



RESIDENCES









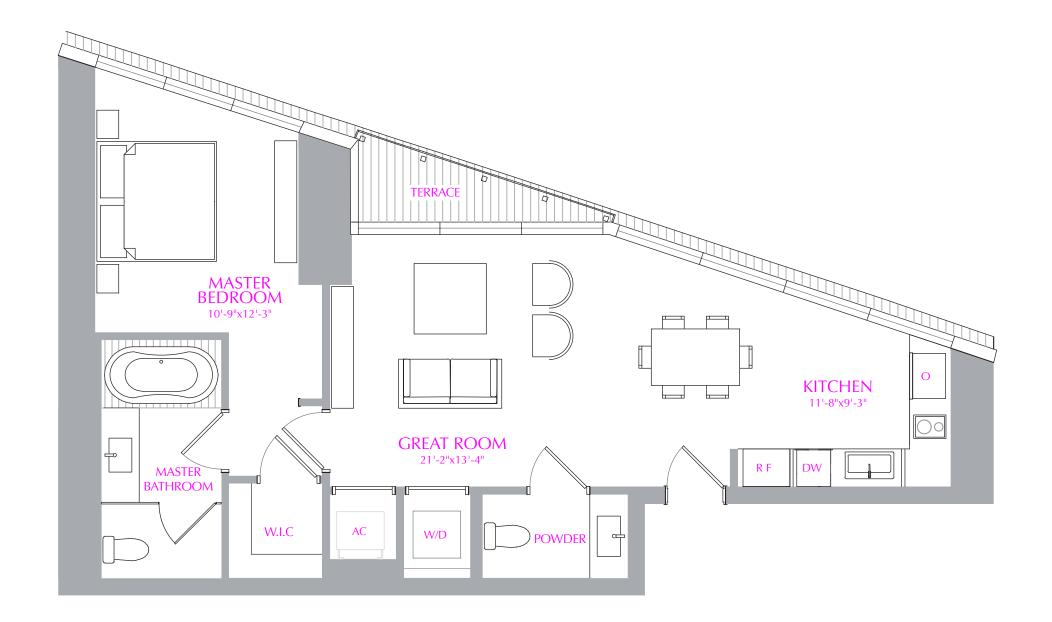
1 BEDROOM 1.5 BATHROOM

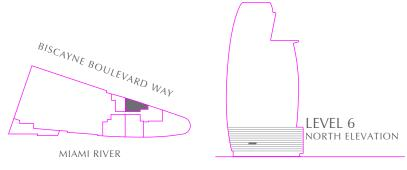
INTERIOR: 853 SQ. FT. 79 SQ. M. **EXTERIOR:** 36 SQ. FT. 4 SQ. M. TOTAL: 889 SQ. FT. 83 SQ. M.



RESIDENCES








1 BEDROOM 1.5 BATHROOM

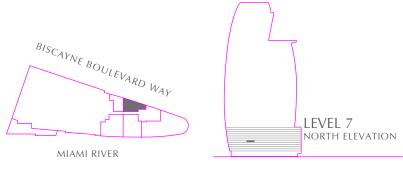
INTERIOR: 853 SQ. FT. 79 SQ. M. **EXTERIOR:** 36 SQ. FT. 4 SQ. M. TOTAL: 889 SQ. FT. 83 SQ. M.



RESIDENCES









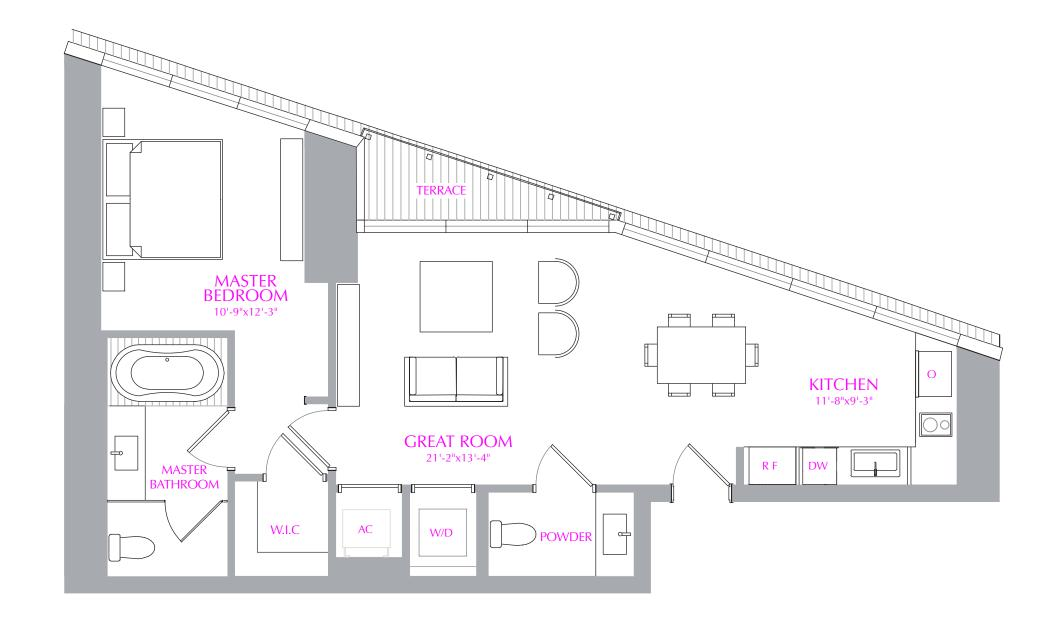
1 BEDROOM 1.5 BATHROOM

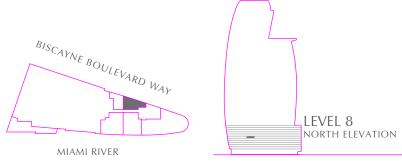
INTERIOR: 853 SQ. FT. 79 SQ. M. **EXTERIOR:** 36 SQ. FT. 4 SQ. M. TOTAL: 889 SQ. FT. 83 SQ. M.



RESIDENCES







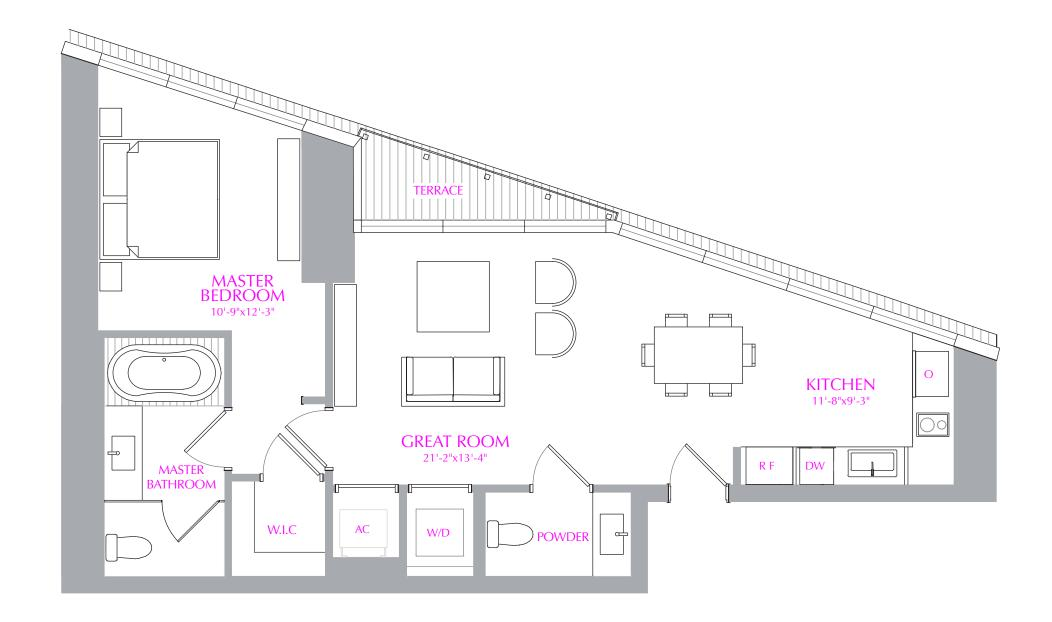
1 BEDROOM 1.5 BATHROOM

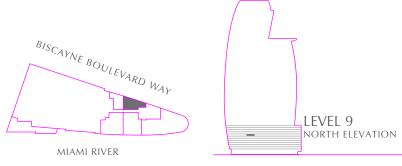
INTERIOR: 853 SQ. FT. 79 SQ. M. **EXTERIOR:** 36 SQ. FT. 4 SQ. M. TOTAL: 889 SQ. FT. 83 SQ. M.



RESIDENCES









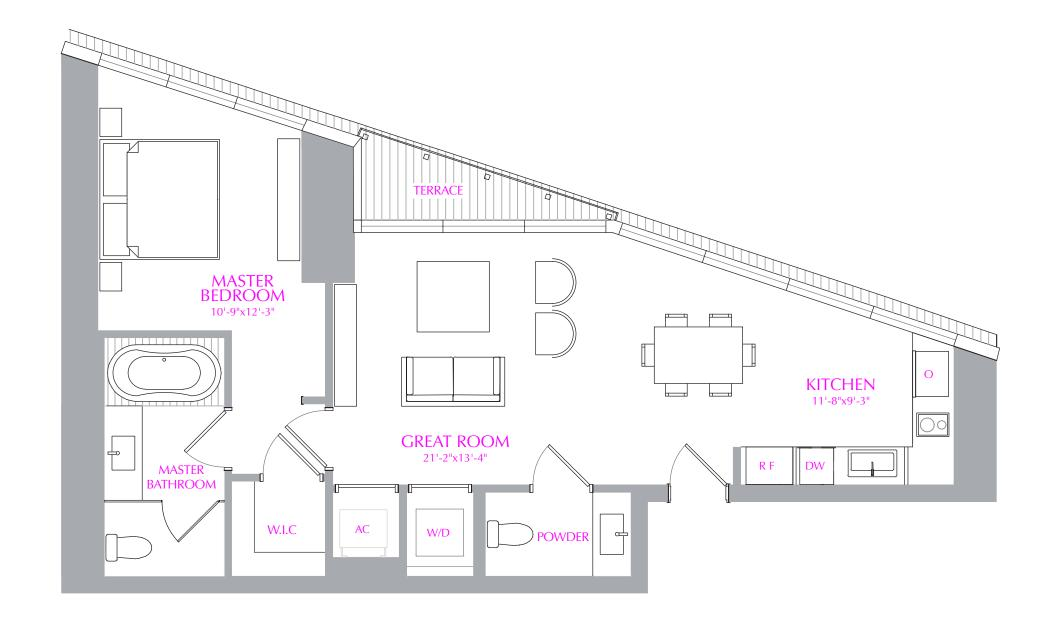
1 BEDROOM 1.5 BATHROOM

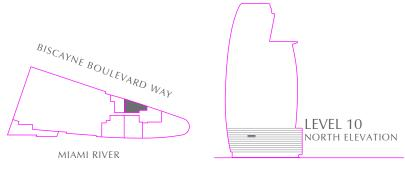
INTERIOR: 853 SQ. FT. 79 SQ. M. **EXTERIOR:** 36 SQ. FT. 4 SQ. M. TOTAL: 889 SQ. FT. 83 SQ. M.



RESIDENCES










1 BEDROOM 1.5 BATHROOM

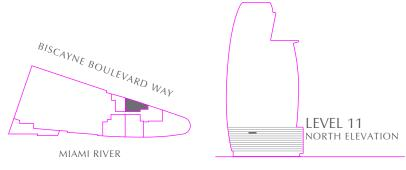
INTERIOR: 853 SQ. FT. 79 SQ. M. **EXTERIOR:** 36 SQ. FT. 4 SQ. M. TOTAL: 889 SQ. FT. 83 SQ. M.



RESIDENCES










1 BEDROOM 1.5 BATHROOM

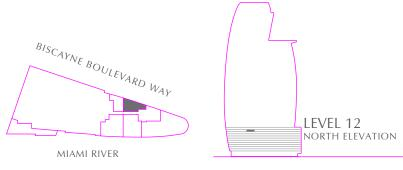
INTERIOR: 853 SQ. FT. 79 SQ. M. **EXTERIOR:** 36 SQ. FT. 4 SQ. M. TOTAL: 889 SQ. FT. 83 SQ. M.



RESIDENCES










1 BEDROOM 1.5 BATHROOM

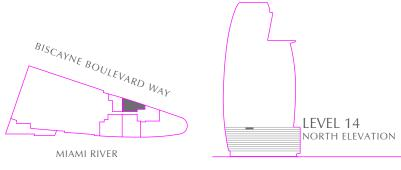
INTERIOR: 853 SQ. FT. 79 SQ. M. **EXTERIOR:** 36 SQ. FT. 4 SQ. M. TOTAL: 889 SQ. FT. 83 SQ. M.



RESIDENCES









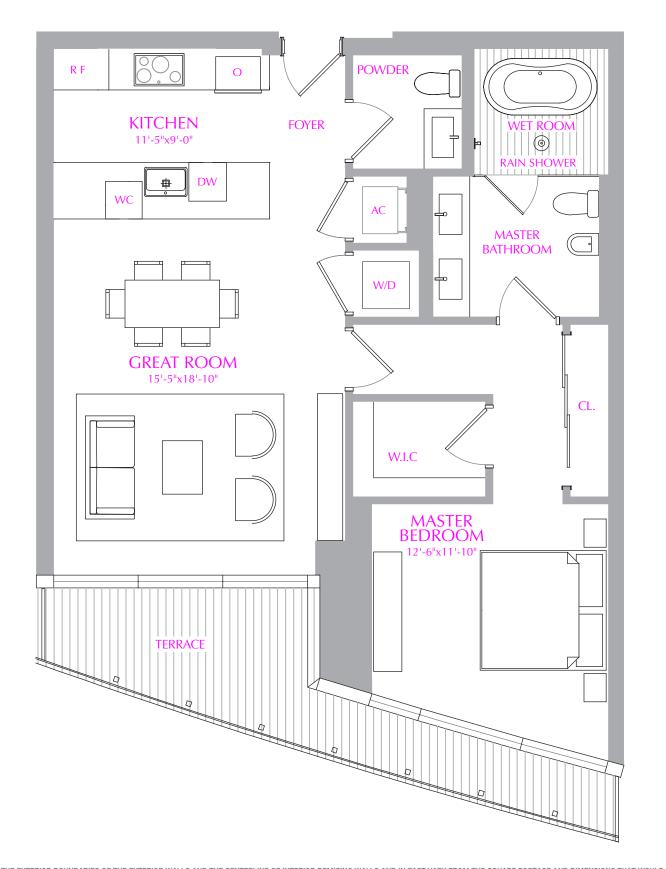
1 BEDROOM 1.5 BATHROOMS

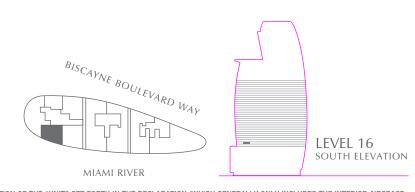
INTERIOR: 1,001 SQ. FT. 93 SQ. M. **EXTERIOR:** 141 SQ. FT. 13 SQ. M. TOTAL: 1,142 SQ. FT. 106 SQ. M.



RESIDENCES







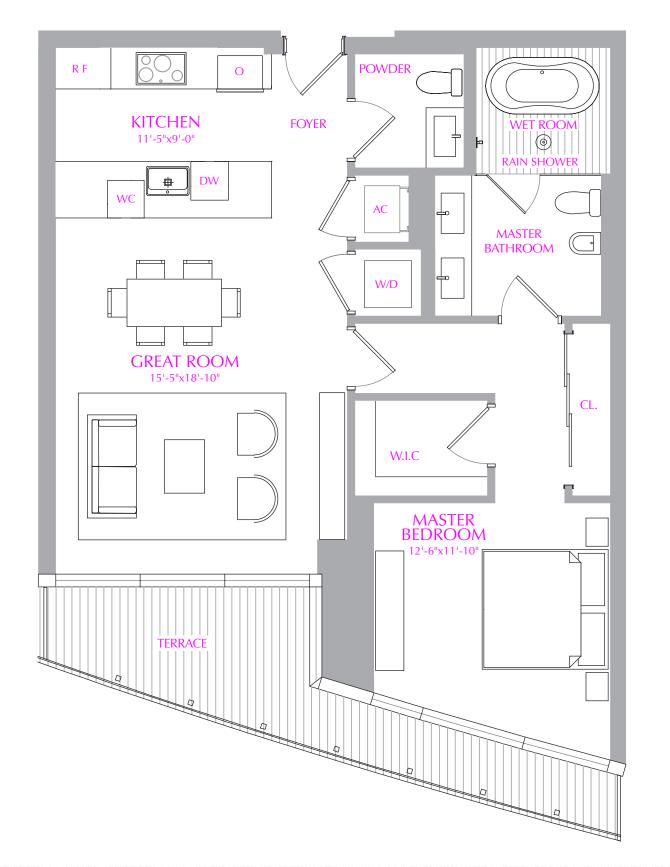
1 BEDROOM 1.5 BATHROOMS

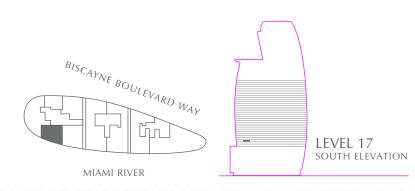
INTERIOR: 1,001 SQ. FT. 93 SQ. M. **EXTERIOR:** 141 SQ. FT. 13 SQ. M. TOTAL: 1,142 SQ. FT. 106 SQ. M.



RESIDENCES







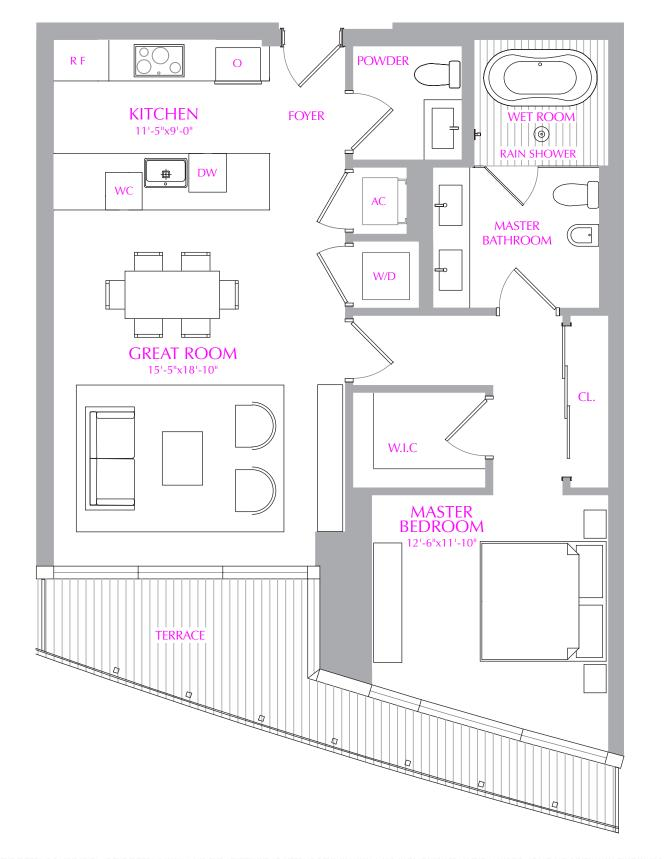
1 BEDROOM 1.5 BATHROOMS

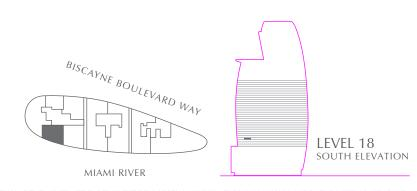
INTERIOR: 1,001 SQ. FT. 93 SQ. M. **EXTERIOR:** 141 SQ. FT. 13 SQ. M. TOTAL: 1,142 SQ. FT. 106 SQ. M.



RESIDENCES








1 BEDROOM 1.5 BATHROOMS

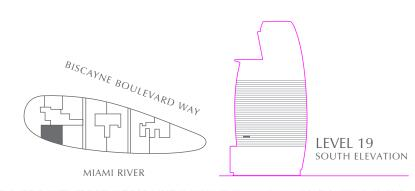
INTERIOR: 1,001 SQ. FT. 93 SQ. M. **EXTERIOR:** 141 SQ. FT. 13 SQ. M. TOTAL: 1,142 SQ. FT. 106 SQ. M.



RESIDENCES







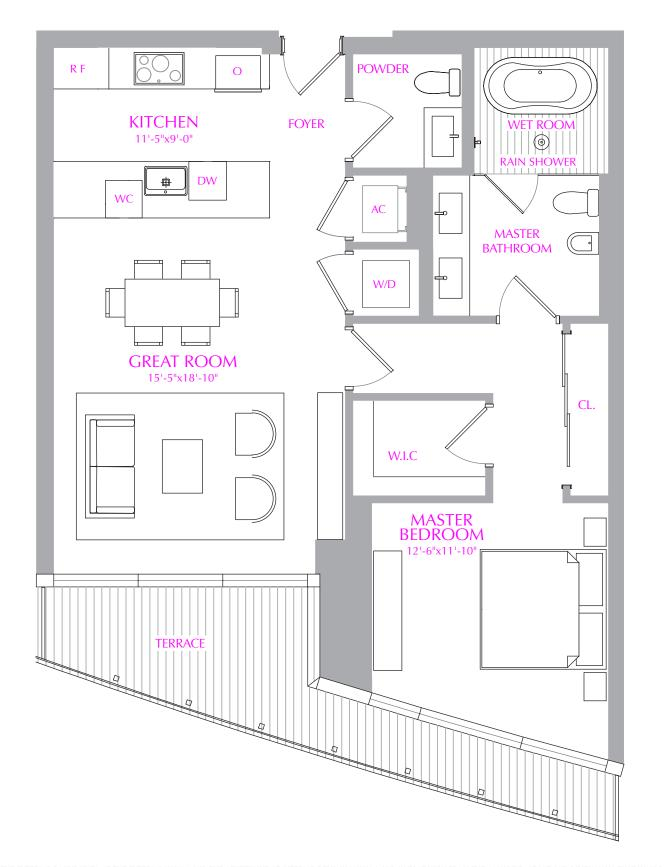
1 BEDROOM 1.5 BATHROOMS

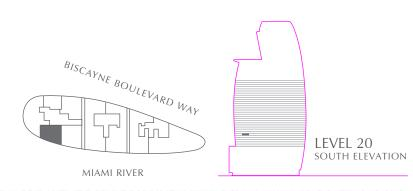
INTERIOR: 1,001 SQ. FT. 93 SQ. M. **EXTERIOR:** 141 SQ. FT. 13 SQ. M. TOTAL: 1,142 SQ. FT. 106 SQ. M.



RESIDENCES








1 BEDROOM 1.5 BATHROOMS

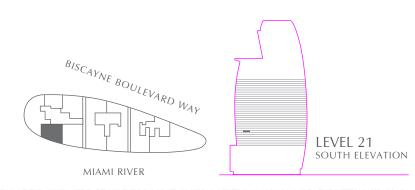
INTERIOR: 1,001 SQ. FT. 93 SQ. M. **EXTERIOR:** 141 SQ. FT. 13 SQ. M. TOTAL: 1,142 SQ. FT. 106 SQ. M.



RESIDENCES








1 BEDROOM 1.5 BATHROOMS

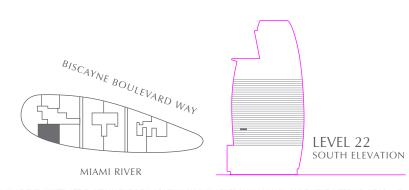
INTERIOR: 1,001 SQ. FT. 93 SQ. M. **EXTERIOR:** 141 SQ. FT. 13 SQ. M. TOTAL: 1,142 SQ. FT. 106 SQ. M.



RESIDENCES







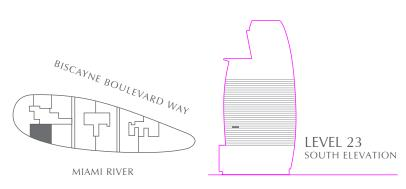
2 BEDROOMS 2.5 BATHROOMS **INTERIOR:** 1,317 SQ. FT. 122 SQ. M. **EXTERIOR:** 247 SQ. FT. 23 SQ. M. TOTAL: 1,564 SQ. FT. 145 SQ. M.



RESIDENCES





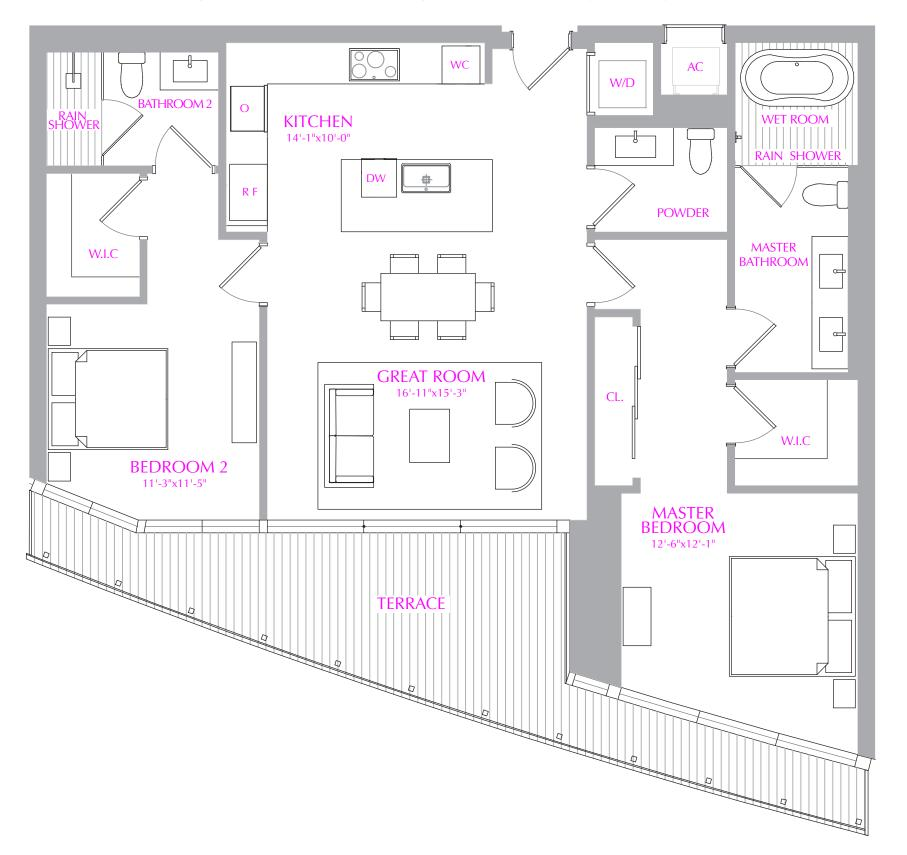


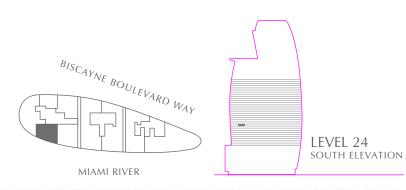
2 BEDROOMS 2.5 BATHROOMS **INTERIOR:** 1,317 SQ. FT. 122 SQ. M. **EXTERIOR:** 247 SQ. FT. 23 SQ. M. TOTAL: 1,564 SQ. FT. 145 SQ. M.



RESIDENCES





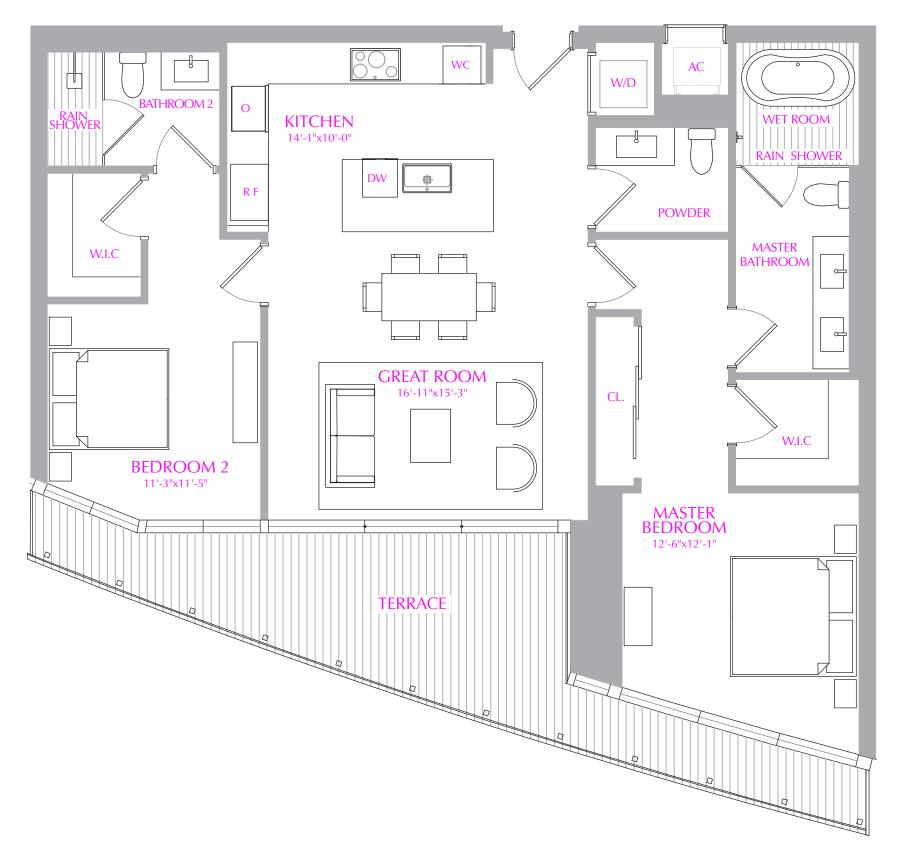


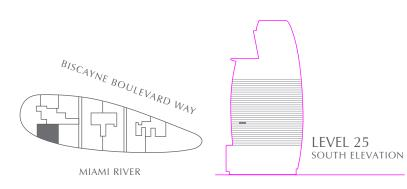
2 BEDROOMS 2.5 BATHROOMS **INTERIOR:** 1,317 SQ. FT. 122 SQ. M. **EXTERIOR:** 247 SQ. FT. 23 SQ. M. TOTAL: 1,564 SQ. FT. 145 SQ. M.



RESIDENCES







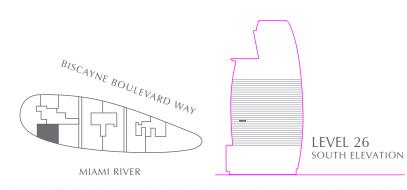
2 BEDROOMS 2.5 BATHROOMS **INTERIOR:** 1,317 SQ. FT. 122 SQ. M. **EXTERIOR:** 247 SQ. FT. 23 SQ. M. TOTAL: 1,564 SQ. FT. 145 SQ. M.



RESIDENCES





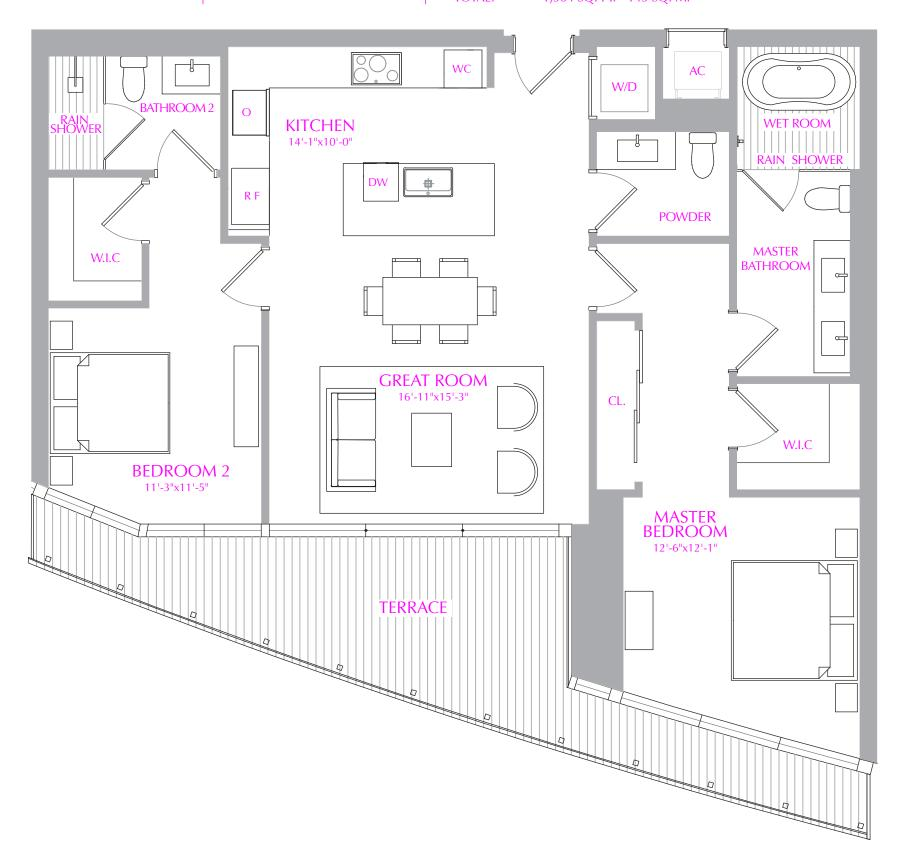


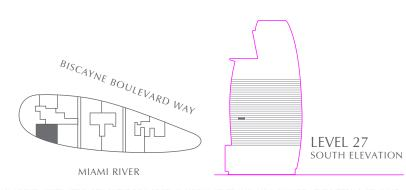
2 BEDROOMS 2.5 BATHROOMS **INTERIOR:** 1,317 SQ. FT. 122 SQ. M. **EXTERIOR:** 247 SQ. FT. 23 SQ. M. TOTAL: 1,564 SQ. FT. 145 SQ. M.



RESIDENCES





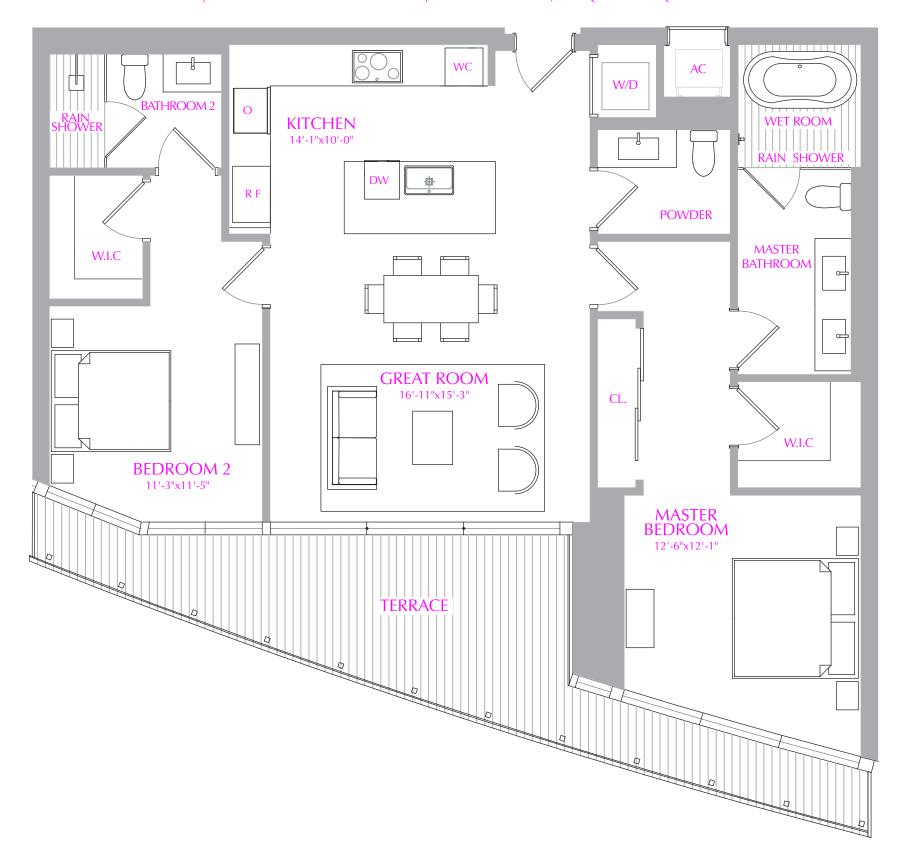


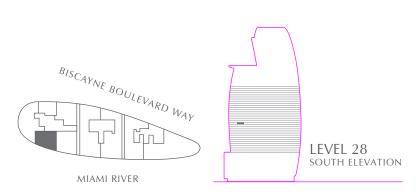
2 BEDROOMS 2.5 BATHROOMS **INTERIOR:** 1,317 SQ. FT. 122 SQ. M. **EXTERIOR:** 247 SQ. FT. 23 SQ. M. TOTAL: 1,564 SQ. FT. 145 SQ. M.



RESIDENCES








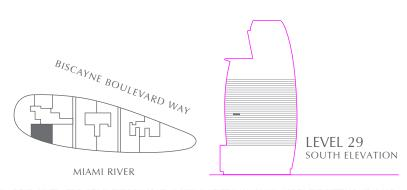
2 BEDROOMS 2.5 BATHROOMS **INTERIOR:** 1,317 SQ. FT. 122 SQ. M. **EXTERIOR:** 247 SQ. FT. 23 SQ. M. TOTAL: 1,564 SQ. FT. 145 SQ. M.



RESIDENCES





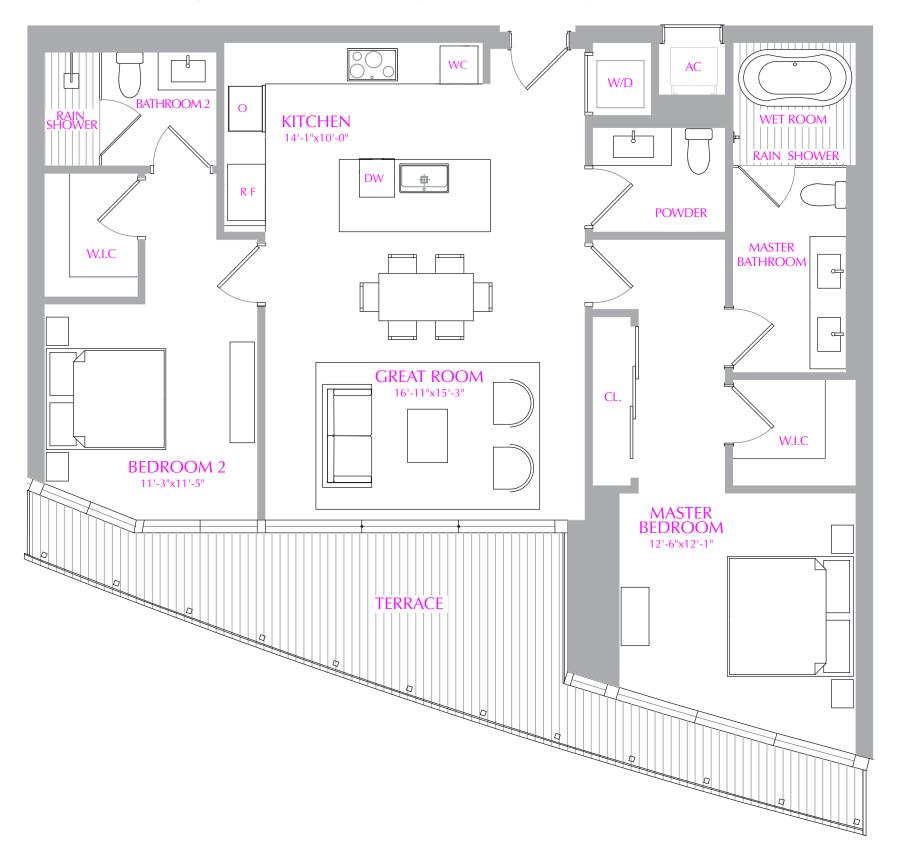


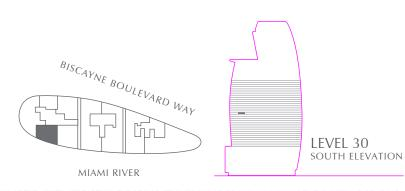
2 BEDROOMS 2.5 BATHROOMS **INTERIOR:** 1,317 SQ. FT. 122 SQ. M. **EXTERIOR:** 247 SQ. FT. 23 SQ. M. TOTAL: 1,564 SQ. FT. 145 SQ. M.



RESIDENCES





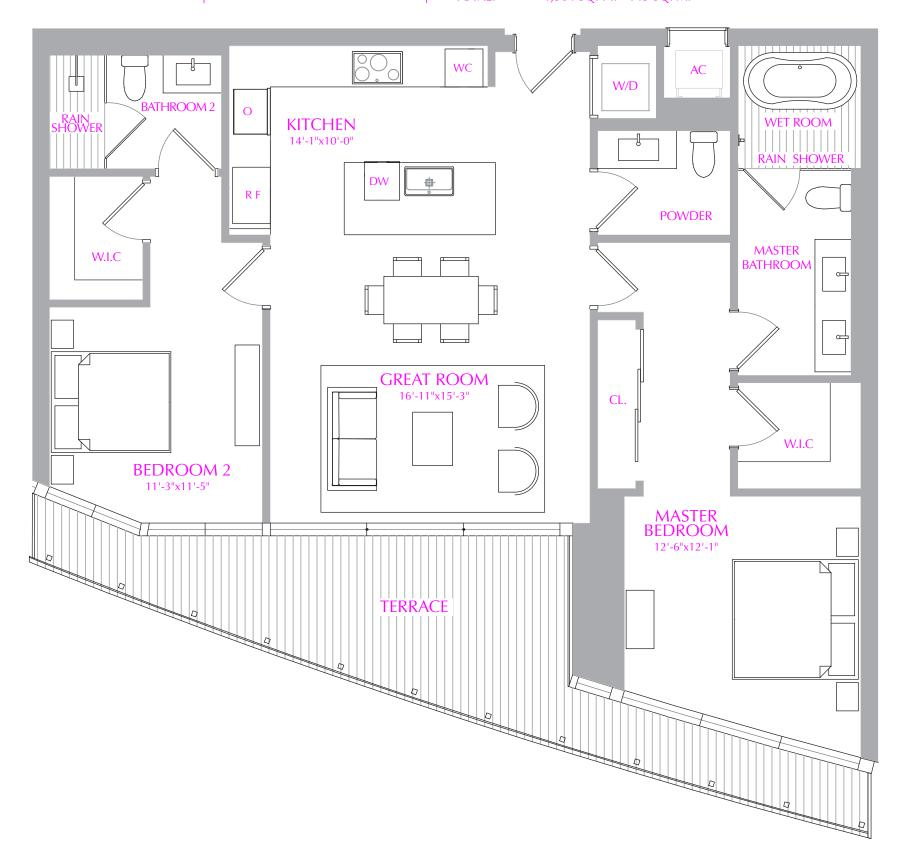


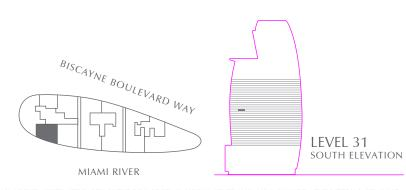
2 BEDROOMS 2.5 BATHROOMS **INTERIOR:** 1,317 SQ. FT. 122 SQ. M. **EXTERIOR:** 247 SQ. FT. 23 SQ. M. TOTAL: 1,564 SQ. FT. 145 SQ. M.



RESIDENCES







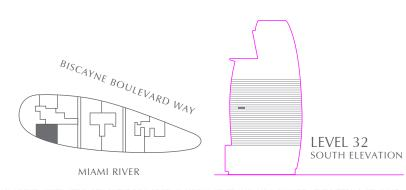
2 BEDROOMS 2.5 BATHROOMS **INTERIOR:** 1,317 SQ. FT. 122 SQ. M. **EXTERIOR:** 247 SQ. FT. 23 SQ. M. TOTAL: 1,564 SQ. FT. 145 SQ. M.



RESIDENCES





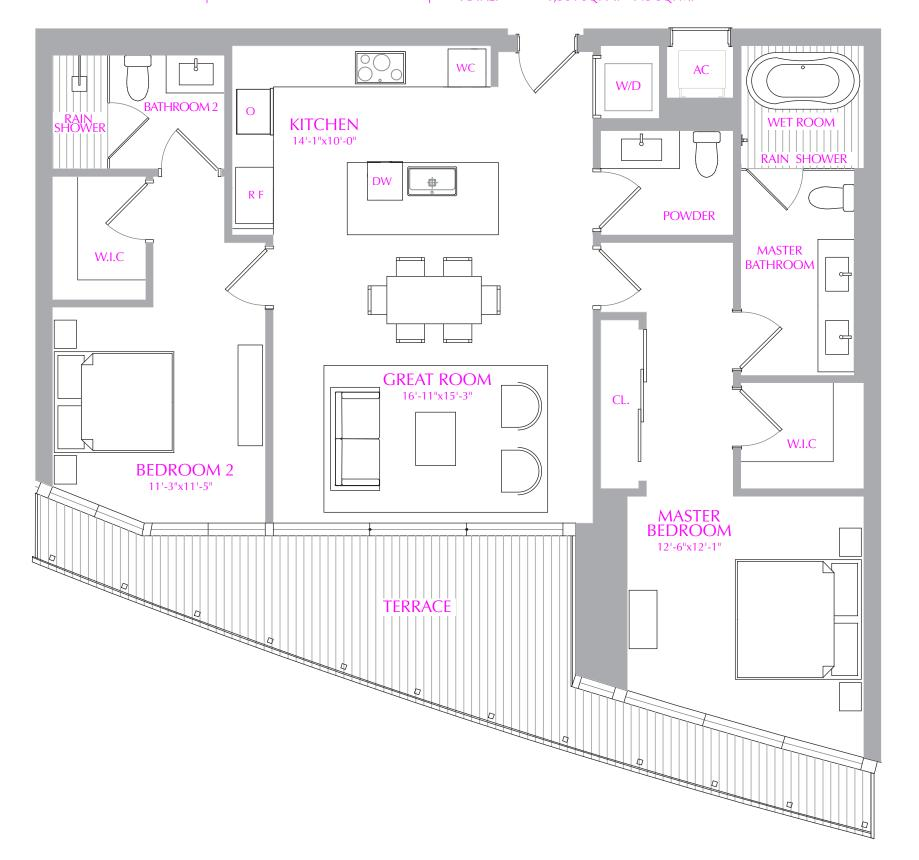


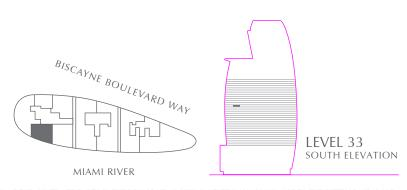
2 BEDROOMS 2.5 BATHROOMS **INTERIOR:** 1,317 SQ. FT. 122 SQ. M. **EXTERIOR:** 247 SQ. FT. 23 SQ. M. TOTAL: 1,564 SQ. FT. 145 SQ. M.



RESIDENCES








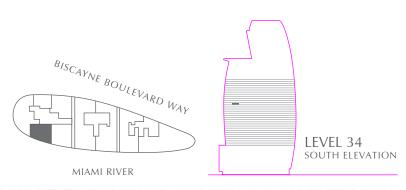
2 BEDROOMS 2.5 BATHROOMS **INTERIOR:** 1,317 SQ. FT. 122 SQ. M. **EXTERIOR:** 247 SQ. FT. 23 SQ. M. TOTAL: 1,564 SQ. FT. 145 SQ. M.



RESIDENCES







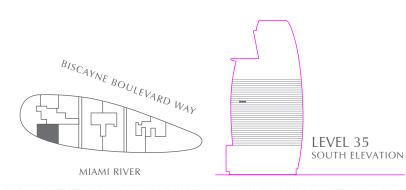
2 BEDROOMS 2.5 BATHROOMS **INTERIOR:** 1,317 SQ. FT. 122 SQ. M. **EXTERIOR:** 247 SQ. FT. 23 SQ. M. TOTAL: 1,564 SQ. FT. 145 SQ. M.



RESIDENCES





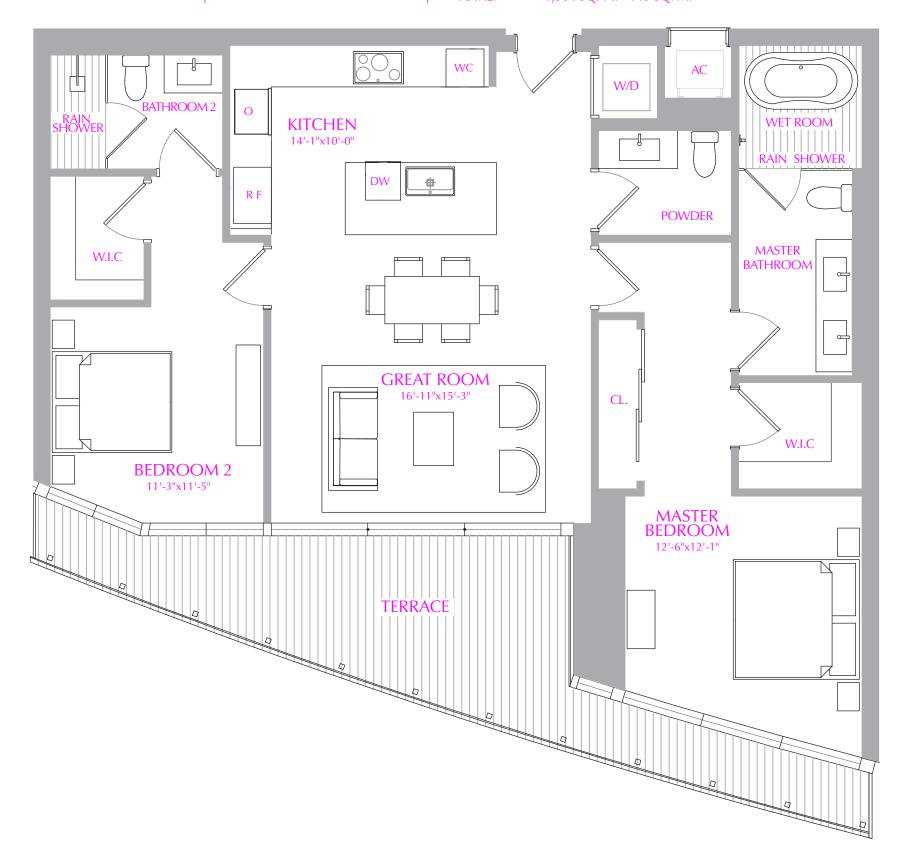


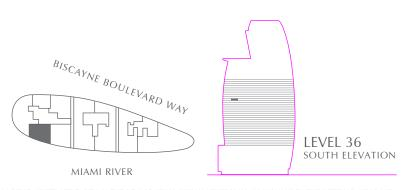
2 BEDROOMS 2.5 BATHROOMS **INTERIOR:** 1,317 SQ. FT. 122 SQ. M. **EXTERIOR:** 247 SQ. FT. 23 SQ. M. TOTAL: 1,564 SQ. FT. 145 SQ. M.



RESIDENCES







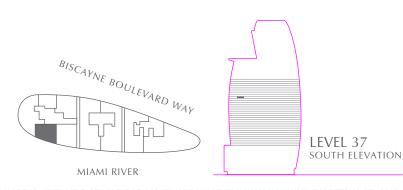
2 BEDROOMS 2.5 BATHROOMS **INTERIOR:** 1,317 SQ. FT. 122 SQ. M. **EXTERIOR:** 247 SQ. FT. 23 SQ. M. TOTAL: 1,564 SQ. FT. 145 SQ. M.



RESIDENCES







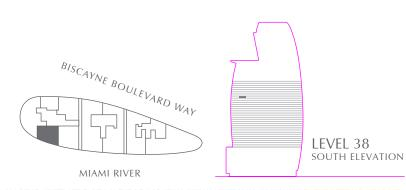
2 BEDROOMS 2.5 BATHROOMS **INTERIOR:** 1,317 SQ. FT. 122 SQ. M. **EXTERIOR:** 247 SQ. FT. 23 SQ. M. TOTAL: 1,564 SQ. FT. 145 SQ. M.



RESIDENCES





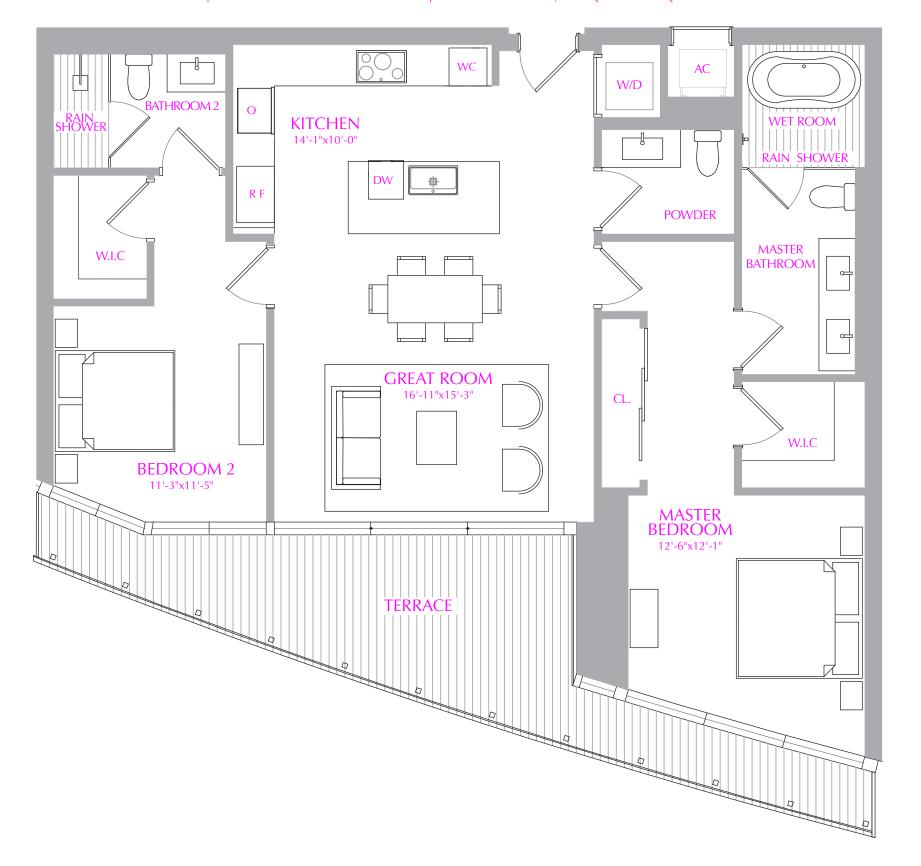


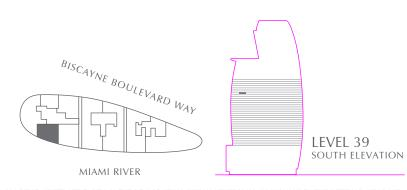
2 BEDROOMS 2.5 BATHROOMS **INTERIOR:** 1,317 SQ. FT. 122 SQ. M. **EXTERIOR:** 247 SQ. FT. 23 SQ. M. TOTAL: 1,564 SQ. FT. 145 SQ. M.



RESIDENCES





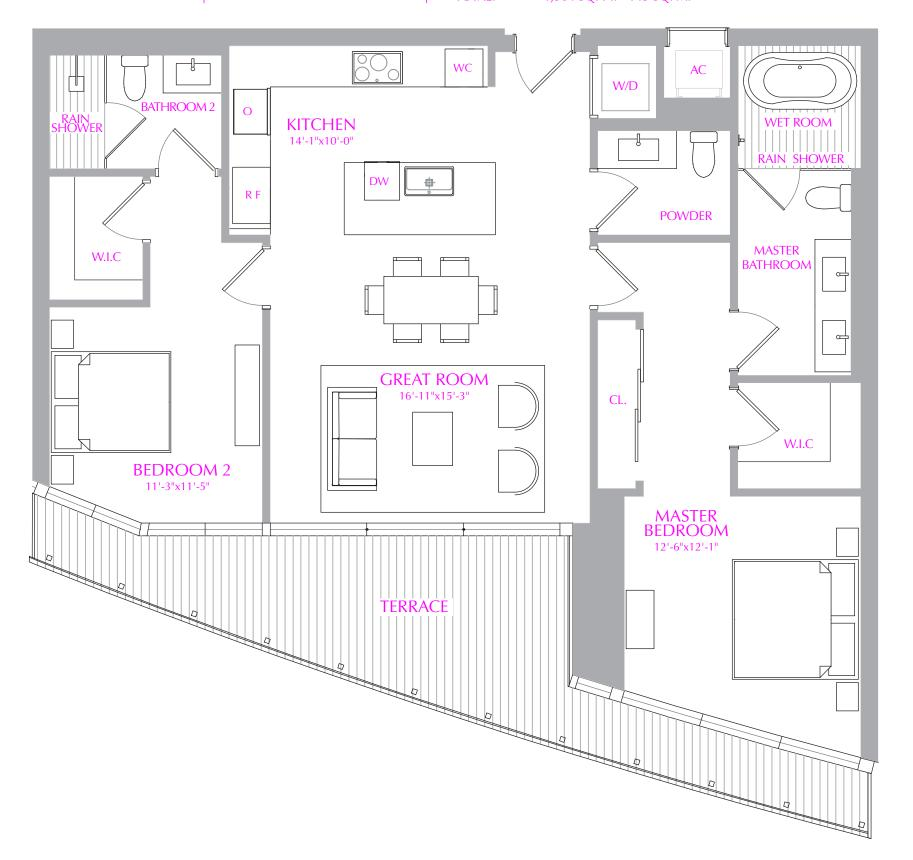


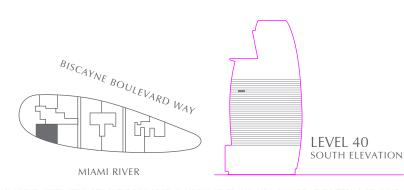
2 BEDROOMS 2.5 BATHROOMS **INTERIOR:** 1,317 SQ. FT. 122 SQ. M. **EXTERIOR:** 247 SQ. FT. 23 SQ. M. TOTAL: 1,564 SQ. FT. 145 SQ. M.



RESIDENCES








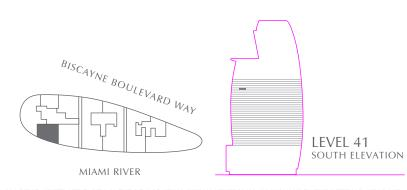
2 BEDROOMS 2.5 BATHROOMS **INTERIOR:** 1,317 SQ. FT. 122 SQ. M. **EXTERIOR:** 247 SQ. FT. 23 SQ. M. TOTAL: 1,564 SQ. FT. 145 SQ. M.



RESIDENCES







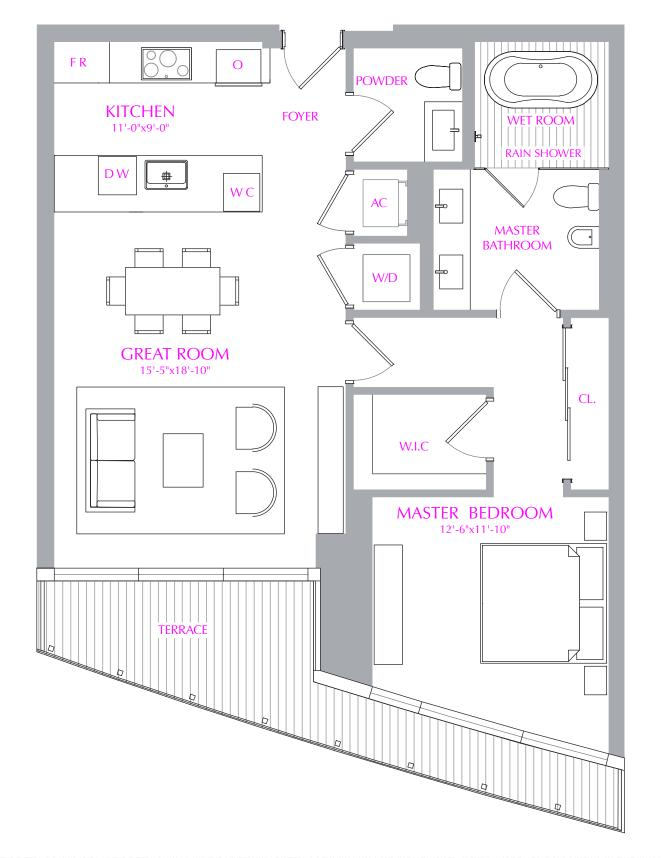
1 BEDROOM 1.5 BATHROOMS

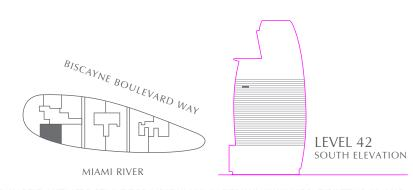
INTERIOR: 1,001 SQ. FT. 93 SQ. M. **EXTERIOR:** 141 SQ. FT. 13 SQ. M. TOTAL: 1,142 SQ. FT. 106 SQ. M.



RESIDENCES







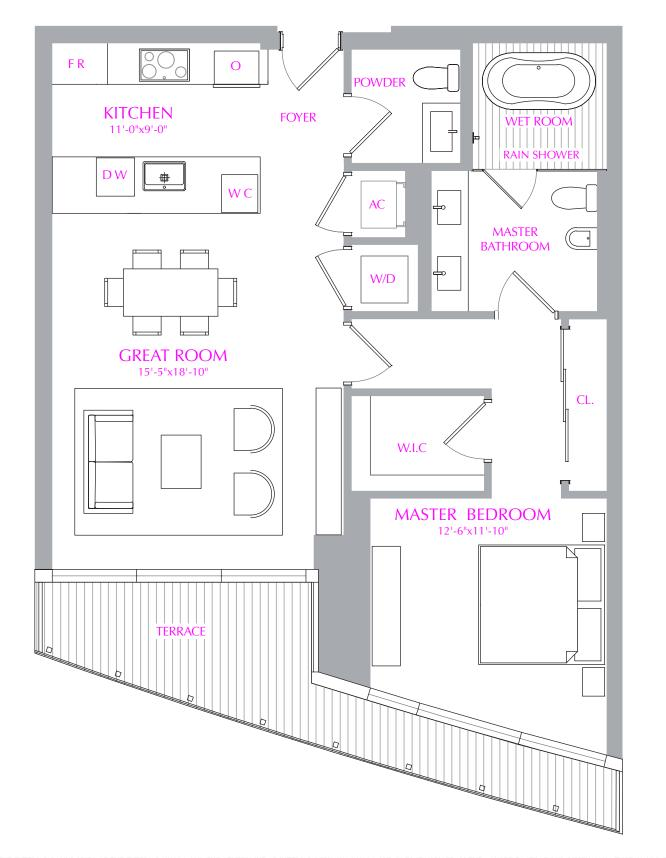
1 BEDROOM 1.5 BATHROOMS

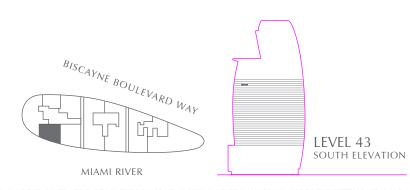
INTERIOR: 1,001 SQ. FT. 93 SQ. M. **EXTERIOR:** 141 SQ. FT. 13 SQ. M. TOTAL: 1,142 SQ. FT. 106 SQ. M.



RESIDENCES







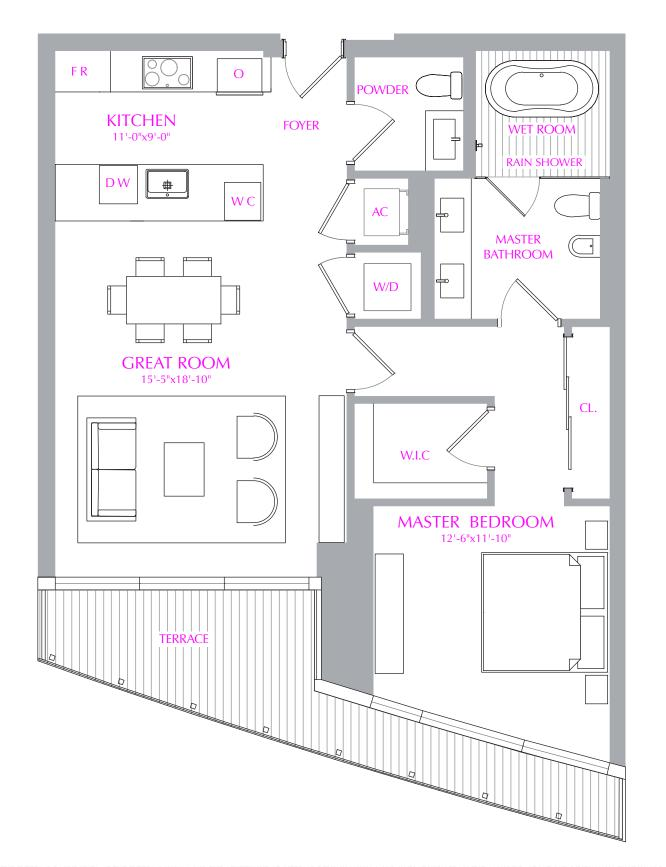
1 BEDROOM 1.5 BATHROOMS

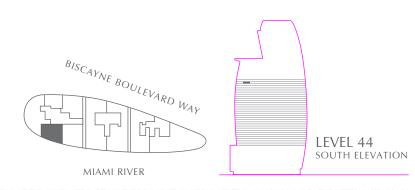
INTERIOR: 1,001 SQ. FT. 93 SQ. M. **EXTERIOR:** 141 SQ. FT. 13 SQ. M. TOTAL: 1,142 SQ. FT. 106 SQ. M.



RESIDENCES








1 BEDROOM 1.5 BATHROOMS

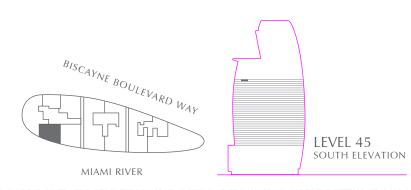
INTERIOR: 1,001 SQ. FT. 93 SQ. M. **EXTERIOR:** 141 SQ. FT. 13 SQ. M. TOTAL: 1,142 SQ. FT. 106 SQ. M.



RESIDENCES







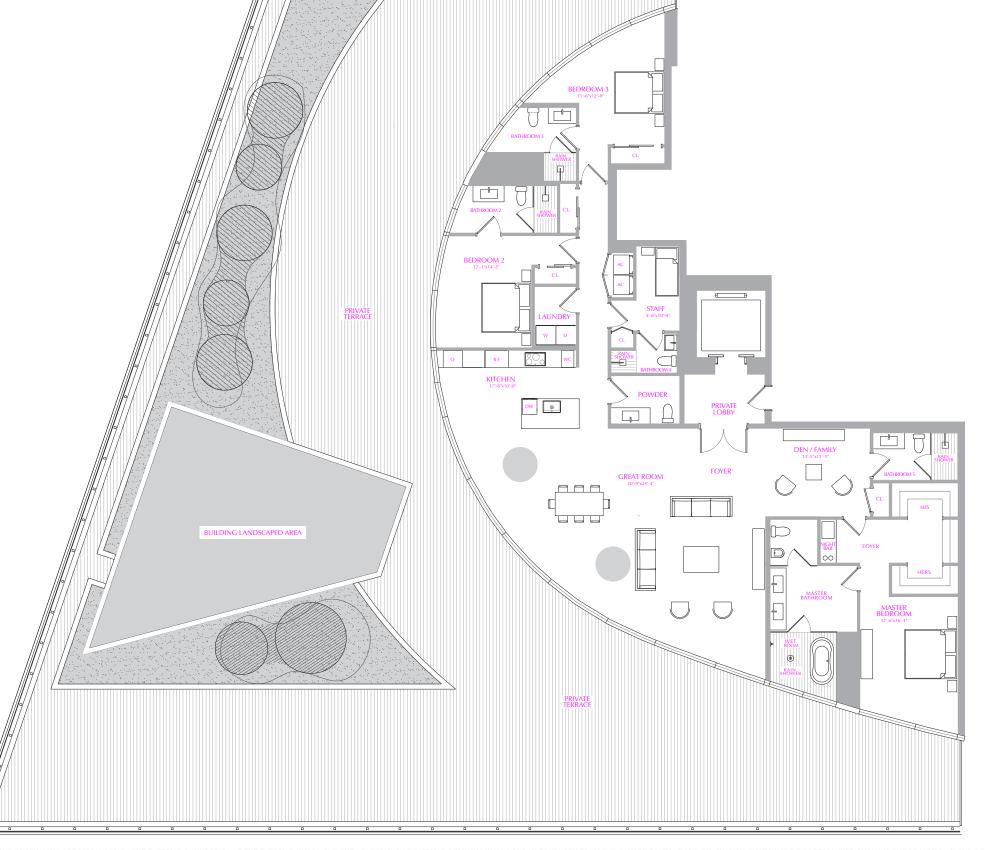
3 BEDROOMS 5.5 BATHROOMS

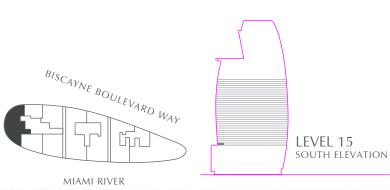
INTERIOR: 3,227 SQ. FT. 300 SQ. M. **EXTERIOR:** 4,383 SQ. FT. 407 SQ. M. TOTAL: 7,610 SQ. FT. 707 SQ. M.



RESIDENCES





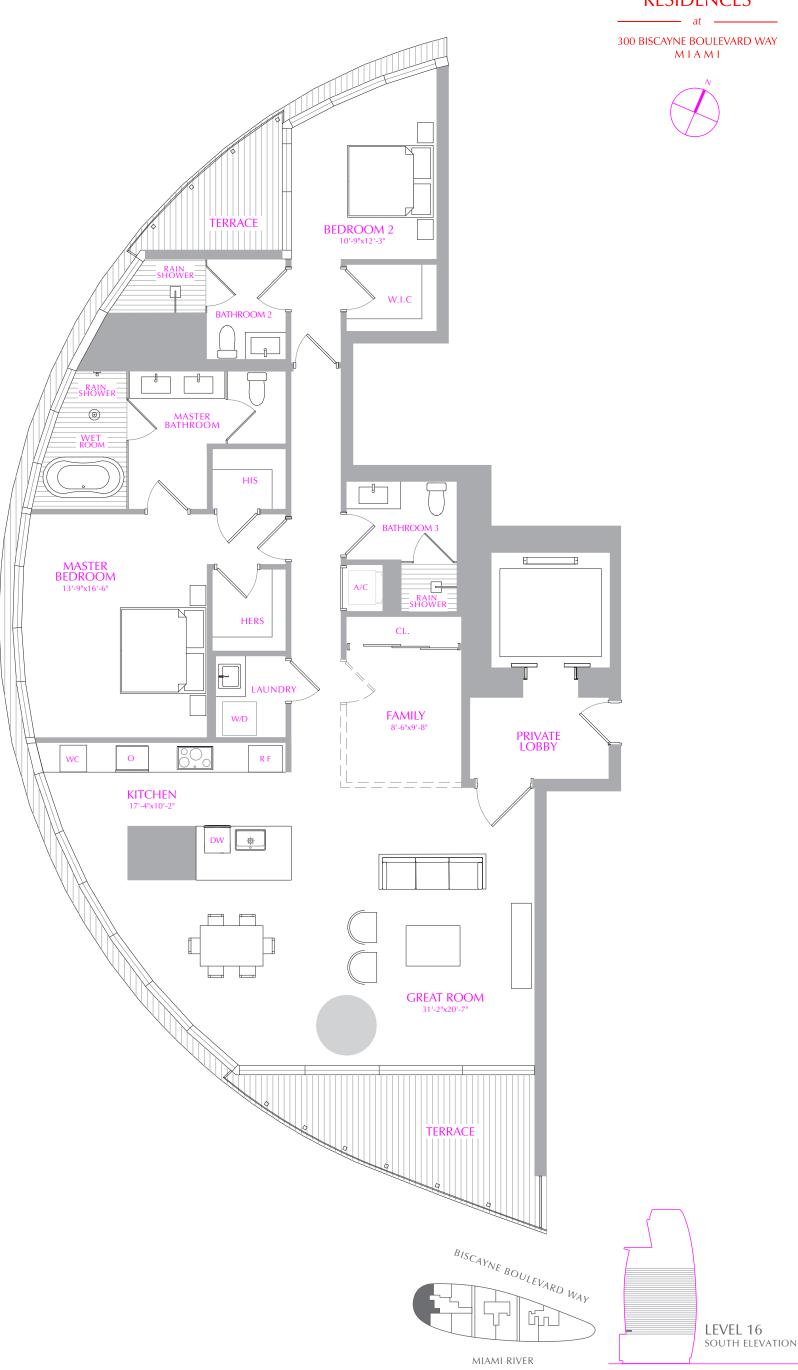




INTERIOR: 2,053 SQ. FT. 191 SQ. M. 213 SQ. FT. 20 SQ. M. **EXTERIOR:** TOTAL: 2,266 SQ. FT. 211 SQ. M.







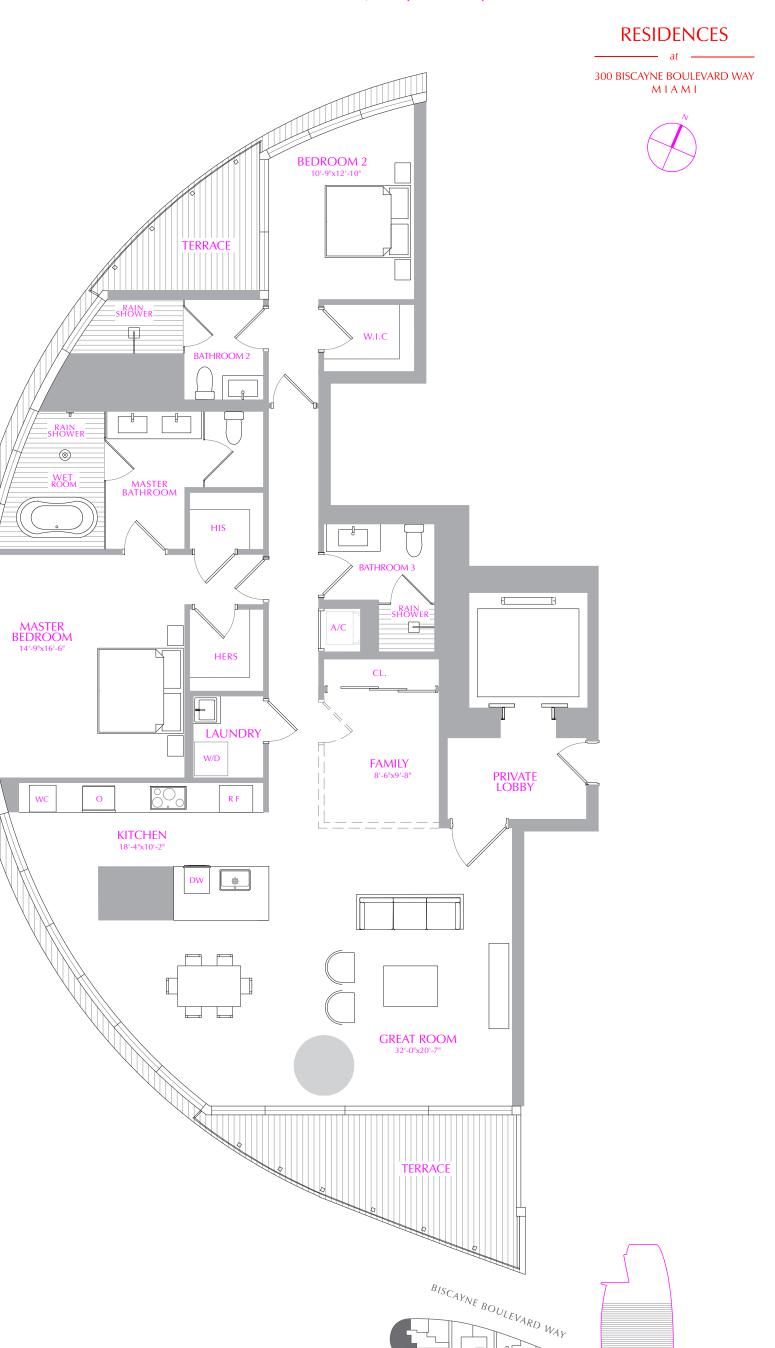


STATED SQUARE FOOTAGES AND DIMENSIONS ARE MEASURED TO THE EXTERIOR BOUNDARIES OF THE EXTERIOR WALLS AND THE CENTERLINE OF INTERIOR DEMISING WALLS AND IN FACT VARY FROM THE SQUARE FOOTAGE AND DIMENSIONS THAT WOULD BE DETERMINED BY USING THE DESCRIPTION AND DEFINITION OF THE "UNIT" SET FORTH IN THE DECLARATION (WHICH GENERALLY ONLY INCLUDES THE INTERIOR AIRSPACE BETWEEN THE PERIMETER WALLS AND EXCLUDES ALL INTERIOR STRUCTURAL COMPONENTS AND OTHER COMMON ELEMENTS). THIS METHOD IS GENERALLY USED IN SALES MATERIALS AND IS PROVIDED TO ALLOW A PROSPECTIVE BUYER TO COMPARE THE UNITS WITH UNITS IN OTHER CONDOMINIUM PROJECTS THAT UTILIZE THE SAME METHOD. FOR YOUR REFERENCE, THE AREA OF THE UNIT, DETERMINED IN ACCORDANCE WITH THESE DEFINED UNIT BOUNDARIES, IS 4,369 SQ. FT. MEASUREMENTS OF ROOMS SET FORTH ON THIS FLOOR PLAN ARE GENERALLY TAKEN AT THE FARTHEST POINTS OF EACH GIVEN ROOM (AS IF THE ROOM WERE A PERFECT RECTANGLE), WITHOUT REGARD FOR ANY CUTOUTS OR VARIATIONS. ACCORDINGLY, THE AREA OF THE ACTUAL ROOM WILL TYPICALLY BE SMALLER THAN THE PRODUCT OBTAINED BY MULTIPLYING THE STATED LENGTH AND WIDTH. ALL DIMENSIONS ARE ESTIMATES WHICH WILL VARY WITH ACTUAL CONSTRUCTION, AND ALL FLOOR PLANS, SPECIFICATIONS AND OTHER MATTERS OF DETAIL INCLUDING WITHOUT LIMITATION ITEMS OF EINISH AND DECORATION. ARE CONCEPTIVED AND ARE CONCEPTIVED.

INTERIOR: 2,121 SQ. FT. 197 SQ. M. 230 SQ. FT. 21 SQ. M. **EXTERIOR:** TOTAL: 2,351 SQ. FT. 218 SQ. M.



LEVEL 17 SOUTH ELEVATION





STATED SQUARE FOOTAGES AND DIMENSIONS ARE MEASURED TO THE EXTERIOR BOUNDARIES OF THE EXTERIOR WALLS AND THE CENTERLINE OF INTERIOR DEMISING WALLS AND IN FACT VARY FROM THE SQUARE FOOTAGE AND DIMENSIONS THAT WOULD BE DETERMINED BY USING THE DESCRIPTION AND DEFINITION OF THE "UNIT" SET FORTH IN THE DECLARATION (WHICH GENERALLY ONLY INCLUDES THE INTERIOR AIRSPACE BETWEEN THE PRIMETER WALLS AND EXCLUDES ALL INTERIOR STRUCTURAL COMPONENTS AND OTHER COMMON ELEMENTS). THIS METHOD IS GENERALLY USED IN SALES MATERIALS AND IS PROVIDED TO ALLOW A PROSPECTIVE BUYER TO COMPARE THE UNITS IN OTHER CONDOMINIUM PROJECTS THAT UTILIZE THE SAME METHOD. FOR YOUR REFERENCE, THE AREA OF THE UNIT, DETERMINED IN ACCORDANCE WITH THESE DEFINED UNIT BOUNDARIES, IS 4,369 SQ. FT. MEASUREMENTS OF ROOMS SET FORTH ON THIS FLOOR PLAN ARE GENERALLY TAKEN AT THE FARTHEST POINTS OF EACH GIVEN ROOM WERE A PERFECT RECTANGLE), WITHOUT REGARD FOR ANY CUTOUTS OR VARIATIONS. ACCORDINGLY, THE AREA OF THE ACTUAL ROOM WILL TYPICALLY BE SMALLER THAN THE PRODUCT OBTAINED BY MULTIPLYING THE STATED LENGTH AND WIDTH. ALL DIMENSIONS ARE ESTIMATES WHICH WILL VARY WITH ACTUAL CONSTRUCTION, AND ALL FLOOR PLANS, SPECIFICATIONS AND OTHER MATTERS OF DETAIL INCLUDING WITHOUT LIMITATION ITEMS OF FINISH AND DECORATION. ARE CONCEPTIAL ONLY AND ARE NOT

MIAMI RIVER

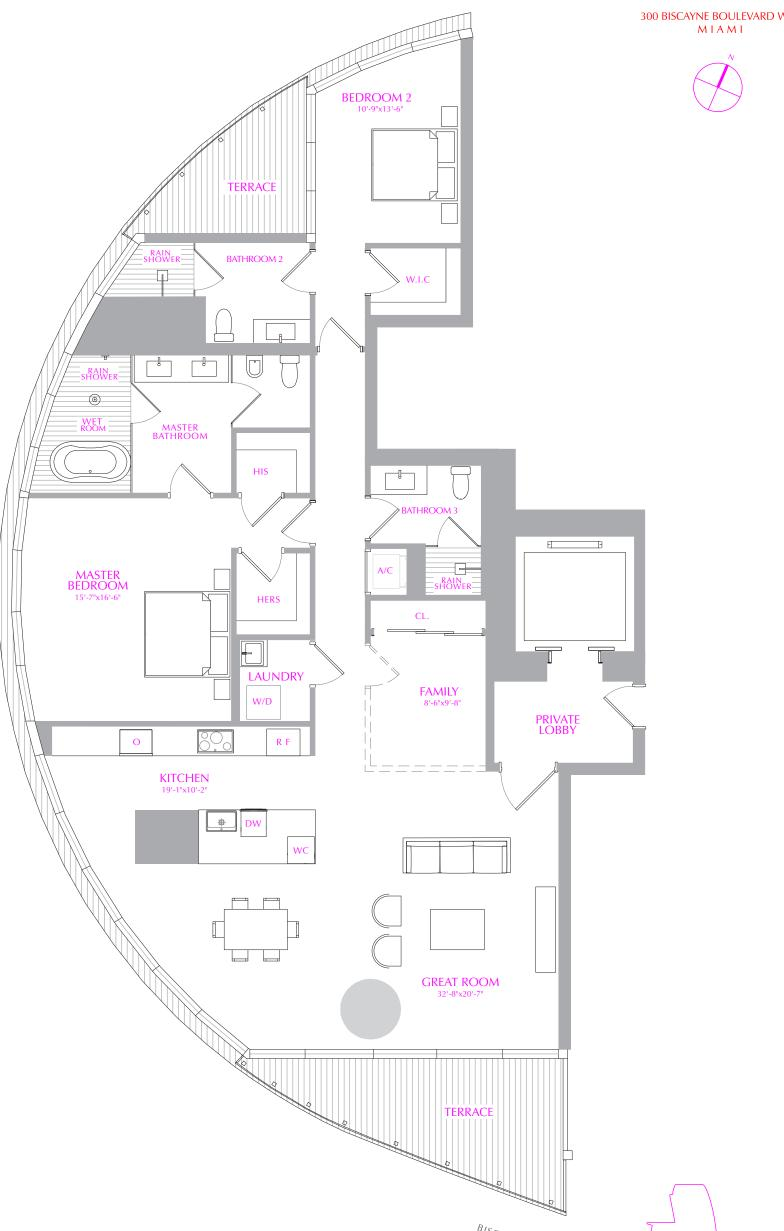


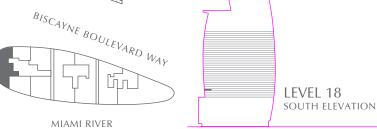
INTERIOR: 2,178 SQ. FT. 202 SQ. M. 245 SQ. FT. 23 SQ. M. **EXTERIOR:** TOTAL: 2,423 SQ. FT. 225 SQ. M.



RESIDENCES







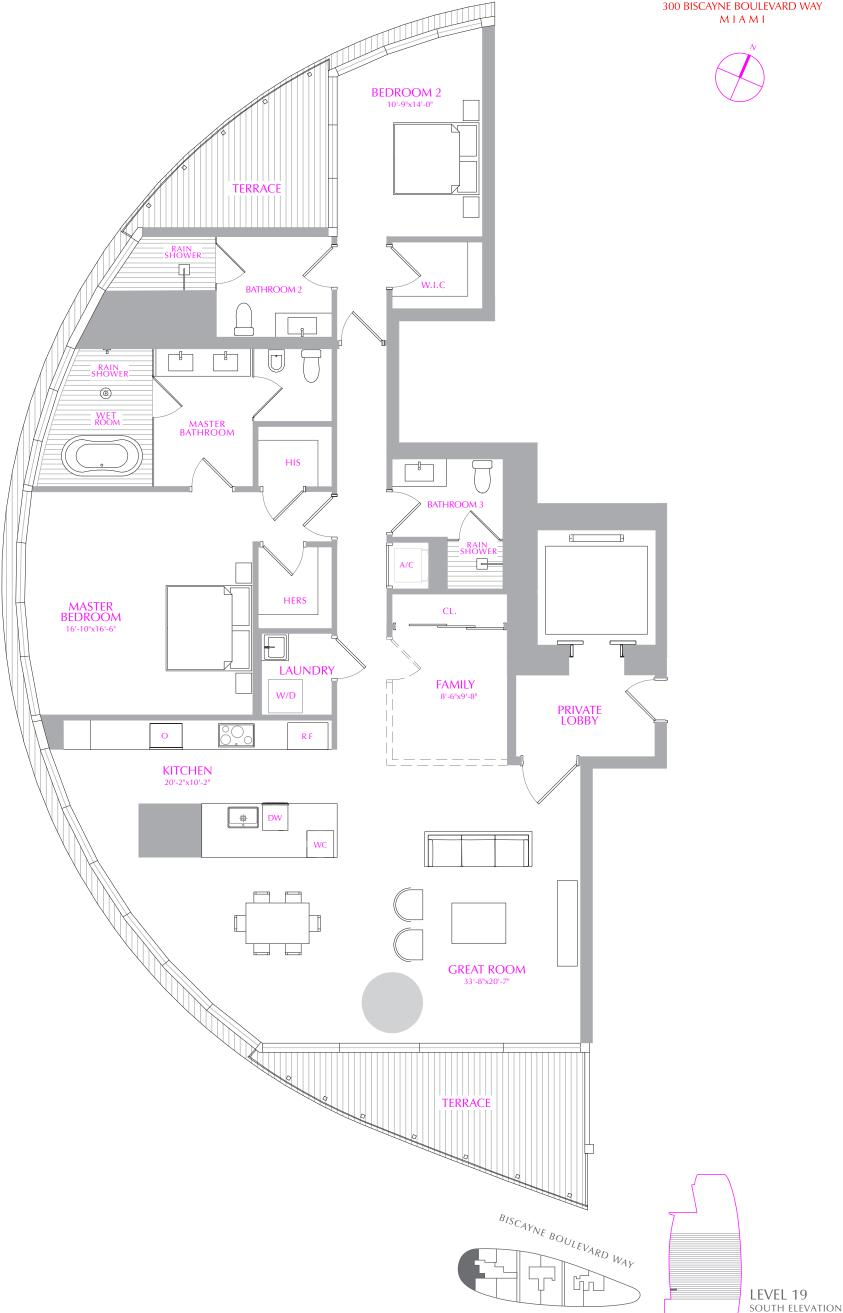


2,259 SQ. FT. 210 SQ. M. **INTERIOR:** 264 SQ. FT. 24 SQ. M. **EXTERIOR:** TOTAL: 2,523 SQ. FT. 234 SQ. M.



RESIDENCES





MIAMI RIVER



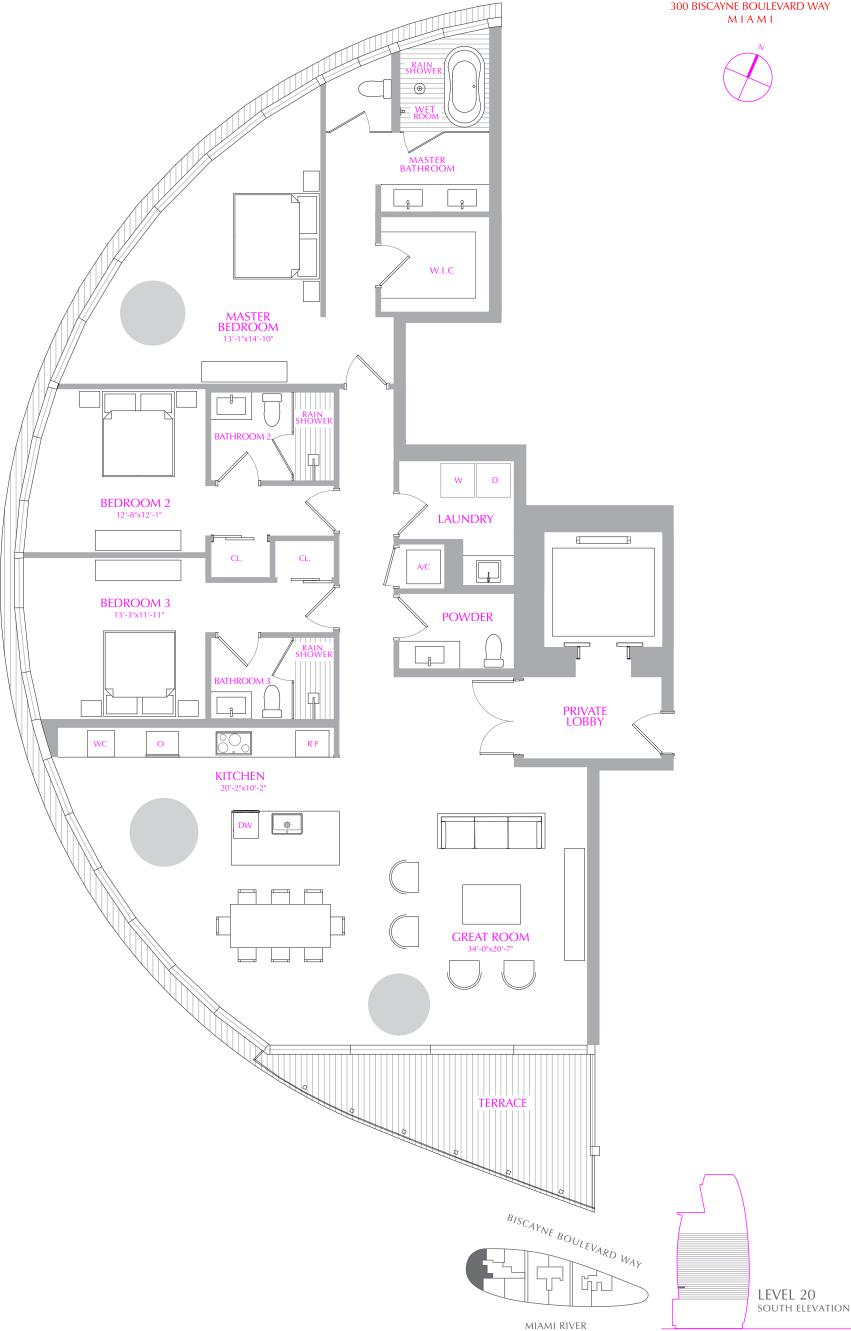
3 BEDROOMS 3.5 BATHROOMS

INTERIOR: 2,398 SQ. FT. 223 SQ. M. 155 SQ. FT. 14 SQ. M. **EXTERIOR:** 2,553 SQ. FT. 237 SQ. M. TOTAL:



RESIDENCES

300 BISCAYNE BOULEVARD WAY





STATED SQUARE FOOTAGES AND DIMENSIONS ARE MEASURED TO THE EXTERIOR BOUNDARIES OF THE EXTERIOR WALLS AND THE CENTERLINE OF INTERIOR DEMISING WALLS AND IN FACT VARY FROM THE SQUARE FOOTAGE AND DIMENSIONS THAT WOULD BE DETERMINED BY USING THE DESCRIPTION AND DEFINITION OF THE "UNIT" SET FORTH IN THE DECLARATION (WHICH GENERALLY ONLY INCLUDES THE INTERIOR AIRSPACE BETWEEN THE PERIMETER WALLS AND EXCLUDES ALL INTERIOR STRUCTURAL COMPONENTS AND OTHER COMMON ELEMENTS). THIS METHOD IS GENERALLY USED IN SALES MATERIALS AND IS PROVIDED TO ALLOW A PROSPECTIVE BUYER TO COMPARE THE UNITS WITH UNITS IN OTHER CONDOMINIUM PROJECTS THAT UTILIZE THE SAME METHOD. FOR YOUR REFERENCE, THE AREA OF THE UNIT, DETERMINED IN ACCORDANCE WITH THESE DEFINED UNIT BOUNDARIES, IS 4,369 SQ. FT. MEASUREMENTS OF ROOMS SET FORTH ON THIS FLOOR PLAN ARE GENERALLY TAKEN AT THE FARTHEST POINTS OF EACH GIVEN ROOM (AS IT THE ROOM WERE A PERFECT RECTANGLE), WITHOUT REGARD FOR ANY CUTOUTS OR VARIATIONS. ACCORDINGLY, THE AREA OF THE ACTUAL ROOM WILL TYPICALLY BE SMALLER THAN THE PRODUCT OBTAINED BY MULTIPLYING THE STATED LENGTH AND WIDTH. ALL DIMENSIONS ARE ESTIMATES WHICH WILL VARY WITH ACTUAL CONSTRUCTION, AND ALL FLOOR PLANS, SPECIFICATIONS AND OTHER DEVELOPMENT PLANS ARE SUBJECT TO CHANGE AND WILL NOT NECESSARILY ACCURATELY REFLECT THE FINAL PLANS AND SPECIFICATIONS FOR THE DEVELOPMENT.

ALL DEPUTIONS OF APPLIANCES. COLUMERS, SOFFITS, ELOOR COVERINGS AND OTHER MATTERS OF DETAIL INCIDINING WITHOUT LIMITATION. ITEMS OF FINISH AND DECORATION. ARE CONCEPTIVAL ONLY AND ARE NOT



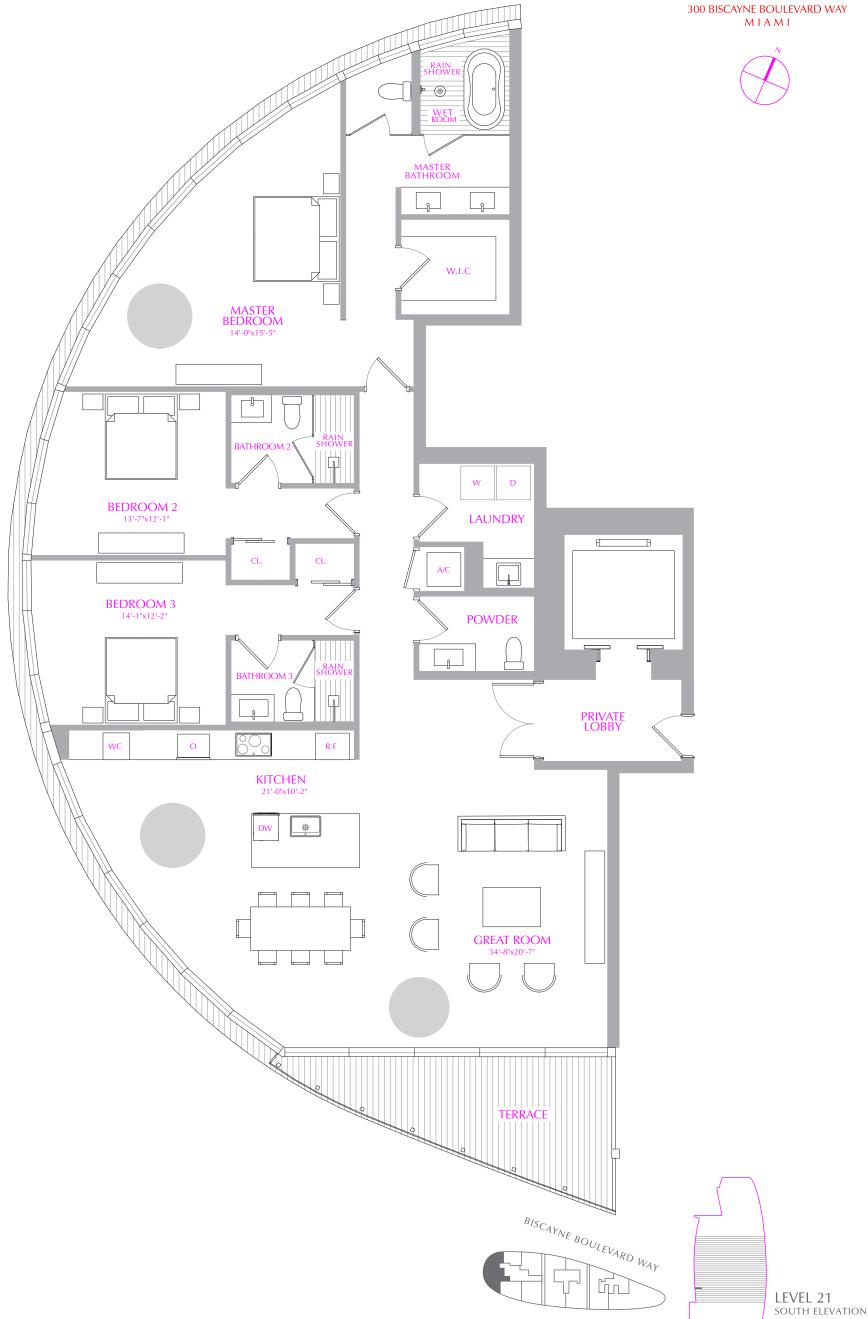
3 BEDROOMS 3.5 BATHROOMS

2,462 SQ. FT. 229 SQ. M. **INTERIOR:** 157 SQ. FT. 14 SQ. M. **EXTERIOR:** TOTAL: 2,619 SQ. FT. 243 SQ. M.



RESIDENCES

300 BISCAYNE BOULEVARD WAY





STATED SQUARE FOOTAGES AND DIMENSIONS ARE MEASURED TO THE EXTERIOR BOUNDARIES OF THE EXTERIOR WALLS AND THE CENTERLINE OF INTERIOR DEMISING WALLS AND IN FACT VARY FROM THE SQUARE FOOTAGE AND DIMENSIONS THAT WOULD BE DETERMINED BY USING THE DESCRIPTION AND DEFINITION OF THE "UNIT" SET FORTH IN THE DECLARATION (WHICH GENERALLY ONLY INCLUDES THE INTERIOR AIRSPACE BETWEEN THE PRIMETER WALLS AND EXCLUDES ALL INTERIOR STRUCTURAL COMPONENTS AND OTHER COMMON ELEMENTS). THIS METHOD IS GENERALLY USED IN SALES MATERIALS AND IS PROVIDED TO ALLOW A PROSPECTIVE BUYER TO COMPARE THE UNITS IN OTHER CONDOMINIUM PROJECTS THAT UTILIZE THE SAME METHOD. FOR YOUR REFERENCE, THE AREA OF THE UNIT, DETERMINED IN ACCORDANCE WITH THESE DEFINED UNIT BOUNDARIES, IS 4,369 SQ. FT. MEASUREMENTS OF ROOMS SET FORTH ON THIS FLOOR PLAN ARE GENERALLY TAKEN AT THE FARTHEST POINTS OF EACH GIVEN ROOM (AS IF THE ROOM WERE A PERFECT RECTANGLE), WITHOUT REGARD FOR ANY CUTOUTS OR VARIATIONS. ACCORDINGLY, THE AREA OF THE ACTUAL ROOM WILL TYPICALLY BE SMALLER THAN THE PRODUCT OBTAINED BY MULTIPLYING THE STATED LENGTH AND WIDTH. ALL DIMENSIONS ARE ESTIMATES WHICH WILL VARY WITH ACTUAL CONSTRUCTION, AND ALL FLOOR PLANS, SPECIFICATIONS AND OTHER MATTERS OF DETAIL, INCLUDING, WITHOUT LIMITATION, ITEMS OF FINISH AND DECORATION, ARE CONCEPTIAL ONLY AND ARE CONCEPTIAL.

MIAMI RIVER



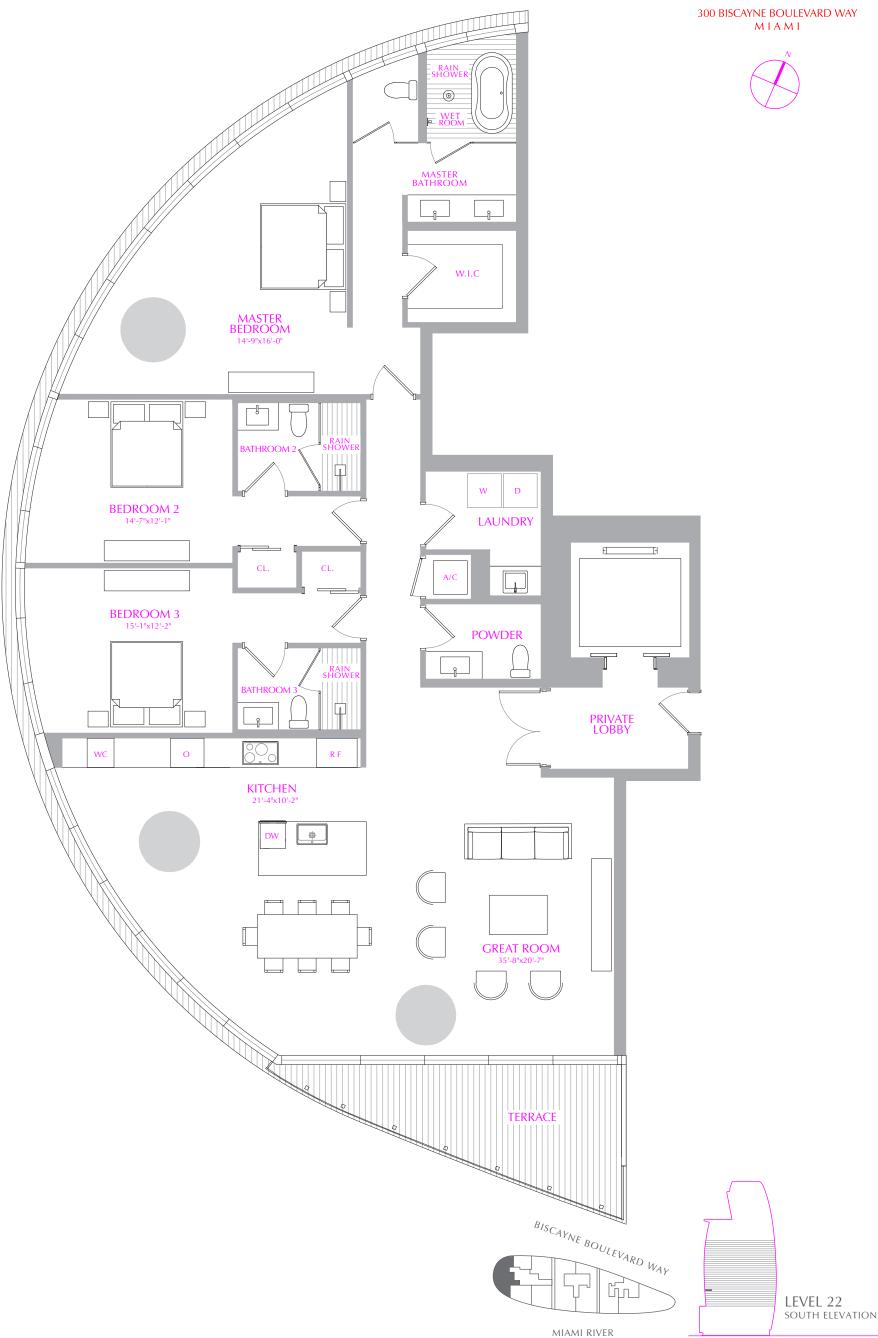
3 BEDROOMS 3.5 BATHROOMS

INTERIOR: 2,534 SQ. FT. 235 SQ. M. **EXTERIOR:** 157 SQ. FT. 15 SQ. M. TOTAL: 2,691 SQ. FT. 250 SQ. M.





300 BISCAYNE BOULEVARD WAY





STATED SQUARE FOOTAGES AND DIMENSIONS ARE MEASURED TO THE EXTERIOR BOUNDARIES OF THE EXTERIOR WALLS AND THE CENTERLINE OF INTERIOR DEMISING WALLS AND IN FACT VARY FROM THE SQUARE FOOTAGE AND DIMENSIONS THAT WOULD BE DETERMINED BY USING THE DESCRIPTION AND DEFINITION OF THE "UNIT" SET FORTH IN THE DECLARATION (WHICH GENERALLY ONLY INCLUDES THE INTERIOR AIRSPACE BETWEEN THE PERIMETER WALLS AND EXCLUDES ALL INTERIOR STRUCTURAL COMPONENTS AND OTHER COMMON ELEMENTS). THIS METHOD IS GENERALLY USED IN SALES MATERIALS AND IS PROVIDED TO ALLOW A PROSPECTIVE BUYER TO COMPARE THE UNITS WITH UNITS IN OTHER CONDOMINIUM PROJECTS THAT UTILIZE THE SAME METHOD. FOR YOUR REFERENCE, THE AREA OF THE UNIT, DETERMINED IN ACCORDANCE WITH THESE DEFINED UNIT BOUNDARIES, IS 4,369 SQ. FT. MEASUREMENTS OF ROOMS SET FORTH ON THIS FLOOR PLAN ARE GENERALLY TAKEN AT THE FARTHEST POINTS OF EACH GIVEN ROOM (AS IF THE ROOM WERE A PERFECT RECTANGLE), WITHOUT REGARD FOR ANY CUTOUTS OR VARIATIONS. ACCORDINGLY, THE AREA OF THE ACTUAL ROOM WILL TYPICALLY BE SMALLER THAN THE PRODUCT OBTAINED BY MULTIPLYING THE STATED LENGTH AND WIDTH. ALL DIMENSIONS ARE ESTIMATES WHICH WILL VARY WITH ACTUAL CONSTRUCTION, AND ALL FLOOR PLANS, SPECIFICATIONS AND OTHER DEVELOPMENT PLANS ARE SUBJECT TO CHANGE AND WILL NOT NECESSARILY ACCURATELY REFLECT THE FINAL PLANS AND SPECIFICATIONS FOR THE DEVELOPMENT.

ALL DEPUTIONS OF APPLIANCES. COLUMERS, SOFFITS, ELOOR COVERINGS AND OTHER MATTERS OF DETAIL INCLUDING WITHOUT LIMITATION. ITEMS OF FINISH AND DECORATION, ARE CONCEPTIVAL ONLY AND ARE NOT

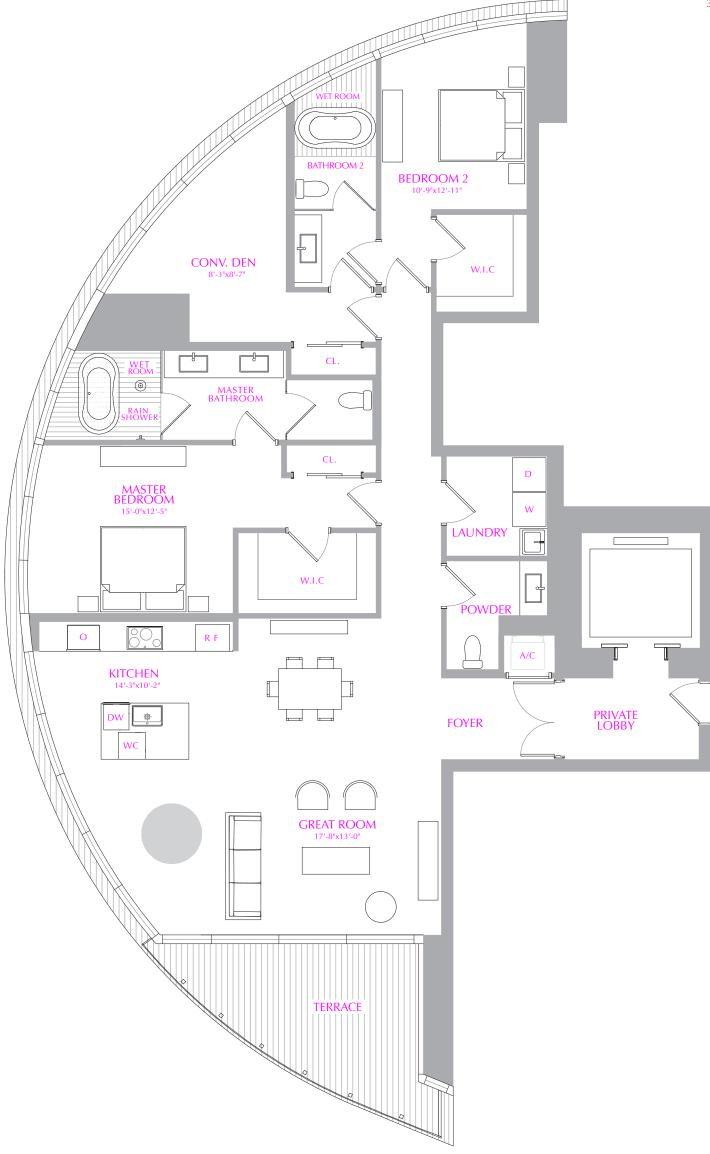
2 BEDROOMS 2.5 BATHROOMS CONV. DEN INTERIOR: 2,148 SQ. FT. 200 SQ. M. EXTERIOR: 164 SQ. FT. 15 SQ. M. TOTAL: 2,312 SQ. FT. 215 SQ. M.



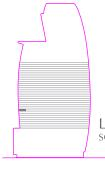












LEVEL 23 SOUTH ELEVATION



STATED SQUARE FOOTAGES AND DIMENSIONS ARE MEASURED TO THE EXTERIOR BOUNDARIES OF THE EXTERIOR WALLS AND THE CENTERLINE OF INTERIOR DEMISING WALLS AND IN FACT VARY FROM THE SQUARE FOOTAGE AND DIMENSIONS THAT WOULD BE DETERMINED BY USING THE DESCRIPTION AND DEFINITION OF THE "UNIT" SET FORTH IN THE DECLARATION (WHICH GENERALLY ONLY INCLUDES THE INTERIOR AIRSPACE BETWEEN THE PERIMETER WALLS AND EXCLUDES ALL INTERIOR STRUCTURAL COMPONENTS AND OTHER COMMON ELEMENTS). THIS METHOD IS GENERALLY USED IN SALES MATERIALS AND IS PROVIDED TO ALLOW A PROSPECTIVE BUYER TO COMPARE THE UNITS WITH UNITS IN OTHER CONDOMINIUM PROJECTS THAT UTILIZE THE SAME METHOD. FOR YOUR REFERENCE, THE AREA OF THE UNIT, DETERMINED IN ACCORDANCE WITH THESE DEFINED UNIT BOUNDARIES, IS 4,369 SQ. FT. MEASUREMENTS OF ROOMS SET FORTH ON THIS FLOOR PLAN ARE GENERALLY TAKEN AT THE FARTHEST POINTS OF EACH GIVEN ROOM (AS IT THE ROOM WERE A PERFECT RECTANGLE), WITHOUT REGARD FOR ANY CUTOUTS OR VARIATIONS. ACCORDINGLY, THE AREA OF THE ACTUAL ROOM WILL TYPICALLY BE SMALLER THAN THE PRODUCT OBTAINED BY MULTIPLYING THE STATED LENGTH AND WIDTH. ALL DIMENSIONS ARE ESTIMATES WHICH WILL VARY WITH ACTUAL CONSTRUCTION, AND ALL FLOOR PLANS, SPECIFICATIONS AND OTHER DEVELOPMENT PLANS ARE SUBJECT TO CHANGE AND WILL NOT NECESSARILY ACCURATELY REFLECT THE FINAL PLANS AND SPECIFICATIONS FOR THE DEVELOPMENT.

ALL DEPUTIONS OF APPLIANCES. COLUMERS, SOFFITS, ELOOR COVERINGS AND OTHER MATTERS OF DETAIL INCIDINING WITHOUT LIMITATION. ITEMS OF FINISH AND DECORATION. ARE CONCEPTIVAL ONLY AND ARE NOT

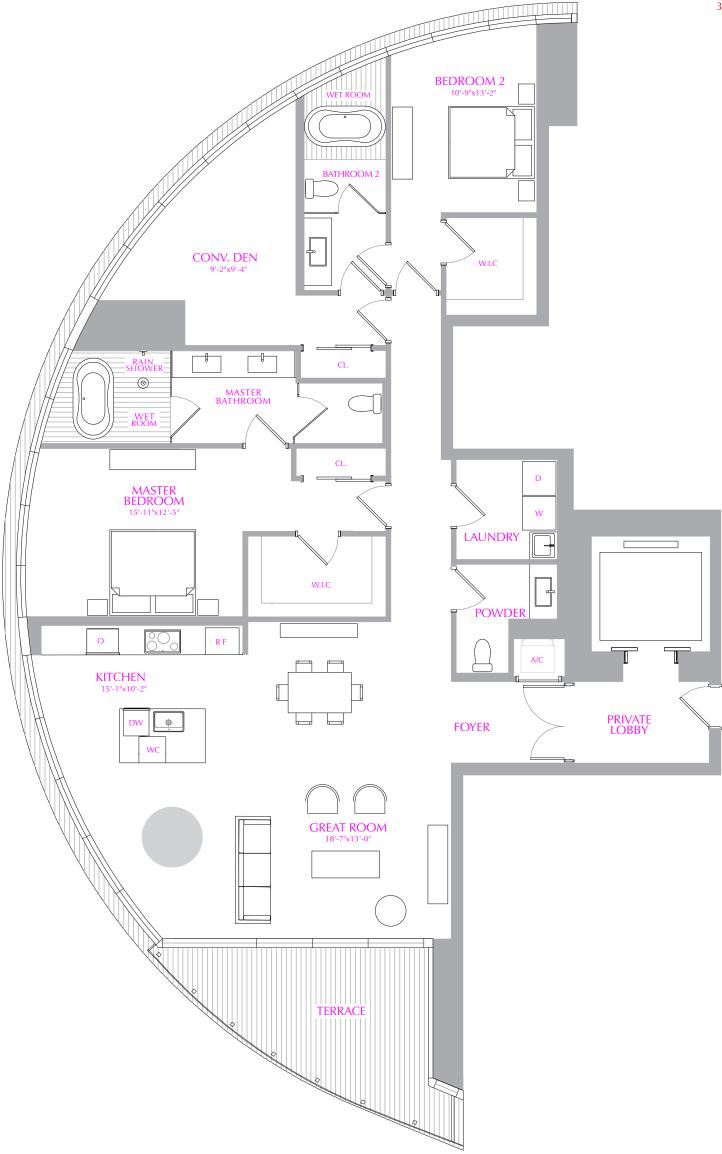
INTERIOR: 2,211 SQ. FT. 205 SQ. M. EXTERIOR: 170 SQ. FT. 16 SQ. M. TOTAL: 2,381 SQ. FT. 221 SQ. M.















LEVEL 24 SOUTH ELEVATION

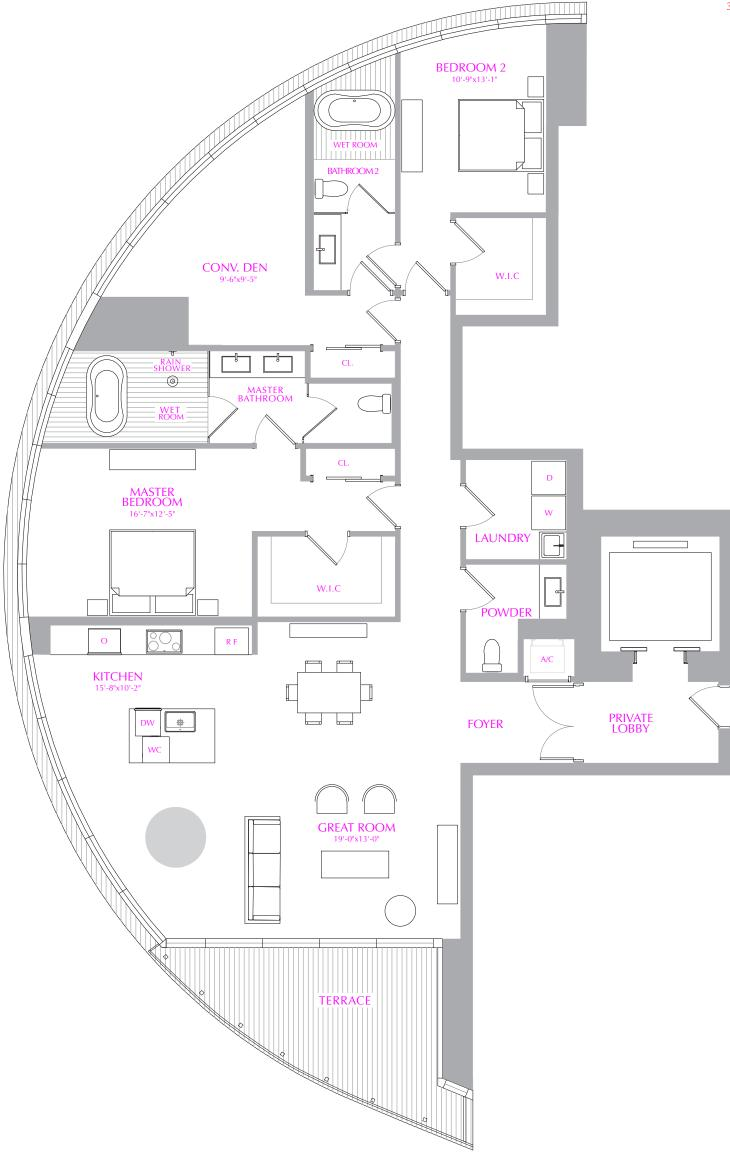
INTERIOR: 2,250 SQ. FT. 209 SQ. M. EXTERIOR: 172 SQ. FT. 16 SQ. M. TOTAL: 2,422 SQ. FT. 225 SQ. M.

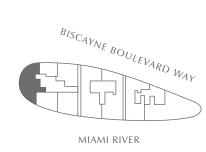


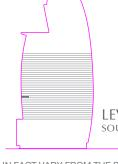












LEVEL 25 SOUTH ELEVATION

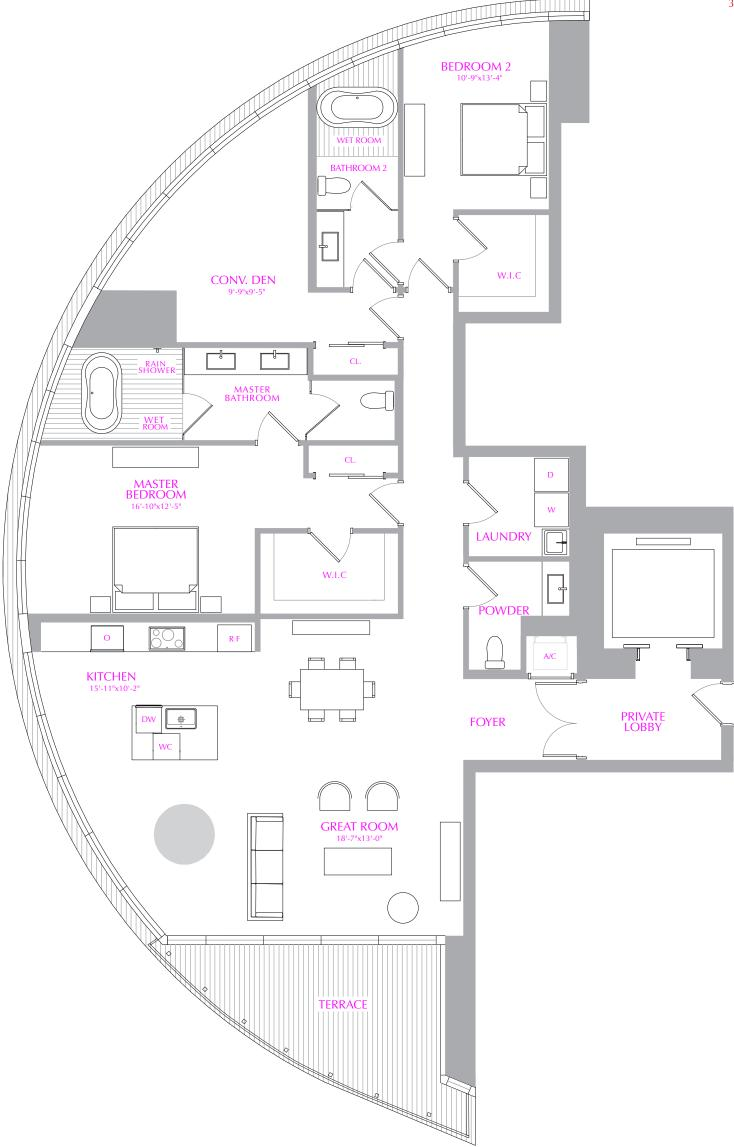
INTERIOR: 2,271 SQ. FT. 211 SQ. M. EXTERIOR: 174 SQ. FT. 16 SQ. M. TOTAL: 2,445 SQ. FT. 227 SQ. M.















LEVEL 26 SOUTH ELEVATION

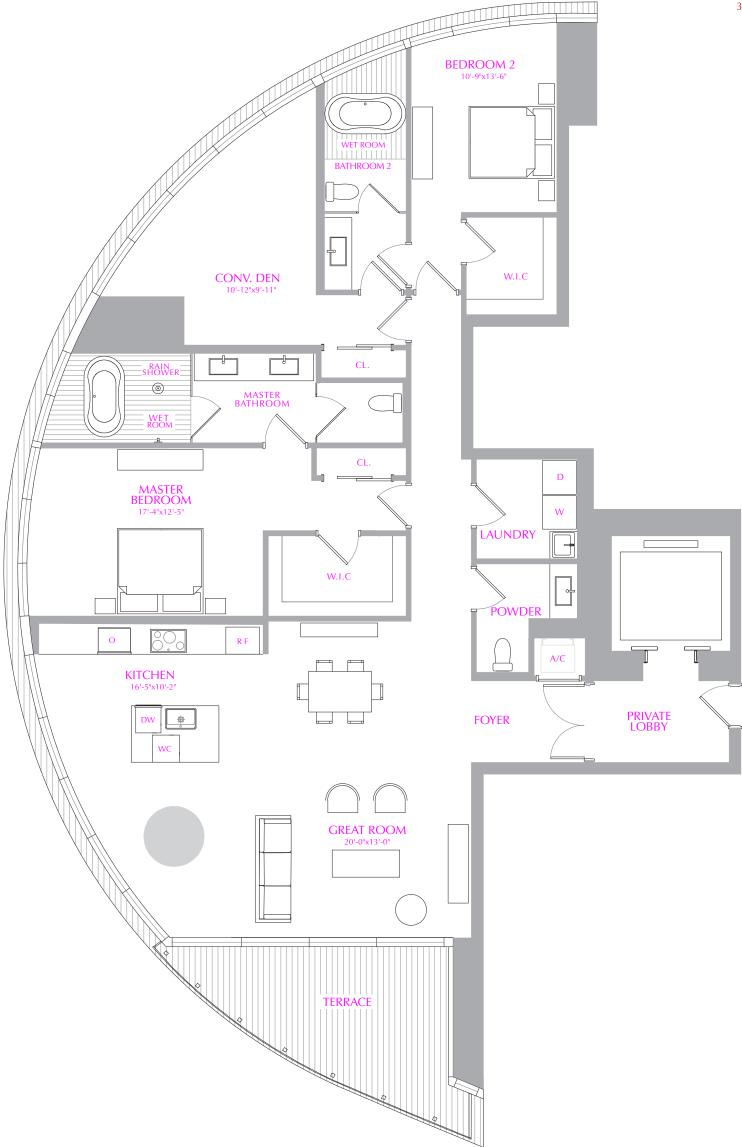
INTERIOR: 2,309 SQ. FT. 215 SQ. M. EXTERIOR: 175 SQ. FT. 16 SQ. M. TOTAL: 2,484 SQ. FT. 231 SQ. M.















LEVEL 27 SOUTH ELEVATION

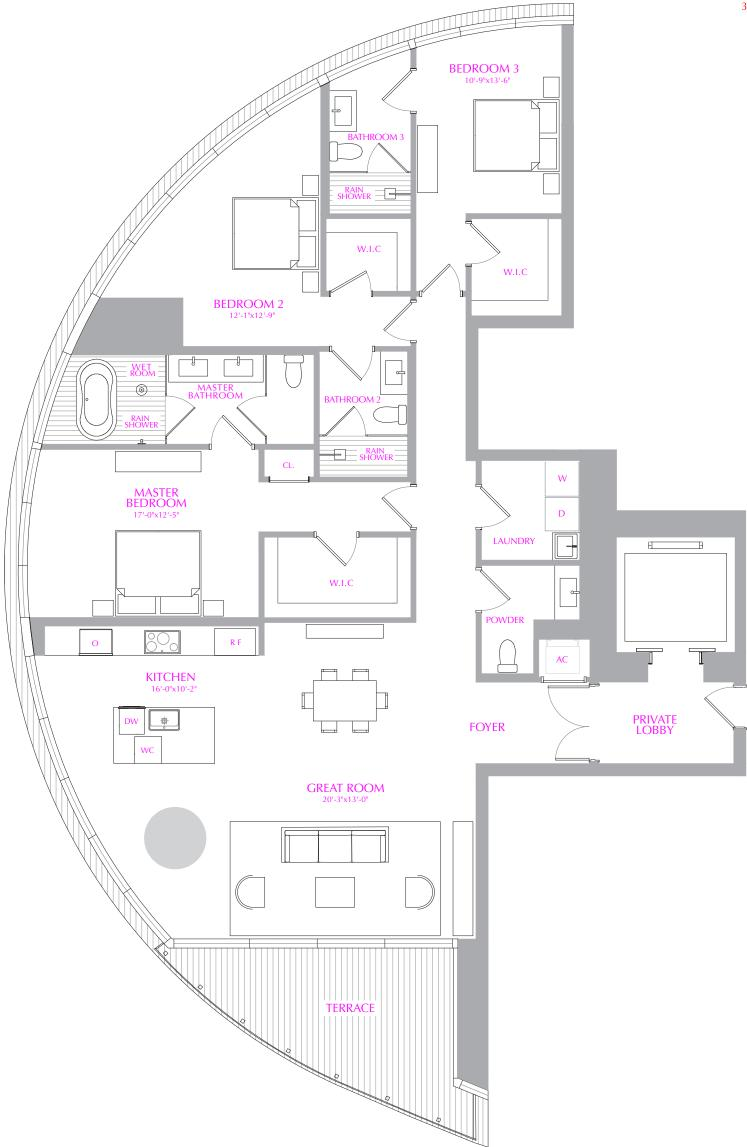
INTERIOR: 2,329 SQ. FT. 216 SQ. M. **EXTERIOR:** 176 SQ. FT. 17 SQ. M. TOTAL: 2,505 SQ. FT. 233 SQ. M.

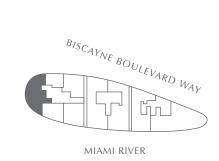


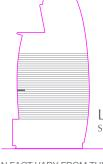












LEVEL 28 SOUTH ELEVATION



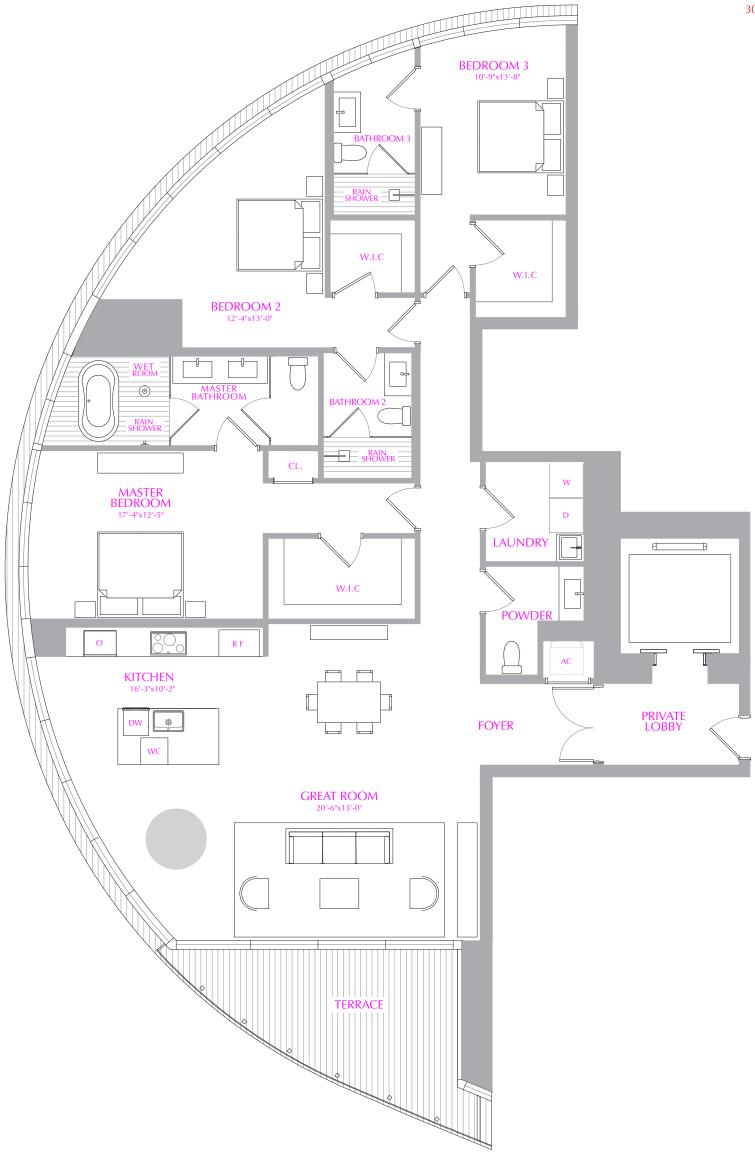
INTERIOR: 2,346 SQ. FT. 218 SQ. M. **EXTERIOR:** 178 SQ. FT. 16 SQ. M. TOTAL: 2,524 SQ. FT. 234 SQ. M.



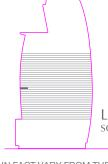












LEVEL 29 SOUTH ELEVATION



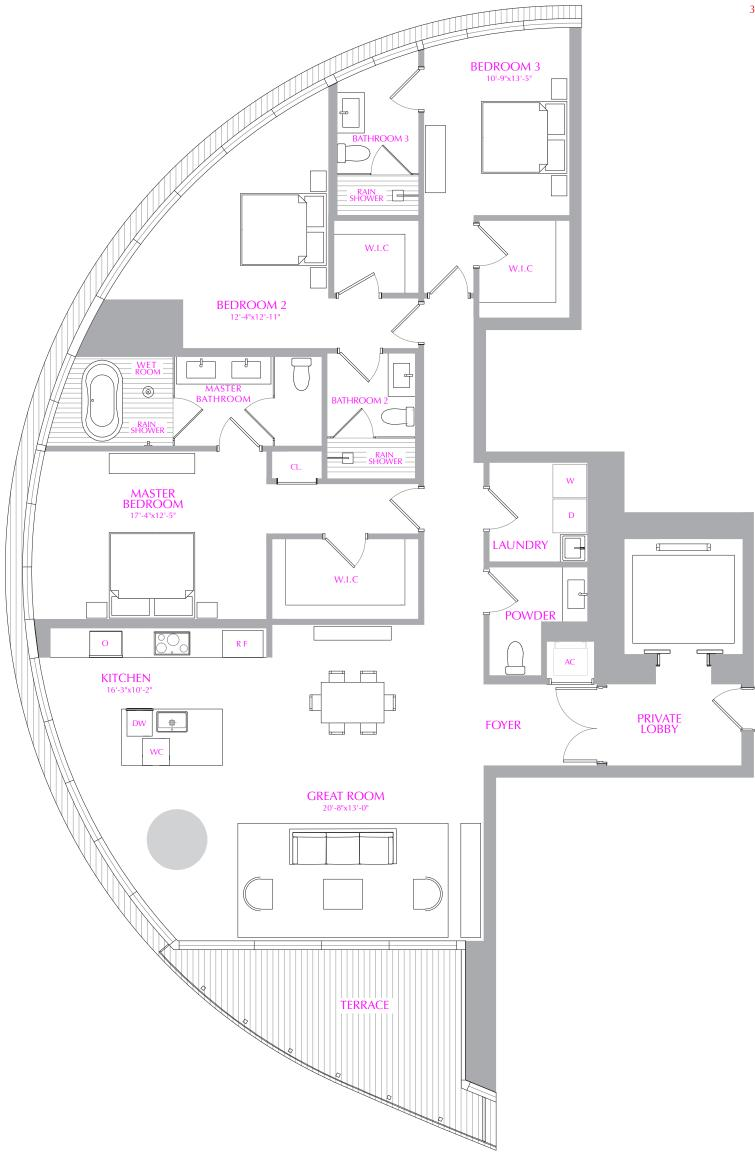
INTERIOR: 2,346 SQ. FT. 218 SQ. M. **EXTERIOR:** 178 SQ. FT. 16 SQ. M. TOTAL: 2,524 SQ. FT. 234 SQ. M.















LEVEL 30 SOUTH ELEVATION





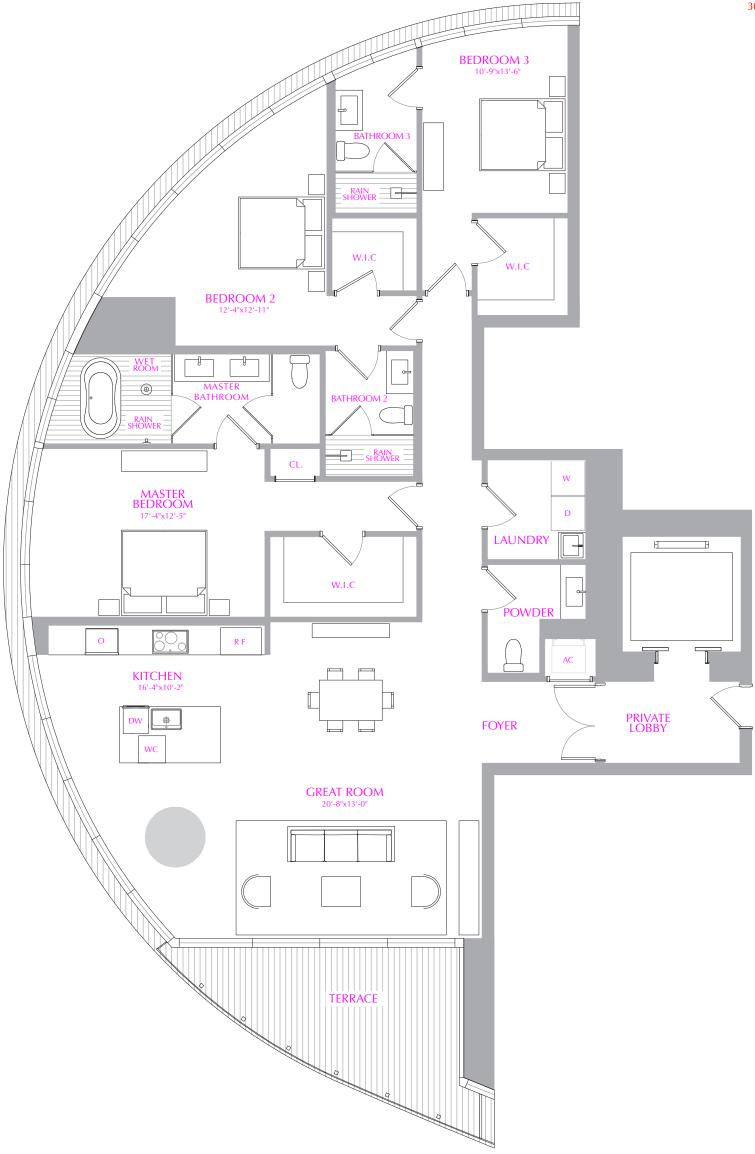
INTERIOR: 2,347 SQ. FT. 218 SQ. M. **EXTERIOR:** 178 SQ. FT. 17 SQ. M. 2,525 SQ. FT. 235 SQ. M. TOTAL:





300 BISCAYNE BOULEVARD WAY MIAMI









LEVEL 31 SOUTH ELEVATION

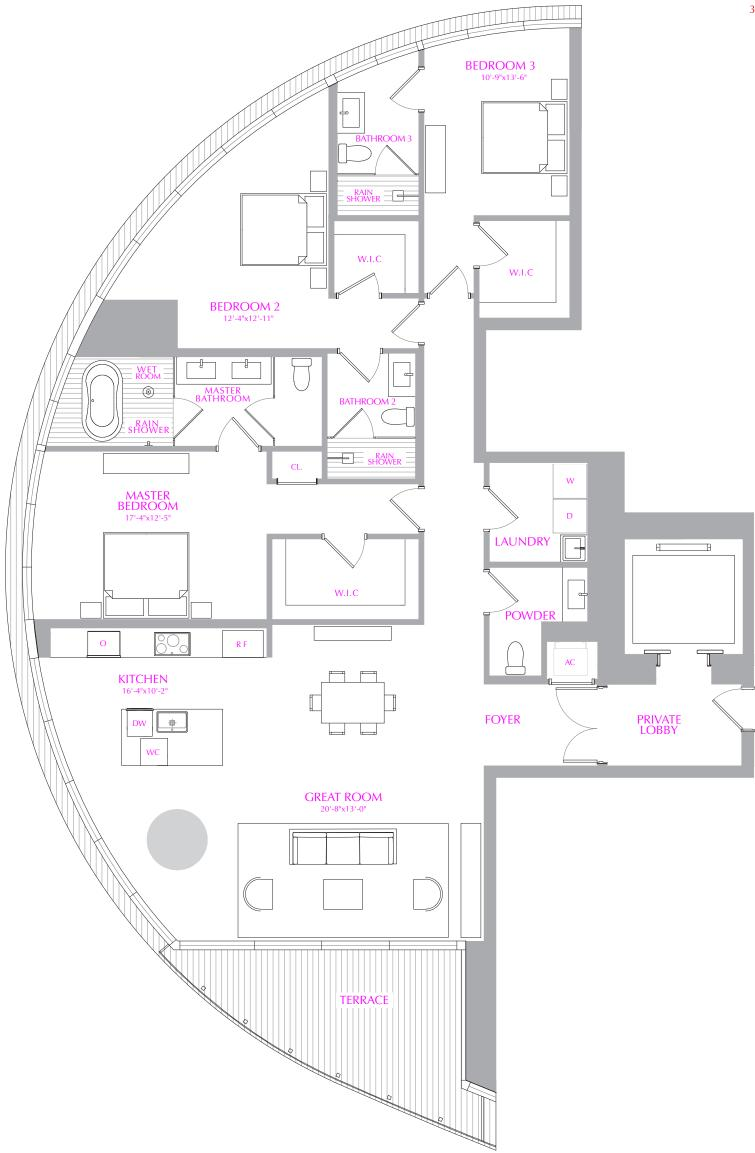
INTERIOR: 2,347 SQ. FT. 218 SQ. M. EXTERIOR: 178 SQ. FT. 17 SQ. M. TOTAL: 2,525 SQ. FT. 235 SQ. M.



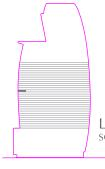












LEVEL 32 SOUTH ELEVATION





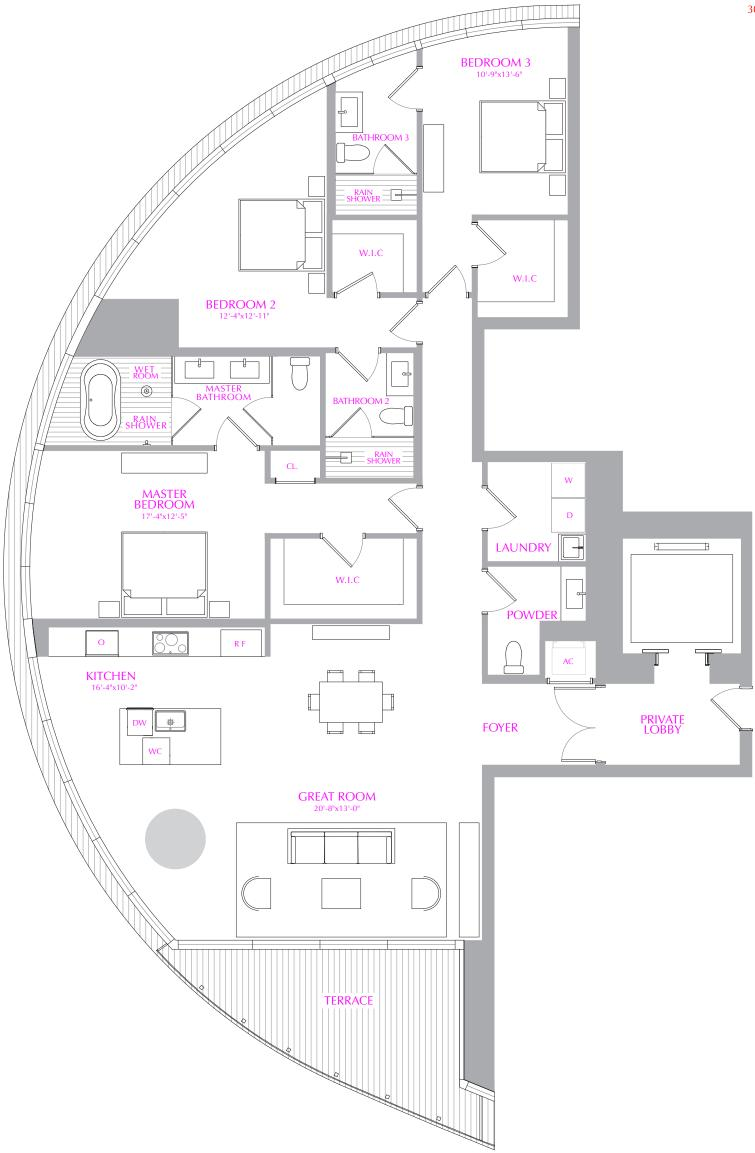
INTERIOR: 2,346 SQ. FT. 218 SQ. M. EXTERIOR: 178 SQ. FT. 16 SQ. M. TOTAL: 2,524 SQ. FT. 234 SQ. M.



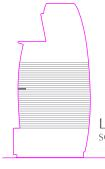


300 BISCAYNE BOULEVARD WAY M I A M I









LEVEL 33 SOUTH ELEVATION



STATED SQUARE FOOTAGES AND DIMENSIONS ARE MEASURED TO THE EXTERIOR BOUNDARIES OF THE EXTERIOR WALLS AND THE CENTERLINE OF INTERIOR DEMISING WALLS AND IN FACT VARY FROM THE SQUARE FOOTAGE AND DIMENSIONS THAT WOULD BE DETERMINED BY USING THE DESCRIPTION AND DEFINITION OF THE "UNIT" SET FORTH IN THE DECLARATION (WHICH GENERALLY ONLY INCLUDES THE INTERIOR AIRSPACE BETWEEN THE PERIMETER WALLS AND EXCLUDES ALL INTERIOR STRUCTURAL COMPONENTS AND OTHER COMMON ELEMENTS). THIS METHOD IS GENERALLY USED IN SALES MATERIALS AND IS PROVIDED TO ALLOW A PROSPECTIVE BUYER TO COMPARE THE UNITS WITH UNITS IN OTHER CONDOMINIUM PROJECTS THAT UTILIZE THE SAME METHOD. FOR YOUR REFERENCE, THE AREA OF THE UNIT, DETERMINED IN ACCORDANCE WITH THESE DEFINED UNIT BOUNDARIES, IS 4,369 SQ. FT. MEASUREMENTS OF ROOMS SET FORTH ON THIS FLOOR PLAN ARE GENERALLY TAKEN AT THE FARTHEST POINTS OF EACH GIVEN ROOM (AS IT THE ROOM WERE A PERFECT RECTANGLE), WITHOUT REGARD FOR ANY CUTOUTS OR VARIATIONS. ACCORDINGLY, THE AREA OF THE ACTUAL ROOM WILL TYPICALLY BE SMALLER THAN THE PRODUCT OBTAINED BY MULTIPLYING THE STATED LENGTH AND WIDTH. ALL DIMENSIONS ARE ESTIMATES WHICH WILL VARY WITH ACTUAL CONSTRUCTION, AND ALL FLOOR PLANS, SPECIFICATIONS AND OTHER DEVELOPMENT PLANS ARE SUBJECT TO CHANGE AND WILL NOT NECESSARILY ACCURATELY REFLECT THE FINAL PLANS AND SPECIFICATIONS FOR THE DEVELOPMENT.

ALL DEPUTIONS OF APPLIANCES. COLUMERS, SOFFITS, ELOOR COVERINGS AND OTHER MATTERS OF DETAIL INCIDINING WITHOUT LIMITATION. ITEMS OF FINISH AND DECORATION. ARE CONCEPTIVAL ONLY AND ARE NOT



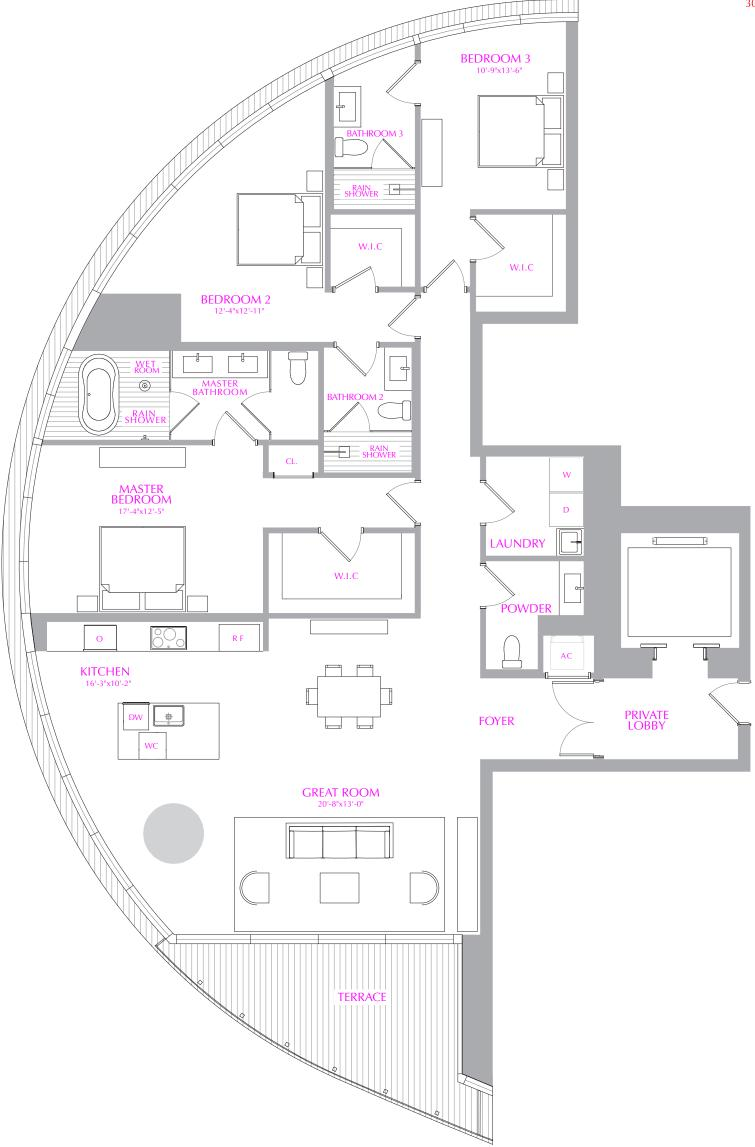
2,346 SQ. FT. 218 SQ. M. **INTERIOR: EXTERIOR:** 178 SQ. FT. 16 SQ. M. TOTAL: 2,524 SQ. FT. 234 SQ. M.



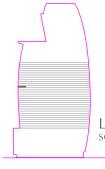


300 BISCAYNE BOULEVARD WAY MIAMI









LEVEL 34 SOUTH ELEVATION



STATED SQUARE FOOTAGES AND DIMENSIONS ARE MEASURED TO THE EXTERIOR BOUNDARIES OF THE EXTERIOR WALLS AND THE CENTERLINE OF INTERIOR DEMISING WALLS AND IN FACT VARY FROM THE SQUARE FOOTAGE AND DIMENSIONS THAT WOULD BE DETERMINED BY USING THE DESCRIPTION AND DEFINITION OF THE "UNIT" SET FORTH IN THE DECLARATION (WHICH GENERALLY ONLY INCLUDES THE INTERIOR AIRSPACE BETWEEN THE PRIMETER WALLS AND EXCLUDES ALL INTERIOR STRUCTURAL COMPONENTS AND OTHER COMMON ELEMENTS). THIS METHOD IS GENERALLY USED IN SALES MATERIALS AND IS PROVIDED TO ALLOW A PROSPECTIVE BUYER TO COMPARE THE UNITS IN OTHER CONDOMINIUM PROJECTS THAT UTILIZE THE SAME METHOD. FOR YOUR REFERENCE, THE AREA OF THE UNIT, DETERMINED IN ACCORDANCE WITH THESE DEFINED UNIT BOUNDARIES, IS 4,369 SQ. FT. MEASUREMENTS OF ROOMS SET FORTH ON THIS FLOOR PLAN ARE GENERALLY TAKEN AT THE FARTHEST POINTS OF EACH GIVEN ROOM WERE A PERFECT RECTANGLE), WITHOUT REGARD FOR ANY CUTOUTS OR VARIATIONS. ACCORDINGLY, THE AREA OF THE ACTUAL ROOM WILL TYPICALLY BE SMALLER THAN THE PRODUCT OBTAINED BY MULTIPLYING THE STATED LENGTH AND WIDTH. ALL DIMENSIONS ARE ESTIMATES WHICH WILL VARY WITH ACTUAL CONSTRUCTION, AND ALL FLOOR PLANS, SPECIFICATIONS AND OTHER MATTERS OF DETAIL INCLUDING WITHOUT LIMITATION ITEMS OF FINISH AND DECORATION. ARE CONCEPTIAL ONLY AND ARE NOT



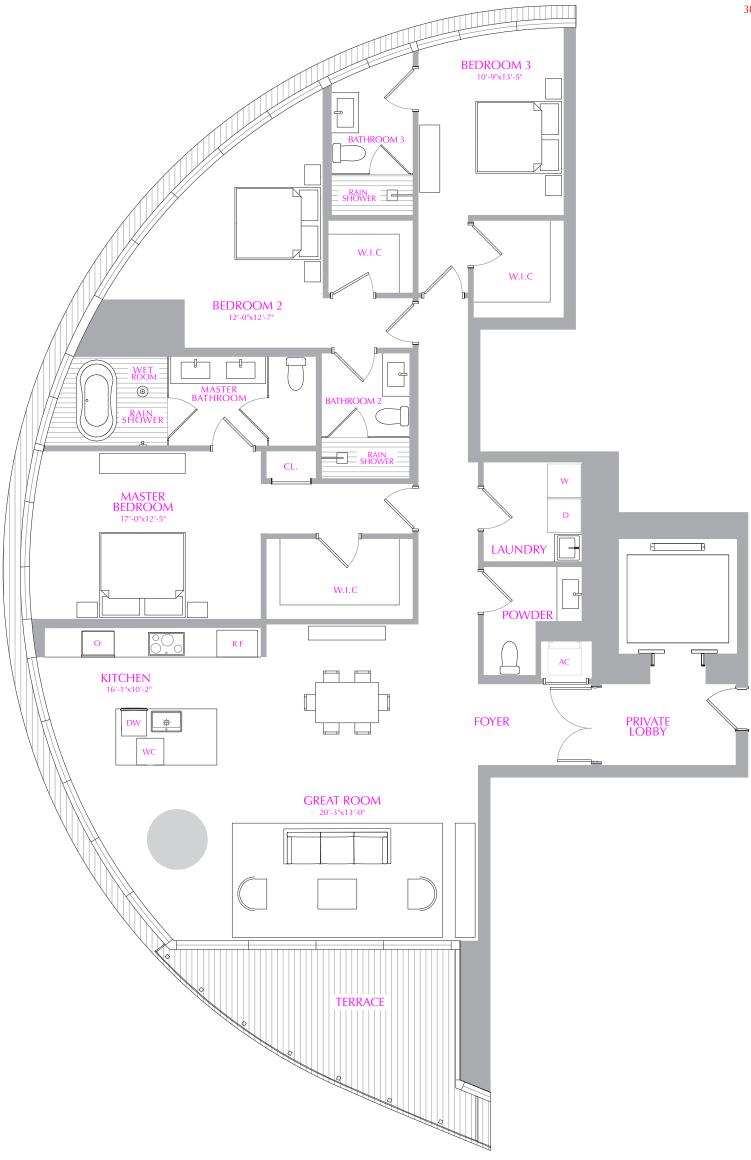
INTERIOR: 2,328 SQ. FT. 216 SQ. M. 178 SQ. FT. 17 SQ. M. **EXTERIOR:** TOTAL: 2,506 SQ. FT. 233 SQ. M.



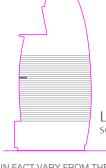


300 BISCAYNE BOULEVARD WAY MIAMI









LEVEL 35 SOUTH ELEVATION



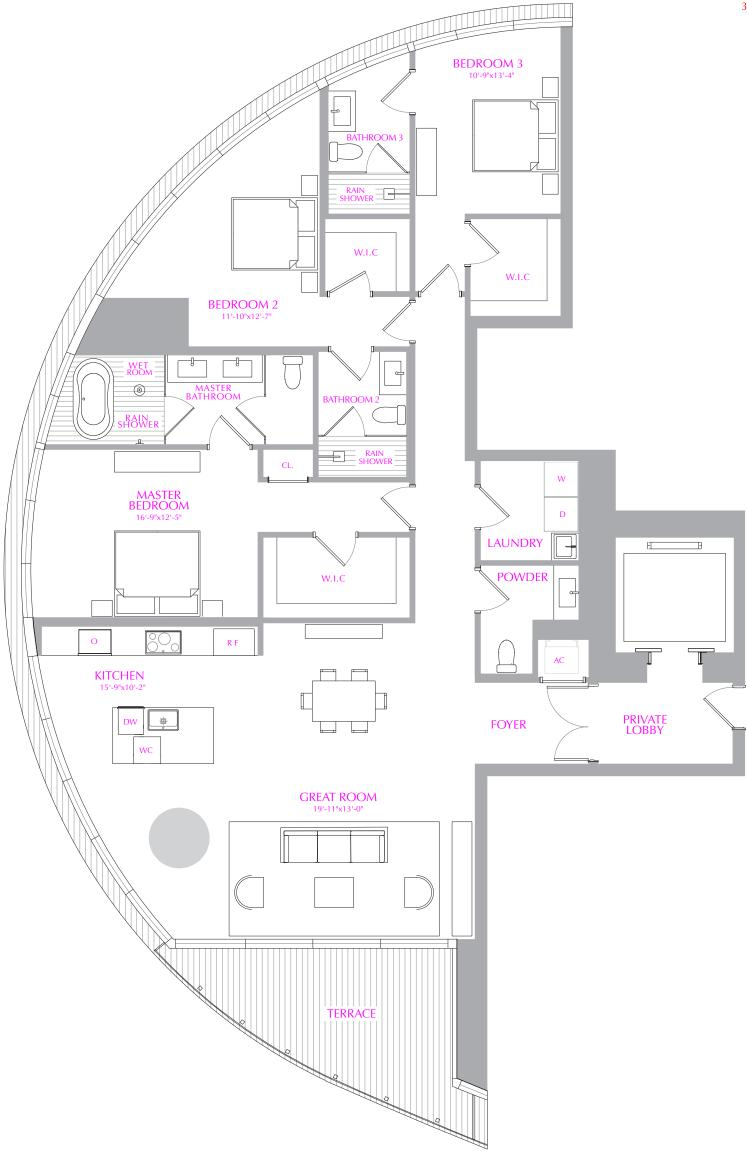
2,307 SQ. FT. 214 SQ. M. **INTERIOR: EXTERIOR:** 176 SQ. FT. 17 SQ. M. TOTAL: 2,483 SQ. FT. 231 SQ. M.





300 BISCAYNE BOULEVARD WAY MIAMI









LEVEL 36 SOUTH ELEVATION



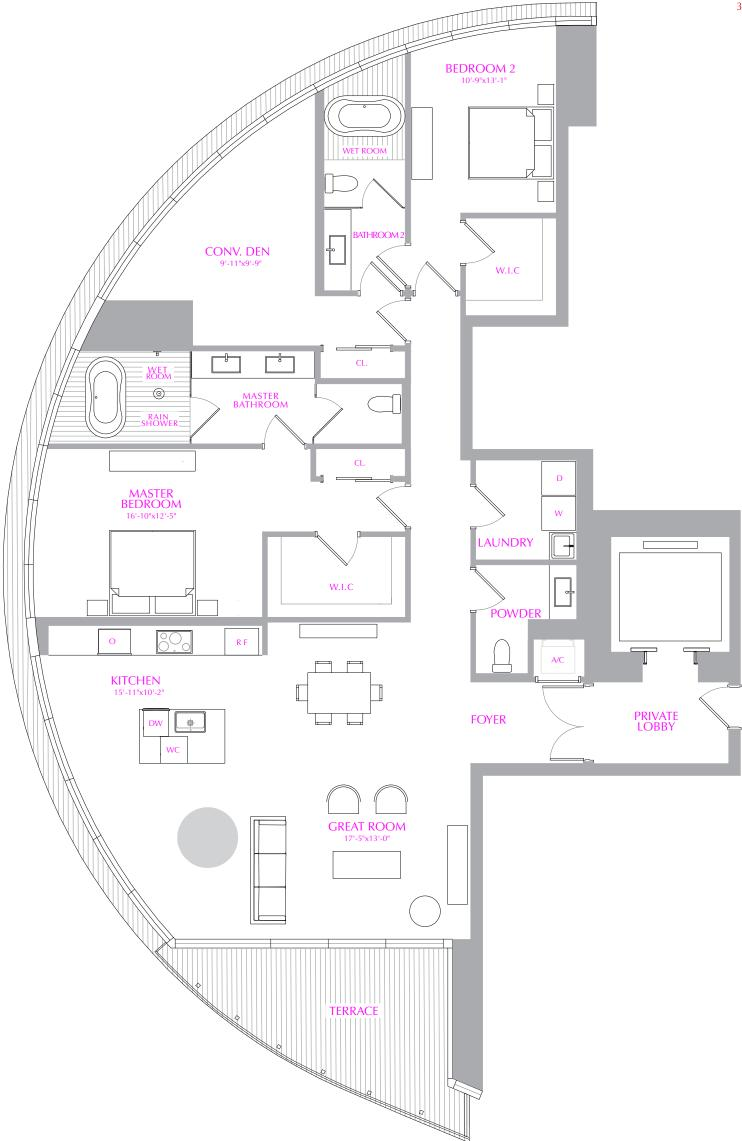
2,268 SQ. FT. 211 SQ. M. **INTERIOR: EXTERIOR:** 172 SQ. FT. 16 SQ. M. TOTAL: 2,440 SQ. FT. 227 SQ. M.















LEVEL 37 SOUTH ELEVATION



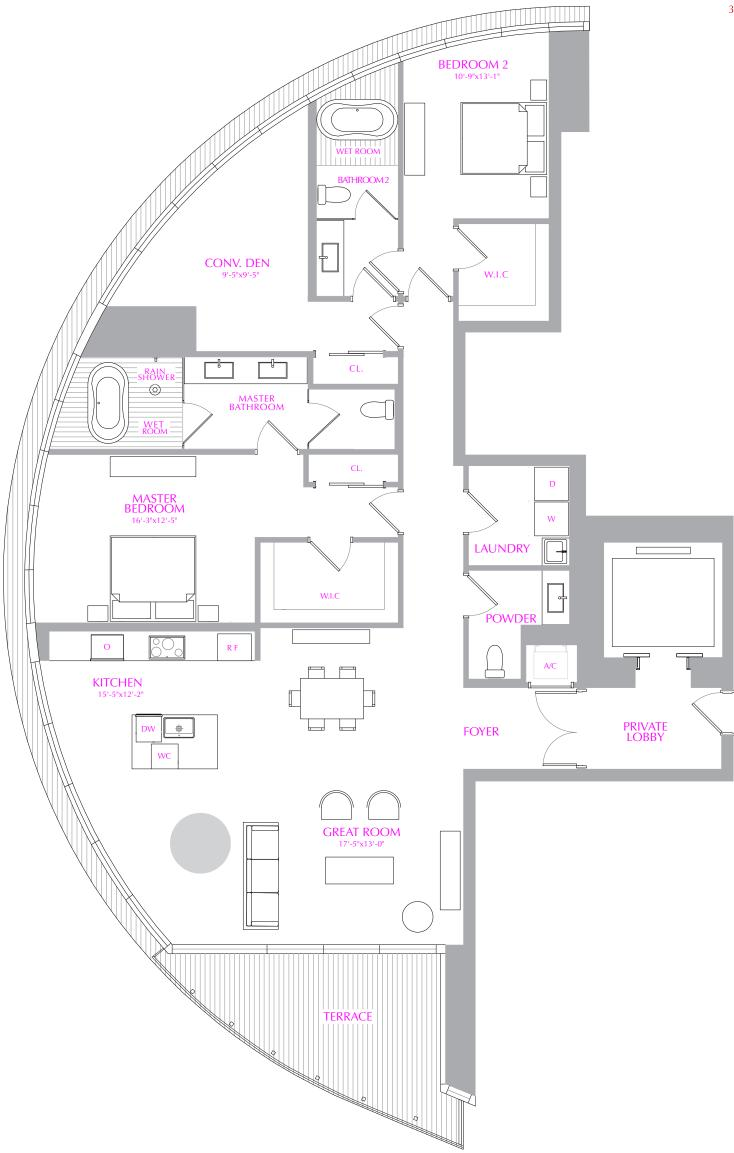
INTERIOR: 2,228 SQ. FT. 207 SQ. M. EXTERIOR: 170 SQ. FT. 16 SQ. M. TOTAL: 2,398 SQ. FT. 223 SQ. M.



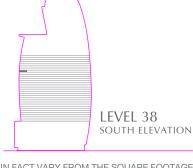














STATED SQUARE FOOTAGES AND DIMENSIONS ARE MEASURED TO THE EXTERIOR BOUNDARIES OF THE EXTERIOR WALLS AND THE CENTERLINE OF INTERIOR DEMISING WALLS AND IN FACT VARY FROM THE SQUARE FOOTAGE AND DIMENSIONS THAT WOULD BE DETERMINED BY USING THE DESCRIPTION AND DEFINITION OF THE "UNIT" SET FORTH IN THE DECLARATION (WHICH GENERALLY ONLY INCLUDES THE INTERIOR AIRSPACE BETWEEN THE PERIMETER WALLS AND EXCLUDES ALL INTERIOR STRUCTURAL COMPONENTS AND OTHER COMMON ELEMENTS). THIS METHOD IS GENERALLY USED IN SALES MATERIALS AND IS PROVIDED TO ALLOW A PROSPECTIVE BUYER TO COMPARE THE UNITS WITH UNITS IN OTHER CONDOMINIUM PROJECTS THAT UTILIZE THE SAME METHOD. FOR YOUR REFERENCE, THE AREA OF THE UNIT, DETERMINED IN ACCORDANCE WITH THESE DEFINED UNIT BOUNDARIES, IS 4,369 SQ. FT. MEASUREMENTS OF ROOMS SET FORTH ON THIS FLOOR PLAN ARE GENERALLY TAKEN AT THE FARTHEST POINTS OF EACH GIVEN ROOM (AS IT THE ROOM WERE A PERFECT RECTANGLE), WITHOUT REGARD FOR ANY CUTOUTS OR VARIATIONS. ACCORDINGLY, THE AREA OF THE ACTUAL ROOM WILL TYPICALLY BE SMALLER THAN THE PRODUCT OBTAINED BY MULTIPLYING THE STATED LENGTH AND WIDTH. ALL DIMENSIONS ARE ESTIMATES WHICH WILL VARY WITH ACTUAL CONSTRUCTION, AND ALL FLOOR PLANS, SPECIFICATIONS AND OTHER DEVELOPMENT PLANS ARE SUBJECT TO CHANGE AND WILL NOT NECESSARILY ACCURATELY REFLECT THE FINAL PLANS AND SPECIFICATIONS FOR THE DEVELOPMENT.

ALL DEPUTIONS OF APPLIANCES. COLUMERS, SOFFITS, ELOOR COVERINGS AND OTHER MATTERS OF DETAIL INCIDINING WITHOUT LIMITATION. ITEMS OF FINISH AND DECORATION. ARE CONCEPTIVAL ONLY AND ARE NOT

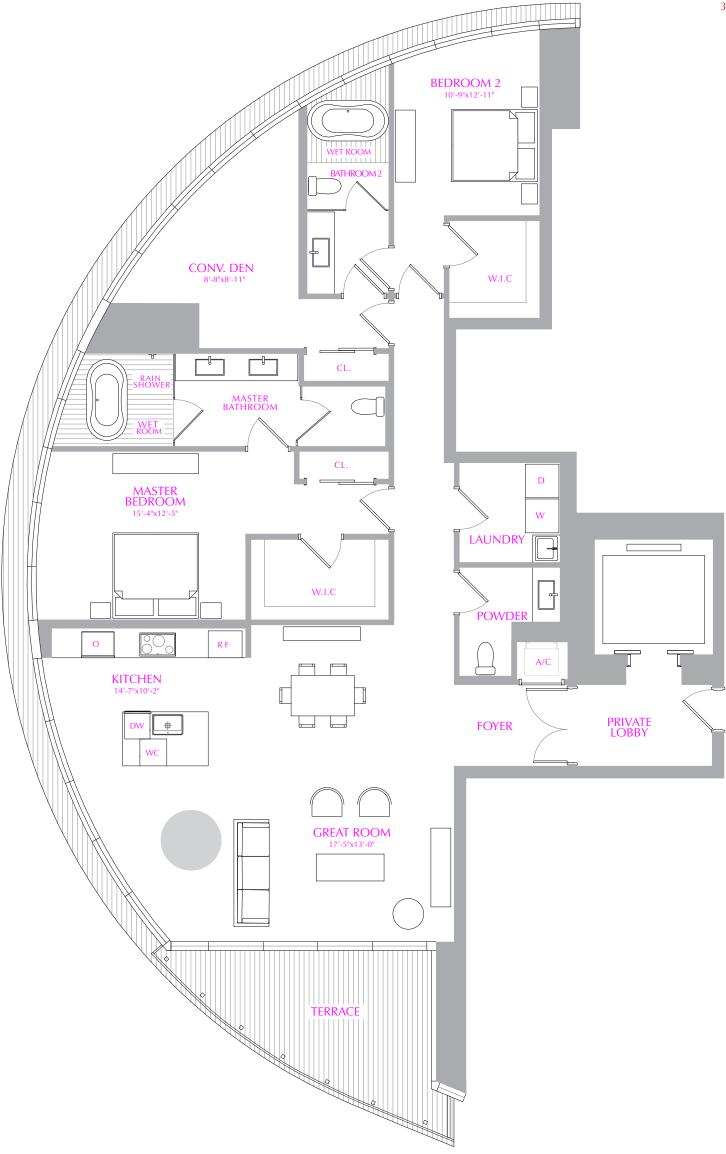
INTERIOR: 2,169 SQ. FT. 201 SQ. M. EXTERIOR: 169 SQ. FT. 16 SQ. M. TOTAL: 2,338 SQ. FT. 217 SQ. M.





at ______ at _____ 300 BISCAYNE BOULEVARD WAY M I A M I









LEVEL 39 SOUTH ELEVATION



STATED SQUARE FOOTAGES AND DIMENSIONS ARE MEASURED TO THE EXTERIOR BOUNDARIES OF THE EXTERIOR WALLS AND THE CENTERLINE OF INTERIOR DEMISING WALLS AND IN FACT VARY FROM THE SQUARE FOOTAGE AND DIMENSIONS THAT WOULD BE DETERMINED BY USING THE DESCRIPTION AND DEFINITION OF THE "UNIT" SET FORTH IN THE DECLARATION (WHICH GENERALLY ONLY INCLUDES THE INTERIOR AIRSPACE BETWEEN THE PERIMETER WALLS AND EXCLUDES ALL INTERIOR STRUCTURAL COMPONENTS AND OTHER COMMON ELEMENTS). THIS METHOD IS GENERALLY USED IN SALES MATERIALS AND IS PROVIDED TO ALLOW A PROSPECTIVE BUYER TO COMPARE THE UNITS WITH UNITS IN OTHER CONDOMINIUM PROJECTS THAT UTILIZE THE SAME METHOD. FOR YOUR REFERENCE, THE AREA OF THE UNIT, DETERMINED IN ACCORDANCE WITH THESE DEFINED UNIT BOUNDARIES, IS 4,369 SQ. FT. MEASUREMENTS OF ROOMS SET FORTH ON THIS FLOOR PLAN ARE GENERALLY TAKEN AT THE FARTHEST POINTS OF EACH GIVEN ROOM (AS IT THE ROOM WERE A PERFECT RECTANGLE), WITHOUT REGARD FOR ANY CUTOUTS OR VARIATIONS. ACCORDINGLY, THE AREA OF THE ACTUAL ROOM WILL TYPICALLY BE SMALLER THAN THE PRODUCT OBTAINED BY MULTIPLYING THE STATED LENGTH AND WIDTH. ALL DIMENSIONS ARE ESTIMATES WHICH WILL VARY WITH ACTUAL CONSTRUCTION, AND ALL FLOOR PLANS, SPECIFICATIONS AND OTHER DEVELOPMENT PLANS ARE SUBJECT TO CHANGE AND WILL NOT NECESSARILY ACCURATELY REFLECT THE FINAL PLANS AND SPECIFICATIONS FOR THE DEVELOPMENT.

ALL DEPUTIONS OF APPLIANCES. COLUMERS, SOFFITS, ELOOR COVERINGS AND OTHER MATTERS OF DETAIL INCIDINING WITHOUT LIMITATION. ITEMS OF FINISH AND DECORATION. ARE CONCEPTIVAL ONLY AND ARE NOT

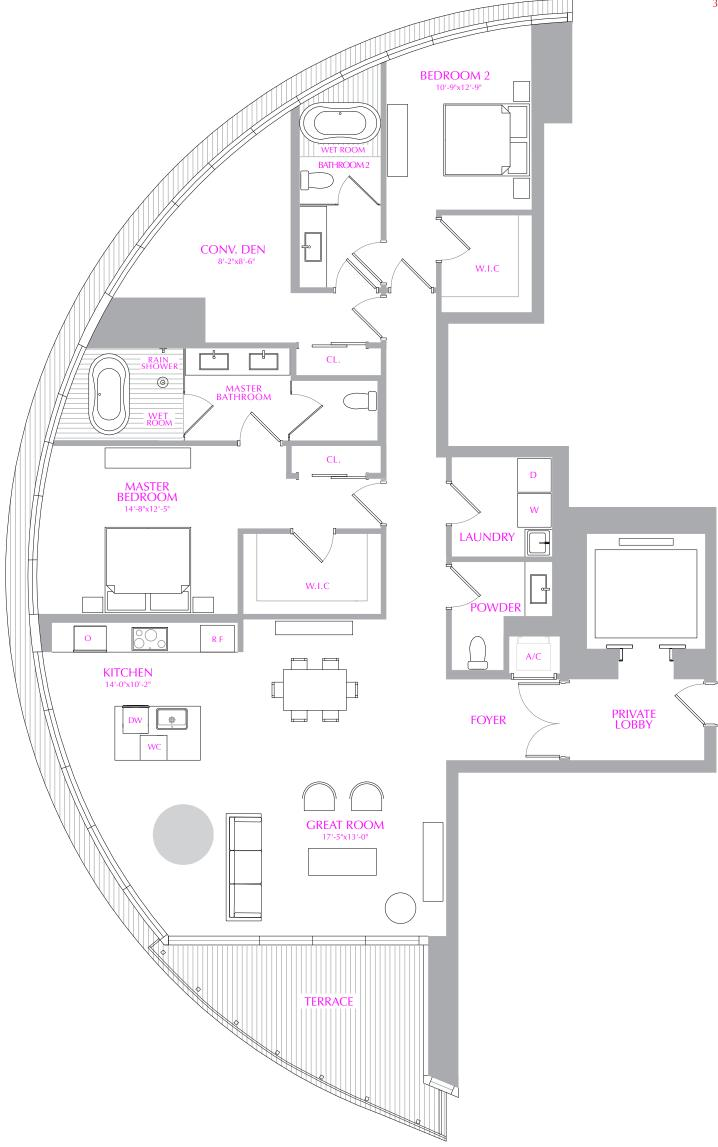
INTERIOR: 2,126 SQ. FT. 197 SQ. M. **EXTERIOR:** 166 SQ. FT. 16 SQ. M. TOTAL: 2,292 SQ. FT. 213 SQ. M.





300 BISCAYNE BOULEVARD WAY MIAMI









LEVEL 40 SOUTH ELEVATION

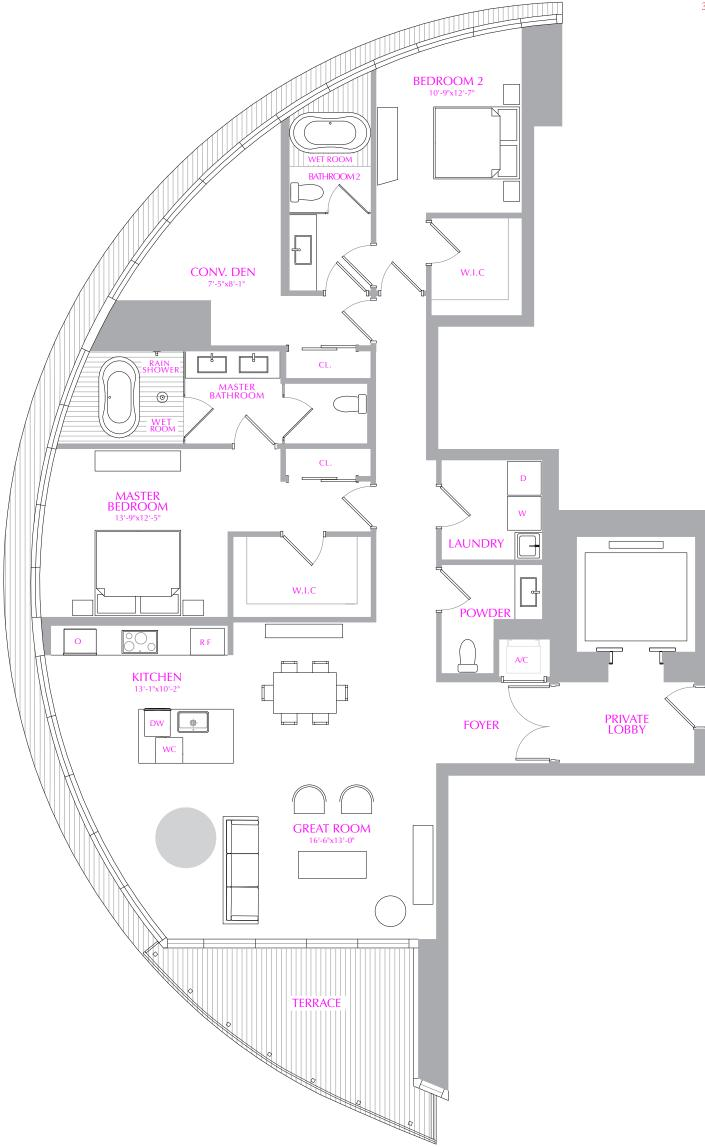
INTERIOR: 2,059 SQ. FT. 191 SQ. M. **EXTERIOR:** 162 SQ. FT. 15 SQ. M. TOTAL: 2,221 SQ. FT. 206 SQ. M.















LEVEL 41 SOUTH ELEVATION



INTERIOR: 2,414 SQ. FT. 224 SQ. M. EXTERIOR: 154 SQ. FT. 15 SQ. M. TOTAL: 2,568 SQ. FT. 239 SQ. M.







STATED SQUARE FOOTAGES AND DIMENSIONS ARE MEASURED TO THE EXTERIOR BOUNDARIES OF THE EXTERIOR WALLS AND THE CENTERLINE OF INTERIOR DEMISING WALLS AND IN FACT VARY FROM THE SQUARE FOOTAGE AND DIMENSIONS THAT WOULD BE DETERMINED BY USING THE DESCRIPTION AND DEFINITION OF THE "UNIT" SET FORTH IN THE DECLARATION (WHICH GENERALLY ONLY INCLUDES THE INTERIOR AIRSPACE BETWEEN THE PERIMETER WALLS AND EXCLUDES ALL INTERIOR STRUCTURAL COMPONENTS AND OTHER COMMON ELEMENTS). THIS METHOD IS GENERALLY USED IN SALES MATERIALS AND IS PROVIDED TO ALLOW A PROSPECTIVE BUYER TO COMPARE THE UNITS WITH UNITS IN OTHER CONDOMINIUM PROJECTS THAT UTILIZE THE SAME METHOD. FOR YOUR REFERENCE, THE AREA OF THE UNIT, DETERMINED IN ACCORDANCE WITH THESE DEFINED UNIT BOUNDARIES, IS 4,369 SQ. FT. MEASUREMENTS OF ROOMS SET FORTH ON THIS FLOOR PLAN ARE GENERALLY TAKEN AT THE FARTHEST POINTS OF EACH GIVEN ROOM (AS IF THE ROOM WERE A PERFECT RECTANGLE), WITHOUT REGARD FOR ANY CUTOUTS OR VARIATIONS. ACCORDINGLY, THE AREA OF THE ACTUAL ROOM WILL TYPICALLY BE SMALLER THAN THE PRODUCT OBTAINED BY MULTIPLYING THE STATED LENGTH AND WIDTH. ALL DIMENSIONS ARE ESTIMATES WHICH WILL VARY WITH ACTUAL CONSTRUCTION, AND ALL FLOOR PLANS, SPECIFICATIONS AND OTHER DEVELOPMENT PLANS ARE SUBJECT TO CHANGE AND WILL NOT NECESSARILY ACCURATELY REFLECT THE FINAL PLANS AND SPECIFICATIONS FOR THE DEVELOPMENT.

ALL DEPOCIPONS OF APPLIANCES. COLUMERS, SOFFITS, ELOOR COVERINGS AND OTHER MATTERS OF DETAIL INCLUDING WITHOUT LIMITATION. ITEMS OF FINISH AND DECORATION. ARE CONCEPTIVAL ONLY AND ARE NOT

BISCAYNE BOULEVARD WAY

MIAMI RIVER

LEVEL 42 SOUTH ELEVATION

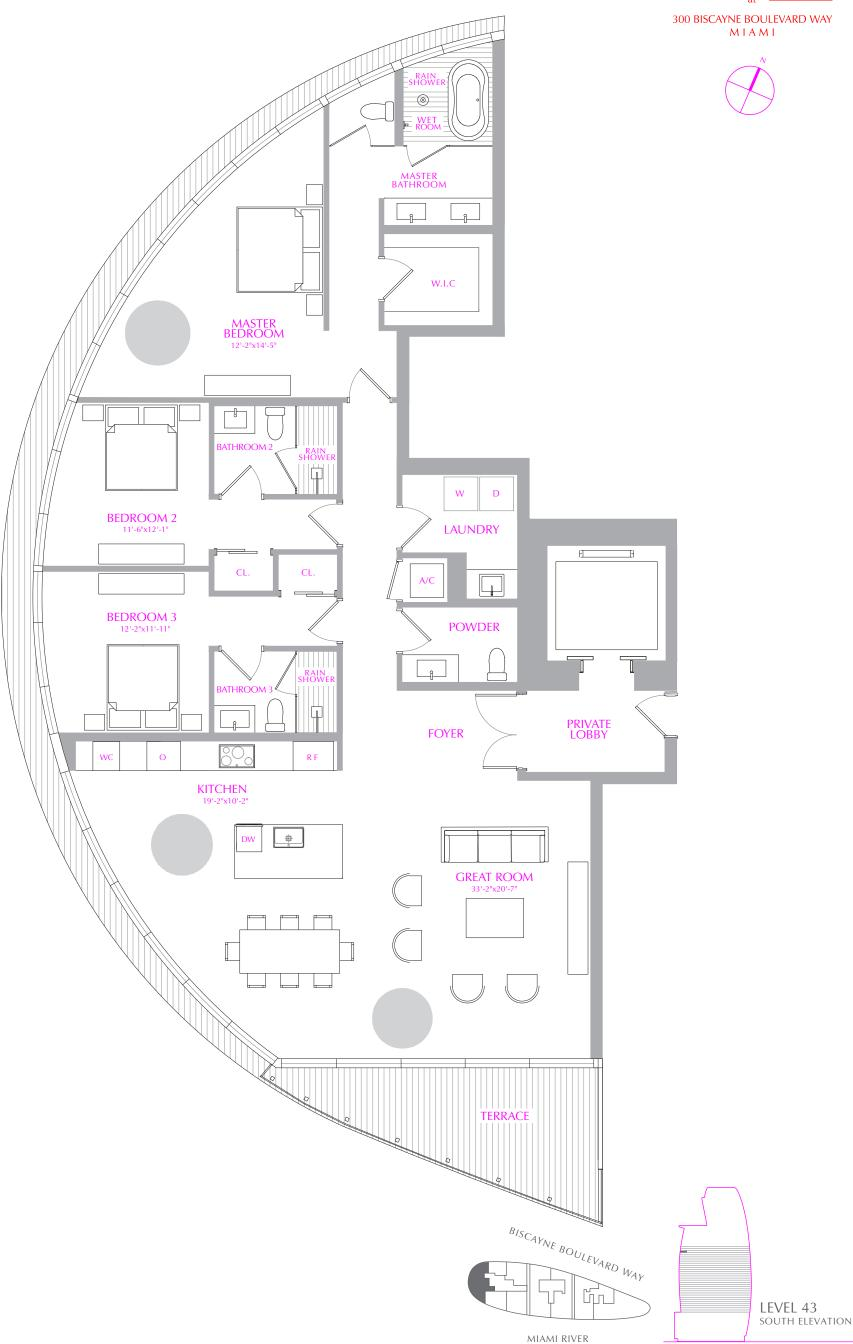


INTERIOR: 2,316 SQ. FT. 215 SQ. M. **EXTERIOR:** 152 SQ. FT. 14 SQ. M. 2,468 SQ. FT. 229 SQ. M. TOTAL:



RESIDENCES

300 BISCAYNE BOULEVARD WAY





STATED SQUARE FOOTAGES AND DIMENSIONS ARE MEASURED TO THE EXTERIOR BOUNDARIES OF THE EXTERIOR WALLS AND THE CENTERLINE OF INTERIOR DEMISING WALLS AND IN FACT VARY FROM THE SQUARE FOOTAGE AND DIMENSIONS THAT WOULD BE DETERMINED BY USING THE DESCRIPTION AND DEFINITION OF THE "UNIT" SET FORTH IN THE DECLARATION (WHICH GENERALLY ONLY INCLUDES THE INTERIOR AIRSPACE BETWEEN THE PERIMETER WALLS AND EXCLUDES ALL INTERIOR STRUCTURAL COMPONENTS AND OTHER COMMON ELEMENTS). THIS METHOD IS GENERALLY USED IN SALES MATERIALS AND IS PROVIDED TO ALLOW A PROSPECTIVE BUYER TO COMPARE THE UNITS WITH UNITS IN OTHER CONDOMINIUM PROJECTS THAT UTILIZE THE SAME METHOD. FOR YOUR REFERENCE, THE AREA OF THE UNIT, DETERMINED IN ACCORDANCE WITH THESE DEFINED UNIT BOUNDARIES, IS 4,369 SQ. FT. MEASUREMENTS OF ROOMS SET FORTH ON THIS FLOOR PLAN ARE GENERALLY TAKEN AT THE FARTHEST POINTS OF EACH GIVEN ROOM (AS IF THE ROOM WERE A PERFECT RECTANGLE), WITHOUT REGARD FOR ANY CUTOUTS OR VARIATIONS. ACCORDINGLY, THE AREA OF THE ACTUAL ROOM WILL TYPICALLY BE SMALLER THAN THE PRODUCT OBTAINED BY MULTIPLYING THE STATED LENGTH AND WIDTH. ALL DIMENSIONS ARE ESTIMATES WHICH WILL VARY WITH ACTUAL CONSTRUCTION, AND ALL FLOOR PLANS, SPECIFICATIONS AND OTHER DEVELOPMENT PLANS ARE SUBJECT TO CHANGE AND WILL NOT NECESSARILY ACCURATELY REFLECT THE FINAL PLANS AND SPECIFICATIONS FOR THE DEVELOPMENT.

ALL DEPUTIONS OF APPLIANCES. COLUMERS, SOFFITS, ELOOR COVERINGS AND OTHER MATTERS OF DETAIL INCLUDING WITHOUT LIMITATION. ITEMS OF FINISH AND DECORATION, ARE CONCEPTIVAL ONLY AND ARE NOT

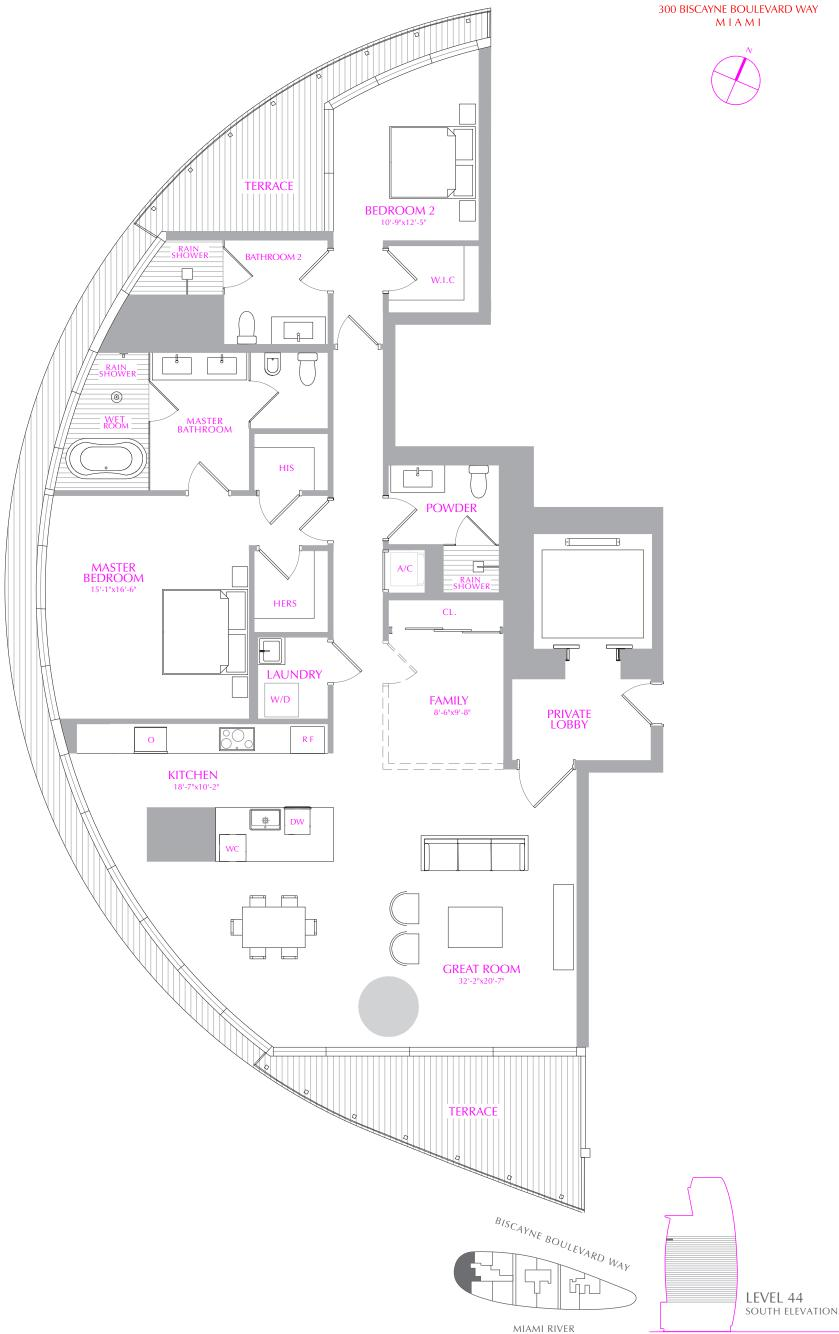
2 BEDROOMS 3 BATHROOMS **FAMILY**

INTERIOR: 2,133 SQ. FT. 198 SQ. M. **EXTERIOR:** 250 SQ. FT. 23 SQ. M. TOTAL: 2,383 SQ. FT. 221 SQ. M.





300 BISCAYNE BOULEVARD WAY





STATED SQUARE FOOTAGES AND DIMENSIONS ARE MEASURED TO THE EXTERIOR BOUNDARIES OF THE EXTERIOR WALLS AND THE CENTERLINE OF INTERIOR DEMISING WALLS AND IN FACT VARY FROM THE SQUARE FOOTAGE AND DIMENSIONS THAT WOULD BE DETERMINED BY USING THE DESCRIPTION AND DEFINITION OF THE "UNIT" SET FORTH IN THE DECLARATION (WHICH GENERALLY ONLY INCLUDES THE INTERIOR AIRSPACE BETWEEN THE PERIMETER WALLS AND EXCLUDES ALL INTERIOR STRUCTURAL COMPONENTS AND OTHER COMMON ELEMENTS). THIS METHOD IS GENERALLY USED IN SALES MATERIALS AND IS PROVIDED TO ALLOW A PROSPECTIVE BUYER TO COMPARE THE UNITS WITH UNITS IN OTHER CONDOMINIUM PROJECTS THAT UTILIZE THE SAME METHOD. FOR YOUR REFERENCE, THE AREA OF THE UNIT, DETERMINED IN ACCORDANCE WITH THESE DEFINED UNIT BOUNDARIES, IS 4,369 SQ. FT. MEASUREMENTS OF ROOMS SET FORTH ON THIS FLOOR PLAN ARE GENERALLY TAKEN AT THE FARTHEST POINTS OF EACH GIVEN ROOM (AS IF THE ROOM WERE A PERFECT RECTANGLE), WITHOUT REGARD FOR ANY CUTOUTS OR VARIATIONS. ACCORDINGLY, THE AREA OF THE ACTUAL ROOM WILL TYPICALLY BE SMALLER THAN THE PRODUCT OBTAINED BY MULTIPLYING THE STATED LENGTH AND WIDTH. ALL DIMENSIONS ARE ESTIMATES WHICH WILL VARY WITH ACTUAL CONSTRUCTION, AND ALL FLOOR PLANS, SPECIFICATIONS AND OTHER DEVELOPMENT PLANS ARE SUBJECT TO CHANGE AND WILL NOT NECESSARILY ACCURATELY REFLECT THE FINAL PLANS AND SPECIFICATIONS FOR THE DEVELOPMENT.

ALL DEPUTIONS OF APPLIANCES. COLUMERS, SOFFITS, ELOOR COVERINGS AND OTHER MATTERS OF DETAIL INCLUDING WITHOUT LIMITATION. ITEMS OF FINISH AND DECORATION, ARE CONCEPTIVAL ONLY AND ARE NOT

2 BEDROOMS 3 BATHROOMS **FAMILY**

INTERIOR: 2,059 SQ. FT. 191 SQ. M. 232 SQ. FT. 22 SQ. M. **EXTERIOR:** 2,291 SQ. FT. 213 SQ. M. TOTAL:









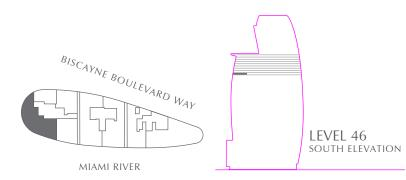


2,652 SQ. FT. 246 SQ. M. **INTERIOR: EXTERIOR:** 301 SQ. FT. 28 SQ. M. TOTAL: 2,953 SQ. FT. 274 SQ. M.









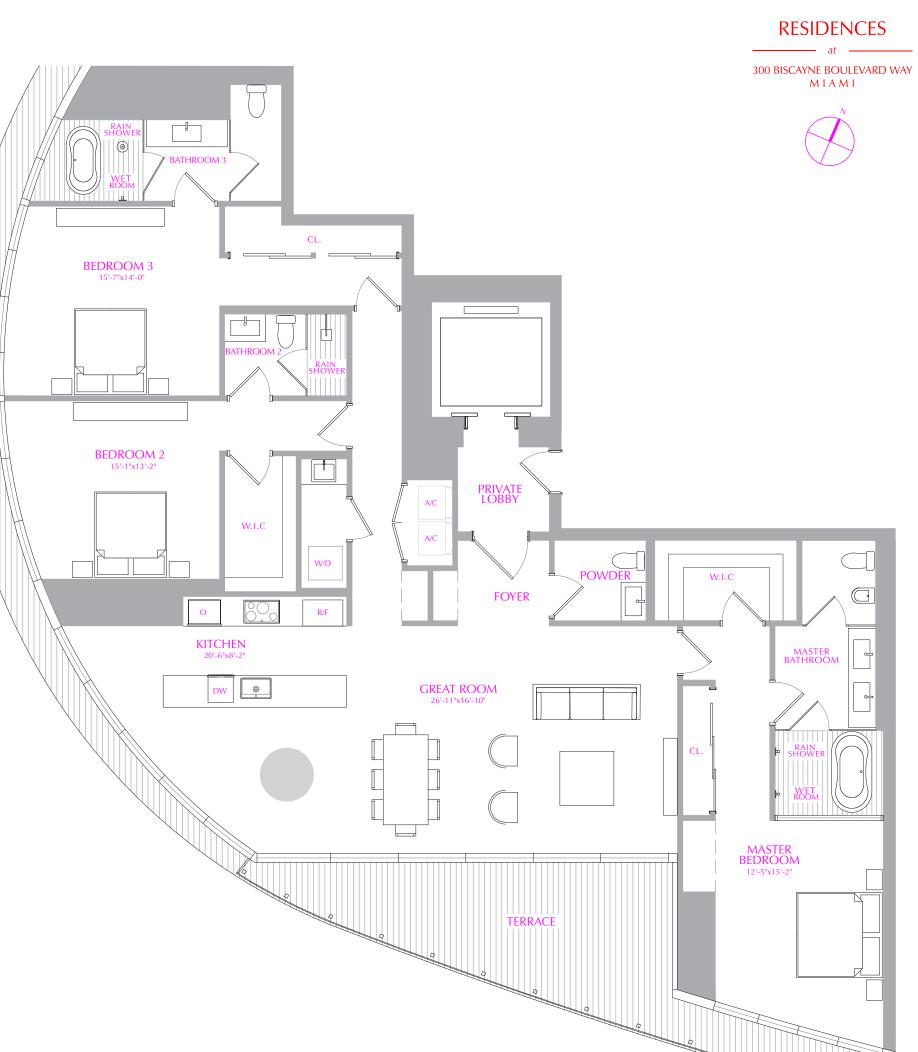


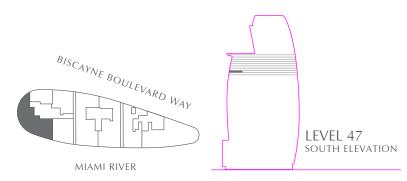
STATED SQUARE FOOTAGES AND DIMENSIONS ARE MEASURED TO THE EXTERIOR BOUNDARIES OF THE EXTERIOR WALLS AND THE CENTERLINE OF INTERIOR DEMISING WALLS AND IN FACT VARY FROM THE SQUARE FOOTAGE AND DIMENSIONS THAT WOULD BE DETERMINED BY USING THE DESCRIPTION AND DEFINITION OF THE "UNIT" SET FORTH IN THE DECLARATION (WHICH GENERALLY ONLY INCLUDES THE INTERIOR AIRSPACE BETWEEN THE PRIMETER WALLS AND EXCLUDES ALL INTERIOR STRUCTURAL COMPONENTS AND OTHER COMMON ELEMENTS). THIS METHOD IS GENERALLY USED IN SALES MATERIALS AND IS PROVIDED TO ALLOW A PROSPECTIVE BUYER TO COMPARE THE UNITS IN OTHER CONDOMINIUM PROJECTS THAT UTILIZE THE SAME METHOD. FOR YOUR REFERENCE, THE AREA OF THE UNIT, DETERMINED IN ACCORDANCE WITH THESE DEFINED UNIT BOUNDARIES, IS 4,369 SQ. FT. MEASUREMENTS OF ROOMS SET FORTH ON THIS FLOOR PLAN ARE GENERALLY TAKEN AT THE FARTHEST POINTS OF EACH GIVEN ROOM (AS IF THE ROOM WERE A PERFECT RECTANGLE), WITHOUT REGARD FOR ANY CUTOUTS OR VARIATIONS. ACCORDINGLY, THE AREA OF THE ACTUAL ROOM WILL TYPICALLY BE SMALLER THAN THE PRODUCT OBTAINED BY MULTIPLYING THE STATED LENGTH AND WIDTH. ALL DIMENSIONS ARE ESTIMATES WHICH WILL VARY WITH ACTUAL CONSTRUCTION, AND ALL FLOOR PLANS, SPECIFICATIONS AND OTHER MATTERS OF DETAIL, INCLUDING, WITHOUT LIMITATION, ITEMS OF FINISH AND DECORATION, ARE CONCEPTIAL ONLY AND ARE CONCEPTIAL.



INTERIOR: 2,564 SQ. FT. 238 SQ. M. **EXTERIOR:** 298 SQ. FT. 28 SQ. M. TOTAL: 2,862 SQ. FT. 266 SQ. M.









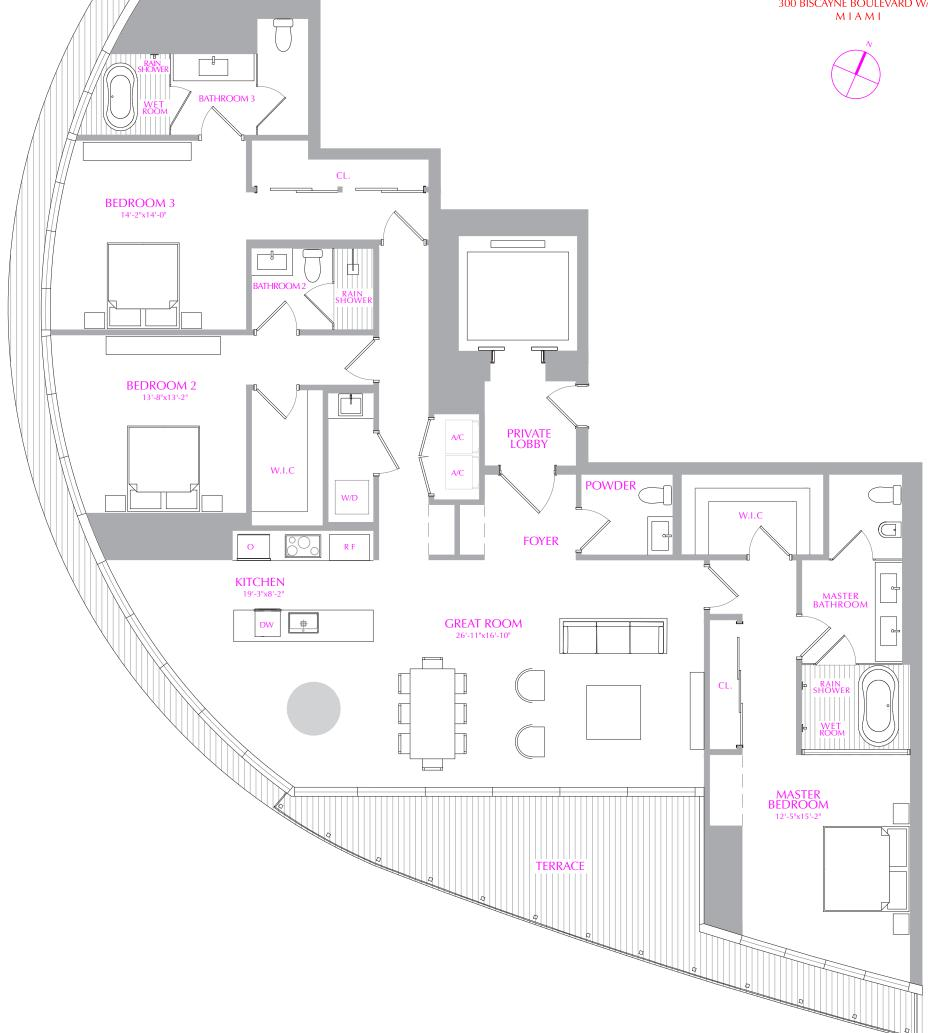


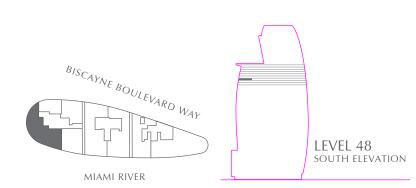
2,490 SQ. FT. 231 SQ. M. **INTERIOR: EXTERIOR:** 295 SQ. FT. 28 SQ. M. TOTAL: 2,785 SQ. FT. 259 SQ. M.





300 BISCAYNE BOULEVARD WAY





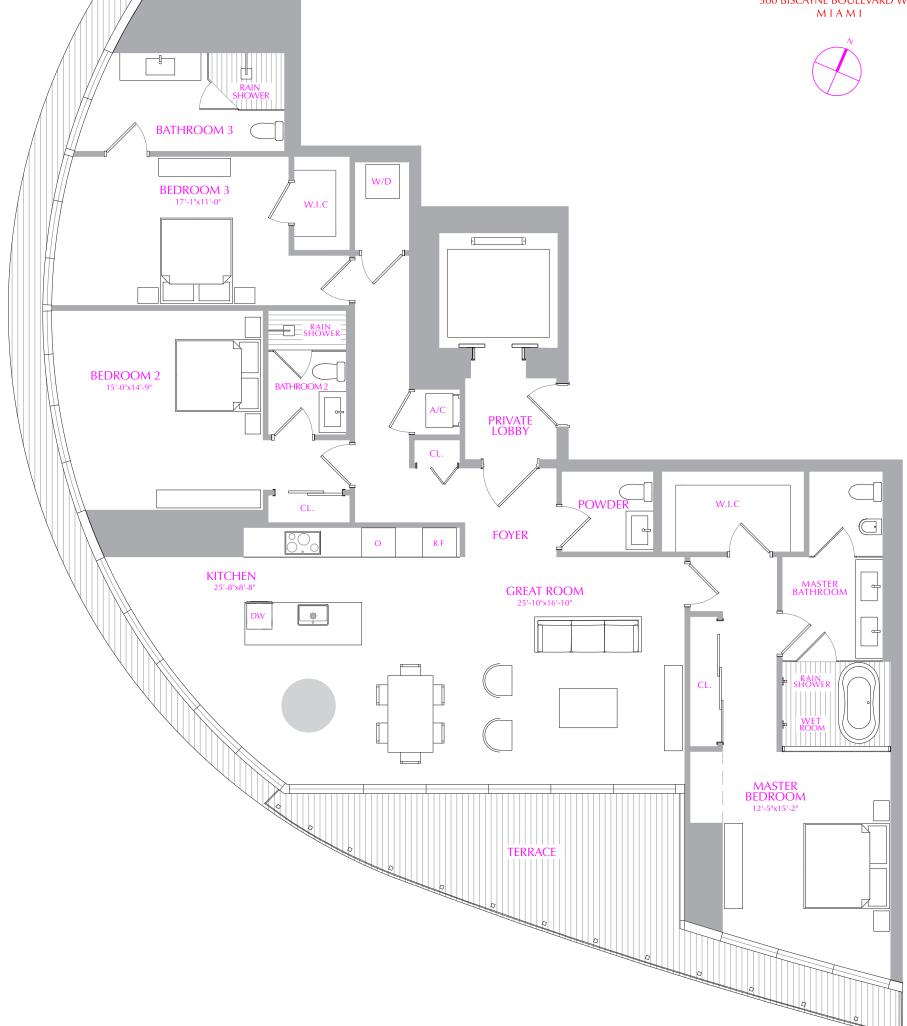


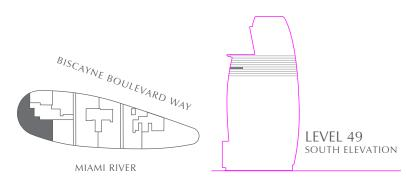


INTERIOR: 2,385 SQ. FT. 222 SQ. M. 291 SQ. FT. 27 SQ. M. **EXTERIOR:** TOTAL: 2,676 SQ. FT. 249 SQ. M.









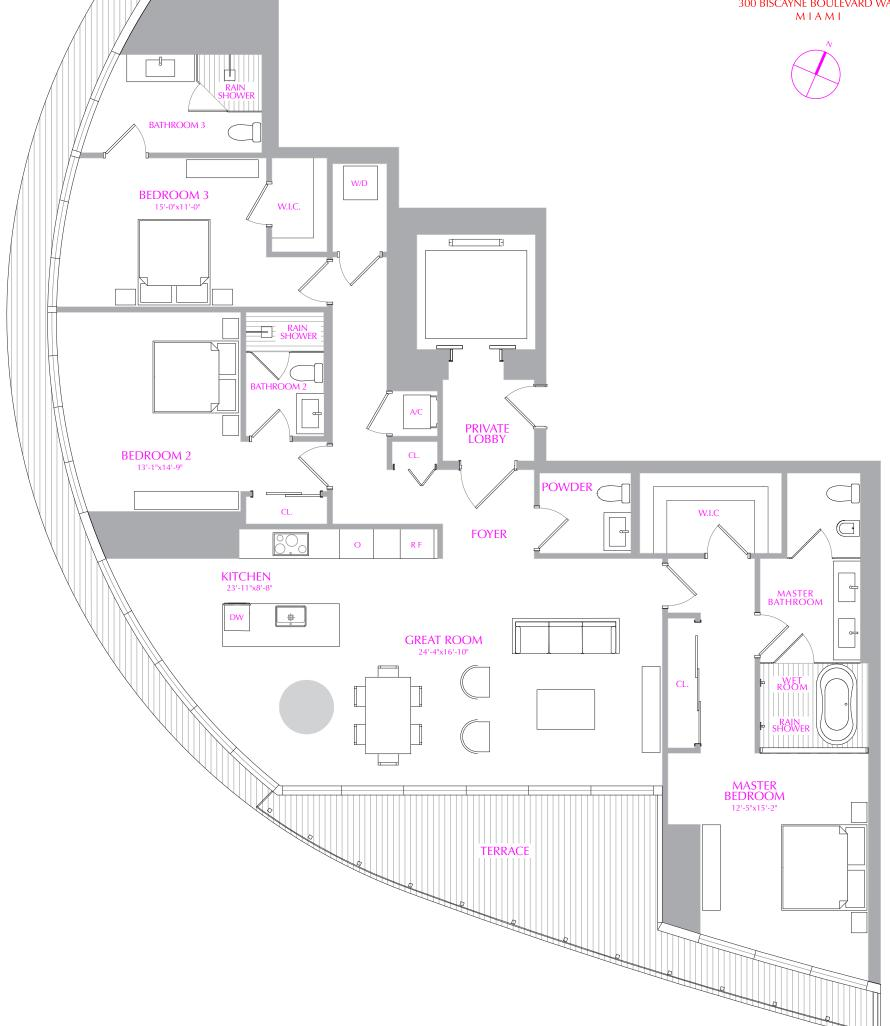


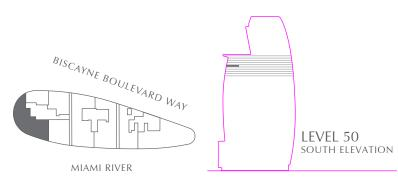


2,285 SQ. FT. 212 SQ. M. **INTERIOR:** 288 SQ. FT. 27 SQ. M. **EXTERIOR:** TOTAL: 2,573 SQ. FT. 239 SQ. M.







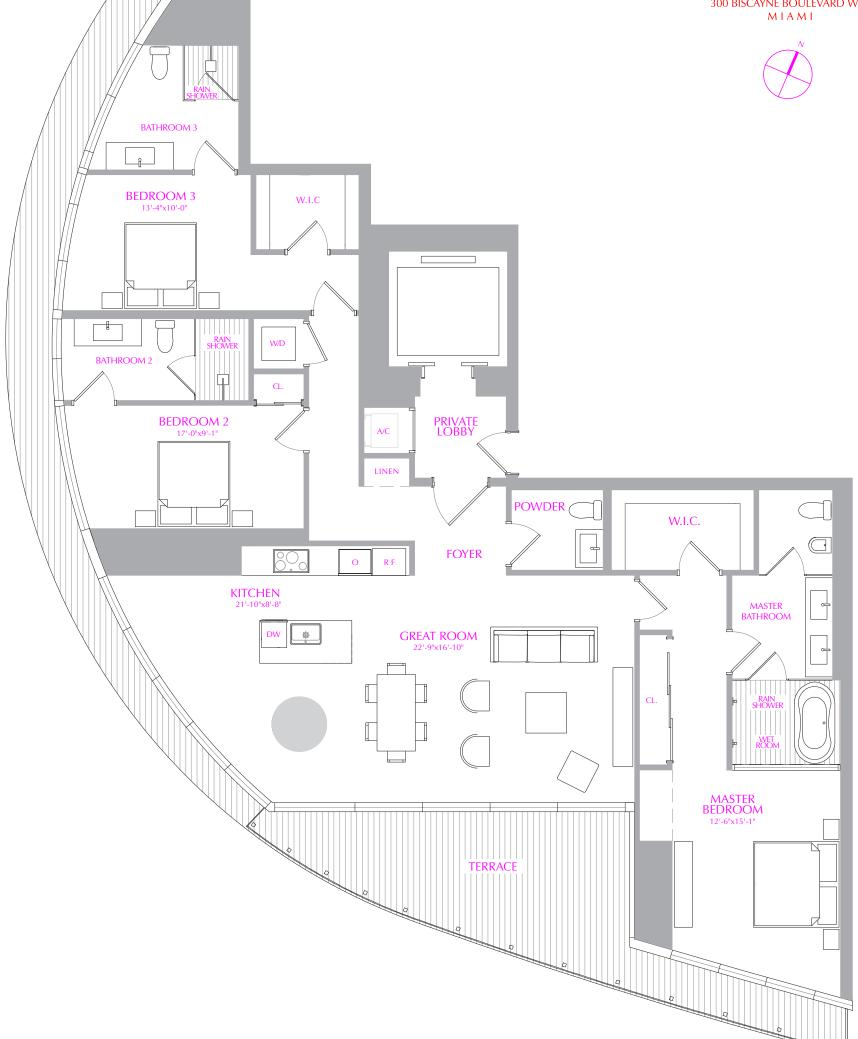


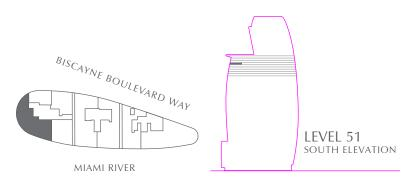


2,181 SQ. FT. 203 SQ. M. **INTERIOR: EXTERIOR:** 280 SQ. FT. 26 SQ. M. TOTAL: 2,461 SQ. FT. 229 SQ. M.







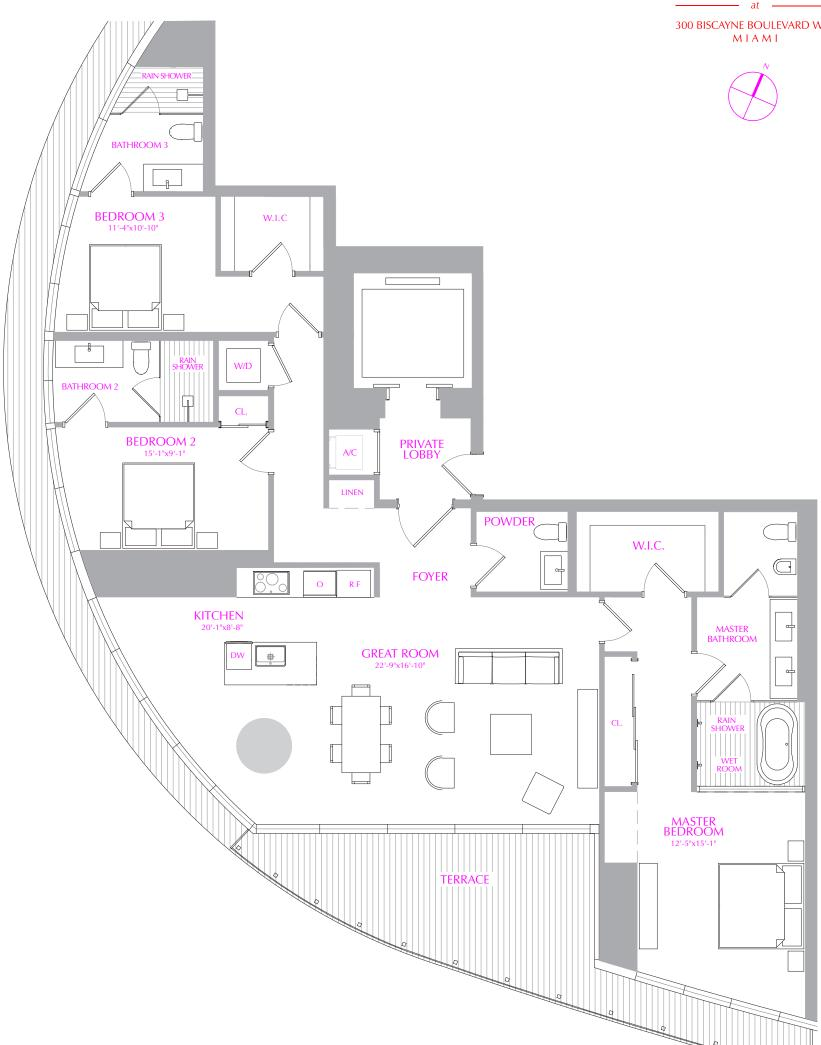


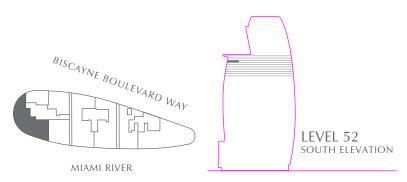


2,068 SQ. FT. 192 SQ. M. **INTERIOR:** 274 SQ. FT. 26 SQ. M. **EXTERIOR:** TOTAL: 2,342 SQ. FT. 218 SQ. M.









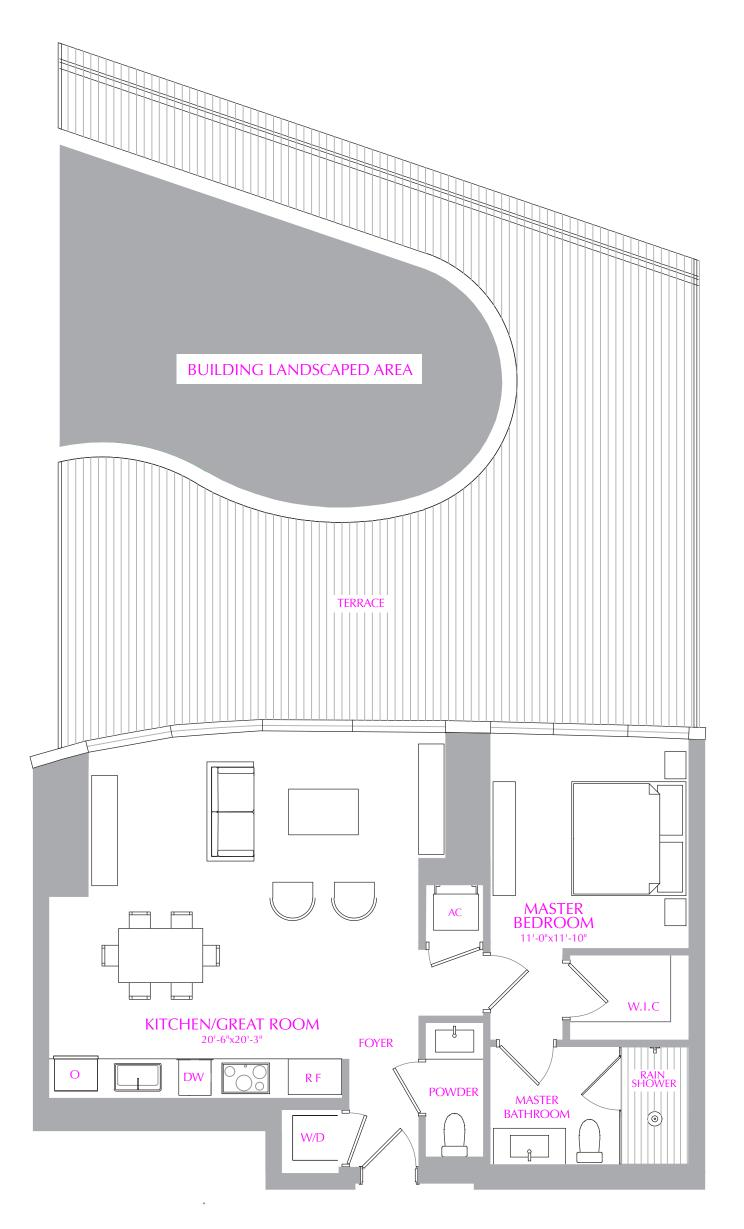
INTERIOR: 843 SQ. FT. 78 SQ. M. EXTERIOR: 988 SQ. FT. 92 SQ. M. TOTAL: 1,831 SQ. FT. 170 SQ. M.



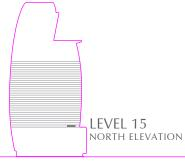
RESIDENCES

300 BISCAYNE BOULEVARD WAY M I A M I











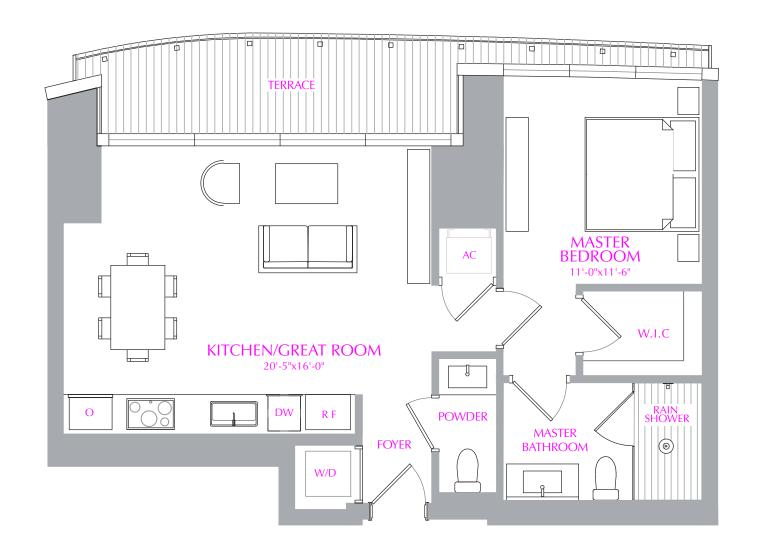
STATED SQUARE FOOTAGES AND DIMENSIONS ARE MEASURED TO THE EXTERIOR BOUNDARIES OF THE EXTERIOR WALLS AND THE CENTERLINE OF INTERIOR DEMISING WALLS AND IN FACT VARY FROM THE SQUARE FOOTAGE AND DIMENSIONS THAT WOULD BE DETERMINED BY USING THE DESCRIPTION AND DEFINITION OF THE "UNIT" SET FORTH IN THE DECLARATION (WHICH GENERALLY ONLY INCLUDES THE INTERIOR AIRSPACE BETWEEN THE PERIMETER WALLS AND EXCLUDES ALL INTERIOR STRUCTURAL COMPONENTS AND OTHER COMMON ELEMENTS). THIS METHOD IS GENERALLY USED IN SALES MATERIALS AND IS PROVIDED TO ALLOW A PROSPECTIVE BUYER TO COMPARE THE UNITS WITH UNITS IN OTHER CONDOMINIUM PROJECTS THAT UTILIZE THE SAME METHOD. FOR YOUR REFERENCE, THE AREA OF THE UNIT, DETERMINED IN ACCORDANCE WITH THESE DEFINED UNIT BOUNDARIES, IS 4,369 SQ. FT. MEASUREMENTS OF ROOMS SET FORTH ON THIS FLOOR PLAN ARE GENERALLY TAKEN AT THE FARTHEST POINTS OF EACH GIVEN ROOM (AS IF THE ROOM WERE A PERFECT RECTANGLE), WITHOUT REGARD FOR ANY CUTOUTS OR VARIATIONS. ACCORDINGLY, THE AREA OF THE ACTUAL ROOM WILL TYPICALLY BE SMALLER THAN THE PRODUCT OBTAINED BY MULTIPLYING THE STATED LENGTH AND WIDTH. ALL DIMENSIONS ARE ESTIMATES WHICH WITH ACTUAL CONSTRUCTION, AND ALL FLOOR PLANS, SPECIFICATIONS FOR THE DEVELOPMENT.

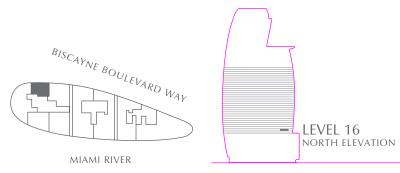
1 BEDROOM 1.5 BATHROOMS **INTERIOR:** 767 SQ. FT. 71 SQ. M. **EXTERIOR:** 104 SQ. FT. 10 SQ. M. TOTAL: 871 SQ. FT. 81 SQ. M.



RESIDENCES








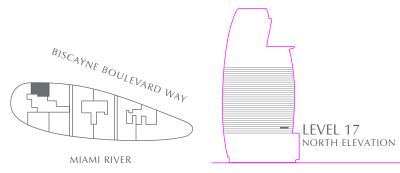
1 BEDROOM 1.5 BATHROOMS **INTERIOR:** 767 SQ. FT. 71 SQ. M. **EXTERIOR:** 104 SQ. FT. 10 SQ. M. TOTAL: 871 SQ. FT. 81 SQ. M.



RESIDENCES





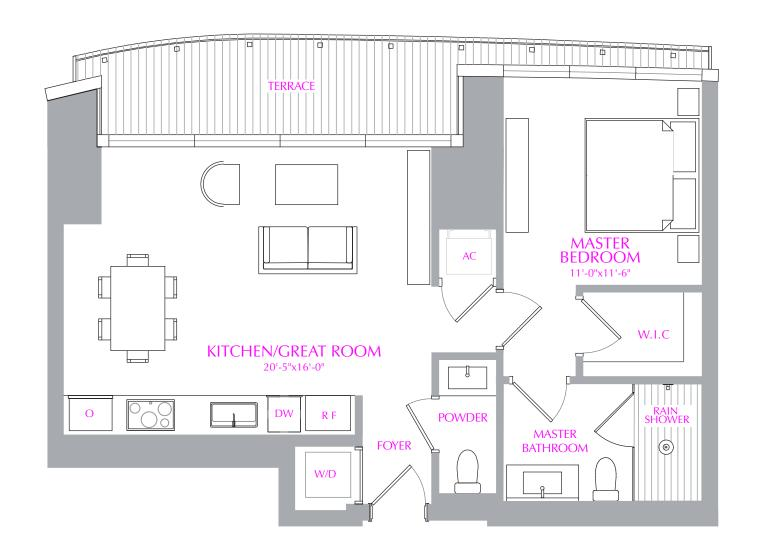


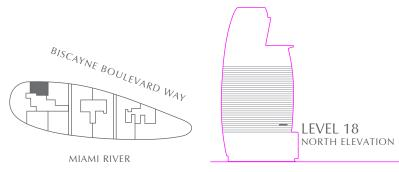
1 BEDROOM 1.5 BATHROOMS **INTERIOR:** 767 SQ. FT. 71 SQ. M. **EXTERIOR:** 104 SQ. FT. 10 SQ. M. TOTAL: 871 SQ. FT. 81 SQ. M.



RESIDENCES





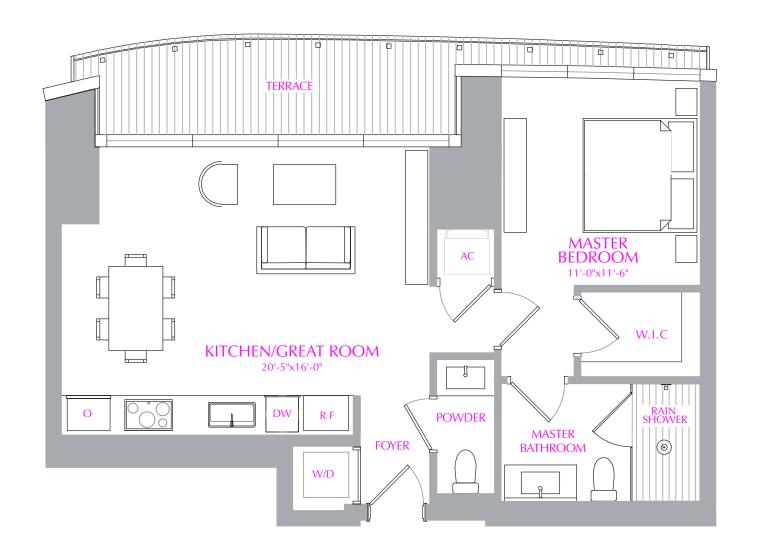


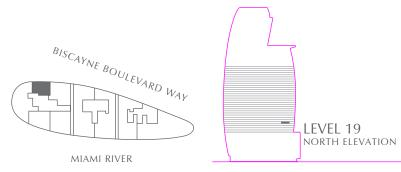
1 BEDROOM 1.5 BATHROOMS **INTERIOR:** 767 SQ. FT. 71 SQ. M. **EXTERIOR:** 104 SQ. FT. 10 SQ. M. TOTAL: 871 SQ. FT. 81 SQ. M.



RESIDENCES





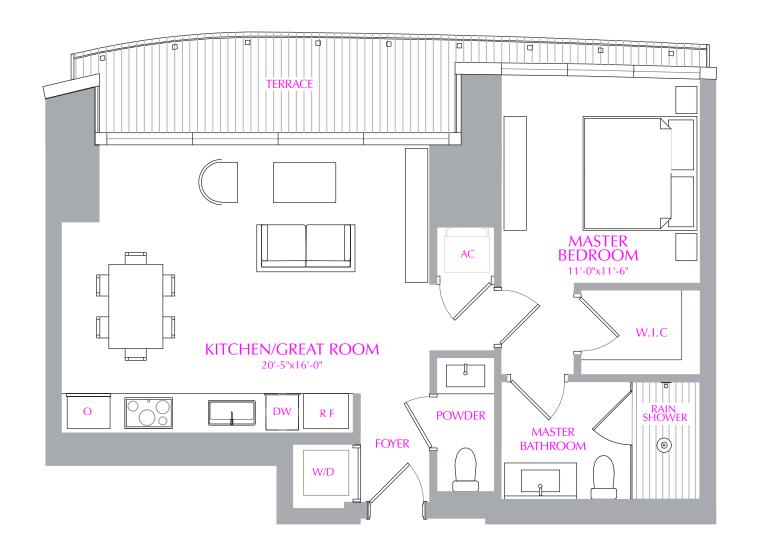


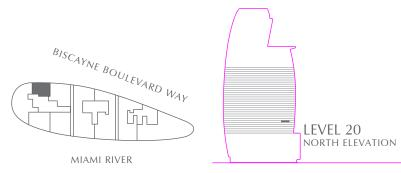
1 BEDROOM 1.5 BATHROOMS **INTERIOR:** 767 SQ. FT. 71 SQ. M. **EXTERIOR:** 104 SQ. FT. 10 SQ. M. TOTAL: 871 SQ. FT. 81 SQ. M.



RESIDENCES





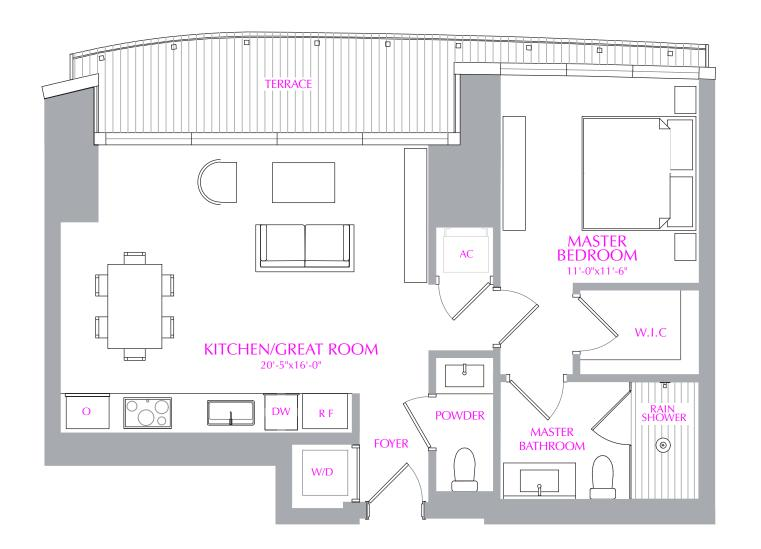


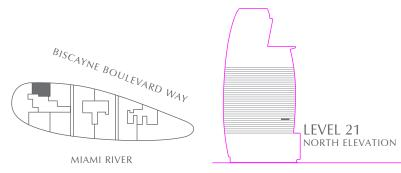
1 BEDROOM 1.5 BATHROOMS **INTERIOR:** 767 SQ. FT. 71 SQ. M. **EXTERIOR:** 104 SQ. FT. 10 SQ. M. TOTAL: 871 SQ. FT. 81 SQ. M.



RESIDENCES





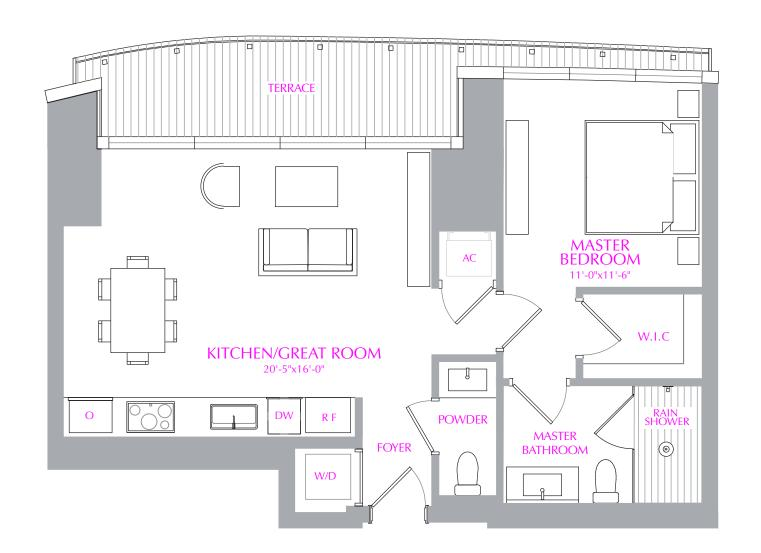


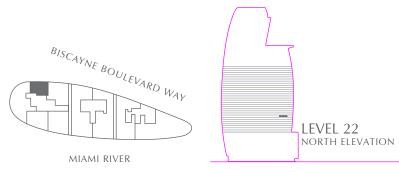
1 BEDROOM 1.5 BATHROOMS **INTERIOR:** 767 SQ. FT. 71 SQ. M. **EXTERIOR:** 104 SQ. FT. 10 SQ. M. TOTAL: 871 SQ. FT. 81 SQ. M.



RESIDENCES





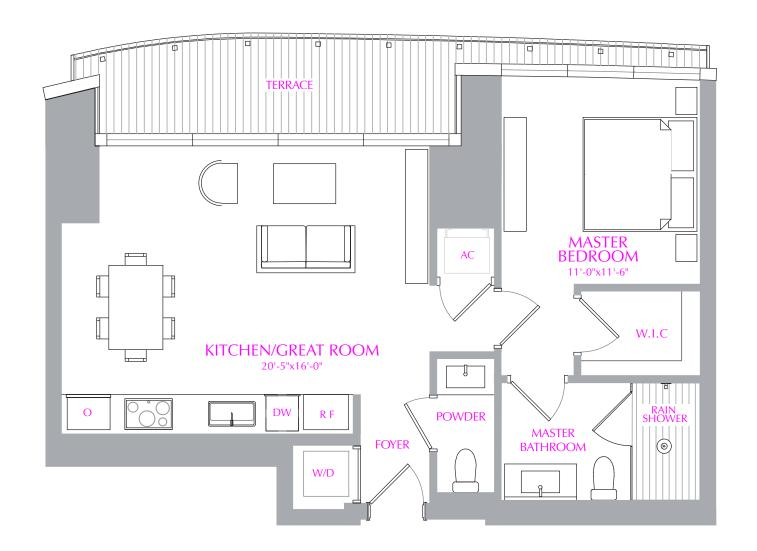


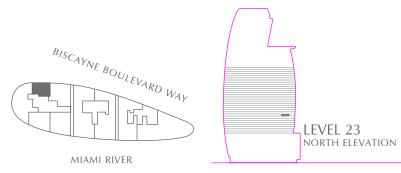
1 BEDROOM 1.5 BATHROOMS **INTERIOR:** 767 SQ. FT. 71 SQ. M. **EXTERIOR:** 104 SQ. FT. 10 SQ. M. TOTAL: 871 SQ. FT. 81 SQ. M.



RESIDENCES








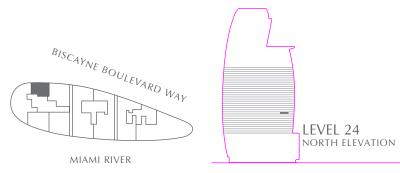
1 BEDROOM 1.5 BATHROOMS **INTERIOR:** 767 SQ. FT. 71 SQ. M. **EXTERIOR:** 104 SQ. FT. 10 SQ. M. TOTAL: 871 SQ. FT. 81 SQ. M.



RESIDENCES








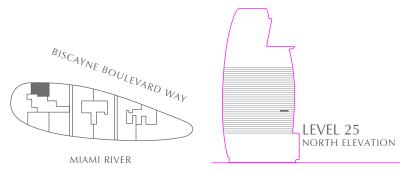
1 BEDROOM 1.5 BATHROOMS **INTERIOR:** 767 SQ. FT. 71 SQ. M. **EXTERIOR:** 104 SQ. FT. 10 SQ. M. TOTAL: 871 SQ. FT. 81 SQ. M.



RESIDENCES








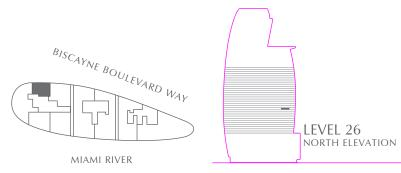
1 BEDROOM 1.5 BATHROOMS **INTERIOR:** 767 SQ. FT. 71 SQ. M. **EXTERIOR:** 104 SQ. FT. 10 SQ. M. TOTAL: 871 SQ. FT. 81 SQ. M.



RESIDENCES








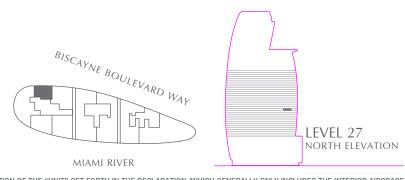
1 BEDROOM 1.5 BATHROOMS **INTERIOR:** 767 SQ. FT. 71 SQ. M. **EXTERIOR:** 104 SQ. FT. 10 SQ. M. TOTAL: 871 SQ. FT. 81 SQ. M.



RESIDENCES








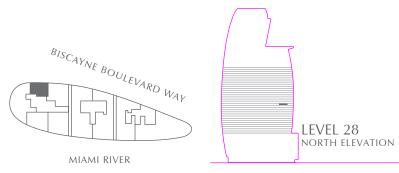
1 BEDROOM 1.5 BATHROOMS **INTERIOR:** 767 SQ. FT. 71 SQ. M. **EXTERIOR:** 104 SQ. FT. 10 SQ. M. TOTAL: 871 SQ. FT. 81 SQ. M.



RESIDENCES








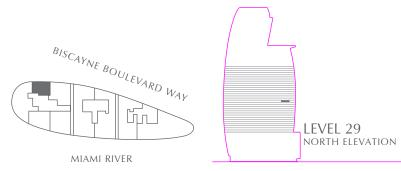
1 BEDROOM 1.5 BATHROOMS **INTERIOR:** 767 SQ. FT. 71 SQ. M. **EXTERIOR:** 104 SQ. FT. 10 SQ. M. TOTAL: 871 SQ. FT. 81 SQ. M.



RESIDENCES








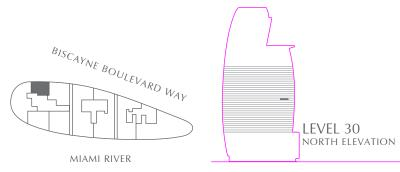
1 BEDROOM 1.5 BATHROOMS **INTERIOR:** 767 SQ. FT. 71 SQ. M. **EXTERIOR:** 104 SQ. FT. 10 SQ. M. TOTAL: 871 SQ. FT. 81 SQ. M.



RESIDENCES








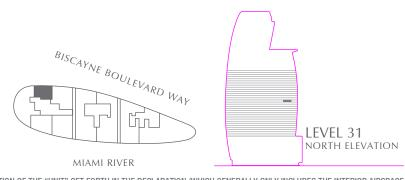
1 BEDROOM 1.5 BATHROOMS **INTERIOR:** 767 SQ. FT. 71 SQ. M. **EXTERIOR:** 104 SQ. FT. 10 SQ. M. TOTAL: 871 SQ. FT. 81 SQ. M.



RESIDENCES





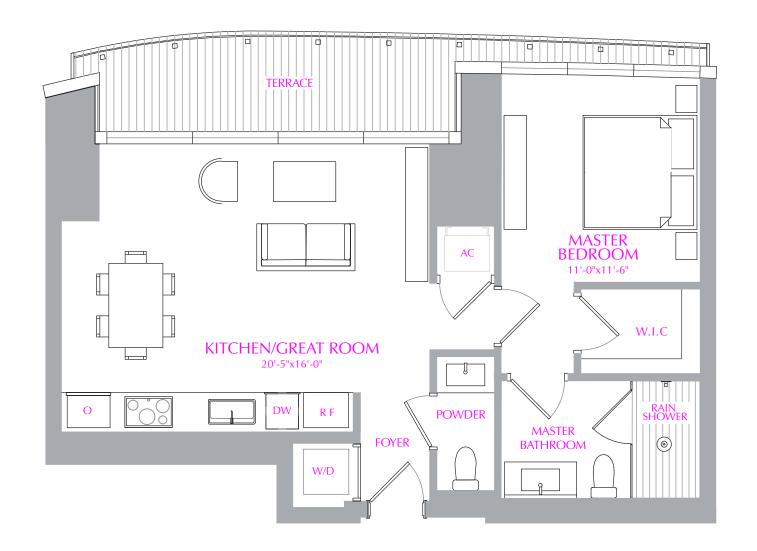


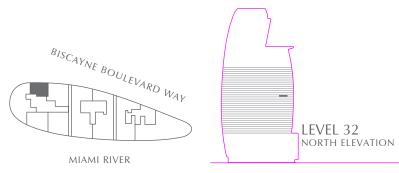
1 BEDROOM 1.5 BATHROOMS **INTERIOR:** 767 SQ. FT. 71 SQ. M. **EXTERIOR:** 104 SQ. FT. 10 SQ. M. TOTAL: 871 SQ. FT. 81 SQ. M.



RESIDENCES








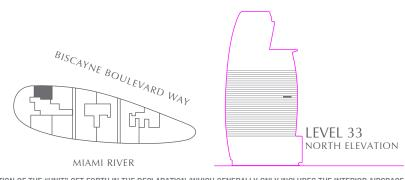
1 BEDROOM 1.5 BATHROOMS **INTERIOR:** 767 SQ. FT. 71 SQ. M. **EXTERIOR:** 104 SQ. FT. 10 SQ. M. TOTAL: 871 SQ. FT. 81 SQ. M.



RESIDENCES








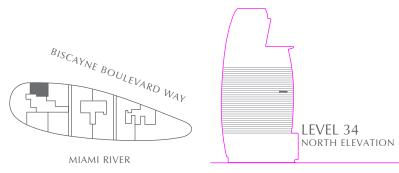
1 BEDROOM 1.5 BATHROOMS **INTERIOR:** 767 SQ. FT. 71 SQ. M. **EXTERIOR:** 104 SQ. FT. 10 SQ. M. TOTAL: 871 SQ. FT. 81 SQ. M.



RESIDENCES










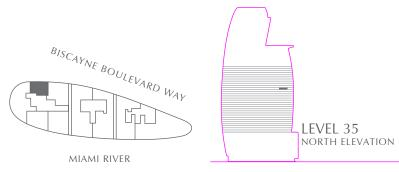
1 BEDROOM 1.5 BATHROOMS **INTERIOR:** 767 SQ. FT. 71 SQ. M. **EXTERIOR:** 104 SQ. FT. 10 SQ. M. TOTAL: 871 SQ. FT. 81 SQ. M.



RESIDENCES





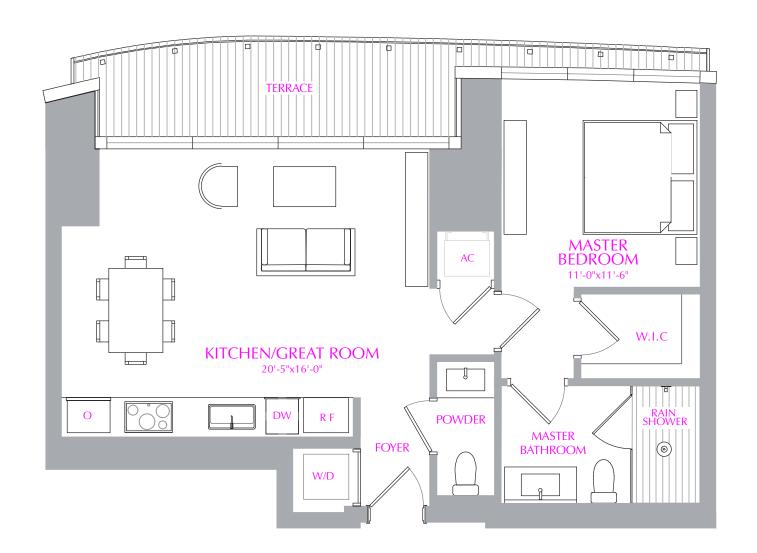


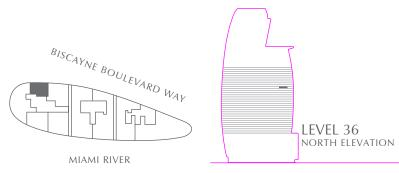
1 BEDROOM 1.5 BATHROOMS **INTERIOR:** 767 SQ. FT. 71 SQ. M. **EXTERIOR:** 104 SQ. FT. 10 SQ. M. TOTAL: 871 SQ. FT. 81 SQ. M.



RESIDENCES








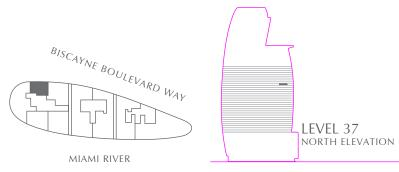
1 BEDROOM 1.5 BATHROOMS **INTERIOR:** 767 SQ. FT. 71 SQ. M. **EXTERIOR:** 104 SQ. FT. 10 SQ. M. TOTAL: 871 SQ. FT. 81 SQ. M.



RESIDENCES








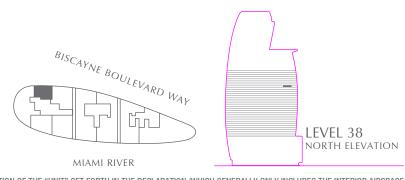
1 BEDROOM 1.5 BATHROOMS **INTERIOR:** 767 SQ. FT. 71 SQ. M. **EXTERIOR:** 104 SQ. FT. 10 SQ. M. TOTAL: 871 SQ. FT. 81 SQ. M.



RESIDENCES





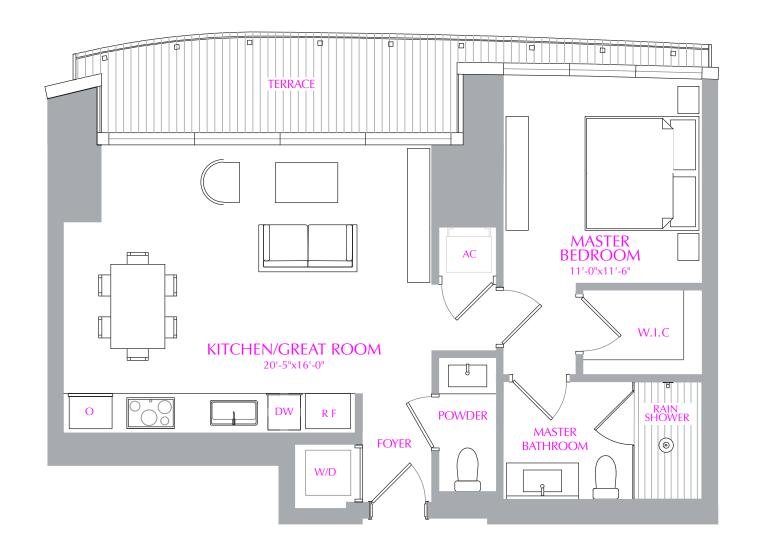


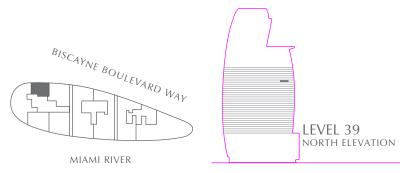
1 BEDROOM 1.5 BATHROOMS **INTERIOR:** 767 SQ. FT. 71 SQ. M. **EXTERIOR:** 104 SQ. FT. 10 SQ. M. TOTAL: 871 SQ. FT. 81 SQ. M.



RESIDENCES








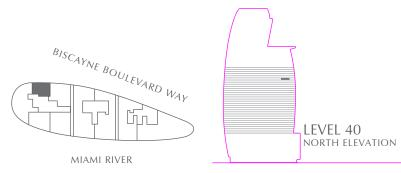
1 BEDROOM 1.5 BATHROOMS **INTERIOR:** 767 SQ. FT. 71 SQ. M. **EXTERIOR:** 104 SQ. FT. 10 SQ. M. TOTAL: 871 SQ. FT. 81 SQ. M.



RESIDENCES





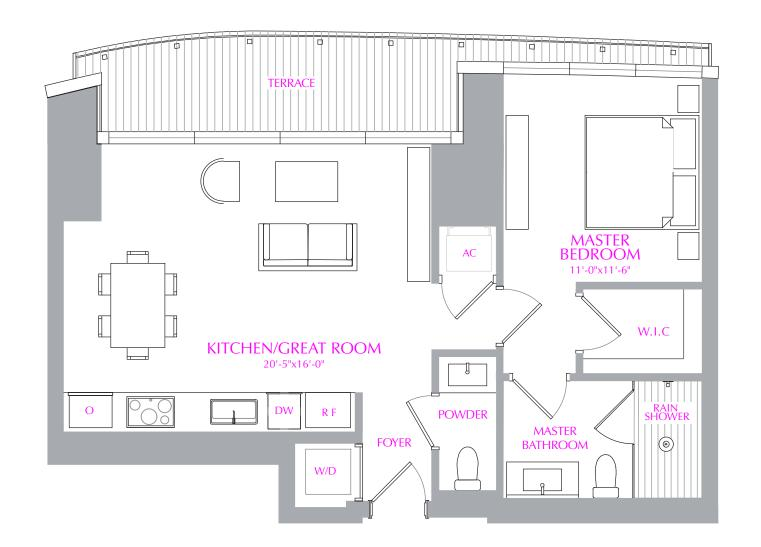


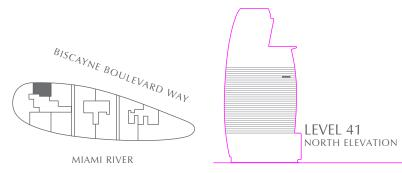
1 BEDROOM 1.5 BATHROOMS **INTERIOR:** 767 SQ. FT. 71 SQ. M. **EXTERIOR:** 104 SQ. FT. 10 SQ. M. TOTAL: 871 SQ. FT. 81 SQ. M.



RESIDENCES








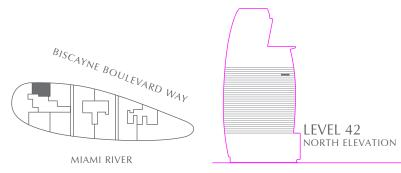
1 BEDROOM 1.5 BATHROOMS **INTERIOR:** 767 SQ. FT. 71 SQ. M. **EXTERIOR:** 104 SQ. FT. 10 SQ. M. TOTAL: 871 SQ. FT. 81 SQ. M.



RESIDENCES





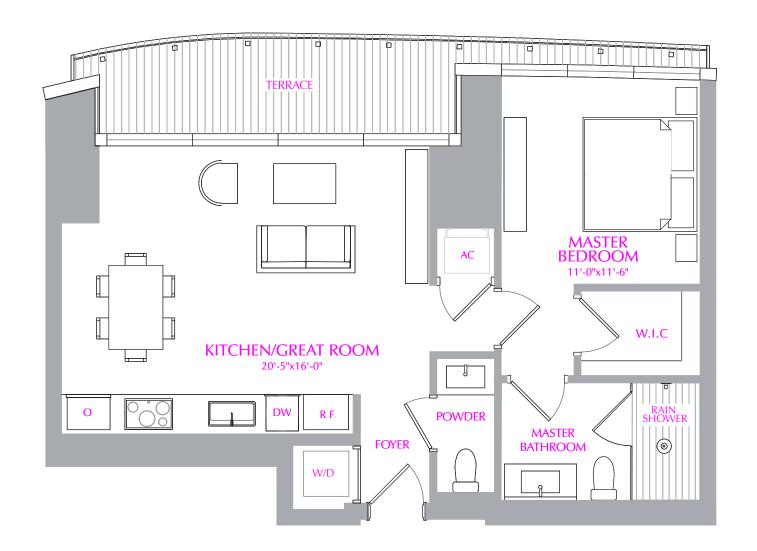


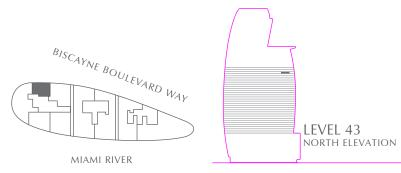
1 BEDROOM 1.5 BATHROOMS **INTERIOR:** 767 SQ. FT. 71 SQ. M. **EXTERIOR:** 104 SQ. FT. 10 SQ. M. TOTAL: 871 SQ. FT. 81 SQ. M.



RESIDENCES








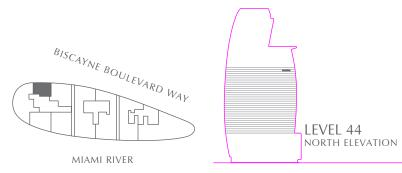
1 BEDROOM 1.5 BATHROOMS **INTERIOR:** 767 SQ. FT. 71 SQ. M. **EXTERIOR:** 104 SQ. FT. 10 SQ. M. TOTAL: 871 SQ. FT. 81 SQ. M.



RESIDENCES








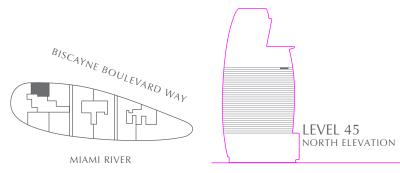
1 BEDROOM 1.5 BATHROOMS **INTERIOR:** 767 SQ. FT. 71 SQ. M. **EXTERIOR:** 104 SQ. FT. 10 SQ. M. TOTAL: 871 SQ. FT. 81 SQ. M.



RESIDENCES





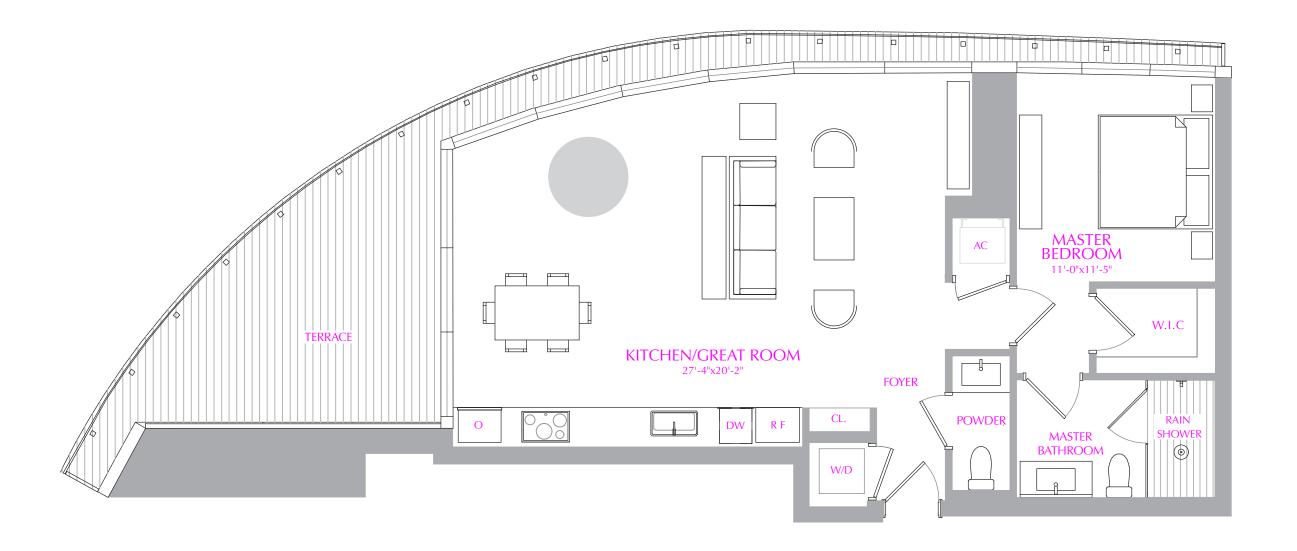


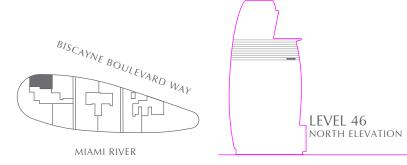
1 BEDROOM 1.5 BATHROOMS **INTERIOR:** 997 SQ. FT. 92 SQ. M. **EXTERIOR:** 202 SQ. FT. 19 SQ. M. TOTAL: 1,199 SQ. FT. 111 SQ. M.



RESIDENCES







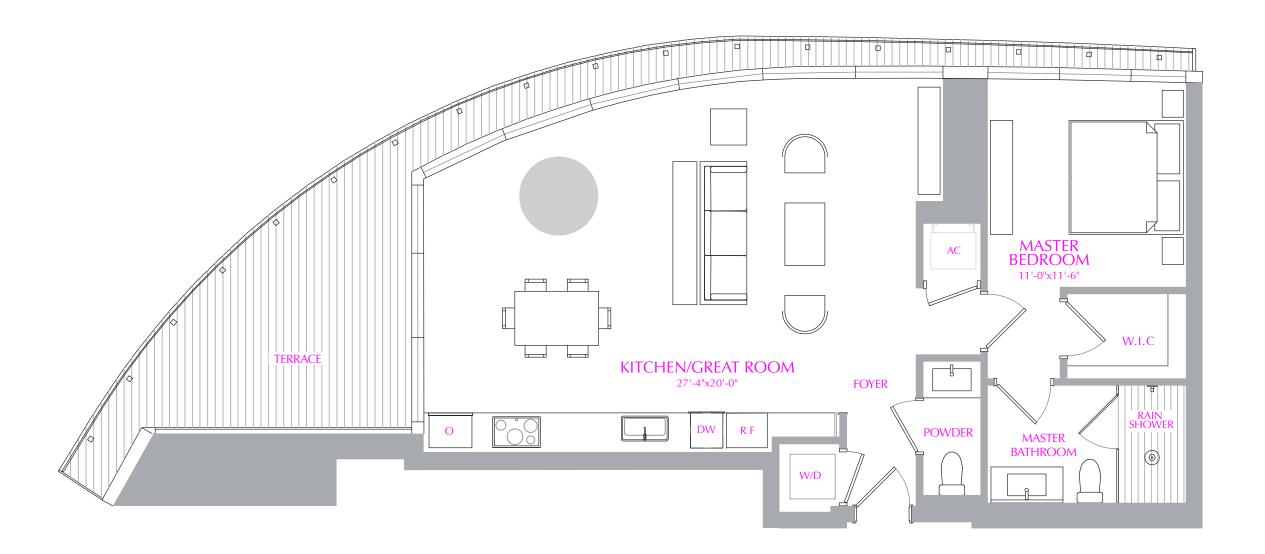
1 BEDROOM 1.5 BATHROOMS

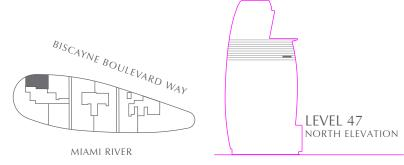
INTERIOR: 985 SQ. FT. 92 SQ. M. **EXTERIOR:** 174 SQ. FT. 16 SQ. M. TOTAL: 1,159 SQ. FT. 108 SQ. M.



RESIDENCES







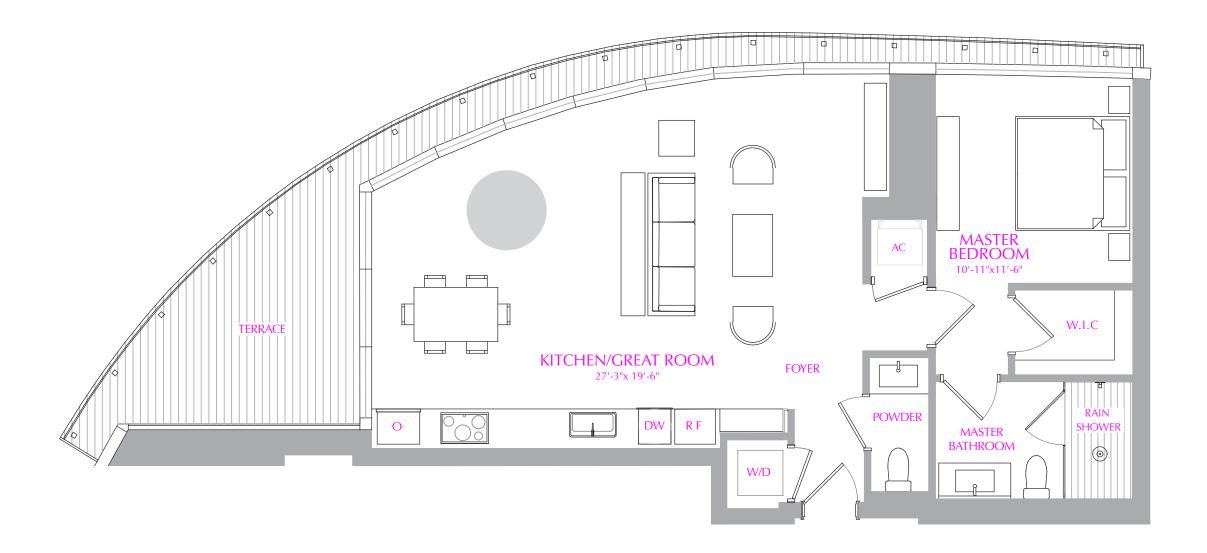
1 BEDROOM 1.5 BATHROOMS

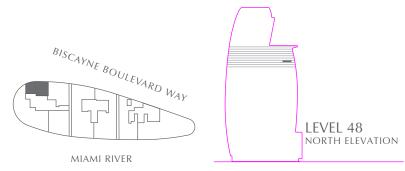
INTERIOR: 972 SQ. FT. 90 SQ. M. **EXTERIOR:** 142 SQ. FT. 13 SQ. M. TOTAL: 1,114 SQ. FT. 103 SQ. M.



RESIDENCES





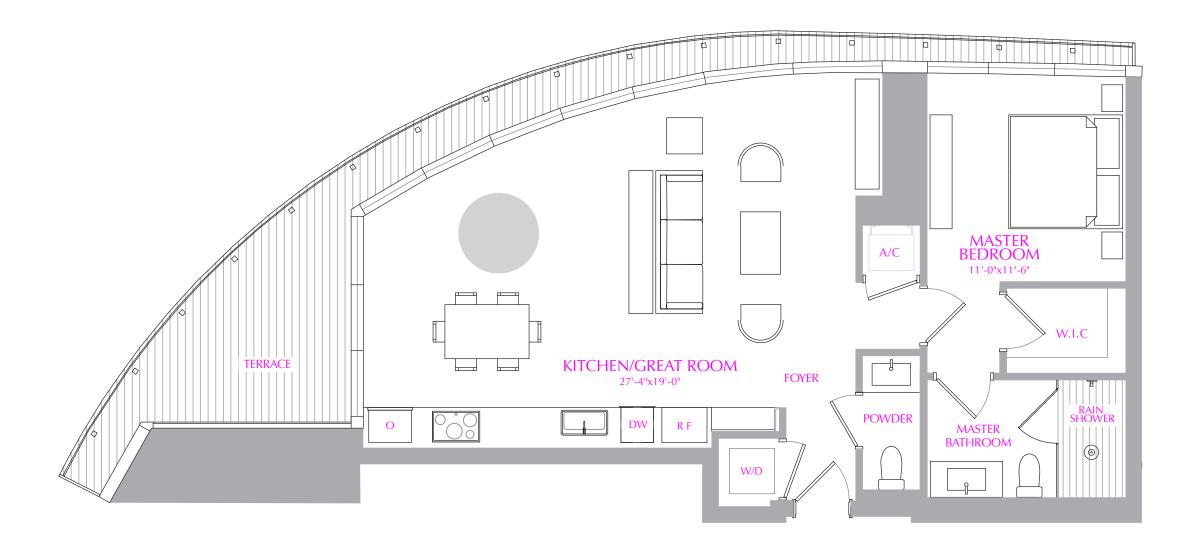


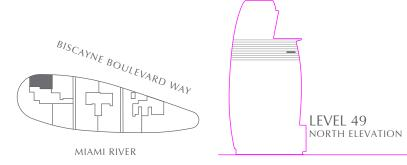
1 BEDROOM 1.5 BATHROOMS **INTERIOR:** 956 SQ. FT. 89 SQ. M. **EXTERIOR:** 116 SQ. FT. 11 SQ. M. TOTAL: 1,072 SQ. FT. 100 SQ. M.



RESIDENCES





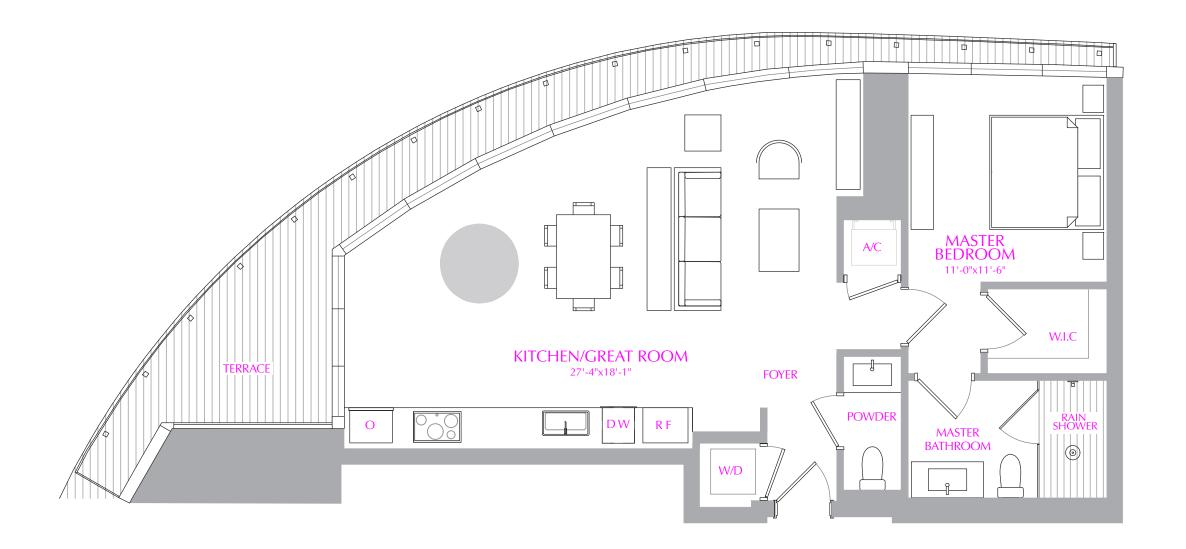


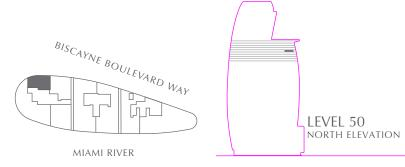
1 BEDROOM 1.5 BATHROOMS **INTERIOR:** 928 SQ. FT. 86 SQ. M. **EXTERIOR:** 95 SQ. FT. 9 SQ. M. TOTAL: 1,023 SQ. FT. 95 SQ. M.



RESIDENCES





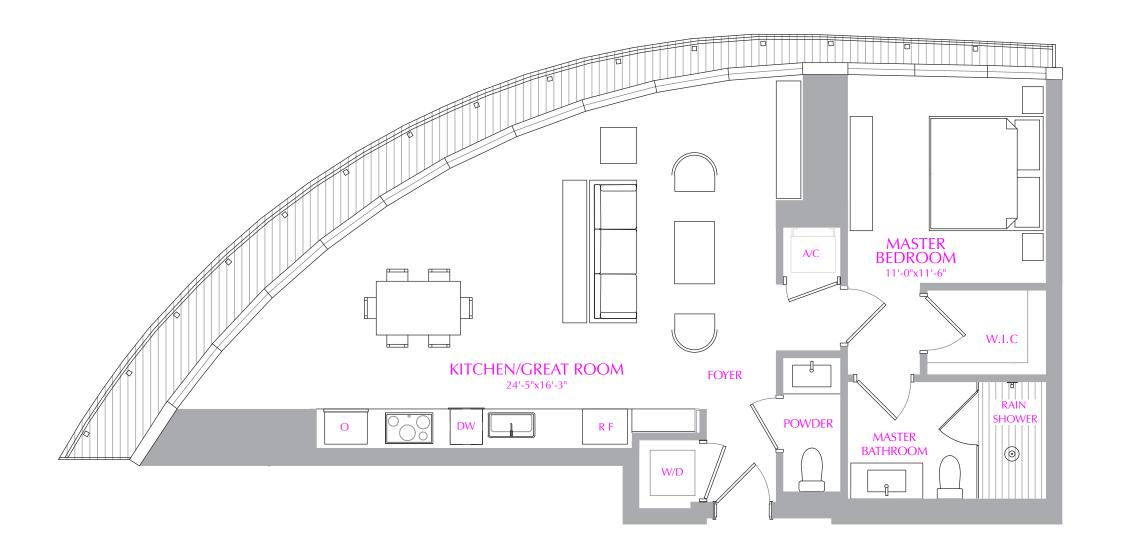


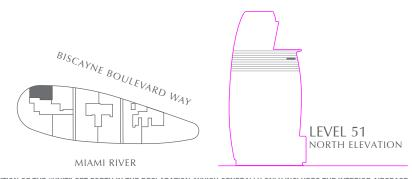
1 BEDROOM 1.5 BATHROOMS **INTERIOR:** 934 SQ. FT. 87 SQ. M. **EXTERIOR:** 0 SQ. FT. 0 SQ. M. TOTAL: 934 SQ. FT. 87 SQ. M.



RESIDENCES





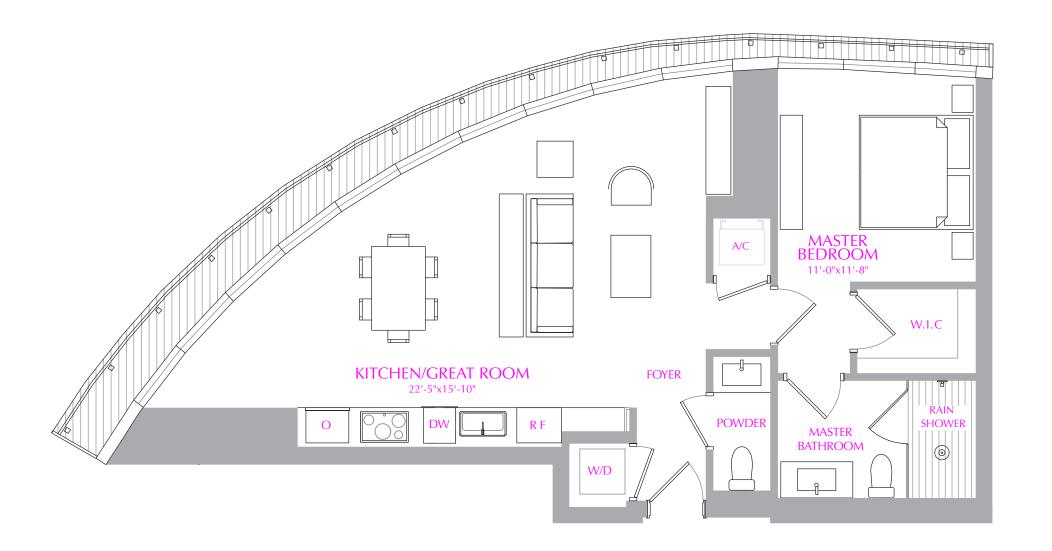


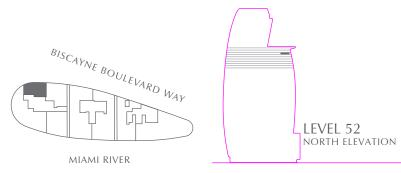
1 BEDROOM 1.5 BATHROOMS **INTERIOR:** 894 SQ. FT. 83 SQ. M. **EXTERIOR:** 0 SQ. FT. 0 SQ. M. TOTAL: 894 SQ. FT. 83 SQ. M.



RESIDENCES







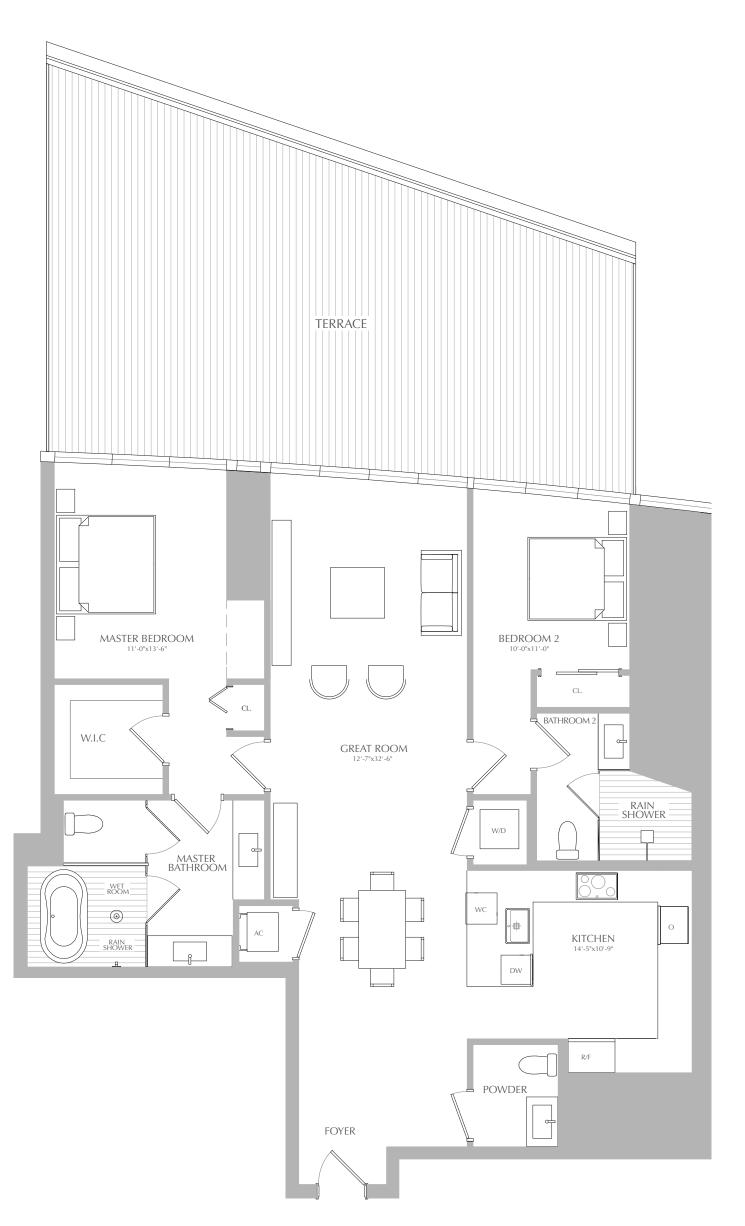
INTERIOR: 1,59 EXTERIOR: 829 TOTAL: 2,42

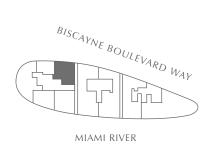
1,599 SQ. FT. 149 SQ. M. 829 SQ. FT. 77 SQ. M. 2,428 SQ. FT. 226 SQ. M.

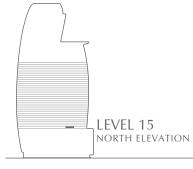


RESIDENCES











2 BEDROOMS 2.5 BATHROOMS DFN

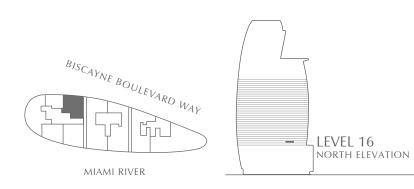
INTERIOR: 1,578 SQ. FT. 147 SQ. M. **EXTERIOR:** 90 SQ. FT. 8 SQ. M. TOTAL: 1,668 SQ. FT. 155 SQ. M.



RESIDENCES









2 BEDROOMS 2.5 BATHROOMS DFN

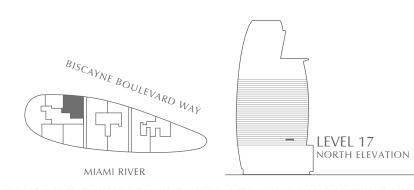
INTERIOR: 1,578 SQ. FT. 147 SQ. M. **EXTERIOR:** 90 SQ. FT. 8 SQ. M. TOTAL: 1,668 SQ. FT. 155 SQ. M.



RESIDENCES









2 BEDROOMS 2.5 BATHROOMS DFN

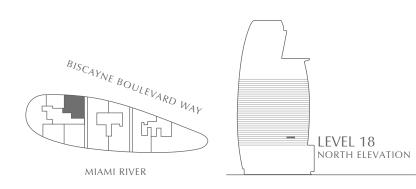
INTERIOR: 1,578 SQ. FT. 147 SQ. M. **EXTERIOR:** 90 SQ. FT. 8 SQ. M. TOTAL: 1,668 SQ. FT. 155 SQ. M.



RESIDENCES







2 BEDROOMS 2.5 BATHROOMS DFN

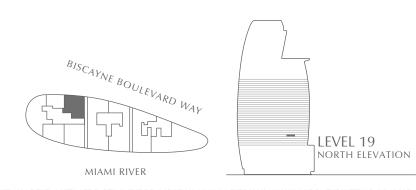
INTERIOR: 1,578 SQ. FT. 147 SQ. M. **EXTERIOR:** 90 SQ. FT. 8 SQ. M. TOTAL: 1,668 SQ. FT. 155 SQ. M.



RESIDENCES







2 BEDROOMS 2.5 BATHROOMS DFN

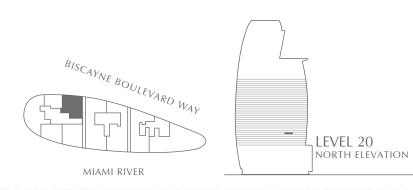
INTERIOR: 1,578 SQ. FT. 147 SQ. M. **EXTERIOR:** 90 SQ. FT. 8 SQ. M. TOTAL: 1,668 SQ. FT. 155 SQ. M.



RESIDENCES









2 BEDROOMS 2.5 BATHROOMS DFN

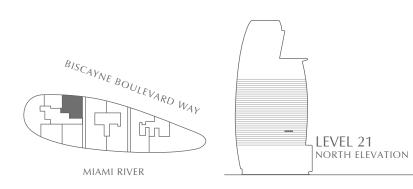
INTERIOR: 1,578 SQ. FT. 147 SQ. M. **EXTERIOR:** 90 SQ. FT. 8 SQ. M. TOTAL: 1,668 SQ. FT. 155 SQ. M.



RESIDENCES









2 BEDROOMS 2.5 BATHROOMS DFN

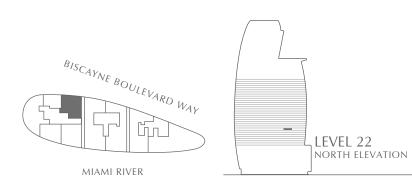
INTERIOR: 1,578 SQ. FT. 147 SQ. M. **EXTERIOR:** 90 SQ. FT. 8 SQ. M. TOTAL: 1,668 SQ. FT. 155 SQ. M.



RESIDENCES







2 BEDROOMS 2.5 BATHROOMS DFN

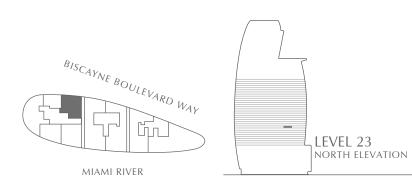
INTERIOR: 1,578 SQ. FT. 147 SQ. M. **EXTERIOR:** 90 SQ. FT. 8 SQ. M. TOTAL: 1,668 SQ. FT. 155 SQ. M.



RESIDENCES









2 BEDROOMS 2.5 BATHROOMS DFN

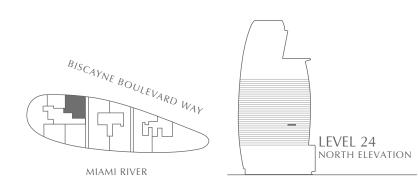
INTERIOR: 1,578 SQ. FT. 147 SQ. M. **EXTERIOR:** 90 SQ. FT. 8 SQ. M. TOTAL: 1,668 SQ. FT. 155 SQ. M.



RESIDENCES







2 BEDROOMS 2.5 BATHROOMS DFN

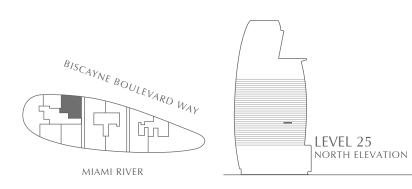
INTERIOR: 1,578 SQ. FT. 147 SQ. M. **EXTERIOR:** 90 SQ. FT. 8 SQ. M. TOTAL: 1,668 SQ. FT. 155 SQ. M.



RESIDENCES









2 BEDROOMS 2.5 BATHROOMS DFN

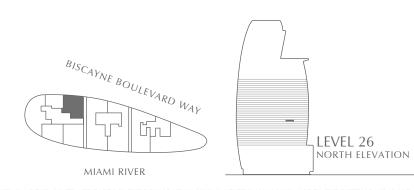
INTERIOR: 1,578 SQ. FT. 147 SQ. M. **EXTERIOR:** 90 SQ. FT. 8 SQ. M. TOTAL: 1,668 SQ. FT. 155 SQ. M.



RESIDENCES







2 BEDROOMS 2.5 BATHROOMS DFN

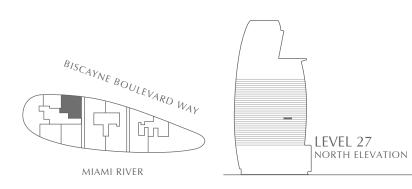
INTERIOR: 1,578 SQ. FT. 147 SQ. M. **EXTERIOR:** 90 SQ. FT. 8 SQ. M. TOTAL: 1,668 SQ. FT. 155 SQ. M.



RESIDENCES









2 BEDROOMS 2.5 BATHROOMS DFN

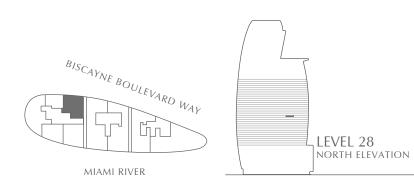
INTERIOR: 1,578 SQ. FT. 147 SQ. M. **EXTERIOR:** 90 SQ. FT. 8 SQ. M. TOTAL: 1,668 SQ. FT. 155 SQ. M.



RESIDENCES









2 BEDROOMS 2.5 BATHROOMS DFN

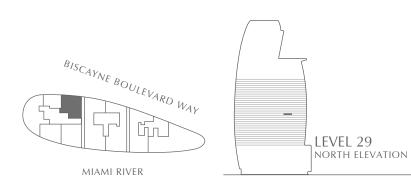
INTERIOR: 1,578 SQ. FT. 147 SQ. M. **EXTERIOR:** 90 SQ. FT. 8 SQ. M. TOTAL: 1,668 SQ. FT. 155 SQ. M.



RESIDENCES







2 BEDROOMS 2.5 BATHROOMS DFN

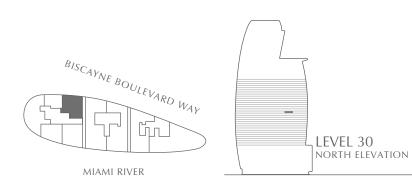
INTERIOR: 1,578 SQ. FT. 147 SQ. M. **EXTERIOR:** 90 SQ. FT. 8 SQ. M. TOTAL: 1,668 SQ. FT. 155 SQ. M.



RESIDENCES







2 BEDROOMS 2.5 BATHROOMS DFN

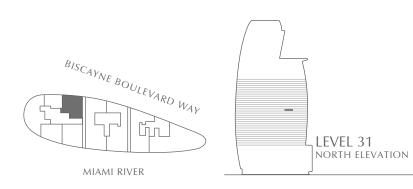
INTERIOR: 1,578 SQ. FT. 147 SQ. M. **EXTERIOR:** 90 SQ. FT. 8 SQ. M. TOTAL: 1,668 SQ. FT. 155 SQ. M.



RESIDENCES









2 BEDROOMS 2.5 BATHROOMS DFN

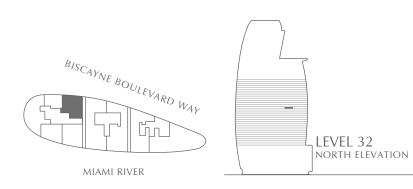
INTERIOR: 1,578 SQ. FT. 147 SQ. M. **EXTERIOR:** 90 SQ. FT. 8 SQ. M. TOTAL: 1,668 SQ. FT. 155 SQ. M.



RESIDENCES









2 BEDROOMS 2.5 BATHROOMS DFN

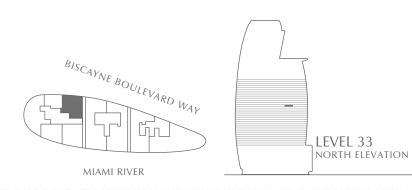
INTERIOR: 1,578 SQ. FT. 147 SQ. M. **EXTERIOR:** 90 SQ. FT. 8 SQ. M. TOTAL: 1,668 SQ. FT. 155 SQ. M.



RESIDENCES







2 BEDROOMS 2.5 BATHROOMS DFN

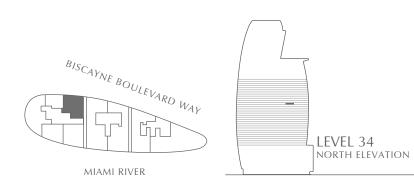
INTERIOR: 1,578 SQ. FT. 147 SQ. M. **EXTERIOR:** 90 SQ. FT. 8 SQ. M. TOTAL: 1,668 SQ. FT. 155 SQ. M.



RESIDENCES









2 BEDROOMS 2.5 BATHROOMS DFN

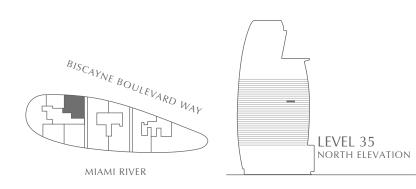
INTERIOR: 1,578 SQ. FT. 147 SQ. M. **EXTERIOR:** 90 SQ. FT. 8 SQ. M. TOTAL: 1,668 SQ. FT. 155 SQ. M.



RESIDENCES







2 BEDROOMS 2.5 BATHROOMS DFN

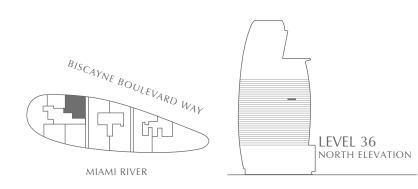
INTERIOR: 1,578 SQ. FT. 147 SQ. M. **EXTERIOR:** 90 SQ. FT. 8 SQ. M. TOTAL: 1,668 SQ. FT. 155 SQ. M.



RESIDENCES







2 BEDROOMS 2.5 BATHROOMS DFN

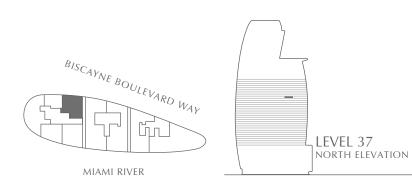
INTERIOR: 1,578 SQ. FT. 147 SQ. M. **EXTERIOR:** 90 SQ. FT. 8 SQ. M. TOTAL: 1,668 SQ. FT. 155 SQ. M.



RESIDENCES









2 BEDROOMS 2.5 BATHROOMS DFN

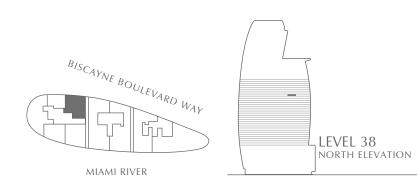
INTERIOR: 1,578 SQ. FT. 147 SQ. M. **EXTERIOR:** 90 SQ. FT. 8 SQ. M. TOTAL: 1,668 SQ. FT. 155 SQ. M.



RESIDENCES







2 BEDROOMS 2.5 BATHROOMS DFN

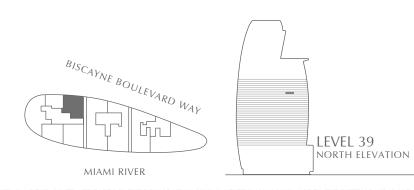
INTERIOR: 1,578 SQ. FT. 147 SQ. M. **EXTERIOR:** 90 SQ. FT. 8 SQ. M. TOTAL: 1,668 SQ. FT. 155 SQ. M.



RESIDENCES







2 BEDROOMS 2.5 BATHROOMS DFN

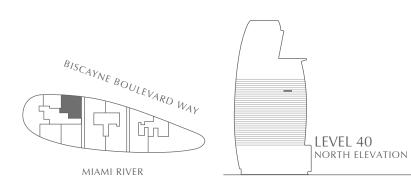
INTERIOR: 1,578 SQ. FT. 147 SQ. M. **EXTERIOR:** 90 SQ. FT. 8 SQ. M. TOTAL: 1,668 SQ. FT. 155 SQ. M.



RESIDENCES









2 BEDROOMS 2.5 BATHROOMS DFN

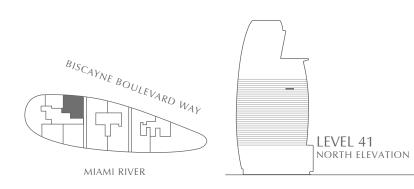
INTERIOR: 1,578 SQ. FT. 147 SQ. M. **EXTERIOR:** 90 SQ. FT. 8 SQ. M. TOTAL: 1,668 SQ. FT. 155 SQ. M.



RESIDENCES









2 BEDROOMS 2.5 BATHROOMS DFN

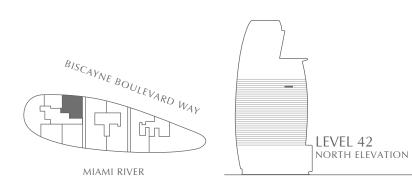
INTERIOR: 1,578 SQ. FT. 147 SQ. M. **EXTERIOR:** 90 SQ. FT. 8 SQ. M. TOTAL: 1,668 SQ. FT. 155 SQ. M.



RESIDENCES







2 BEDROOMS 2.5 BATHROOMS DFN

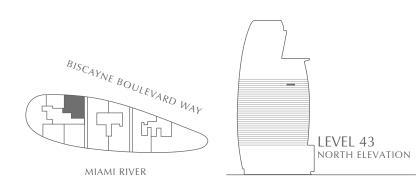
INTERIOR: 1,578 SQ. FT. 147 SQ. M. **EXTERIOR:** 90 SQ. FT. 8 SQ. M. TOTAL: 1,668 SQ. FT. 155 SQ. M.



RESIDENCES







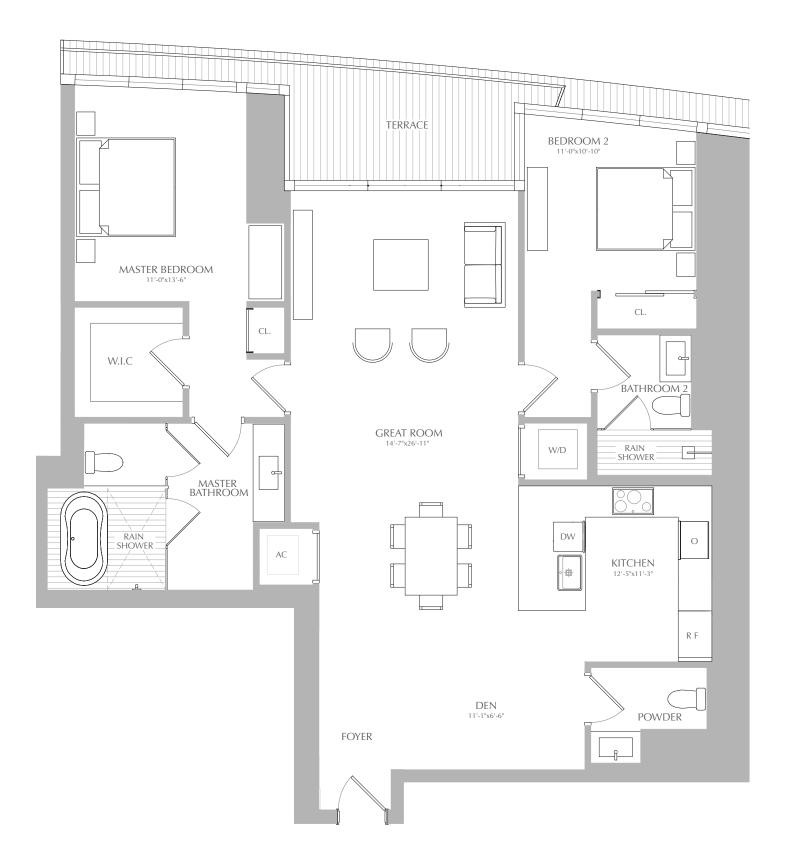
2 BEDROOMS 2.5 BATHROOMS DFN

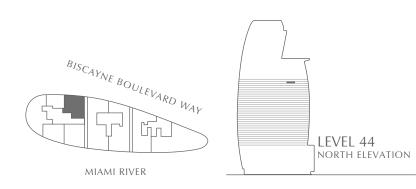
INTERIOR: 1,578 SQ. FT. 147 SQ. M. **EXTERIOR:** 90 SQ. FT. 8 SQ. M. TOTAL: 1,668 SQ. FT. 155 SQ. M.



RESIDENCES







2 BEDROOMS 2.5 BATHROOMS DFN

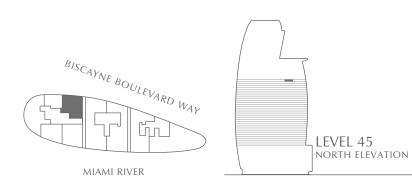
INTERIOR: 1,578 SQ. FT. 147 SQ. M. **EXTERIOR:** 90 SQ. FT. 8 SQ. M. TOTAL: 1,668 SQ. FT. 155 SQ. M.



RESIDENCES









2 BEDROOMS 2.5 BATHROOMS DFN

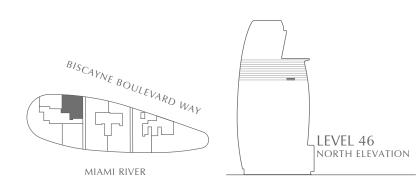
INTERIOR: 1,578 SQ. FT. 147 SQ. M. **EXTERIOR:** 90 SQ. FT. 8 SQ. M. TOTAL: 1,668 SQ. FT. 155 SQ. M.



RESIDENCES









2 BEDROOMS 2.5 BATHROOMS DFN

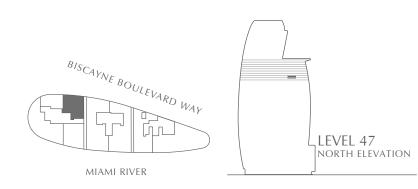
INTERIOR: 1,578 SQ. FT. 147 SQ. M. **EXTERIOR:** 90 SQ. FT. 8 SQ. M. TOTAL: 1,668 SQ. FT. 155 SQ. M.



RESIDENCES









2 BEDROOMS 2.5 BATHROOMS DFN

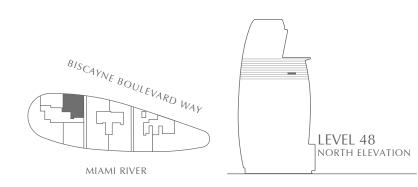
INTERIOR: 1,578 SQ. FT. 147 SQ. M. **EXTERIOR:** 90 SQ. FT. 8 SQ. M. TOTAL: 1,668 SQ. FT. 155 SQ. M.



RESIDENCES







2 BEDROOMS 2.5 BATHROOMS DFN

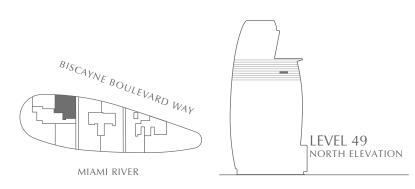
INTERIOR: 1,578 SQ. FT. 147 SQ. M. **EXTERIOR:** 90 SQ. FT. 8 SQ. M. TOTAL: 1,668 SQ. FT. 155 SQ. M.



RESIDENCES







2 BEDROOMS 2.5 BATHROOMS DFN

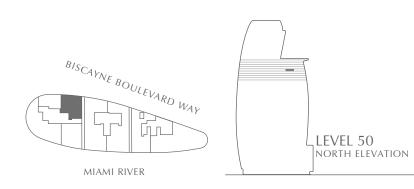
INTERIOR: 1,578 SQ. FT. 147 SQ. M. **EXTERIOR:** 90 SQ. FT. 8 SQ. M. TOTAL: 1,668 SQ. FT. 155 SQ. M.



RESIDENCES







2 BEDROOMS 2.5 BATHROOMS DFN

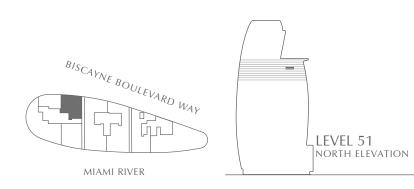
INTERIOR: 1,578 SQ. FT. 147 SQ. M. **EXTERIOR:** 90 SQ. FT. 8 SQ. M. TOTAL: 1,668 SQ. FT. 155 SQ. M.



RESIDENCES









2 BEDROOMS 2 BATHROOMS **INTERIOR:** 1,359 SQ. FT. 126 SQ. M. **EXTERIOR:** 90 SQ. FT. 9 SQ. M. TOTAL: 1,449 SQ. FT. 135 SQ. M.



RESIDENCES



